Table of Contents

Introduction	Knoll and Sustainable Design	2
Series 2 Storage Overview	Series 2 Pedestals	3
	Series 2 Overhead Storage	4
	Series 2 Storage Towers	8
Series 2 Storage Finish Selections	Series 2 Storage Finish Selections	9
	Legacy Finishes	10
Series 2 Steel Front Storage	Pedestals Steel Front	11
	Overhead Storage Steel Front with Dividends Mounting Brackets	14
	Overhead Storage Steel Front with Reff Mounting Brackets	17
	Storage Towers Steel Front	19
Series 2 Veneer Front Storage	Pedestals Veneer Front	56
	Overhead Storage Veneer Front with Dividends Mounting Brackets	59
	Overhead Storage Veneer Front with Reff Mounting Brackets	62
	Bookshelves with Reff Mounting Brackets	64
	Storage Towers Veneer Front	65
Series 2 Morrison Front Storage	Pedestals Morrison Front	102
	Overhead Storage Steel Front with Morrison Mounting Brackets	105
	Bookshelves with Morrison Mounting Brackets	107
	Storage Towers Morrison Front	108
Series 2 Currents Front Storage	Pedestals Currents Front	140
	Storage Towers Currents Front	143
Accessories	Pedestals Accessories	177
	Overhead Storage Accessories	179
	Storage Tower Accessories	181
Alpha-Numeric Index		187
Selling Policy		191
KnollKey Lock Program		193
General Ordering Information		194

Knoll and Sustainable Design

Each year Knoll sets key initiatives in our journey to sustainability. We are members of a global consortium on energy, have adopted a scientific, metrics-based approach to sustainable product design, and maintain a leadership position in establishing universal, verifiable, sustainability standards for our industry.

Knoll promotes independent third-party certification because it provides the most impartial and trustworthy foundation for industry-wide environmental compliance. Certification by established and respected third parties ensures that all manufacturers are held to the same high standards and that customers can trust a company's declaration about the environmental benefits of its products. Knoll third-party partners include: the International Standards Organization (ISO); Forest Stewardship Council (FSC); GREENGUARD® Environmental Institute; and Chicago Climate Exchange (CCX®).

In addition, Knoll is aligned with the U.S. Green Building Council and can help companies, healthcare organizations and educational institutions achieve Leadership in Energy and Environmental Design (LEED®) workplace certification.

1. Global Climate Change

- Knoll is a sponsor of the Clinton Global Initiative, which brings together a community of global leaders to devise and implement solutions to some of the world's most pressing challenges, including environmental change.
- Knoll is a member of the Chicago Climate Exchange, which promotes greenhouse gas reduction through the trading of credits earned for reducing emissions.
- Knoll has a comprehensive Energy Management Program to increase energy efficiency in products and processes.

2. Life Cycle Assessment (LCA) Tool

Life Cycle Assessment is a science-based measurement of a product's environmental impacts throughout its life cycle, from raw materials sourcing through manufacture, shipping, use, and re-use or end-of-life. LCA enables cradle-to-cradle implementation of sustainable practices.

• Knoll partners with The Green Standard.org (formerly the International Design Center for the Environment, or IDCE) to develop an affordable, universal, ISO-compliant computer-based LCA tool that can be used by the entire contract furniture industry.

An affordable universal LCA tool has enormous potential value to:

- Help stop dangerous and irreversible climate change
- Conserve natural resources and reduce waste
- Improve quality of life
- Eliminate market confusion about green products using real metrics and sound science
- Facilitate design innovation
- Advance the sustainability triple bottom line: environment, economics and social equity

3. Setting Industry Standards

- Knoll partners with MTS (The Institue for Market Transformation to Sustainability) to develop the SMaRT[©] Consensus Sustainable Products Standards, a set of consensus-based sustainable product standards based on the LEED[®] model, for all building products, fabric, apparel, flooring and carpet. MTS, the developer of SMaRT[©], is an accredited American National Standards Institute (ANSI) standard developer.
- Knoll also participates in an ongoing BIFMA (Business and Institutional Furniture Manufacturers Association) initiative to establish sustainability standards for the contract furniture industry.
- Our goal is to encourage all manufacturers in the contract furniture and related industries to adopt standards that will lead to sustainable products and practices.

For more information about Knoll environmental, health and safety programs, visit knoll.com/environment.

Series 2 Pedestals Floorstanding, Doublewide, Mobile - Specifications

Series 2 Floorstanding Pedestals

Series 2 floorstanding pedestals are used to support worksurfaces in both panel wrapped and freestanding applications. No cantilevers or other supports are required at the end of the worksurface supported by a pedestal.

Two drawer configurations are available: box/box/file and file/ file. Pedestals are available with or without locks.

The Series 2, 24" deep pedestal come standard without a back. In panel applications or in freestanding desking applications where the desk is against the wall, a back is not necessary.

In desking applications where the back of the case is exposed, an optional back case is used to conceal the pedestals contents.

The 18" and 30" deep Series 2 pedestals include a back with each

Available Sizes (Nominal)

Depths: 18", 24" and 30" Width: 15" Height: 267/8"

Series 2 Doublewide Pedestals

The doublewide pedestal incorporates two 12" high drawers in a 30" or 36" width (18³/4" depth) and is intended for below worksurface applications only. The doublewide's design allows for side-to-side letter or legal filing and front-to-back letter filing.

Doublewide pedestals cannot be used with 18" deep worksurfaces.

Available Sizes: (Nominal)

Depth: 18³/₄" Width: 30" and 36" Height: 26⁷/₈"

File drawer (doublewide pedestal)

• Internal height: 93/4"

• Internal width: 263/4" and 323/4"

Internal depth: 15³/₄"

Construction

Pedestal specifications:

- Outer wrapper: 20-gauge steel
- Drawer front: 20-gauge steel (double wide front: 18-gauge)
- Pedestal back: 20-gauge
- 7/8 extension ball bearing
- Full extension ball bearing
- Leveling glides: 3/8" diameter steel stem with 1 1/2" of height adjustment (double wide ped: 5/16" diameter steel stem with a 1 9/16" of height adjustment

Locks

Series 2 pedestals can be ordered with or without locks. Note, Individual locking drawers are not available.

Locks are randomly keyed unless otherwise specified. Other keying options include keyed alike or keyed with lock cores K001-K250. All locks are factory-installed and have a black finish.

24" Deep Cases Internal Drawer Dimensions Box drawer

Internal height: 4⁵/16"
Internal width: 12¹/16"

• Internal depths: 183/8"

File drawer

Internal height: 9¹/₄"
Internal width: 12¹/₁₆"
Internal depths: 18³/₈"

Pedestal Accessories

All Series 2 pedestal accessories including the hanging file channel must be specified separately. See page 177 for accessories.

Mobile Pedestals

Series 2 mobile pedestals provide moveable storage within a workstation and tuck beneath a worksurface when not in use. Available drawer configurations are box/file, box/box/file and file/file.

Note: Series 2 pedestals, should not be mixed with standard, Dividends, Morrison, Reff or Currents pedestals. Mobile pedestals roll on four corner-mounted swivel casters and one bottom drawer-mounted caster for stability when the lower drawer is in the open position. The front corner casters are locking.



Mobile pedestals may be specified with an optional handle allowing easy mobility.

Keyed alike ordered separate, shipped separate.

All mobile steel pedestals include 13-gauge finished tops. A back is included with all Series 2 mobile pedestals.

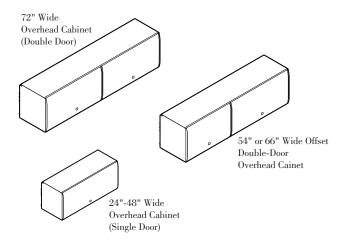
Pedestals may be specified without the top for attachment of a pedestal cushion. Pedestal cushion may be ordered through the Knoll Currents product line.

Series 2 Pedestals with Veneer Drawer Fronts

Series 2 pedestals may be specified with veneer fronts on floorstanding, mobile and doublewide pedestals.



Series 2 Overhead Storage Panel-Mounted Cabinets - Specifications



Series 2 Overhead Cabinet Front Profile

Overhead Cabinets and Book Shelves

Cabinets mount to the integral vertical channels on the systems specific panels to provide overhead storage within workstations.

Overhead cabinets consist of a top, shelf, end panels, overhead door with or without lock and required assembly screws. 24" to 48" wide cabinets have single doors while cabinets 54", 60", 66" and 72" wide have double doors. 54" wide overhead cabinets will ship with one 24" and one 30" door. 66" wide overhead cabinets will ship with one 30" and one 36" door. 54" and 66" overhead doors may be removed and reversed.

Overheads must match the width of single or multiple panels and cannot be mounted off-module.

All cabinets are shipped knocked-down.

Available Sizes (Nominal)

- Height: Cabinet 15"
- Depth: 141/8"
- Widths: 24", 30", 36", 42", 48", 54" 60", 66" and 72"

Cabinet and shelf specifications:

- Horizontal top and shelf: 18-gauge (24" to 48" wide), 16-gauge (60" to 72" wide) painted roll-formed steel
- Overhead door: 20-gauge painted roll-formed steel
- Overhead door end trim: Color injected, molded plastic
- End panels: 16-gauge painted steel with integral mounting hooks
- Overhead door suspension: Steel ball bearing

Interior Dimensions

The interior dimensions of overhead cabinets and shelves are:

- Depth: 12"
- Usable interior height: 125/8"
- Width: 1/8" shorter than the exterior width

Front View, Interior Height



Top View, Interior Depth



Cabinet Door Clearance

Cabinet doors open over the tops of cabinets. Required clearance is $16^{1/4}$ " total height (height of cabinet plus top clearance required).

Touchdown Overhead Cabinets

Touchdown overhead cabinets are equipped with hydraulic assist cylinders that allow the overhead cabinet front to gently fall to a closed position.

Touchdown mechanisms may be retrofitted in the field to any Series 2 overhead cabinet excluding Veneer fronts.

Task Lights

All cabinets and shelves will accept standard Dividends task lights. For information, please see accessories section for task lights. Task lights must be ordered separately.

Locks

Locks are standard on overhead cabinets and keyed randomly unless otherwise specified. Other keying options include keyed alike or keyed with lock cores K001-K250. All locks are factory-installed and are black finish. Cabinets can also be specified without locks if required. When locks are not specified a plug is located in the lock position. Optional lock retrofit kits are available for field installation at a later date if required. See page 193 for additional keying information.

Series 2 Overhead Storage Panel Upmount Cabinets - Specifications

Panel Upmount Overhead Cabinets used on Dividends panels

Upmount cabinets mount to 50" high panels to provide overhead storage within workstations as an alternative to overheads panel-mounted on 64" high panels. Upmount cabinets have full finished backs and require upmount brackets for mounting.

When installed on 50" high Dividends panels, upmount cabinets match up to the overall 64" height of panel-mounted overhead cabinets and freestanding overdesks to provide a consistent height within the facility.

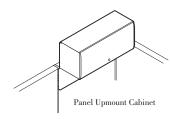
Overhead cabinets consist of a top, shelf, end panels, enclosed back, overhead door with or without lock and required assembly screws. 30" to 48" wide cabinets have single doors while cabinets 54", 60", 66" and 72" wide have double doors. 54" wide overhead cabinets will ship with one 24" and one 30" door. 66" wide overhead cabinets will ship with one 30" and one 36" door. 54" and 66" overhead doors may be removed and reversed.

Upmount cabinets are shipped knocked-down.

Upmount overheads must match the width of single or multiple panels and cannot be mounted off module.

Available Sizes (Nominal)

- Height: 15"
 Depth: 13 ½"
- Widths: 30", 36", 42", 48", 54" 60", 66" and 72"



Series 2 Upmount cabinet specification:

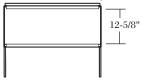
- Horizontal top and shelf: 18-gauge (30" to 48" wide), 16-gauge (60" to 72" wide) painted roll-formed steel
- Overhead door: 20-gauge painted roll-formed steel
- Overhead door suspension: Steel ball-bearing
- Overhead door end trim: Color injected, molded plastic
- End panels: 16-gauge painted steel with integral mounting hooks
- Upmount brackets: 14-gauge steel

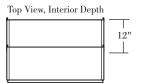
Interior Dimensions

Upmount cabinet interiors measure:

- Depth 12"
- Usable interior height: 125/8"
- Width: 1/8" shorter than the exterior width.

Front View, Interior Height

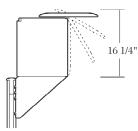




Cabinet Door Clearance

Cabinet doors open over the tops of cabinets. Required clearance is: 16^{1} /4" total height (height of cabinet plus top clearance required).

Side View, Door Clearance



Available Sizes

- Height: 15"
- Depth: 131/2"
- Widths: 30", 36", 42", 48"

Upmount Brackets

Cabinet upmount brackets are required for upmount applications. Upmount brackets are ordered separately in pairs.



"Touchdown" Overhead Cabinets

Touchdown Overhead cabinets are equipped with hydraulic assist cylinders that allows the overhead cabinet front to gently fall to a closed position.

Retrofit mechanisms may be field added to any Series 2 overhead cabinet with the exception of Veneer front cabinets.

Locks

Locks are standard on overhead cabinets and keyed randomly unless otherwise specified. Other keying options include keyed alike or keyed with lock cores K001-K250. All locks are factory-installed and are black finish. Cabinets can also be specified without locks if required. When locks are not specified a plug is located in the lock position. Optional lock retrofit kits are available for field-installation at a later date if required. See page 193 for additional keying information.

Task Lights

All upmount cabinets will accept task lights. For information, please see accessories section for task lights. Task lights must be ordered separately.

Series 2 Overhead Storage Panel-Mounted Bookshelves - Specifications



Overhead Book Shelves

Book shelves mount to the integral vertical channels on panels to provide overhead storage within workstations.

Book shelves include a shelf, end panels, open back and required assembly screws.

Shelves must match the width of single or multiple panels and cannot be mounted off-module.

All book shelves are shipped knocked-down.

Available Sizes (Nominal)

- Height: shelf 8"
- Depth: 14¹/₈"
 Widths: 24", 30", 36", 42", 48", 54" 60", 66" and 72"

Shelf Specifications

- · Horizontal shelf: 18-gauge (24" to 48" wide), 16-gauge (60" to 72" wide) painted roll-formed steel
- End panels: 16-gauge painted steel with integral mounting hooks

Top View, Interior Depth



Available Sizes (Nominal)

• Height: 8"

• Depth: 12"

• Widths: 36", 42", and 48"

Task Lights Bookshelves

All shelves will accept standard Dividends task lights. For information, please see accessories section. Task lights must be ordered separately.

Series 2 Overhead Storage Task Lights - Specifications

Task Lights

Dividends task lights are available in standard and electronic ballast models. Task lights must be ordered separately from overhead cabinets and overdesk units.

All task lights include mounting hardware for attachment to overhead cabinets and shelves, upmount cabinets and freestanding overdesks.

Task light housings are painted dark grey.

Task Light Mounting Positions

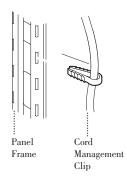
Task lights have adjustable mounting brackets that lock into integral channels in the underside of the cabinet's lower shelf. The spring steel adjustable mounting brackets flex to install without requiring tools and allow the light to be positioned at any position side-to-side and front-to-back.

Cordset Wire Management

The cordset exits out of the center back of the task light housing. This allows the cordset to be positioned either to the right or left of the task light to access the closest available duplex.

Cord Management Clips

Cord management clips attach to the integral slotted channels on panel frames to manage task light cordsets. Clips are 3/8" high black molded plastic construction. Additional cord management clips can be ordered separately.



New York City Applications

Task lights are approved for New York City installations.

City of Chicago Applications

City of Chicago task lights have a 9' power cord with a resettable circuit breaker built into the plug. To specify City of Chicago task lights, add a "CH" suffix to the end of the pattern number.

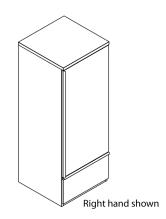
Specifications

Task Lights

Specify task light one size or less than the overall cabinet or overdesk width. Task lights are dark grey finish

Series 2 Storage Towers - Specifications





Series 2 Storage Tower

Series 2 freestanding storage towers are stand-alone storage units that provide vertical storage.

Available Sizes (Nominal)

Depth: 24" Width: 15", 24", 30" Height: 42", 50" and 64"

Constructions

Series 2 storage towers match the aesthetic of the Series 2 pedestal and double wide pedestal. Storage Tower specifications:

- Outer wrapper: 20-gauge steel
- Door front: 20-gauge steel
- Drawer front: 20-gauge steel
- Storage tower cap: 20-gauge steel
- Tower base: 18-gauge steel
- Box drawer suspension: Full ball bearing slides
- Leveling glides: 3/8" diameter steel stem with 1" of height adjustment
- Vertical supports: 18-gauge steel

Locks

Storage towers can be ordered with or without lock. When specified without locks plugs, a lock plug is included. An optional lock retrofit kit is available for field installation of locks at a later date.

Locks are keyed randomly unless otherwise specified. Other options include keyed alike or keyed with lock cores K001-K250. All locks are factory installed and have a black finish

- Single door towers: Include (2) locks (except full-height door)
- Double door towers: Include (2)
- Wardrobe towers: Include (3) locks
- 15" wide Side Access Bookcase and Display towers: Include (1) lock
- 24" wide Side Access Bookcase and Display towers: Include (2) locks

See page 193 for additional keying information.

Storage Tower Accessories

Hanging file bars for front to back and side-to-side filing for the lateral file are included with the storage tower. Please see accessories section for optional drawer accessories. **Note:** When a tower is specified with a wardrobe, the handedness of the case is determined by the location of the wardrobe.

For single door units without a wardrobe, the handedness of the case is determined by the hinge side of the door.

For side access bookcase and display towers without wardrobes, the handedness is determined by the orientation of the Bookcase.

Note: Worksurfaces may be connected to side access bookcase and display towers only. This may be accomplished by using the worksurface splice kit pattern DT3WSP. Remember to specify a finish color.

Shelves

All Series 2 towers are shipped with (1) user adjustable shelf, with the exception of 64" tall Side Access Bookcase and Display towers which ship with (2).

Knoll Color Program

Core Paint Finishes

Specify Core finishes for all new customers

P1 Paint Finishes

1 1 1 ann 1	· iiiisiies
111	Jet Black
	(was 27 Matte Black)
112	Brown
113	Dark Grey (was Y3)
114	Folkstone Grey
115	Medium Grey
116	SandStone
117	Soft Grey (was E)

P1 Textured Paint Finishes

111T	Textured Jet Black
112T	Textured Brown
113T	Textured Dark Grey
114T	Textured Folkstone
115T	Textured Medium (
116T	Textured SandStone
117T	Textured Soft Grey

P2 Paint Finishes

611	Beige Mist Metallic
612	Medium Metallic Grey
	(was J)

P2 Textured Paint Finishes

611T	Textured Beige Mi
	Metallic
612T	Textured Medium

Metallic Grey

P3 Paint Finishes

118	Bright White
613	Silver (was 3)

P3 Textured Paint Finishes Textured Bright White

Color

All inside and outside case surfaces are painted in the same specified paint color.

Interior components and accessories are painted black. * Note, Series 2 pedestal accessories including hanging file bars must be ordered separately.

Note: For veneer front storage, specifiers must select a paint finish for the case as well as choosing a veneer selection for the front.

Custom Color Policy

For all colors outside the standard palettes for Series 2 storage as defined within this price list, Knoll will custom match to your specification according to the following requirements.

The request for custom paint color must be accompanied by a purchase order and by a master color match applied to metal, having dimensions of at least 3" X 5".

Knoll will evaluate the sample to determine application feasibility. Upon approval for application, Knoll will forward two factory samples with an assigned Knoll color name and code for customer approval. One of the approved samples must be signed and returned to Knoll before an order may be placed.

Upon receiving customer approval, Knoll will enter the order.

Custom colors will be processed at a P2 list price for standard non-metallic finishes or at a P3 list price for metallic or white finishes.

Extended lead-times may apply to custom paint match selections. Please consult your Customer Service Representative for current lead-time information.

For further assistance with ordering or specification of Series 2 storage products, consult your Knoll sales representative.

Veneer Finishes

Wood Finishes

Veneer Name	Finish Code	Veneer Grade
Black Oak	(Y851)	Techwood V1
Blond Maple	(Y821)	Techwood V1
Light Cherry	(Y831)	Techwood V1
Natural (formally "T")	(Y811)	Techwood V1
Wenge	(Y341)	Techwood V1
Medium Walnut	(Y323)	Techwood V1
Cherry	(Y319)	Techwood V1
Medium Teak	(Y342)	Techwood V1
Dark Grey Oak	(Y343)	Techwood V1
Dark Mahogany	(Y326)	Techwood V1
Light Oak	(Y327)	Techwood V1
Espresso	(Y344)	Techwood V1
Maple	(Y316)	Techwood V1
Medium Oak	(Y329)	Techwood V1
Bronze Cherry	(V312)	Natural V2
Maple	(V316)	Natural V2
Light Walnut	(V411)	Natural V2
Peacock Green Walnut	(V415)	Natural V2
Old English Walnut	(V417)	Natural V2
Smoked Walnut	(V418)	Natural V2
Straight Anigre	(V439)	Natural V2
Light Fawn Cherry	(V433)	Natural V2
Medium Brown Cherry	(V436)	Natural V2
Chalk Oak	(V421)	Natural V2
Light Oak	(V423)	Natural V2
Amber Oak	(V425)	Natural V2
Brown Oak	(V427)	Natural V2

Note: All V2 Oaks are quarter cut. All other V2 finishes are flat cut.

Legacy Paint Finishes

Specify Legacy Finishes to match existing product only. Legacy finishes are not available for new customers

P1 Paint Finishes Y1 Pewter P2 Paint Finishes

W Light Tan Metallic H Beige Metallic

Knoll Legacy Finish Selections Series 2 Veneer Front Storage Finish Colors

P1 Paint I	Finishes
LD	Charcoal Grey
LC	Oyster Grey
LE	Willow Grey

P2 Paint Finishes

Metallic Flint
U Light Metallic Grey
V Dark Metallic Grey
W Light Tan Metallic
H Beige Metallic

Knoll Legacy Finish Selections Series 2 Morrison Front Storage Finish Colors

P1 Paint Finishes

N2	Flint
NW	Light Tan
NH	Beige
P2 Paint	Finishes
2	Metallic Flint
U	Light Metallic Grey
W	Light Metallic Tan
Н	Metallic Beige
V	Dark Metallic Grey

P3 Paint Finishes
B White

Knoll Legacy Finish Selections Series 2 Currents Front Storage Finish Colors P1 Paint Finishes
N2 Flint
NW Light Tan
NH Beige

P2 Paint Finishes

2 Metallic Flint U Light Metallic Grey W Light Metallic Tan H Metallic Beige V Dark Metallic Grey

P3 Paint Finishes
B White

Pedestals Steel Front Floorstanding Pedestals

description	W	d	h	lock	pattern no.	P1	P2	P3
Floorstanding Pedestal with two box and one file	147/8"	171/4"	267/8"	Y	DS2PFL18A	\$548.	\$631.	\$658.
drawer with lock	147/8"	231/4"	267/8"	Y	DS2PFL24A	470.	541.	564.
	147/8"	291/4"	267/8"	Y	DS2PFL30A	633.	728.	763.



Floorstanding Pedestal with two file drawers with

lock		

147/8"	171/4"	267/8"	Y	DS2PFL18B	527.	607.	633.
147/8"	231/4"	267/8"	Y	DS2PFL24B	445.	513.	534.
147/8"	291/4"	267/8"	Y	DS2PFL30B	606.	695.	725.





Order Code

Example:	DS2PFL24A-117
DS2	Series 2 Steel Front
PF	Pedestal Floorstanding
L	Locking
24	Depth
Α	Box/Box/File
117	Soft Grey paint finish

Specification Information

Deduct \$15 from the list price for non-locking units. Substitute the "L" with a "N" within the pattern number to designate a non-locking unit, *example* (DS2PFN18A).

Note:

24" deep floorstanding pedestals do not include a back panel. Back panels must be ordered separately. 18" and 30" floorstanding pedestals have backs standard.

Application Notes

Hanging rails and other accessories are not included and must be ordered separately. (See pedestal accessories page (102), for pricing and ordering information)

Add a "Y" to the end of the pattern number to specify a front color that is different than the case color. P3 pricing automatically applies for all colors when utilizing this option.

Critical Dimensions

Dimensions under, $\boldsymbol{w},\,\boldsymbol{d} and\,\boldsymbol{h}$ are actual to the nearest 1/16"

24" Deep Floorstanding Pedestal Internal Drawer Dimensions

- Box drawer height: 45/16"
- Box drawer width: 12 1/16"
 Box drawer depth: 18 3/8"
- File drawer height: 91/4"
- File drawer width: 121/16"
- File drawer depth: 183/8"

Pedestals Steel Front Mobile Pedestals

description	W	d	h	lock	pattern no.	P1	P2	P3
Mobile Pedestal with one box and one file drawer	147/8"	163/4"	205/8"	Y	DS2PML18F	\$805.	\$927.	\$967.
	147/8"	223/4"	205/8"	Y	DS2PML24F	577.	663.	691.



	Mobile Po	edestal	with to	wo box	and	one file	drawer
--	-----------	---------	---------	--------	-----	----------	--------

147/8"	163/4"	263/8"	Y	DS2PML18A	906.	1,041.	1,086.
$14^{7/8}''$	223/4"	263/8"	Y	DS2PML24A	643.	741.	773.



Mobile Pedestal with two file drawers

147/8"	163/4"	263/8"	Y	DS2PML18B	878.	1,011.	1,054.
$14^{7/8}''$	223/4"	263/8"	Y	DS2PML24B	643.	741.	773.



Order Code

Example:	DS2PML24A-117
DS2	Series 2 Steel Front
PM	Pedestal Mobile
L	Locking
24	Depth
A	Box/Box/File
117	Soft Grey paint finish

Specification Information

Add \$50 list for Mobile Handle. Add a "P" between the "L" lock code and the case size to designate the handle option, *example* (DS2PMLP24A)

Deduct \$35 list for units without a top. Add an "O" in place of the "M" in the pattern number to designate the no-top option, example (DS2POL18A)

Application Notes

Hanging rails and other accessories are not included and must be ordered separately. (See pedestal accessories page (177), for pricing and ordering information)

Add a "Y" to the end of the pattern number to specify a front color that is different than the case color. P3 pricing automatically applies for all colors when utilizing this option.

Critical Dimensions

Dimensions under, **w**, **d** and **h** are actual to the nearest 1/16"

24" Deep Mobile Pedestal Internal Drawer Dimensions

- Box drawer height: 45/16"
- Box drawer width: 121/16"
- Box drawer depth: 91/4"
- File drawer height: 12 1/16"
 File drawer depth: 18 3/8"

Pedestals Steel Front Double Wide Pedestals

description	W	d	h	lock	pattern no.	P1	P2	Р3
Doublewide Pedestal with two file drawers	30"	183/4"	267/8"	Y	DS2DW30L	\$832.	\$957.	\$998.
	36"	183/4"	267/8"	Y	DS2DW36L	879.	1,012.	1,055.



Order	COL	16
F	.1	DCODWOO

Order Code

Example:	DS2DW30L-117
DS2	Series 2 Steel Front
DW	Doublewide Pedestal
30	30" wide
L	Locking
117	Soft Grey paint finish

Specification Information

Deduct \$20 from the list price for non-locking units. Substitute the "L" suffix with an "N" within the pattern number to designate a non-locking unit, example (DS2DW36L).

Application Notes

Doublewide pedestals are not intended for freestanding use and must be secured beneath a panel supported worksurface. (See Calibre lateral files price list for two drawer files that can be used for freestanding applications)

Add a "Y" to the end of the pattern number to specify a front color that is different than the case color. P3 pricing automatically applies for all colors when utilizing this option.

Critical Dimensions

Dimensions under, \mathbf{w} , \mathbf{d} and \mathbf{h} are actual to the nearest 1/16".

Doublewide Pedestal Internal Drawer Dimensions

- Lateral drawer height: 9³/₄"
 Lateral drawer width: 26³/₄" and $32^{3}/_{24}''$
- Lateral drawer depth: 153/4"

Overhead Storage Steel Front with Dividends Mounting Brackets

Panel Mount Overhead Storage

description	W	d	h	lock	pattern no.	P1	P2	P3
Panel mount overhead cabinet with lock	23 7/8"	141/8"	15"	Y	DS2PM24L	\$450.	\$519.	\$542.
	297/8"	141/8"	15"	Y	DS2PM30L	450.	519.	542.
	35 1/8"	141/8"	15"	Y	DS2PM36L	490.	564.	587.
	41 7/8"	141/8"	15"	Y	DS2PM42L	535.	614.	639.
	477/8"	141/8"	15"	Y	DS2PM48L	587.	675.	705.
	53 1/8"	141/8"	15"	Y	DS2PM54L	698.	803.	839.
	597/8"	141/8"	15"	Y	DS2PM60L	698.	803.	839.
	65 1/8"	141/8"	15"	Y	DS2PM66L	778.	895.	933.
	71 7/8"	141/2"	15"	Y	DS2PM72I	778.	895	933

Oı	rder Co	de
E	1	DOOD

Example:	DS2PM24L-117
DS2	Series 2 Steel Front
PM	Panel Mount Overhead
24	24" wide
L	Locking
117	Soft Grey paint finish

Specification Information

Deduct \$20 from the list price for non-locking units. Substitute the "L" suffix with an "N" within the pattern number to designate a non-locking unit, *example* (DS2PM24N). Units with two doors, deduct \$40 from the list.

24" through 48" wide units have a single door. 54" through 66" wide units have off-set double doors. 72" wide units have two doors. Units with two doors have two locks.

Application Notes

S2 panel mount overheads may be wall mounted using the Dividends Overhead Wall-mount Bracket. (See S2 overhead accessories)

Touch Down kits are intended for use with steel door fronts only. (See S2 overhead accessories for Touch-down kits for overheads)

Add \$150 list for Touch Down mechanism. Touch Down requires adding an "E" to the pattern number as indicated DS2PM24EL. For units with two doors add \$300 to the list.

Add a "Y" to the end of the pattern number to specify a front color that is different than the case color. P3 pricing automatically applies for all colors when utilizing this option.

Critical Dimensions

Dimensions under, \boldsymbol{w} , \boldsymbol{d} and \boldsymbol{h} are actual to the nearest $^{1}\!\!/_{16}\!''$.

Overhead Storage Steel Front with Dividends Mounting Brackets

Up-Mount Overhead Storage

description	W	d	h	lock	pattern no.	P1	P2	Р3
Up-mount overhead cabinet with back and lock	297/8"	141/8"	15"	Y	DS2UM30L	\$613.	\$705.	\$735.
	357/8"	141/8"	15"	Y	DS2UM36L	632.	728.	760.
	41 7/8"	141/8"	15"	Y	DS2UM42L	654.	750.	784.
	477/8"	141/8"	15"	Y	DS2UM48L	665.	765.	797.
./	53 7/8"	141/8"	15"	Y	DS2UM54L	895.	1,028.	1,072.
	597/8"	141/8"	15"	Y	DS2UM60L	895.	1,028.	1,072.
V	657/8"	141/8"	15"	Y	DS2UM66L	934.	1,074.	1,121.
	71 7/8"	141/8"	15"	Y	DS2UM72L	934.	1,074.	1,121.
Series 2 Steel Front Up-Mount Bracket (Dividends)	⁷ /8"	123/16"	113/4"	N/A	DB1U18	67.	73.	78.



Order Code Specification Information Application Notes Critical Dimensions Example: DS2UM30L-117 Deduct \$20 from the list price for Touch Down kits are intended for Dimensions under, w, d and h are non-locking units. Substitute the "L" suffix with an "N" within the use with steel door fronts only. (See actual to the nearest 1/16". DS2 Series 2 Steel Front S2 overhead accessories for UM Up-Mount Overhead pattern number to designate a Touch-down kits for overheads) non-locking unit, *example* (DS2UM30N). Units with two doors, 30 30" wide Add \$150 list for Touch Down Locking mechanism. Touch Down requires deduct \$40 from the list. 117 Soft Grey paint finish adding an "E" to the pattern number 24" through 48" wide units have a single door. 54" through 66" wide as indicated DS2UM30EL. For units with two doors add \$300 to the units have off-set double doors. 72" wide units have two doors. Units Add a "Y" to the end of the pattern with two doors have two locks. number to specify a front color that Up-mount overhead cabinets is different than the case color. P3 include an enclosed back. pricing automatically applies for all colors when utilizing this option. Up-mount brackets are required and must be ordered separately.

Overhead Storage Steel Front with Dividends Mounting Brackets

Stanchion Mount Overhead Storage

description	W	d	h	lock	pattern no.	P1	P2	P3
Stanchion mount overhead cabinet with back and	357/8"	141/8"	15"	Y	DS2OD36L	\$1,009.	\$1,160.	\$1,212.
lock	417/8"	141/8"	15"	Y	DS2OD42L	1,029.	1,183.	1,235.
	477/8"	141/8"	15"	Y	DS2OD48L	1,043.	1,198.	1,249.
	537/8"	141/8"	15"	Y	DS2OD54L	1,270.	1,460.	1,526.
	597/8"	141/8"	15"	Y	DS2OD60L	1,270.	1,460.	1,526.
	657/8"	141/8"	15"	Y	DS2OD66L	1,310.	1,508.	1,572.
	717/8"	141/8"	15"	Y	DS2OD72L	1,310.	1,508.	1,572.

Example:	DS2OD36L-117
DS2	Series 2 Steel Front
OD	Stanchion Mount Overhead
36	36" wide
L	Locking

Soft Grey paint finish

Order Code

117

Specification Information

Deduct \$20 from the list price for non-locking units. Substitute the "L" suffix with an "N" within the pattern number to designate a non-locking unit, *example* (DS20D36N). Units with two doors, deduct \$40 from the list.

36" through 48" wide units have a single door. 54" through 66" units have off-set double doors. 72" wide units have two doors. Units with two doors have two locks.

Stanchion mount overhead storage cabinets include an enclosed back.

Application Notes

Touch Down kits are intended for use with steel door fronts only. (See S2 overhead accessories for Touch-down kits for overheads)

Add \$150 list for Touch Down mechanism. Touch Down requires adding an "E" to the pattern number as indicated DS20D36EL. For units with two doors add \$300 to the list.

Add a "Y" to the end of the pattern number to specify a front color that is different than the case color. P3 pricing automatically applies for all colors when utilizing this option.

Critical Dimensions

Dimensions under, **w**, **d** and **h** are actual to the nearest 1/16''.

Overhead Storage Steel Front with Reff Mounting Brackets $Panel\ Mount\ Overhead\ Storage$

description	W	d	h	lock	pattern no.	P1	P2	Р3
Panel mount overhead cabinet with lock	23 7/8"	141/8"	15"	Y	RS2PM24L	\$513.	\$538.	\$565.
	297/8"	141/8"	15"	Y	RS2PM30L	513.	538.	565.
	35 1/8"	141/8"	15"	Y	RS2PM36L	524.	552.	579.
	41 7/8"	141/8"	15"	Y	RS2PM42L	538.	566.	594.
	47 7/8"	141/8"	15"	Y	RS2PM48L	558.	585.	614.
	53 1/8"	141/8"	15"	Y	RS2PM54L	766.	804.	844.
*	597/8″	141/8"	15"	Y	RS2PM60L	766.	804.	844.
	65 7/8"	141/8"	15"	Y	RS2PM66L	791.	830.	874.
	71 7/8"	141/8"	15"	Y	RS2PM72L	791.	830.	874.

Order Co	de	Specification Information	Application Notes
Example:	RS2PM24L-113	Deduct \$20 from the list price for	Touch Down kits are inte
RS2	Series 2 Steel Front (Reff)	non-locking units. Substitute the "L" suffix with an "N" within the pattern number to designate a	use with steel door fronts S2 overhead accessories for Touch-down kits for overh
PM	Panel Mount Overhead	non-locking unit, example	3
24	24" wide	(RS2PM24L). Units with two doors,	Add \$150 list for Touch I mechanism. Touch Down
L	Locking	deduct \$40 from the list.	adding and "E" to the part
113	Dark Grey	24" through 48" wide units have a single door. 54" through 66" wide units have off-set double doors. 72" wide units have two doors. Units with two doors have two locks.	number as indicated RS2 For units with two doors a the list.

Note: this product features a steel front with Reff components mounting features.

Touch Down kits are intended for use with steel door fronts only. (See S2 overhead accessories for Touch-down kits for overheads) Add \$150 list for Touch Down mechanism. Touch Down requires adding and "E" to the pattern number as indicated RS2PM30EL. For units with two doors add \$300 to the list.

Critical Dimensions

Overhead Storage Steel Front with Reff Mounting Brackets $Up ext{-}Mount\ Overhead\ Storage}$

description	W	d	h	lock	pattern no.	P1	P2	Р3
Up-mount overhead cabinet with back and lock	237/8"	141/8"	15"	Y	RS2UM24L	\$640.	\$674.	\$707.
	297/8"	141/8"	15"	Y	RS2UM30L	640.	674.	707.
	357/8"	141/8"	15"	Y	RS2UM36L	662.	695.	730.
	41 7/8"	141/8"	15"	Y	RS2UM42L	682.	717.	750.
./	477/8"	141/8"	15"	Y	RS2UM48L	694.	729.	766.
	53 7/8"	141/8"	15"	Y	RS2UM54L	935.	982.	1,030.
V	597/8"	$14^{1/8}''$	15"	Y	RS2UM60L	935.	982.	1,030.
	65 7/8"	141/8"	15"	Y	RS2UM66L	972.	1,021.	1,073.
	71 7/8"	141/8"	15"	Y	RS2UM72L	972.	1,021.	1,073.
Series 2 Veneer Front Up-mount Overhead Bracket (Reff)	123/16"	⁷ /8"	113/4"		RB1U18	282.	297.	311.



Order Co	de	Specification Information	Application Notes	Critical Dimensions
Example: RS2 UM 30 L 113	RS2UM30L-113 Series 2 Steel Front (Reff) Up-Mount Overhead 30" Wide Locking Dark Grey	Deduct \$20 from the list price for non-locking units. Substitute the "L" suffix with an "N" within the pattern number to designate a non-locking unit, example (RS2UM30N). Units with two doors, deduct \$40 from the list. 24" through 48" wide units have a single door. 54" through 66" wide units have off-set double doors. 72" wide units have two doors. Units with two doors have two locks.	Touch Down kits are intended for use with steel door fronts only. (See S2 overhead accessories for Touch Down kits for overheads) Add \$150 list for Touch Down mechanism. Touch Down requires adding and "E" to the pattern number as indicated RS2UM30EL. For units with two doors add \$300 to the list.	Dimensions under w, d and h are actual to the nearest $\frac{1}{6}$ ".
		Up-mount brackets are required and must be ordered separately.		

description	type	W	d	h	lock	pattern no.	P1	P2	Р3
42" High Side Access Bookcase tower with two	left hand	147/8"	23 1/2"	41 5/16"	Y	DT3SBLH4215BBFL	\$1,422.	\$1,635.	\$1,706.
box and one file drawer (right hand shown)	right hand	147/8"	231/2"	415/16"	Y	DT3SBRH4215BBFL	1,422.	1,635.	1,706.



42" High Side Access Bookcase tower with two	left hand	14 7/8'"	$23^{1}/2''$	41 5/16"	Y	DT3SBLH4215FFL	1,356.	1,561.	1,628.
file drawers (right hand shown)	right hand	147/9"	231/2"	415/16"	Y	DT3SBBH4215FFI	1 356	1.561	1 628



50" High Single Door tower with two box and one file drawer (right hand shown)

left hand	$14^{7}/8''$	$23^{1}/_{2}''$	$48^{5}/16''$	Y	DT3SLH5015BBFL	1,667.	1,917.	2,000.
right hand	147/8"	231/2"	485/16"	Y	DT3SRH5015BBFL	1,667.	1,917.	2,000.



Order Code

Example: DT3SBLH5715BBFL-DT3 Series 2 Steel Front SB Side Access Bookcase LH Left Hand Access 57 57" High 15 15" Wide В Box Drawer В Box Drawer F File Drawer ī Locking 117 Soft Grey paint finish

Specification Information

For non-locking towers, deduct \$60 from the list price for single door and double door units or \$75 list for wardrobe units. Subtitute the "L" suffix with an "N" within the pattern number to designate a non-locking unit, example (DT3SLH5015BBFN)

"M" drawers consisting of a box drawer body with a file drawer head are available by substituting any two "B" or any one "F" character within the pattern number, example (DT3SLH5015MFN). Multiple "M" drawers may be specified providing they equal the total modules available.

A 6" drawer, behind a cupboard door is available by adding the numeral 1 to the end of the pattern number, example (DT3SLH6415BBFL1)Note: 6" drawers behind doors are not available within the wardrobe portion of towers. Drawers behind doors can be specified with fronts painted in one of 6 accent colors. If an accent color is not selected the fronts will be painted black. Accent colors include, (MEY) Memo Yellow, (MRG) Marine Grey, (SFG)Seafoam Green, (REG) Robbins Egg Blue, (SSP) Sunset Pink and (KRD) Knoll

Note: Drawer behind door list pricing is as follows: 1= \$250

Application Notes

Hanging rails and other accessories are not included and must be ordered separately. Hanging rails are included with 24" and 30" wide lateral drawers only. (See Tower Accessories for pricing and order entry information)

Half depth adjustable shelves and coat hooks may be ordered separately allowing the cupboard area of the 15", 24" and 30" wide towers to support binders as well as shorter coats. (See Tower Accessories for pricing and order entry information) Note: Series 2 Steel front doors are standard without a handle. Handles may be ordered for cupboard doors as a special.

Single door towers: Include (2) locks

Double door towers: Include (2) locks

Wardrobe towers: Include (3) locks

15" wide Side Access Bookcase and Display towers: Include (1) lock

24" wide Side Access Bookcase and Display towers: Include (2) locks

Critical Dimensions

Dimensions under, \boldsymbol{w} , \boldsymbol{d} and \boldsymbol{h} are actual to the nearest $^1\!/_{16}{''}$

42", 50", 57" and 64" Tower Internal Dimensions

- Box and M drawer height: 45/16"
- Box and M drawer width: 121/16"
- Box and M drawer depth: 183/8"
- File drawer height: 9¹/₄"
- File drawer width: 121/16"
- File drawer depth: 183/8"

Note: All towers are configured from the top down with standard combinations of box and file drawers.

description	type	W	d	h	lock	pattern no.	PI	P2	P3
50" High Single Door tower with two file drawers	left hand	$14^{7}/8''$	$23^{1}/2''$	48 5/16"	Y	DT3SLH5015FFL	\$1,503.	\$1,729.	\$1,803.
(right hand shown)	right hand	$14^{7}/8''$	231/2"	48 5/16"	Y	DT3SRH5015FFL	1,503.	1,729.	1,803.



50" High Single Door tower with two box and two	left hand	$14^{7}/8''$	231/2"	485/16"	Y	DT3SLH5015BBFFL	1,824.	2,097.	2,190.
file drawers (right hand shown)	right hand	147/8"	231/2"	485/16"	Y	DT3SRH5015BBFFL	1.824	2.097	2.190.



50" High Single Door tower with three file drawers (right hand shown)

left hand	147/8"	$23^{1}/2''$	$48^{5}/16''$	Y	DT3SLH5015FFFL	1,687.	1,939.	2,024.
right hand	147/8"	231/2"	485/16"	Y	DT3SRH5015FFFL	1,687.	1,939.	2,024.



Order Code

Example: DT3SBLH5715BBFL-DT3 Series 2 Steel Front SB Side Access Bookcase LH Left Hand Access 57 57" High 15 15" Wide В Box Drawer В Box Drawer F File Drawer ī Locking 117 Soft Grey paint finish

Specification Information

For non-locking towers, deduct \$60 from the list price for single door and double door units or \$75 list for wardrobe units. Subtitute the "L" suffix with an "N" within the pattern number to designate a non-locking unit, example (DT3SLH5015BBFN) "M" drawers consisting of a box drawer body with a file drawer head are available by substituting any two "B" or any one "F" character within the pattern number, example (DT3SLH5015MFN). Multiple "M" drawers may be specified providing they equal the total modules available.

A 6" drawer, behind a cupboard

door is available by adding the numeral 1 to the end of the pattern number, example (DT3SLH6415BBFL1)Note: 6" drawers behind doors are not available within the wardrobe portion of towers. Drawers behind doors can be specified with fronts painted in one of 6 accent colors. If an accent color is not selected the fronts will be painted black. Accent colors include, (MEY) Memo Yellow, (MRG) Marine Grey, (SFG)Seafoam Green, (REG) Robbins Egg Blue, (SSP) Sunset Pink and (KRD) Knoll

Note: Drawer behind door list pricing is as follows: 1= \$250

Application Notes

Hanging rails and other accessories are not included and must be ordered separately. Hanging rails are included with 24" and 30" wide lateral drawers only. (See Tower Accessories for pricing and order entry information)

Half depth adjustable shelves and coat hooks may be ordered separately allowing the cupboard area of the 15", 24" and 30" wide towers to support binders as well as shorter coats. (See Tower Accessories for pricing and order entry information)Note: Series 2 Steel front doors are standard without a handle. Handles may be ordered for cupboard doors as a special.

Single door towers: Include (2) locks

Double door towers: Include (2)

Wardrobe towers: Include (3) locks

15" wide Side Access Bookcase and Display towers: Include (1) lock

24" wide Side Access Bookcase and Display towers: Include (2) locks

Critical Dimensions

Dimensions under, w, d and h are actual to the nearest 1/16"

42", 50", 57" and 64" Tower Internal Dimensions

- Box and M drawer height: 45/16"
- Box and M drawer width: 121/16"
- Box and M drawer depth: 183/8"
- File drawer height: 9¹/₄/₄
- File drawer width: 121/16"
- File drawer depth: 18³/8"

Note: All towers are configured from the top down with standard combinations of box and file drawers.

description	type	W	d	h	lock	pattern no.	P1	P2	Р3
50" High Side Access Bookcase tower with two	left hand	147/8"	231/2"	485/16"	Y	DT3SBLH5015BBFL	\$1,500.	\$1,723.	\$1,799.
box and one file drawer (right hand shown)	right hand	147/8"	231/2"	485/16"	Y	DT3SBRH5015BBFL	1,500.	1,723.	1,799.



50" High Side Access Bookcase tower with two	left hand	147/8"	231/2"	485/16"	Y	DT3SBLH5015FFL	1,422.	1,635.	1,706.
file drawers (right hand shown)	mi mla a la a mal	1.47/2"	291/2//	405/2/	v	DT2CDDUE01EEEI	1 499	1 695	1.706



57" High Single Door tower with two file drawers (right hand shown)

left hand	$14^{7}/8''$	$23^{1}/2''$	563/16"	Y	DT3SLH5715FFL	1,542.	1,775.	1,849.
right hand	147/8"	231/2"	563/16"	Y	DT3SRH5715FFL	1,542.	1,775.	1,849.



Order Code

Example:	DT3SBLH5715BBFL- 117
DT3	Series 2 Steel Front
SB	Side Access Bookcase
LH	Left Hand Access
57	57" High
15	15" Wide
В	Box Drawer
В	Box Drawer
F	File Drawer
L	Locking
117	Soft Grey paint finish

Specification Information

For non-locking towers, deduct \$60 from the list price for single door and double door units or \$75 list for wardrobe units. Subtitute the "L" suffix with an "N" within the pattern number to designate a non-locking unit, example (DT3SLH5015BBFN)

"M" drawers consisting of a box drawer body with a file drawer head are available by substituting any two "B" or any one "F" character within the pattern number, example (DT3SLH5015MFN). Multiple "M" drawers may be specified providing they equal the total modules available.

A 6" drawer, behind a cupboard

door is available by adding the numeral 1 to the end of the pattern number, example (DT3SLH6415BBFL1)Note: 6" drawers behind doors are not available within the wardrobe portion of towers. Drawers behind doors can be specified with fronts painted in one of 6 accent colors. If an accent color is not selected the fronts will be painted black. Accent colors include, (MEY) Memo Yellow, (MRG) Marine Grey, (SFG)Seafoam Green, (REG) Robbins Egg Blue, (SSP) Sunset Pink and (KRD) Knoll Red.

Note: Drawer behind door list pricing is as follows: 1= \$250

Application Notes

Hanging rails and other accessories are not included and must be ordered separately. Hanging rails are included with 24" and 30" wide lateral drawers only. (See Tower Accessories for pricing and order entry information)

Half depth adjustable shelves and coat hooks may be ordered separately allowing the cupboard area of the 15", 24" and 30" wide towers to support binders as well as shorter coats. (See Tower Accessories for pricing and order entry information) Note: Series 2 Steel front doors are standard without a handle. Handles may be ordered for cupboard doors as a special.

Single door towers: Include (2) locks

Double door towers: Include (2)

Wardrobe towers: Include (3) locks

15" wide Side Access Bookcase and Display towers: Include (1) lock

24" wide Side Access Bookcase and Display towers: Include (2) locks

Critical Dimensions

Dimensions under, \boldsymbol{w} , \boldsymbol{d} and \boldsymbol{h} are actual to the nearest $^1\!/_{16}{''}$

42", 50", 57" and 64" Tower Internal Dimensions

- Box and M drawer height: 45/16"
- Box and M drawer width: 121/16"
- Box and M drawer depth: 183/8"
- File drawer height: 9¹/₄"
- File drawer width: 121/16"
- File drawer depth: 183/8"

Note: All towers are configured from the top down with standard combinations of box and file drawers.

description	type	W	d	h	lock	pattern no.	P1	P2	Р3
57" High Single Door tower with two box and one	left hand	147/8"	231/2"	563/16"	Y	DT3SLH5715BBFL	\$1,706.	\$1,961.	\$2,046.
file drawer (right hand shown)	right hand	147/8"	231/2"	563/16"	Y	DT3SRH5715BBFL	1,706.	1,961.	2,046.



57" High Single Door tower with three file drawers (right hand shown)

left hand	$14^{7/8}''$	$23^{1}/2''$	563/16"	Y	DT3SLH5715FFFL	1,725.	1,983.	2,067.
right hand	147/8"	231/2"	563/16"	Y	DT3SRH5715FFFL	1,725.	1,983.	2,067.



57" High Side Access Bookcase tower with two file drawers (right hand shown)

left hand	$14^{7/8}''$	$23^{1}/2''$	563/16"	Y	DT3SBLH5715FFL	1,542.	1,775.	1,849.
right hand	147/8"	231/2"	563/16"	Y	DT3SBRH5715FFL	1,542.	1,775.	1,849.



Order Code

Example: DT3SBLH5715BBFL-DT3 Series 2 Steel Front SB Side Access Bookcase LH Left Hand Access 57 57" High 15 15" Wide В Box Drawer В Box Drawer F File Drawer ī Locking 117 Soft Grey paint finish

Specification Information

For non-locking towers, deduct \$60 from the list price for single door and double door units or \$75 list for wardrobe units. Subtitute the "L" suffix with an "N" within the pattern number to designate a non-locking unit, example (DT3SLH5015BBFN) "M" drawers consisting of a box drawer body with a file drawer head are available by substituting any two "B" or any one "F" character within the pattern number, example (DT3SLH5015MFN). Multiple "M" drawers may be specified providing they equal the total modules available.

A 6" drawer, behind a cupboard

door is available by adding the numeral 1 to the end of the pattern number, example (DT3SLH6415BBFL1)Note: 6" drawers behind doors are not available within the wardrobe portion of towers. Drawers behind doors can be specified with fronts painted in one of 6 accent colors. If an accent color is not selected the fronts will be painted black. Accent colors include, (MEY) Memo Yellow, (MRG) Marine Grey, (SFG)Seafoam Green, (REG) Robbins Egg Blue, (SSP) Sunset Pink and (KRD) Knoll

Note: Drawer behind door list pricing is as follows: 1= \$250

Application Notes

Hanging rails and other accessories are not included and must be ordered separately. Hanging rails are included with 24" and 30" wide lateral drawers only. (See Tower Accessories for pricing and order entry information)

Half depth adjustable shelves and coat hooks may be ordered separately allowing the cupboard area of the 15", 24" and 30" wide towers to support binders as well as shorter coats. (See Tower Accessories for pricing and order entry information)Note: Series 2 Steel front doors are standard without a handle. Handles may be ordered for cupboard doors as a special.

Single door towers: Include (2) locks

Double door towers: Include (2)

Wardrobe towers: Include (3) locks

15" wide Side Access Bookcase and Display towers: Include (1) lock

24" wide Side Access Bookcase and Display towers: Include (2) locks

Critical Dimensions

Dimensions under, w, d and h are actual to the nearest 1/16"

42", 50", 57" and 64" Tower Internal Dimensions

- Box and M drawer height: 45/16"
- Box and M drawer width: 121/16"
- Box and M drawer depth: 183/8"
- File drawer height: 9¹/₄/₄
- File drawer width: 121/16"
- File drawer depth: 18³/8"
- Note: All towers are configured

from the top down with standard combinations of box and file drawers.

description	type	w	d	h	lock	pattern no.	P1	P2	Р3
57" High Side Access Bookcase tower with two	left hand	147/8"	231/2"	56³/16"	Y	DT3SBLH5715BBFL	\$1,706.	\$1,961.	\$2,046.
box and one file drawer (right hand shown)	right hand	147/8"	23 1/2"	56³/16"	Y	DT3SBRH5715BBFL	1.706.	1.961.	2.046.



64" High Single Door tower with two box and one left hand 147/8" 231/2 635/16" DT3SLH6415BBFL 1,745. 2,007. 2.093. file drawer (right hand shown) 635/16" $14^{7/8}''$ 231/2" DT3SRH6415BBFL 1,745. 2,007. 2,093. right hand



64" High Single Door tower with two file drawers (right hand shown)

left hand	14 78"	23 72	63 716	Y	D13SLH6415FFL	1,582.	1,820.	1,899.
right hand	147/8"	23 1/2"	635/16"	Y	DT3SRH6415FFL	1,582.	1,820.	1,899.



Order Code

Example:	DT3SBLH5715BBFL- 117
DT3	Series 2 Steel Front
SB	Side Access Bookcase
LH	Left Hand Access
57	57" High
15	15" Wide
В	Box Drawer
В	Box Drawer
F	File Drawer
L	Locking
117	Soft Grey paint finish

Specification Information

For non-locking towers, deduct \$60 from the list price for single door and double door units or \$75 list for wardrobe units. Subtitute the "L" suffix with an "N" within the pattern number to designate a non-locking unit, example (DT3SLH5015BBFN)

"M" drawers consisting of a box drawer body with a file drawer head are available by substituting any two "B" or any one "F" character within the pattern number, example (DT3SLH5015MFN). Multiple "M" drawers may be specified providing they equal the total modules available.

A 6" drawer, behind a cupboard

door is available by adding the numeral 1 to the end of the pattern number, example (DT3SLH6415BBFL1)Note: 6" drawers behind doors are not available within the wardrobe portion of towers. Drawers behind doors can be specified with fronts painted in one of 6 accent colors. If an accent color is not selected the fronts will be painted black. Accent colors include, (MEY) Memo Yellow, (MRG) Marine Grey, (SFG)Seafoam Green, (REG) Robbins Egg Blue, (SSP) Sunset Pink and (KRD) Knoll Red.

Note: Drawer behind door list pricing is as follows: 1= \$250

Application Notes

Hanging rails and other accessories are not included and must be ordered separately. Hanging rails are included with 24" and 30" wide lateral drawers only. (See Tower Accessories for pricing and order entry information)

Half depth adjustable shelves and coat hooks may be ordered separately allowing the cupboard area of the 15", 24" and 30" wide towers to support binders as well as shorter coats. (See Tower Accessories for pricing and order entry information)Note: Series 2 Steel front doors are standard without a handle. Handles may be ordered for cupboard doors as a special.

Single door towers: Include (2) locks

Double door towers: Include (2)

Wardrobe towers: Include (3) locks

15" wide Side Access Bookcase and Display towers: Include (1) lock

24" wide Side Access Bookcase and Display towers: Include (2) locks

Critical Dimensions

Dimensions under, \boldsymbol{w} , \boldsymbol{d} and \boldsymbol{h} are actual to the nearest $^1\!/_16''$

42'', 50'', 57'' and 64'' Tower Internal Dimensions

- Box and M drawer height: 45/16"
- Box and M drawer width: 121/16"
- Box and M drawer depth: 183/8"
- File drawer height: 9¹/₄"
- File drawer width: 121/16"
- File drawer depth: 18³/8"

Note: All towers are configured from the top down with standard combinations of box and file drawers.

description	type	W	d	h	lock	pattern no.	P1	P2	P3
64" High Single Door tower with two box and two	left hand	147/8"	231/2"	63 5/16"	Y	DT3SLH6415BBFFL	\$1,887.	\$2,170.	\$2,265.
file drawers (right hand shown)	right hand	147/8"	231/2"	63 5/16"	Y	DT3SRH6415BBFFL	1,887.	2,170.	2,265.



64" High Single Door tower with three file drawers (right hand shown)

left hand	$14^{7/8}''$	$23^{1}/2''$	63 5/16"	Y	DT3SLH6415FFFL	1,761.	2,026.	2,115.
right hand	147/8"	231/2"	63 5/16"	Y	DT3SRH6415FFFL	1.761.	2.026.	2.115.



64" High Single Door tower with four file drawers (right hand shown)

left hand	147/8"	$23^{1}/2''$	63 5/16"	Y	DT3SLH6415FFFFL	1,916.	2,203.	2,300.
right hand	147/8"	231/2"	63 5/16"	Y	DT3SRH6415FFFFL	1,916.	2,203.	2,300.



Order Code

Example: DT3SBLH5715BBFL-DT3 Series 2 Steel Front SB Side Access Bookcase LH Left Hand Access 57 57" High 15 15" Wide В Box Drawer В Box Drawer F File Drawer ī Locking 117 Soft Grey paint finish

Specification Information

For non-locking towers, deduct \$60 from the list price for single door and double door units or \$75 list for wardrobe units. Subtitute the "L" suffix with an "N" within the pattern number to designate a non-locking unit, example (DT3SLH5015BBFN) "M" drawers consisting of a box drawer body with a file drawer head are available by substituting any two "B" or any one "F" character within the pattern number, example (DT3SLH5015MFN). Multiple "M" drawers may be specified providing they equal the total modules available.

A 6" drawer, behind a cupboard

door is available by adding the numeral 1 to the end of the pattern number, example (DT3SLH6415BBFL1)Note: 6" drawers behind doors are not available within the wardrobe portion of towers. Drawers behind doors can be specified with fronts painted in one of 6 accent colors. If an accent color is not selected the fronts will be painted black. Accent colors include, (MEY) Memo Yellow, (MRG) Marine Grey, (SFG)Seafoam Green, (REG) Robbins Egg Blue, (SSP) Sunset Pink and (KRD) Knoll

Note: Drawer behind door list pricing is as follows: 1= \$250

Application Notes

Hanging rails and other accessories are not included and must be ordered separately. Hanging rails are included with 24" and 30" wide lateral drawers only. (See Tower Accessories for pricing and order entry information)

Half depth adjustable shelves and coat hooks may be ordered separately allowing the cupboard area of the 15", 24" and 30" wide towers to support binders as well as shorter coats. (See Tower Accessories for pricing and order entry information)Note: Series 2 Steel front doors are standard without a handle. Handles may be ordered for cupboard doors as a special.

Single door towers: Include (2) locks

Double door towers: Include (2)

Wardrobe towers: Include (3) locks

15" wide Side Access Bookcase and Display towers: Include (1) lock

24" wide Side Access Bookcase and Display towers: Include (2) locks

Critical Dimensions

Dimensions under, w, d and h are actual to the nearest 1/16"

42", 50", 57" and 64" Tower Internal Dimensions

- Box and M drawer height: 45/16"
- Box and M drawer width: 121/16"
- Box and M drawer depth: 183/8"
- File drawer height: 9¹/₄/₄
- File drawer width: 121/16"
- File drawer depth: 18³/8"

Note: All towers are configured from the top down with standard combinations of box and file drawers.

description	type	w	d	h	lock	pattern no.	P1	P2	Р3
64" High Side Access Bookcase tower with two	left hand	147/8"	231/2"	635/16"	Y	DT3SBLH6415BBFL	\$1,551.	\$1,785.	\$1,861.
box and one file drawer (right hand shown)	right hand	147/8"	231/2"	635/16"	Y	DT3SBRH6415BBFL	1.551.	1.785.	1.861.



64" High Side Access Bookcase tower with two file drawers (right hand shown)

left hand	$14^{7/8}''$	$23^{1}/2''$	635/16"	Y	DT3SBLH6415FFL	1,476.	1,696.	1,768.
right hand	15"	231/2"	635/16"	Y	DT3SBRH6415FFL	1,476.	1,696.	1,768.



64" High Side Access Display tower with two box and one file drawer (right hand shown)

left hand	$14^{7/8}''$	$23^{1}/2''$	635/16"	Y	DT3BDLH6415BBFL	1,571.	1,807.	1,885.
right hand	147/8"	231/2"	635/16"	Y	DT3BDRH6415BBFL	1,571.	1,807.	1,885.



Note: Display towers are open to access on two sides, i.e., the front and one side.

Order Code

DT3 Series 2 Steel Front SB Side Access Bookcase LH Left Hand Access
LH Left Hand Access
57 57" High
15 15" Wide
Box Drawer
Box Drawer
File Drawer
L Locking
117 Soft Grey paint finish

Specification Information

For non-locking towers, deduct \$60 from the list price for single door and double door units or \$75 list for wardrobe units. Subtitute the "L" suffix with an "N" within the pattern number to designate a non-locking unit, example (DT3SLH5015BBFN)

"M" drawers consisting of a box drawer body with a file drawer head are available by substituting any two "B" or any one "F" character within the pattern number, example (DT3SLH5015MFN). Multiple "M" drawers may be specified providing they equal the total modules available.

A 6" drawer, behind a cupboard

door is available by adding the numeral 1 to the end of the pattern number, example (DT3SLH6415BBFL1)Note: 6" drawers behind doors are not available within the wardrobe portion of towers. Drawers behind doors can be specified with fronts painted in one of 6 accent colors. If an accent color is not selected the fronts will be painted black. Accent colors include, (MEY) Memo Yellow, (MRG) Marine Grey, (SFG)Seafoam Green, (REG) Robbins Egg Blue, (SSP) Sunset Pink and (KRD) Knoll Red

Note: Drawer behind door list pricing is as follows: 1= \$250

Application Notes

Hanging rails and other accessories are not included and must be ordered separately. Hanging rails are included with 24" and 30" wide lateral drawers only. (See Tower Accessories for pricing and order entry information)

Half depth adjustable shelves and coat hooks may be ordered separately allowing the cupboard area of the 15", 24" and 30" wide towers to support binders as well as shorter coats. (See Tower Accessories for pricing and order entry information)Note: Series 2 Steel front doors are standard without a handle. Handles may be ordered for cupboard doors as a special.

Single door towers: Include (2) locks

Double door towers: Include (2)

Wardrobe towers: Include (3) locks

15" wide Side Access Bookcase and Display towers: Include (1) lock

24" wide Side Access Bookcase and Display towers: Include (2) locks

Critical Dimensions

Dimensions under, \boldsymbol{w} , \boldsymbol{d} and \boldsymbol{h} are actual to the nearest $^1\!/_{16}{''}$

42", 50", 57" and 64" Tower Internal Dimensions

- Box and M drawer height: 45/16"
- Box and M drawer width: 121/16"
- Box and M drawer depth: 183/8"
- File drawer height: 9¹/₄"
- File drawer width: 121/16"
- File drawer depth: 18³/8"

Note: All towers are configured from the top down with standard combinations of box and file drawers.

description	type	W	d	h	lock	pattern no.	P1	P2	Р3
64" High Side Access Display tower with two file	left hand	147/8"	231/2"	63 5/16"	Y	DT3BDLH6415FFL	\$1,494.	\$1,719.	\$1,792.
drawers (right hand shown)	right hand	147/8"	231/2"	635/16"	Y	DT3BDRH6415FFL	1,494.	1,719.	1,792.



Note: Display towers are open to access on two sides, i.e., the front and one side.

Order Code

Example:	DT3SBLH5715BBFL- 117
DT3	Series 2 Steel Front
SB	Side Access Bookcase
LH	Left Hand Access
57	57" High
15	15" Wide
В	Box Drawer
В	Box Drawer
F	File Drawer
L	Locking
117	Soft Grey paint finish

Specification Information

For non-locking towers, deduct \$60 from the list price for single door and double door units or \$75 list for wardrobe units. Subtitute the "L" suffix with an "N"within the pattern number to designate a non-locking unit, example (DT3SLH5015BBFN)

"M" drawers consisting of a box drawer body with a file drawer head are available by substituting any two "B" or any one "F" character within the pattern number, example (DT3SLH5015MFN). Multiple "M" drawers may be specified providing they equal the total modules available.

A 6" drawer, behind a cupboard

door is available by adding the numeral 1 to the end of the pattern number, example (DT3SLH6415BBFL1)Note: 6" drawers behind doors are not available within the wardrobe portion of towers. Drawers behind doors can be specified with fronts painted in one of 6 accent colors. If an accent color is not selected the fronts will be painted black. Accent colors include, (MEY) Memo Yellow, (MRG) Marine Grey, (SFG)Seafoam Green, (REG) Robbins Egg Blue, (SSP) Sunset Pink and (KRD) Knoll Red.

Note: Drawer behind door list pricing is as follows: 1= \$250

Application Notes

Hanging rails and other accessories are not included and must be ordered separately. Hanging rails are included with 24" and 30" wide lateral drawers only. (See Tower Accessories for pricing and order entry information)

Half depth adjustable shelves and coat hooks may be ordered separately allowing the cupboard area of the 15", 24" and 30" wide towers to support binders as well as shorter coats. (See Tower Accessories for pricing and order entry information)Note: Series 2 Steel front doors are standard without a handle. Handles may be ordered for cupboard doors as a special.

Single door towers: Include (2) locks

Double door towers: Include (2)

Wardrobe towers: Include (3) locks

15" wide Side Access Bookcase and Display towers: Include (1) lock

24" wide Side Access Bookcase and Display towers: Include (2) locks

Critical Dimensions

Dimensions under, \boldsymbol{w} , \boldsymbol{d} and \boldsymbol{h} are actual to the nearest $^1\!/_16''$

42", 50", 57" and 64" Tower Internal Dimensions

- Box and M drawer height: 4⁵/16"
- Box and M drawer width: 121/16"
- Box and M drawer depth: 18³/8"
- File drawer height: 9¹/₄"
- File drawer width: 12 1/16"
- File drawer depth: 183/8"

Note: All towers are configured from the top down with standard combinations of box and file drawers.

description	type	W	d	h	lock	pattern no.	P1	P2	Р3
42" High Side Access Bookcase with two box and	left hand	23 7/8"	231/2"	41 5/16"	Y	DT3WSBLH4224BBFL	\$2,059.	\$2,368.	\$2,472.
one file drawer with wardrobe (left hand shown)	right hand	237/8"	231/2"	41 5/16"	Y	DT3WSBRH4224BBFL	2,059.	2,368.	2,472.



42" High Side Access Bookcase with two file drawers with wardrobe (left hand shown)

left hand	$23^{7}/8''$	$23^{1}/_{2}''$	41 5/16"	Y	DT3WSBLH4224FFL	1,979.	2,277.	2,376.
right hand	23 7/8"	231/2"	41 5/16"	Y	DT3WSBRH4224FFL	1,979.	2,277.	2,376.



50" High Single Door tower with wide drawer (left hand shown)

left hand	23 1/8"	$23^{1}/2''$	485/16"	Y	DT3SLH5024WL	1,414.	1,626.	1,698.
right hand	237/8"	231/2"	485/16"	Y	DT3SRH5024WL	1,414.	1,626.	1,698.



Order Code

Example:	DT3SBLH5724BBFL- 117
DT3	Series 2 Steel Front
SB	Side Access Bookcase
LH	Left Hand Access
57	57" High
24	24" Wide
В	Box Drawer
В	Box Drawer
F	File Drawer
L	Locking
117	Soft Grey paint finish
-	·

Specification Information

For non-locking towers, deduct \$60 from the list price for single door and double door units or \$75 list for units with wardrobe. Subtitute the "L" suffix with an "N"within the pattern number to designate a non-locking unit, example (DT3SLH6424BBFN)

"M" drawers consisting of a box drawer body with a file drawer head are available by substituting any two "B" or any one "F" character within the pattern number, example (DT3SLH6424MFN). Multiple "M" drawers may be specified providing they equal the total modules available.

A 6" drawer, behind a cupboard door is available by adding the numeral 1 to the end of the pattern number, example (DT3SLH6424BBFL1)

Note: 6" drawer behind doors are not available within the wardrobe portion of towers. Drawers behind doors can be specified with fronts painted in one of 6 accent colors. If an accent color is not selected the fronts will be painted black. Accent colors include, (MEY) Memo Yellow, (MRG) Marine Grey, (SFG) Seafoam Green, (REG) Robbins Egg Blue, (SSP) Sunset Pink and (KRD) Knoll Red

Application Notes

Hanging rails and other accessories are not included and must be ordered separately. Hanging rails are included with 24" and 30" wide lateral drawers only. (See Tower Accessories for pricing and order entry information)

Half depth adjustable shelves and coat hooks may be ordered separately allowing the cupboard and wardrobe area of the 15", 24" and 30" wide towers to support binders as well as shorter coats. (See Tower Accessories for pricing and order entry information)

Single door towers: Include (2) locks

Double door towers: Include (2) locks

Wardrobe towers: Include (3) locks

15" wide Side Access Bookcase and Display towers: Include (1) lock

24" wide Side Access Bookcase and Display towers: Include (2) locks

Critical Dimensions

Dimensions under, \boldsymbol{w} , \boldsymbol{d} and \boldsymbol{h} are actual to the nearest $^{1}\!/_{16}{''}$

 $50^{\prime\prime},\,57^{\prime\prime}$ and $64^{\prime\prime}$ Tower Internal Dimensions

- Box and M drawer height: 45/16"
- Box and M drawer width: 12 1/16"
- Box and M drawer depth: 183/8"
- File drawer height: 91/4"
- File drawer width: 12 1/16"
- File drawer depth: 183/8"
- Wide drawer height: 9%16"
- Wide drawer width: 20³/₄"
- Wide drawer depth: 22⁷/8"

Note: All towers are configured from the top down with standard combinations of box and file drawers.

Note: Drawer behind door list pricing is as follows:; 1= \$250

2.091.

Storage Towers Steel Front 24" Wide Storage Towers

description	type	W	d	h	lock	pattern no.	P1	P2	P3
50" High Single Door tower with two wide	left hand	23 7/8"	231/2"	485/16"	Y	DT3SLH5024WWL	\$1,647.	\$1,897.	\$1,979.
drawers (left hand shown)	right hand	23 7/8"	231/2"	485/16"	Y	DT3SRH5024WWL	1,647.	1,897.	1,979.



50" High Double Door tower with one wide

237/8''	$23^{1}/2''$	485/16"	Y	DT3D5024WL	1,743.	2,004.



24" and 30" wide double door cabinets may be ordered with a grommet option located in the back of the case by adding a "**G**" between the 4th and 5th character of the pattern number, example (DT3D**G**6424WL). Add \$100 list for this option. **Note**, by adding a "**G**" option, the cabinet will also receive AV hinged doors.

50" High Double Door tower with two wide

23 7/8"	231/2"	485/16"	Y	DT3D5024WWL	2,001.	2,302.	2,402.



24" and 30" wide double door cabinets may be ordered with a grommet option located in the back of the case by adding a "G" between the 4th and 5th character of the pattern number, example (DT3DG6424WL). Add \$100 list for this option. Note, by adding a "G" option, the cabinet will also receive AV hinged doors.

Order Code

Example: DT3SBLH5724BBFL-117 DT3 Series 2 Steel Front SB Side Access Bookcase LH Left Hand Access 57 57" High 24 24" Wide В Box Drawer В Box Drawer F File Drawer Locking Soft Grey paint finish

Specification Information

For non-locking towers, deduct \$60 from the list price for single door and double door units or \$75 list for units with wardrobe. Subtitute the "L" suffix with an "N"within the pattern number to designate a non-locking unit, example (DT3SLH6424BBFN)

"M" drawers consisting of a box drawer body with a file drawer head are available by substituting any two "B" or any one "F" character within the pattern number, example (DT3SLH6424MFN). Multiple "M" drawers may be specified providing they equal the total modules available.

A 6" drawer, behind a cupboard door is available by adding the numeral 1 to the end of the pattern number, example (DT3SLH6424BBFL1)

Note: 6" drawer behind doors are not available within the wardrobe portion of towers. Drawers behind doors can be specified with fronts painted in one of 6 accent colors. If an accent color is not selected the fronts will be painted black. Accent colors include, (MEY) Memo Yellow, (MRG) Marine Grey, (SFG) Seafoam Green, (REG) Robbins Egg Blue, (SSP) Sunset Pink and (KRD) Knoll Red

Application Notes

Hanging rails and other accessories are not included and must be ordered separately. Hanging rails are included with 24" and 30" wide lateral drawers only. (See Tower Accessories for pricing and order entry information)

Half depth adjustable shelves and coat hooks may be ordered separately allowing the cupboard and wardrobe area of the 15", 24" and 30" wide towers to support binders as well as shorter coats. (See Tower Accessories for pricing and order entry information)

Single door towers: Include (2) locks

Double door towers: Include (2) locks

Wardrobe towers: Include (3) locks

15" wide Side Access Bookcase and Display towers: Include (1) lock

24" wide Side Access Bookcase and Display towers: Include (2) locks

Critical Dimensions

Dimensions under, \mathbf{w} , \mathbf{d} and \mathbf{h} are actual to the nearest $^{1}\!/_{16}{''}$

 $50^{\prime\prime},\,57^{\prime\prime}$ and $64^{\prime\prime}$ Tower Internal Dimensions

- Box and M drawer height: 45/16"
- Box and M drawer width: 121/16"
- Box and M drawer depth: 183/8"
- File drawer height: 91/4"
- File drawer width: 12½16″
- File drawer depth: 183/8"
- Wide drawer height: 9%16"
- Wide drawer width: 20³/₄"
- Wide drawer depth: 22⁷/8"

Note: All towers are configured from the top down with standard combinations of box and file drawers.

Note: Drawer behind door list pricing is as follows:; 1= \$250

description	type	W	d	h	lock	pattern no.	P1	P2	P3
50" High tower with two box and one file drawer	left hand	237/8"	231/2"	485/16"	Y	DT3WSLH5024BBFL	\$1,892.	\$2,176.	\$2,270.
and door and wardrobe (left hand shown)	right hand	237/8"	231/2"	485/16"	Y	DT3WSRH5024BBFL	1,892.	2,176.	2,270.



50" High tower with two file drawers and door left hand 231/2" 485/16" DT3WSLH5024FFL 1.700. 1.954. 2.040. and wardrobe (left hand shown) 237/8" 231/2" 485/16" 1,700. 1,954. right hand DT3WSRH5024FFL 2,040.



50" High tower with one box and two file drawers and door and wardrobe (left hand shown)

left hand	237/8''	$23^{1}/2''$	$48^{5}/16''$	Y	DT3WSLH5024BFFL	1,979.	2,276.	2,375.
right hand	237/8"	231/2"	485/16"	Y	DT3WSRH5024BFFL	1.979.	2.276.	2.375.



Order Code

Example:	DT3SBLH5724BBFL- 117
DT3	Series 2 Steel Front
SB	Side Access Bookcase
LH	Left Hand Access
57	57" High
24	24" Wide
В	Box Drawer
В	Box Drawer
F	File Drawer
L	Locking
117	Soft Grey paint finish

Specification Information

For non-locking towers, deduct \$60 from the list price for single door and double door units or \$75 list for units with wardrobe. Subtitute the "L" suffix with an "N"within the pattern number to designate a non-locking unit, example (DT3SLH6424BBFN)

"M" drawers consisting of a box drawer body with a file drawer head are available by substituting any two "B" or any one "F" character within the pattern number, example (DT3SLH6424MFN). Multiple "M" drawers may be specified providing they equal the total modules available.

A 6" drawer, behind a cupboard door is available by adding the numeral 1 to the end of the pattern number, example (DT3SLH6424BBFL1)

Note: 6" drawer behind doors are not available within the wardrobe portion of towers. Drawers behind doors can be specified with fronts painted in one of 6 accent colors. If an accent color is not selected the fronts will be painted black. Accent colors include, (MEY) Memo Yellow, (MRG) Marine Grey, (SFG) Seafoam Green, (REG) Robbins Egg Blue, (SSP) Sunset Pink and (KRD) Knoll Red.

Application Notes

Hanging rails and other accessories are not included and must be ordered separately. Hanging rails are included with 24" and 30" wide lateral drawers only. (See Tower Accessories for pricing and order entry information)

Half depth adjustable shelves and coat hooks may be ordered separately allowing the cupboard and wardrobe area of the 15", 24" and 30" wide towers to support binders as well as shorter coats. (See Tower Accessories for pricing and order entry information)

Single door towers: Include (2) locks

Double door towers: Include (2) locks

Wardrobe towers: Include (3) locks

15" wide Side Access Bookcase and Display towers: Include (1) lock

24" wide Side Access Bookcase and Display towers: Include (2) locks

Critical Dimensions

Dimensions under, \boldsymbol{w} , \boldsymbol{d} and \boldsymbol{h} are actual to the nearest $^{1}\!/_{16}{''}$

 $50^{\prime\prime},\,57^{\prime\prime}$ and $64^{\prime\prime}$ Tower Internal Dimensions

- Box and M drawer height: 45/16"
- Box and M drawer width: 12 1/16"
- Box and M drawer depth: 18³/₈"
- File drawer height: 91/4"
- File drawer width: 12½6"
- File drawer depth: 183/8"
- Wide drawer height: 9%16"
- Wide drawer width: 20³/₄"
- Wide drawer depth: 22⁷/8"

Note: All towers are configured from the top down with standard combinations of box and file drawers.

Note: Drawer behind door list pricing is as follows:; 1= \$250

description	type	W	d	h	lock	pattern no.	P1	P2	P3
50" High tower with three file drawers and door	left hand	23 7/8"	231/2"	48 5/16"	Y	DT3WSLH5024FFFL	\$1,991.	\$2,288.	\$2,387.
and wardrobe (left hand shown)	right hand	237/8"	231/2"	485/16"	Y	DT3WSRH5024FFFL	1,991.	2,288.	2,387.



50" High tower with two box and two file drawers and door and wardrobe (left hand shown)

left hand	$23^{7}/8''$	$23^{1}/2''$	485/16"	Y	DT3WSLH5024BBFFL	2,173.	2,499.	2,607.
right hand	237/8"	231/2"	485/16"	Y	DT3WSRH5024BBFFL	2,173.	2,499.	2,607.



50" High Side Access Bookcase with two box and one file drawer with wardrobe (left hand shown)

left hand	$23^{7/8}''$	$23^{1}/2''$	485/16"	Y	DT3WSBLH5024BBFL	2,069.	2,380.	2,485.
right hand	237/8"	231/2"	485/16"	Y	DT3WSBRH5024BBFL	2,069.	2,380.	2,485.



Order Code

Example: DT3SBLH5724BBFL-117 DT3 Series 2 Steel Front SB Side Access Bookcase LH Left Hand Access 57 57" High 24 24" Wide В Box Drawer В Box Drawer F File Drawer Locking Soft Grey paint finish

Specification Information

For non-locking towers, deduct \$60 from the list price for single door and double door units or \$75 list for units with wardrobe. Subtitute the "L" suffix with an "N" within the pattern number to designate a non-locking unit, example (DT3SLH6424BBFN)

"M" drawers consisting of a box drawer body with a file drawer head are available by substituting any two "B" or any one "F" character within the pattern number, example (DT3SLH6424MFN). Multiple "M" drawers may be specified providing they equal the total modules available.

A 6" drawer, behind a cupboard door is available by adding the numeral 1 to the end of the pattern number, example (DT3SLH6424BBFL1)

Note: 6" drawer behind doors are not available within the wardrobe portion of towers. Drawers behind doors can be specified with fronts painted in one of 6 accent colors. If an accent color is not selected the fronts will be painted black. Accent colors include, (MEY) Memo Yellow, (MRG) Marine Grey, (SFG) Seafoam Green, (REG) Robbins Egg Blue, (SSP) Sunset Pink and (KRD) Knoll

Application Notes

Hanging rails and other accessories are not included and must be ordered separately. Hanging rails are included with 24" and 30" wide lateral drawers only. (See Tower Accessories for pricing and order entry information)

Half depth adjustable shelves and coat hooks may be ordered separately allowing the cupboard and wardrobe area of the 15", 24" and 30" wide towers to support binders as well as shorter coats. (See Tower Accessories for pricing and order entry information)

Single door towers: Include (2) locks

Double door towers: Include (2)

Wardrobe towers: Include (3) locks

15" wide Side Access Bookcase and Display towers: Include (1) lock

24" wide Side Access Bookcase and Display towers: Include (2) locks

Critical Dimensions

Dimensions under, w, d and h are actual to the nearest 1/16"

50", 57" and 64" Tower Internal Dimensions

- Box and M drawer height: 45/16"
- Box and M drawer width: 121/16"
- Box and M drawer depth: 183/8"
- File drawer height: 91/4' File drawer width: 121/16"
- File drawer depth: 183/8"
- Wide drawer height: 9%16"
- Wide drawer width: 203/4"
- Wide drawer depth: 227/8"

Note: All towers are configured from the top down with standard combinations of box and file drawers.

Note: Drawer behind door list pricing is as follows:; 1= \$250

description	type	w	d	h	lock	pattern no.	P1	P2	Р3
50" High Side Access Bookcase with two file	left hand	237/8"	231/2"	485/16"	Y	DT3WSBLH5024FFL	\$1,991.	\$2,288.	\$2,387.
drawers with wardrobe (left hand shown)	right hand	237/8"	231/2"	485/16"	Y	DT3WSBRH5024FFL	1.991.	2,288.	2.387.



57" High tower with two file drawers and door left hand 237/8" 231/2" 563/16 DT3WSLH5724FFL 1,754. 2.018. 2.105. and wardrobe (left hand shown) 237/8" 231/2" 563/16" 2,018. right hand DT3WSRH5724FFL 1,754. 2,105.



57" High tower with three file drawers and door and wardrobe (left hand shown)

left hand	237/8"	$23^{1}/2''$	563/16"	Y	DT3WSLH5724FFFL	2,038.	2,344.	2,444.
right hand	237/8"	$23^{1}/2''$	563/16"	Y	DT3WSRH5724FFFL	2,038.	2,344.	2,444.



Order Code

Example:	DT3SBLH5724BBFL- 117
DT3	Series 2 Steel Front
SB	Side Access Bookcase
LH	Left Hand Access
57	57" High
24	24" Wide
В	Box Drawer
В	Box Drawer
F	File Drawer
L	Locking
117	Soft Grey paint finish

Specification Information

For non-locking towers, deduct \$60 from the list price for single door and double door units or \$75 list for units with wardrobe. Subtitute the "L" suffix with an "N"within the pattern number to designate a non-locking unit, example (DT3SLH6424BBFN)

"M" drawers consisting of a box drawer body with a file drawer head are available by substituting any two "B" or any one "F" character within the pattern number, example (DT3SLH6424MFN). Multiple "M" drawers may be specified providing they equal the total modules available.

A 6" drawer, behind a cupboard door is available by adding the numeral 1 to the end of the pattern number, example (DT3SLH6424BBFL1)

Note: 6" drawer behind doors are not available within the wardrobe portion of towers. Drawers behind doors can be specified with fronts painted in one of 6 accent colors. If an accent color is not selected the fronts will be painted black. Accent colors include, (MEY) Memo Yellow, (MRG) Marine Grey, (SFG) Seafoam Green, (REG) Robbins Egg Blue, (SSP) Sunset Pink and (KRD) Knoll Red.

Application Notes

Hanging rails and other accessories are not included and must be ordered separately. Hanging rails are included with 24" and 30" wide lateral drawers only. (See Tower Accessories for pricing and order entry information)

Half depth adjustable shelves and coat hooks may be ordered separately allowing the cupboard and wardrobe area of the 15", 24" and 30" wide towers to support binders as well as shorter coats. (See Tower Accessories for pricing and order entry information)

Single door towers: Include (2) locks

Double door towers: Include (2) locks

Wardrobe towers: Include (3) locks

15" wide Side Access Bookcase and Display towers: Include (1) lock

24" wide Side Access Bookcase and Display towers: Include (2) locks

Critical Dimensions

Dimensions under, \boldsymbol{w} , \boldsymbol{d} and \boldsymbol{h} are actual to the nearest $^{1}\!/_{16}{''}$

 $50^{\prime\prime},\,57^{\prime\prime}$ and $64^{\prime\prime}$ Tower Internal Dimensions

- Box and M drawer height: 45/16"
- Box and M drawer width: 121/16"
- Box and M drawer depth: 183/8"
- File drawer height: 91/4"
- File drawer width: 12½6"
- File drawer depth: 183/8"
- Wide drawer height: 9%16"
- Wide drawer width: 20³/₄"
- Wide drawer depth: 22⁷/8"

Note: All towers are configured from the top down with standard combinations of box and file drawers.

Note: Drawer behind door list pricing is as follows:; 1= \$250

description	type	W	d	h	lock	pattern no.	P1	P2	Р3
57" High tower with one box and two file drawers	left hand	237/8"	231/2"	56³/16"	Y	DT3WSLH5724BFFL	\$2,067.	\$2,378.	\$2,480.
and door and wardrobe (left hand shown)	right hand	237/8"	231/2"	56³/16"	Y	DT3WSRH5724BFFL	2,067.	2,378.	2,480.



57"	High	tower	with tw	o box and	l one fil	e drawer.
and	door	and wa	ırdrobe	(left han	d show	n)

left hand	237/8''	$23^{1}/2''$	563/16"	Y	DT3WSLH5724BBFL	1,960.	2,254.	2,352.
right hand	237/8"	231/2"	563/16"	Y	DT3WSRH5724BBFL	1,960.	2,254.	2,352.



57" High tower with two box and two file drawers and door and wardrobe (left hand shown)

left hand	23 78"	23 1/2"	56 %16"	Y	DT3WSLH5724BBFFL	2,220.	2,552.	2,661.
right hand	237/8"	231/2"	563/16"	Y	DT3WSRH5724BBFFL	2,220.	2,552.	2,661.



Order Code

Example: DT3SBLH5724BBFL-117 DT3 Series 2 Steel Front SB Side Access Bookcase LH Left Hand Access 57 57" High 24 24" Wide В Box Drawer В Box Drawer F File Drawer Locking Soft Grey paint finish

Specification Information

For non-locking towers, deduct \$60 from the list price for single door and double door units or \$75 list for units with wardrobe. Subtitute the "L" suffix with an "N"within the pattern number to designate a non-locking unit, example (DT3SLH6424BBFN)

"M" drawers consisting of a box drawer body with a file drawer head are available by substituting any two "B" or any one "F" character within the pattern number, example (DT3SLH6424MFN). Multiple "M" drawers may be specified providing they equal the total modules available.

A 6" drawer, behind a cupboard door is available by adding the numeral 1 to the end of the pattern number, example (DT3SLH6424BBFL1)

Note: 6" drawer behind doors are not available within the wardrobe portion of towers. Drawers behind doors can be specified with fronts painted in one of 6 accent colors. If an accent color is not selected the fronts will be painted black. Accent colors include, (MEY) Memo Yellow, (MRG) Marine Grey, (SFG) Seafoam Green, (REG) Robbins Egg Blue, (SSP) Sunset Pink and (KRD) Knoll Red.

Application Notes

Hanging rails and other accessories are not included and must be ordered separately. Hanging rails are included with 24" and 30" wide lateral drawers only. (See Tower Accessories for pricing and order entry information)

Half depth adjustable shelves and coat hooks may be ordered separately allowing the cupboard and wardrobe area of the 15", 24" and 30" wide towers to support binders as well as shorter coats. (See Tower Accessories for pricing and order entry information)

Single door towers: Include (2) locks

Double door towers: Include (2) locks

Wardrobe towers: Include (3) locks

 $15^{\prime\prime}$ wide Side Access Bookcase and Display towers: Include (1) lock

24" wide Side Access Bookcase and Display towers: Include (2) locks

Critical Dimensions

Dimensions under, \boldsymbol{w} , \boldsymbol{d} and \boldsymbol{h} are actual to the nearest $^{1}\!/_{16}{''}$

 $50^{\prime\prime},\,57^{\prime\prime}$ and $64^{\prime\prime}$ Tower Internal Dimensions

- Box and M drawer height: 45/16"
- Box and M drawer width: 121/16"
- Box and M drawer depth: 183/8"
- File drawer height: 91/4"
- File drawer width: 12½6"
- File drawer depth: 183/8"
- Wide drawer height: 9%16"
- Wide drawer height: 97/16" • Wide drawer width: 203/4"
- Wide drawer depth: 227/8"

Note: All towers are configured from the top down with standard combinations of box and file drawers.

Note: Drawer behind door list pricing is as follows:; 1= \$250

description	type	w	d	h	lock	pattern no.	P1	P2	Р3
57" High Side Access Bookcase with two file	left hand	23 7/8"	231/2"	563/16"	Y	DT3WSBLH5724FFL	\$2,074.	\$2,385.	\$2,488.
drawers with wardrobe (left hand shown)	right hand	237/8"	231/2"	56³/16"	Y	DT3WSBRH5724FFL	2.074.	2.385.	2,488.



57" High Side Access Bookcase with two box and one file drawer with wardrobe (left hand shown)

left hand	$23^{7}/8''$	$23^{1}/2''$	563/16"	Y	DT3WSBLH5724BBFL	2,151.	2,473.	2,581.
right hand	237/8"	231/2"	563/16"	Y	DT3WSBRH5724BBFL	2,151.	2,473.	2,581.



57" High Single Door tower with wide drawer (left hand shown)

left hand	23 78"	23 72	56 716	Y	D13SLH5/24WL	1,460.	1,680.	1,752.
right hand	237/8"	231/2"	563/16"	Y	DT3SRH5724WL	1,460.	1,680.	1,752.



Order Code

Example:	DT3SBLH5724BBFL- 117
DT3	Series 2 Steel Front
SB	Side Access Bookcase
LH	Left Hand Access
57	57" High
24	24" Wide
В	Box Drawer
В	Box Drawer
F	File Drawer
L	Locking
117	Soft Grey paint finish

Specification Information

For non-locking towers, deduct \$60 from the list price for single door and double door units or \$75 list for units with wardrobe. Subtitute the "L" suffix with an "N"within the pattern number to designate a non-locking unit, example (DT3SLH6424BBFN)

"M" drawers consisting of a box drawer body with a file drawer head are available by substituting any two "B" or any one "F" character within the pattern number, example (DT3SLH6424MFN). Multiple "M" drawers may be specified providing they equal the total modules available.

A 6" drawer, behind a cupboard door is available by adding the numeral 1 to the end of the pattern number, example (DT3SLH6424BBFL1)

Note: 6" drawer behind doors are not available within the wardrobe portion of towers. Drawers behind doors can be specified with fronts painted in one of 6 accent colors. If an accent color is not selected the fronts will be painted black. Accent colors include, (MEY) Memo Yellow, (MRG) Marine Grey, (SFG) Seafoam Green, (REG) Robbins Egg Blue, (SSP) Sunset Pink and (KRD) Knoll Red

Application Notes

Hanging rails and other accessories are not included and must be ordered separately. Hanging rails are included with 24" and 30" wide lateral drawers only. (See Tower Accessories for pricing and order entry information)

Half depth adjustable shelves and coat hooks may be ordered separately allowing the cupboard and wardrobe area of the 15", 24" and 30" wide towers to support binders as well as shorter coats. (See Tower Accessories for pricing and order entry information)

Single door towers: Include (2) locks

Double door towers: Include (2) locks

Wardrobe towers: Include (3) locks

 $15^{\prime\prime}$ wide Side Access Bookcase and Display towers: Include (1) lock

24" wide Side Access Bookcase and Display towers: Include (2) locks

Critical Dimensions

Dimensions under, w, d and h are actual to the nearest $^1\!/_16''$

50", 57" and 64" Tower Internal Dimensions

- Box and M drawer height: 45/16"
- Box and M drawer width: 121/16"
- Box and M drawer depth: 183/8"
- File drawer height: 9¹/₄"
- File drawer width: 12 1/16"
- File drawer depth: 18³/8"
- Wide drawer height: 9%16"
- Wide drawer width: 20³/₄"
- Wide drawer depth: 22⁷/8"

Note: All towers are configured from the top down with standard combinations of box and file drawers.

Note: Drawer behind door list pricing is as follows:; 1= \$250

description	type	W	d	h	lock	pattern no.	PI	P2	P3
57" High Single Door tower with two wide	left hand	237/8"	231/2"	56³/16"	Y	DT3SLH5724WWL	\$1,710.	\$1,967.	\$2,051.
drawers (left hand shown)	right hand	23 7/8"	231/2"	56³/16"	Y	DT3SRH5724WWL	1,710.	1,967.	2,051.



57" High Double Door tower with one wide 237/8" 231/2" 563/16" DT3D5724WL 1,779. 2.045. 2,133.



237/8" 231/2" 563/16" DT3D5724WWL 2,097. 2,412. 2,516. 57" High Double Door tower with two wide



Order Code

Example:	DT3SBLH5724BBFL- 117
DT3	Series 2 Steel Front
SB	Side Access Bookcase
LH	Left Hand Access
57	57" High
24	24" Wide
В	Box Drawer
В	Box Drawer
F	File Drawer
L	Locking
117	Soft Grey paint finish

Specification Information

For non-locking towers, deduct \$60 from the list price for single door and double door units or \$75 list for units with wardrobe. Subtitute the "L" suffix with an "N" within the pattern number to designate a non-locking unit, example (DT3SLH6424BBFN)

"M" drawers consisting of a box drawer body with a file drawer head are available by substituting any two "B" or any one "F" character within the pattern number, example (DT3SLH6424MFN). Multiple "M" drawers may be specified providing they equal the total modules available.

A 6" drawer, behind a cupboard door is available by adding the numeral 1 to the end of the pattern number, example (DT3SLH6424BBFL1)

Note: 6" drawer behind doors are not available within the wardrobe portion of towers. Drawers behind doors can be specified with fronts painted in one of 6 accent colors. If an accent color is not selected the fronts will be painted black. Accent colors include, (MEY) Memo Yellow, (MRG) Marine Grey, (SFG) Seafoam Green, (REG) Robbins Egg Blue, (SSP) Sunset Pink and (KRD) Knoll

Application Notes

Hanging rails and other accessories are not included and must be ordered separately. Hanging rails are included with 24" and 30" wide lateral drawers only. (See Tower Accessories for pricing and order entry information)

Half depth adjustable shelves and coat hooks may be ordered separately allowing the cupboard and wardrobe area of the 15", 24' and 30" wide towers to support binders as well as shorter coats. (See Tower Accessories for pricing and order entry information)

Single door towers: Include (2) locks

Double door towers: Include (2)

Wardrobe towers: Include (3) locks

15" wide Side Access Bookcase and Display towers: Include (1) lock

24" wide Side Access Bookcase and Display towers: Include (2) locks

Critical Dimensions

Dimensions under, w, d and h are actual to the nearest 1/16"

50", 57" and 64" Tower Internal Dimensions

- Box and M drawer height: 45/16"
- Box and M drawer width: 121/16"
- Box and M drawer depth: 183/8"
- File drawer height: 91/4'
- File drawer width: 121/16"
- File drawer depth: 183/8"
- Wide drawer height: 9%16"
- Wide drawer width: 203/4" Wide drawer depth: 22⁷/8"
- Note: All towers are configured from the top down with standard combinations of box and file

Note: Drawer behind door list pricing is as follows:; 1= \$250

drawers.

description	type	W	d	h	lock	pattern no.	P1	P2	Р3
64" High Single Door tower with wide drawer (left	left hand	23 7/8"	231/2"	635/16"	Y	DT3SLH6424WL	\$1,481.	\$1,703.	\$1,778.
hand shown)	right hand	237/8"	231/2"	63 5/16"	Y	DT3SRH6424WL	1,481.	1,703.	1,778.



64" High Single Door tower with two wide drawers (left hand shown)

left hand	$23^{7}/8''$	$23^{1}/2''$	635/16"	Y	DT3SLH6424WWL	1,719.	1,976.	2,061.
right hand	237/8"	231/2"	63 5/16"	Y	DT3SRH6424WWL	1,719.	1,976.	2,061.



64" High Double Door tower with one wide

25 /8	23 72	03 716	Y	D13D6424WL	1,813.	2,080.	2,177.



24" and 30" wide double door cabinets may be ordered with a grommet option located in the back of the case by adding a "G" between the 4th and 5th character of the pattern number, example (DT3DG6424WL). Add \$100 list for this option. Note, by adding a "G" option, the cabinet will also receive AV hinged doors.

Order Code

Example:	DT3SBLH5724BBFL- 117
DT3	Series 2 Steel Front
SB	Side Access Bookcase
LH	Left Hand Access
57	57" High
24	24" Wide
В	Box Drawer
В	Box Drawer
F	File Drawer
L	Locking
117	Soft Grey paint finish

Specification Information

For non-locking towers, deduct \$60 from the list price for single door and double door units or \$75 list for units with wardrobe. Subtitute the "L" suffix with an "N" within the pattern number to designate a non-locking unit, example (DT3SLH6424BBFN)

"M" drawers consisting of a box drawer body with a file drawer head are available by substituting any two "B" or any one "F" character within the pattern number, example (DT3SLH6424MFN). Multiple "M" drawers may be specified providing they equal the total modules available.

A 6" drawer, behind a cupboard door is available by adding the numeral 1 to the end of the pattern number, example (DT3SLH6424BBFL1)

Note: 6" drawer behind doors are not available within the wardrobe portion of towers. Drawers behind doors can be specified with fronts painted in one of 6 accent colors. If an accent color is not selected the fronts will be painted black. Accent colors include, (MEY) Memo Yellow, (MRG) Marine Grey, (SFG) Seafoam Green, (REG) Robbins Egg Blue, (SSP) Sunset Pink and (KRD) Knoll

Application Notes

Hanging rails and other accessories are not included and must be ordered separately. Hanging rails are included with 24" and 30" wide lateral drawers only. (See Tower Accessories for pricing and order entry information)

Half depth adjustable shelves and coat hooks may be ordered separately allowing the cupboard and wardrobe area of the 15", 24" and 30" wide towers to support binders as well as shorter coats. (See Tower Accessories for pricing and order entry information)

Single door towers: Include (2) locks

Double door towers: Include (2)

Wardrobe towers: Include (3) locks

15" wide Side Access Bookcase and Display towers: Include (1) lock

24" wide Side Access Bookcase and Display towers: Include (2) locks

Critical Dimensions

Dimensions under, w, d and h are actual to the nearest 1/16"

50", 57" and 64" Tower Internal Dimensions

- Box and M drawer height: 45/16"
- Box and M drawer width: 121/16"
- Box and M drawer depth: 183/8"
- File drawer height: 91/4'
- File drawer width: 121/16"
- File drawer depth: 183/8"
- Wide drawer height: 9%16"
- Wide drawer width: 203/4" Wide drawer depth: 227/8"

Note: All towers are configured from the top down with standard combinations of box and file drawers.

Note: Drawer behind door list pricing is as follows:; 1= \$250

description	type	W	d	h	lock	pattern no.	P1	P2	Р3
64" High Double Door tower with two wide		237/8"	23 1/2"	63 5/16"	Y	DT3D6424WWL	\$2,150.	\$2,472.	\$2,580.

drawers



24" and 30" wide double door cabinets may be ordered with a grommet option located in the back of the case by adding a "G" between the 4th and 5th character of the pattern number, example (DT3DG6424WL). Add \$100 list for this option. Note, by adding a "G" option, the cabinet will also receive AV hinged doors.

64" High tower with two box and one file drawer	left hand	$23^{7}/8''$	$23^{1}/2''$	63 5/16"	Y	DT3WSLH6424BBFL	1,974.	2,270.	2,368.
and door and wardrobe (left hand shown)	right hand	237/8"	231/2"	635/16"	Y	DT3WSRH6424BBFL	1,974.	2,270.	2,368.



Order Code

Example: DT3SBLH5724BBFL-DT3 Series 2 Steel Front SB Side Access Bookcase LH Left Hand Access 57 57" High 24 24" Wide В Box Drawer В Box Drawer F File Drawer Locking Soft Grey paint finish

Specification Information

For non-locking towers, deduct \$60 from the list price for single door and double door units or \$75 list for units with wardrobe. Subtitute the "L" suffix with an "N" within the pattern number to designate a non-locking unit, example (DT3SLH6424BBFN)

"M" drawers consisting of a box drawer body with a file drawer head are available by substituting any two "B" or any one "F" character within the pattern number, example (DT3SLH6424MFN). Multiple "M" drawers may be specified providing they equal the total modules available.

A 6" drawer, behind a cupboard door is available by adding the numeral 1 to the end of the pattern number, example (DT3SLH6424BBFL1)

Note: 6" drawer behind doors are not available within the wardrobe portion of towers. Drawers behind doors can be specified with fronts painted in one of 6 accent colors. If an accent color is not selected the fronts will be painted black. Accent colors include, (MEY) Memo Yellow, (MRG) Marine Grey, (SFG) Seafoam Green, (REG) Robbins Egg Blue, (SSP) Sunset Pink and (KRD) Knoll

Application Notes

Hanging rails and other accessories are not included and must be ordered separately. Hanging rails are included with 24" and 30" wide lateral drawers only. (See Tower Accessories for pricing and order entry information)

Half depth adjustable shelves and coat hooks may be ordered separately allowing the cupboard and wardrobe area of the 15", 24" and 30" wide towers to support binders as well as shorter coats. (See Tower Accessories for pricing and order entry information)

Single door towers: Include (2) locks

Double door towers: Include (2)

Wardrobe towers: Include (3) locks

15" wide Side Access Bookcase and Display towers: Include (1) lock

24" wide Side Access Bookcase and Display towers: Include (2) locks

Critical Dimensions

Dimensions under, w, d and h are actual to the nearest 1/16"

50", 57" and 64" Tower Internal Dimensions

- Box and M drawer height: 45/16"
- Box and M drawer width: 121/16"
- Box and M drawer depth: 183/8"
- File drawer height: 91/4' File drawer width: 121/16"
- File drawer depth: 183/8"
- Wide drawer height: 9%16"
- Wide drawer width: 203/4"
- Wide drawer depth: 22⁷/8"

Note: All towers are configured from the top down with standard combinations of box and file drawers.

Note: Drawer behind door list pricing is as follows:; 1= \$250

description	type	W	d	h	lock	pattern no.	P1	P2	P3
64" High tower with two file drawers and door	left hand	237/8"	231/2"	63 5/16"	Y	DT3WSLH6424FFL	\$1,760.	\$2,025.	\$2,114.
and wardrobe (left hand shown)	right hand	237/8"	231/2"	635/16"	Y	DT3WSRH6424FFL	1,760.	2,025.	2,114.



64" High tower with one box and two file drawers	left hand	237/8''	$23^{1}/2''$	63 5/16"	Y	DT3WSLH6424BFFL	2,097.	2,412.	2,518.
and door and wardrobe (left hand shown)	right hand	237/8"	$23^{1}/2''$	63 5/16"	Y	DT3WSRH6424BFFL	2,097.	2,412.	2,518.



Order Code

Example:	DT3SBLH5724BBFL- 117
DT3	Series 2 Steel Front
SB	Side Access Bookcase
LH	Left Hand Access
57	57" High
24	24" Wide
В	Box Drawer
В	Box Drawer
F	File Drawer
L	Locking
117	Soft Grey paint finish

Specification Information

For non-locking towers, deduct \$60 from the list price for single door and double door units or \$75 list for units with wardrobe. Subtitute the "L" suffix with an "N"within the pattern number to designate a non-locking unit, example (DT3SLH6424BBFN)

"M" drawers consisting of a box drawer body with a file drawer head are available by substituting any two "B" or any one "F" character within the pattern number, example (DT3SLH6424MFN). Multiple "M" drawers may be specified providing they equal the total modules available.

A 6" drawer, behind a cupboard door is available by adding the numeral 1 to the end of the pattern number, example (DT3SLH6424BBFL1)

Note: 6" drawer behind doors are not available within the wardrobe portion of towers. Drawers behind doors can be specified with fronts painted in one of 6 accent colors. If an accent color is not selected the fronts will be painted black. Accent colors include, (MEY) Memo Yellow, (MRG) Marine Grey, (SFG) Seafoam Green, (REG) Robbins Egg Blue, (SSP) Sunset Pink and (KRD) Knoll Red.

Application Notes

Hanging rails and other accessories are not included and must be ordered separately. Hanging rails are included with 24" and 30" wide lateral drawers only. (See Tower Accessories for pricing and order entry information)

Half depth adjustable shelves and coat hooks may be ordered separately allowing the cupboard and wardrobe area of the 15", 24" and 30" wide towers to support binders as well as shorter coats. (See Tower Accessories for pricing and order entry information)

Single door towers: Include (2) locks

Double door towers: Include (2) locks

Wardrobe towers: Include (3) locks

15" wide Side Access Bookcase and Display towers: Include (1) lock

24" wide Side Access Bookcase and Display towers: Include (2) locks

Critical Dimensions

Dimensions under, \mathbf{w} , \mathbf{d} and \mathbf{h} are actual to the nearest $\frac{1}{16}$ "

 $50^{\prime\prime},\,57^{\prime\prime}$ and $64^{\prime\prime}$ Tower Internal Dimensions

- Box and M drawer height: 45/16"
- Box and M drawer width: 12 1/16"
- Box and M drawer depth: 18³/₈"
- File drawer height: 91/4"
- File drawer width: 12 1/16"
- File drawer depth: 183/8"
- Wide drawer height: 9%16"
- Wide drawer width: 20³/₄"
- Wide drawer depth: 22⁷/8"

Note: All towers are configured from the top down with standard combinations of box and file drawers.

Note: Drawer behind door list pricing is as follows:; 1= \$250

description	type	W	d	h	lock	pattern no.	P1	P2	Р3
64" High tower with three file drawers and door	left hand	237/8"	23 1/2"	63 5/16"	Y	DT3WSLH6424FFFL	\$2,087.	\$2,399.	\$2,503.
and wardrobe (left hand shown)	right hand	23 7/8"	23 1/2"	63 5/16"	Y	DT3WSRH6424FFFL	2,087.	2,399.	2,503.



64" High tower with two box and two file drawers and door and wardrobe (left hand shown)

left hand	$23^{7}/8''$	$23^{1}/_{2}''$	63 5/16"	Y	DT3WSLH6424BBFFL	2,267.	2,606.	2,718.
right hand	237/8"	231/2"	635/16"	Y	DT3WSRH6424BBFFL	2,267.	2,606.	2,718.



Order Code

Example:	DT3SBLH5724BBFL- 117
DT3	Series 2 Steel Front
SB	Side Access Bookcase
LH	Left Hand Access
57	57" High
24	24" Wide
В	Box Drawer
В	Box Drawer
F	File Drawer
L	Locking
117	Soft Grey paint finish

Specification Information

For non-locking towers, deduct \$60 from the list price for single door and double door units or \$75 list for units with wardrobe. Subtitute the "L" suffix with an "N" within the pattern number to designate a non-locking unit, example (DT3SLH6424BBFN)

"M" drawers consisting of a box drawer body with a file drawer head are available by substituting any two "B" or any one "F" character within the pattern number, example (DT3SLH6424MFN). Multiple "M" drawers may be specified providing they equal the total modules available.

A 6" drawer, behind a cupboard door is available by adding the numeral 1 to the end of the pattern number, example (DT3SLH6424BBFL1)

Note: 6" drawer behind doors are not available within the wardrobe portion of towers. Drawers behind doors can be specified with fronts painted in one of 6 accent colors. If an accent color is not selected the fronts will be painted black. Accent colors include, (MEY) Memo Yellow, (MRG) Marine Grey, (SFG) Seafoam Green, (REG) Robbins Egg Blue, (SSP) Sunset Pink and (KRD) Knoll

Application Notes

Hanging rails and other accessories are not included and must be ordered separately. Hanging rails are included with 24" and 30" wide lateral drawers only. (See Tower Accessories for pricing and order entry information)

Half depth adjustable shelves and coat hooks may be ordered separately allowing the cupboard and wardrobe area of the 15", 24' and 30" wide towers to support binders as well as shorter coats. (See Tower Accessories for pricing and order entry information)

Single door towers: Include (2) locks

Double door towers: Include (2)

Wardrobe towers: Include (3) locks

15" wide Side Access Bookcase and Display towers: Include (1) lock

24" wide Side Access Bookcase and Display towers: Include (2) locks

Critical Dimensions

Dimensions under, w, d and h are actual to the nearest 1/16"

50", 57" and 64" Tower Internal Dimensions

- Box and M drawer height: 45/16"
- Box and M drawer width: 121/16"
- Box and M drawer depth: 183/8"
- File drawer height: 91/4'
- File drawer width: 121/16"
- File drawer depth: 183/8"
- Wide drawer height: 9%16"
- Wide drawer width: 203/4" Wide drawer depth: 22⁷/8"
- Note: All towers are configured from the top down with standard combinations of box and file

Note: Drawer behind door list pricing is as follows:; 1= \$250

drawers.

description	type	W	d	h	lock	pattern no.	P1	P2	Р3
64" High tower with four file drawers and door	left hand	23 7/8"	231/2"	63 5/16"	Y	DT3WSLH6424FFFFL	\$2,298.	\$2,641.	\$2,754.
and wardrobe (left hand shown)	right hand	237/8"	231/2"	63 5/16"	Y	DT3WSRH6424FFFFL	2,298.	2,641.	2,754.



64" High Side Access Bookcase with two box and one file drawer with wardrobe (left hand shown)

left hand	$23^{7}/8''$	$23^{1}/2''$	63 5/16"	Y	DT3WSBLH6424BBFL	2,197.	2,526.	2,636.
right hand	237/8"	231/2"	63 5/16"	Y	DT3WSBRH6424BBFL	2,197.	2,526.	2,636.



Order Code

Example:	DT3SBLH5724BBFL- 117
DT3	Series 2 Steel Front
SB	Side Access Bookcase
LH	Left Hand Access
57	57" High
24	24" Wide
В	Box Drawer
В	Box Drawer
F	File Drawer
L	Locking
117	Soft Grey paint finish

Specification Information

For non-locking towers, deduct \$60 from the list price for single door and double door units or \$75 list for units with wardrobe. Subtitute the "L" suffix with an "N" within the pattern number to designate a non-locking unit, example (DT3SLH6424BBFN)

"M" drawers consisting of a box drawer body with a file drawer head are available by substituting any two "B" or any one "F" character within the pattern number, example (DT3SLH6424MFN). Multiple "M" drawers may be specified providing they equal the total modules available.

A 6" drawer, behind a cupboard door is available by adding the numeral 1 to the end of the pattern number, example (DT3SLH6424BBFL1)

Note: 6" drawer behind doors are not available within the wardrobe portion of towers. Drawers behind doors can be specified with fronts painted in one of 6 accent colors. If an accent color is not selected the fronts will be painted black. Accent colors include, (MEY) Memo Yellow, (MRG) Marine Grey, (SFG) Seafoam Green, (REG) Robbins Egg Blue, (SSP) Sunset Pink and (KRD) Knoll

Application Notes

Hanging rails and other accessories are not included and must be ordered separately. Hanging rails are included with 24" and 30" wide lateral drawers only. (See Tower Accessories for pricing and order entry information)

Half depth adjustable shelves and coat hooks may be ordered separately allowing the cupboard and wardrobe area of the 15", 24' and 30" wide towers to support binders as well as shorter coats. (See Tower Accessories for pricing and order entry information)

Single door towers: Include (2) locks

Double door towers: Include (2)

Wardrobe towers: Include (3) locks

15" wide Side Access Bookcase and Display towers: Include (1) lock

24" wide Side Access Bookcase and Display towers: Include (2) locks

Critical Dimensions

Dimensions under, w, d and h are actual to the nearest 1/16"

50", 57" and 64" Tower Internal Dimensions

- Box and M drawer height: 45/16"
- Box and M drawer width: 121/16"
- Box and M drawer depth: 183/8"
- File drawer height: 91/4'
- File drawer width: 121/16"
- File drawer depth: 183/8"
- Wide drawer height: 9%16"
- Wide drawer width: 203/4"
- Wide drawer depth: 22⁷/8"

Note: All towers are configured from the top down with standard combinations of box and file drawers.

Note: Drawer behind door list pricing is as follows:; 1= \$250

description	type	W	d	h	lock	pattern no.	P1	P2	Р3
64" High Side Access Bookcase with two file	left hand	23 7/8"	231/2"	63 5/16"	Y	DT3WSBLH6424FFL	\$2,121.	\$2,440.	\$2,547.
drawers with wardrobe (left hand shown)	right hand	23 7/8"	231/2"	63 5/16"	Y	DT3WSBRH6424FFL	2,121.	2,440.	2,547.



64" High Display tower with two box and one file drawer and wardrobe (left hand shown)

left hand	23 7/8"	$23^{1/2}''$	63 1/16"	Y	DT3WBDLH6424BBFL	2,219.	2,552.	2,661.
right han	d 23 1/8"	231/2"	635/16"	Y	DT3WBDRH6424BBFL	2,219.	2,552.	2,661.



64" High Display tower with two file drawers and wardrobe (left hand shown)

left hand	23 78"	23 1/2"	63 1/16"	Y	DT3WBDLH6424FFL	2,140.	2,463.	2,569.
right hand	23 7/8"	231/2"	635/16"	Y	DT3WBDRH6424FFL	2,140.	2,463.	2,569.



Order Code

Example:	DT3SBLH5724BBFL- 117
DT3	Series 2 Steel Front
SB	Side Access Bookcase
LH	Left Hand Access
57	57" High
24	24" Wide
В	Box Drawer
В	Box Drawer
F	File Drawer
L	Locking
117	Soft Grey paint finish

Specification Information

For non-locking towers, deduct \$60 from the list price for single door and double door units or \$75 list for units with wardrobe. Subtitute the "L" suffix with an "N"within the pattern number to designate a non-locking unit, example (DT3SLH6424BBFN)

"M" drawers consisting of a box drawer body with a file drawer head are available by substituting any two "B" or any one "F" character within the pattern number, example (DT3SLH6424MFN). Multiple "M" drawers may be specified providing they equal the total modules available.

A 6" drawer, behind a cupboard door is available by adding the numeral 1 to the end of the pattern number, example (DT3SLH6424BBFL1)

Note: 6" drawer behind doors are not available within the wardrobe portion of towers. Drawers behind doors can be specified with fronts painted in one of 6 accent colors. If an accent color is not selected the fronts will be painted black. Accent colors include, (MEY) Memo Yellow, (MRG) Marine Grey, (SFG) Seafoam Green, (REG) Robbins Egg Blue, (SSP) Sunset Pink and (KRD) Knoll Red.

Application Notes

Hanging rails and other accessories are not included and must be ordered separately. Hanging rails are included with 24" and 30" wide lateral drawers only. (See Tower Accessories for pricing and order entry information)

Half depth adjustable shelves and coat hooks may be ordered separately allowing the cupboard and wardrobe area of the 15", 24" and 30" wide towers to support binders as well as shorter coats. (See Tower Accessories for pricing and order entry information)

Single door towers: Include (2) locks

Double door towers: Include (2) locks

Wardrobe towers: Include (3) locks

15" wide Side Access Bookcase and Display towers: Include (1) lock

24" wide Side Access Bookcase and Display towers: Include (2) locks

Critical Dimensions

Dimensions under, \boldsymbol{w} , \boldsymbol{d} and \boldsymbol{h} are actual to the nearest $^{1}\!/_{16}{''}$

 $50^{\prime\prime},\,57^{\prime\prime}$ and $64^{\prime\prime}$ Tower Internal Dimensions

- Box and M drawer height: 45/16"
- Box and M drawer width: 121/16"
- Box and M drawer depth: 183/8"
- File drawer height: 91/4"
- File drawer width: 12½6"
- File drawer depth: 183/8"
- Wide drawer height: 9%16"
- Wide drawer height: 9³/16ⁿ
 Wide drawer width: 20³/4ⁿ
- Wide drawer depth: 22 7/8"

Note: All towers are configured from the top down with standard combinations of box and file drawers.

Note: Drawer behind door list pricing is as follows:; 1= \$250

description	type	W	d	h	lock	pattern no.	P1	P2	Р3
50" High tower with one single	left hand	23 7/8"	23 1/2"	485/16"	Y	DT3FSLH5024L	\$1,332.	\$1,544.	\$1,616.
(Full height door)(Left hand shown)	right hand	237/8"	23 1/2"	485/16"	Y	DT3FSRH5024L	1,332.	1,544.	1,616.



50" High tower with wardrobe/cabinet (Full height doors)(Left hand shown)

left hand	237/8"	$23^{1}/_{2}''$	485/16"	Y	DT3FWSLH5024L	1,661.	1,922.	2,009.
right hand	237/8"	23 1/2"	485/16"	Y	DT3FWSRH5024L	1,661.	1,922.	2,009.



Order Code

Example:	DT3FSLH5024L- 117
DT3F	Series 2 Full Height
	Steel Door
S	Storage Door
LH	Left Hand Hinge
50	50" High
24	24" Wide
L	Locking
117	Soft Grey paint finish

Specification Information

For non-locking towers, deduct \$60 from the list price for single door and double door units or \$75 list for units with wardrobe. Subtitute the "L" suffix with a "N"within the pattern number to designate a non-locking unit, example (DT3SLH6424BBFN)

"M" drawers consisting of a box drawer body with a file drawer head are available by substituting any two "B" or any one "F" character within the pattern number, example (DT3SLH6424MFN). Multiple "M" drawers may be specified providing they equal the total modules available.

A 6" drawer, behind a cupboard door is available by adding the numeral 1 to the end of the pattern number, example (DT3SLH6424BBFL1)

Note: 6" drawer behind doors are not available within the wardrobe portion of towers. Drawers behind doors can be specified with fronts painted in one of 6 accent colors. If an accent color is not selected the fronts will be painted black. Accent colors include, (MEY) Memo Yellow, (MRG) Marine Grey, (SFG) Seafoam Green, (REG) Robbins Egg Blue, (SSP) Sunset Pink and (KRD) Knoll Red

Note: Series 2 Steel front doors are standard without a handle. Handles may be ordered for cupboard doors as a special.

Application Notes

Hanging rails and other accessories are not included and must be ordered separately. Hanging rails are included with 24" and 30" wide lateral drawers only. (See Tower Accessories for pricing and order entry information)

Half depth adjustable shelves and coat hooks may be ordered separately allowing the cupboard and wardrobe area of the 15", 24" and 30" wide towers to support binders as well as shorter coats. (See Tower Accessories for pricing and order entry information)

Single door towers: Include (2) locks

Double door towers: Include (2) locks

Wardrobe towers: Include (3) locks

15" wide Side Access Bookcase and Display towers: Include (1) lock

24" wide Side Access Bookcase and Display towers: Include (2) locks

Full height door towers are designed to compliment the aesthetic of Dividends Horizon storage components.

Add a "Y" to the end of the pattern number to specify a front color that is different than the case color. P3 pricing automatically applies for all colors when utilizing this option.

Critical Dimensions

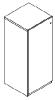
Dimensions under, **w**, **d** and **h** are actual to the nearest $\frac{1}{16}$ "

50'', 57'' and 64'' Tower Internal Dimensions

- Box and M drawer height: 45/16"
- Box and M drawer width: 12¹/16"
- Box and M drawer depth: 18³/₈"
- File drawer height: 9¹/₄"
- File drawer width: 12 1/16"
- File drawer depth: 18³/8"
- Wide drawer height: 9%16"
- Wide drawer width: 203/4"
- Wide drawer depth: 22 1/8"

Note: All towers are configured from the top down with standard combinations of box and file drawers.

description	type	W	d	h	lock	pattern no.	P1	P2	Р3
57" High tower with one single	left hand	23 7/8"	23 1/2"	563/16"	Y	DT3FSLH5724L	\$1,379.	\$1,597.	\$1,670.
(Full height door)(Left hand shown)	right hand	237/8"	23 1/2"	563/16"	Y	DT3FSRH5724L	1,379.	1,597.	1,670.



57" High tower with wardrobe/cabinet (Full height doors)(Left hand shown)

left hand	$23^{7/8}''$	$23^{1}/_{2}''$	563/16"	Y	DT3FWSLH5724L	1,696.	1,963.	2,050.
right hand	237/8"	23 1/2"	563/16"	Y	DT3FWSRH5724L	1,696.	1,963.	2,050.



Order Code

Example:	DT3FSLH5024L- 117
DT3F	Series 2 Full Height
	Steel Door
S	Storage Door
LH	Left Hand Hinge
50	50" High
24	24" Wide
L	Locking
117	Soft Grey paint finish

Specification Information

For non-locking towers, deduct \$60 from the list price for single door and double door units or \$75 list for units with wardrobe. Subtitute the "L" suffix with a "N"within the pattern number to designate a non-locking unit, example (DT3SLH6424BBFN)

"M" drawers consisting of a box drawer body with a file drawer head are available by substituting any two "B" or any one "F" character within the pattern number, example (DT3SLH6424MFN). Multiple "M" drawers may be specified providing they equal the total modules available.

A 6" drawer, behind a cupboard door is available by adding the numeral 1 to the end of the pattern number, example (DT3SLH6424BBFL1)

Note: 6" drawer behind doors are not available within the wardrobe portion of towers. Drawers behind doors can be specified with fronts painted in one of 6 accent colors. If an accent color is not selected the fronts will be painted black. Accent colors include, (MEY) Memo Yellow, (MRG) Marine Grey, (SFG) Seafoam Green, (REG) Robbins Egg Blue, (SSP) Sunset Pink and (KRD) Knoll Red

Note: Series 2 Steel front doors are standard without a handle. Handles may be ordered for cupboard doors as a special.

Application Notes

Hanging rails and other accessories are not included and must be ordered separately. Hanging rails are included with 24" and 30" wide lateral drawers only. (See Tower Accessories for pricing and order entry information)

Half depth adjustable shelves and coat hooks may be ordered separately allowing the cupboard and wardrobe area of the 15", 24" and 30" wide towers to support binders as well as shorter coats. (See Tower Accessories for pricing and order entry information)

Single door towers: Include (2) locks

Double door towers: Include (2) locks

Wardrobe towers: Include (3) locks

15" wide Side Access Bookcase and Display towers: Include (1) lock

24" wide Side Access Bookcase and Display towers: Include (2) locks

Full height door towers are designed to compliment the aesthetic of Dividends Horizon storage components.

Add a "Y" to the end of the pattern number to specify a front color that is different than the case color. P3 pricing automatically applies for all colors when utilizing this option.

Critical Dimensions

Dimensions under, \boldsymbol{w} , \boldsymbol{d} and \boldsymbol{h} are actual to the nearest $^1\!/_16''$

50", 57" and 64" Tower Internal Dimensions

- Box and M drawer height: 45/16"
- Box and M drawer width: 12¹/16"
- Box and M drawer depth: 183/8"
- File drawer height: 9[†]/₄"
 File drawer width: 12 ¹/₁₆"
- File drawer depth: 18³/8"
- Wide drawer height: 9%16"
- Wide drawer width: 20³/₄"
- Wide drawer depth: 22 7/8"
- wide diamer depini == 70

Note: All towers are configured from the top down with standard combinations of box and file drawers.

description	type	W	d	h	lock	pattern no.	P1	P2	Р3
64" High tower with one single	left hand	237/8"	231/2"	635/16"	Y	DT3FSLH6424L	\$1,399.	\$1,620.	\$1,695.
(Full height door)(Left hand shown)	right hand	237/8"	231/2"	635/16"	Y	DT3FSRH6424L	1,399.	1,620.	1,695.



64" High tower with wardrobe/cabinet (Full height doors)(Left hand shown)

left hand	$23^{7/8}''$	$23^{1}/_{2}''$	63 5/16"	Y	DT3FWSLH6424L	1,731.	2,003.	2,094.
right hand	237/8"	23 1/2"	63 5/16"	Y	DT3FWSRH6424L	1,731.	2,003.	2,094.



Order Code

Example:	DT3FSLH5024L- 117
DT3F	Series 2 Full Height
	Steel Door
S	Storage Door
LH	Left Hand Hinge
50	50" High
24	24" Wide
L	Locking
117	Soft Grey paint finish

Specification Information

For non-locking towers, deduct \$60 from the list price for single door and double door units or \$75 list for units with wardrobe. Subtitute the "L" suffix with a "N"within the pattern number to designate a non-locking unit, example (DT3SLH6424BBFN)

"M" drawers consisting of a box drawer body with a file drawer head are available by substituting any two "B" or any one "F" character within the pattern number, example (DT3SLH6424MFN). Multiple "M" drawers may be specified providing they equal the total modules available.

A 6" drawer, behind a cupboard door is available by adding the numeral 1 to the end of the pattern number, example (DT3SLH6424BBFL1)

Note: 6" drawer behind doors are not available within the wardrobe portion of towers. Drawers behind doors can be specified with fronts painted in one of 6 accent colors. If an accent color is not selected the fronts will be painted black. Accent colors include, (MEY) Memo Yellow, (MRG) Marine Grey, (SFG) Seafoam Green, (REG) Robbins Egg Blue, (SSP) Sunset Pink and (KRD) Knoll Red.

Note: Series 2 Steel front doors are standard without a handle. Handles may be ordered for cupboard doors as a special.

Application Notes

Hanging rails and other accessories are not included and must be ordered separately. Hanging rails are included with 24" and 30" wide lateral drawers only. (See Tower Accessories for pricing and order entry information)

Half depth adjustable shelves and coat hooks may be ordered separately allowing the cupboard and wardrobe area of the 15", 24" and 30" wide towers to support binders as well as shorter coats. (See Tower Accessories for pricing and order entry information)

Single door towers: Include (2) locks

Double door towers: Include (2) locks

Wardrobe towers: Include (3) locks

15" wide Side Access Bookcase and Display towers: Include (1) lock

24" wide Side Access Bookcase and Display towers: Include (2) locks

Full height door towers are designed to compliment the aesthetic of Dividends Horizon storage components.

Add a "Y" to the end of the pattern number to specify a front color that is different than the case color. P3 pricing automatically applies for all colors when utilizing this option.

Critical Dimensions

Dimensions under, **w**, **d** and **h** are actual to the nearest $\frac{1}{16}$ "

50'', 57'' and 64'' Tower Internal Dimensions

- Box and M drawer height: 45/16"
- Box and M drawer width: 12¹/16"
- Box and M drawer depth: 183/8"
- File drawer height: 9[†]/₄"
 File drawer width: 12 ¹/₁₆"
- File drawer depth: 18³/8"
- Wide drawer height: 9%16"
- Wide drawer width: 20³/₄"
- Wide drawer depth: 22 1/8"

Note: All towers are configured from the top down with standard combinations of box and file drawers.

description	type	W	d	h	lock	pattern no.	P1	P2	Р3
50" High tower with two box and one file	left hand	237/8"	231/2"	485/16"	Y	DT3FWSLH5024BBFL	\$1,919.	\$2,203.	\$2,298.
drawer, door, wardrobe (Left hand shown)	right hand	237/8"	231/2"	485/16"	Y	DT3FWSRH5024BBFL	1.919.	2.203.	2.298.



50" High tower with two file drawers, door, wardrobe (Left hand shown)

left hand	237/8"	231/2"	485/16"	Y	DT3FWSLH5024FFL	1,728.	1,983.	2,067.
right hand	237/8"	231/2"	485/16"	Y	DT3FWSRH5024FFL	1,728.	1,983.	2,067.



Order Code

Example:	DT3FSLH5024L- 117
DT3F	Series 2 Full Height
	Steel Door
S	Storage Door
LH	Left Hand Hinge
50	50" High
24	24" Wide
L	Locking
117	Soft Grey paint finish

Specification Information

For non-locking towers, deduct \$60 from the list price for single door and double door units or \$75 list for units with wardrobe. Subtitute the "L" suffix with a "N" within the pattern number to designate a non-locking unit, example (DT3SLH6424BBFN)

"M" drawers consisting of a box drawer body with a file drawer head are available by substituting any two "B" or any one "F" character within the pattern number, example (DT3SLH6424MFN). Multiple "M" drawers may be specified providing they equal the total modules available.

A 6" drawer, behind a cupboard door is available by adding the numeral 1 to the end of the pattern number, example (DT3SLH6424BBFL**1**)

Note: 6" drawer behind doors are not available within the wardrobe portion of towers. Drawers behind doors can be specified with fronts painted in one of 6 accent colors. If an accent color is not selected the fronts will be painted black. Accent colors include, (MEY) Memo Yellow, (MRG) Marine Grey, (SFG) Seafoam Green, (REG) Robbins Egg Blue, (SSP) Sunset Pink and (KRD) Knoll

Note: Series 2 Steel front doors are standard without a handle. Handles may be ordered for cupboard doors as

Application Notes

Hanging rails and other accessories are not included and must be ordered separately. Hanging rails are included with 24" and 30" wide lateral drawers only. (See Tower Accessories for pricing and order entry information)

Half depth adjustable shelves and coat hooks may be ordered separately allowing the cupboard and wardrobe area of the 15", 24' and 30" wide towers to support binders as well as shorter coats. (See Tower Accessories for pricing and order entry information)

Single door towers: Include (2) locks

Double door towers: Include (2) locks

Wardrobe towers: Include (3) locks

15" wide Side Access Bookcase and Display towers: Include (1) lock

24" wide Side Access Bookcase and Display towers: Include (2) locks

Full height door towers are designed to compliment the aesthetic of Dividends Horizon storage components.

Add a "Y" to the end of the pattern number to specify a front color that is different than the case color. P3 pricing automatically applies for all colors when utilizing this option.

Critical Dimensions

Dimensions under, w, d and h are actual to the nearest 1/16'

 $50^{\prime\prime},\,57^{\prime\prime}$ and $64^{\prime\prime}$ Tower Internal Dimensions

- Box and M drawer height: 45/16"
- Box and M drawer width: 121/16"
- Box and M drawer depth: 183/8" File drawer height: 91/4"
- File drawer width: 121/16"
- File drawer depth: 183/8"
- Wide drawer height: 9%16"
- Wide drawer width: 203/4"
- Wide drawer depth: 227/8"

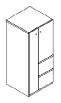
Note: All towers are configured from the top down with standard combinations of box and file drawers.

description	type	W	d	h	lock	pattern no.	P1	P2	Р3
57" High tower with two box and one file	left hand	237/8"	231/2"	56³/16"	Y	DT3FWSLH5724BBFL	\$1,988.	\$2,282.	\$2,380.
drawer, door, wardrobe (Left hand shown)	right hand	237/8"	231/2"	56³/16"	Y	DT3FWSRH5724BBFL	1.988.	2.282.	2,380.



57" High tower with two file drawers, door, wardrobe (Left hand shown)

left hand	237/8''	$23^{1}/_{2}''$	563/16"	Y	DT3FWSLH5724FFL	1,782.	2,045.	2,132.
right hand	237/8"	$23^{1}/2''$	56³/16"	Y	DT3FWSRH5724FFL	1,782.	2,045.	2,132.



Order Code

Example:	DT3FSLH5024L- 117
DT3F	Series 2 Full Height
	Steel Door
S	Storage Door
LH	Left Hand Hinge
50	50" High
24	24" Wide
L	Locking
117	Soft Grey paint finish

Specification Information

For non-locking towers, deduct \$60 from the list price for single door and double door units or \$75 list for units with wardrobe. Subtitute the "L" suffix with a "N"within the pattern number to designate a non-locking unit, example (DT3SLH6424BBFN)

"M" drawers consisting of a box drawer body with a file drawer head are available by substituting any two "B" or any one "F" character within the pattern number, example (DT3SLH6424MFN). Multiple "M" drawers may be specified providing they equal the total modules available.

A 6" drawer, behind a cupboard door is available by adding the numeral 1 to the end of the pattern number, example (DT3SLH6424BBFL1)

Note: 6" drawer behind doors are not available within the wardrobe portion of towers. Drawers behind doors can be specified with fronts painted in one of 6 accent colors. If an accent color is not selected the fronts will be painted black. Accent colors include, (MEY) Memo Yellow, (MRG) Marine Grey, (SFG) Seafoam Green, (REG) Robbins Egg Blue, (SSP) Sunset Pink and (KRD) Knoll Red.

Note: Series 2 Steel front doors are standard without a handle. Handles may be ordered for cupboard doors as a special.

Application Notes

Hanging rails and other accessories are not included and must be ordered separately. Hanging rails are included with 24" and 30" wide lateral drawers only. (See Tower Accessories for pricing and order entry information)

Half depth adjustable shelves and coat hooks may be ordered separately allowing the cupboard and wardrobe area of the 15", 24" and 30" wide towers to support binders as well as shorter coats. (See Tower Accessories for pricing and order entry information)

Single door towers: Include (2) locks

Double door towers: Include (2) locks

Wardrobe towers: Include (3) locks

15" wide Side Access Bookcase and Display towers: Include (1) lock

24" wide Side Access Bookcase and Display towers: Include (2) locks

Full height door towers are designed to compliment the aesthetic of Dividends Horizon storage components.

Add a "Y" to the end of the pattern number to specify a front color that is different than the case color. P3 pricing automatically applies for all colors when utilizing this option.

Critical Dimensions

Dimensions under, **w**, **d** and **h** are actual to the nearest $\frac{1}{16}$ "

 $50^{\prime\prime},\,57^{\prime\prime}$ and $64^{\prime\prime}$ Tower Internal Dimensions

- Box and M drawer height: 45/16"
- Box and M drawer width: 121/16"
- Box and M drawer depth: 183/8"
- File drawer height: 9[†]/₄"
 File drawer width: 12 ¹/₁₆"
- File drawer depth: 18³/8"
- Wide drawer height: 9%16"
- Wide drawer width: 20³/₄"
- Wide drawer depth: 22 7/8"

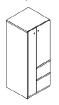
Note: All towers are configured from the top down with standard combinations of box and file drawers.

description	type	W	d	h	lock	pattern no.	P1	P2	Р3
64" High tower with two box and one file	left hand	237/8"	231/2"	63 5/16"	Y	DT3FWSLH6424BBFL	\$2,001.	\$2,298.	\$2,396.
drawer, door, wardrobe (Left hand shown)	right hand	23 7/8"	231/2"	63 5/16"	Y	DT3FWSRH6424BBFL	2,001.	2,298.	2,396.



64" High tower with two file drawers, door, wardrobe (Left hand shown)

left hand	$23^{7}/8''$	$23^{1}/2''$	63 5/16"	Y	DT3FWSLH6424FFL	1,788.	2,053.	2,141.
right hand	23 7/8"	231/2"	63 5/16"	Y	DT3FWSRH6424FFL	1,788.	2,053.	2,141.



Order Code

Example:	DT3FSLH5024L- 117
DT3F	Series 2 Full Height
	Steel Door
S	Storage Door
LH	Left Hand Hinge
50	50" High
24	24" Wide
L	Locking
117	Soft Grey paint finish

Specification Information

For non-locking towers, deduct \$60 from the list price for single door and double door units or \$75 list for units with wardrobe. Subtitute the "L" suffix with a "N"within the pattern number to designate a non-locking unit, example (DT3SLH6424BBFN)

"M" drawers consisting of a box drawer body with a file drawer head are available by substituting any two "B" or any one "F" character within the pattern number, example (DT3SLH6424MFN). Multiple "M" drawers may be specified providing they equal the total modules available.

A 6" drawer, behind a cupboard door is available by adding the numeral 1 to the end of the pattern number, example (DT3SLH6424BBFL1)

Note: 6" drawer behind doors are not available within the wardrobe portion of towers. Drawers behind doors can be specified with fronts painted in one of 6 accent colors. If an accent color is not selected the fronts will be painted black. Accent colors include, (MEY) Memo Yellow, (MRG) Marine Grey, (SFG) Seafoam Green, (REG) Robbins Egg Blue, (SSP) Sunset Pink and (KRD) Knoll Red

Note: Series 2 Steel front doors are standard without a handle. Handles may be ordered for cupboard doors as a special.

Application Notes

Hanging rails and other accessories are not included and must be ordered separately. Hanging rails are included with 24" and 30" wide lateral drawers only. (See Tower Accessories for pricing and order entry information)

Half depth adjustable shelves and coat hooks may be ordered separately allowing the cupboard and wardrobe area of the 15", 24" and 30" wide towers to support binders as well as shorter coats. (See Tower Accessories for pricing and order entry information)

Single door towers: Include (2) locks

Double door towers: Include (2) locks

Wardrobe towers: Include (3) locks

15" wide Side Access Bookcase and Display towers: Include (1) lock

24" wide Side Access Bookcase and Display towers: Include (2) locks

Full height door towers are designed to compliment the aesthetic of Dividends Horizon storage components.

Add a "Y" to the end of the pattern number to specify a front color that is different than the case color. P3 pricing automatically applies for all colors when utilizing this option.

Critical Dimensions

Dimensions under, **w**, **d** and **h** are actual to the nearest $\frac{1}{16}$ "

50", 57" and 64" Tower Internal Dimensions

- Box and M drawer height: 4⁵/16"
- Box and M drawer width: 12¹/16"
- Box and M drawer depth: 183/8"
- File drawer height: 9¹/₄"
- File drawer width: 12 1/16"
- File drawer depth: 183/8"
- Wide drawer height: 9%16"
- Wide drawer width: 20³/₄"
- Wide drawer depth: 227/8"

Note: All towers are configured from the top down with standard combinations of box and file drawers.

description	type	W	d	h	lock	pattern no.	P1	P2	Р3
50" High Double Door tower with one wide		297/8"	231/2"	485/16"	Y	DT3D5030WL	\$2,001.	\$2,302.	\$2,402.

297/8"

231/2"

485/16"

drawer



24" and 30" wide double door cabinets may be ordered with a grommet option located in the back of the case by adding a "G" between the 4th and 5th character of the pattern number, example (DT3DG6424WL). Add \$100 list for this option. Note, by adding a "G" option, the cabinet will also receive AV hinged doors.

50" High Double Door tower with two wide



24" and 30" wide double door cabinets may be ordered with a grommet option located in the back of the case by adding a "G" between the 4th and 5th character of the pattern number, example (DT3DG6424WL). Add \$100 list for this option. Note, by adding a "G" option, the cabinet will also receive AV hinged doors.

DT3D5030WWL

50" High tower with two box and one file drawer and door and wardrobe (left hand shown)

left hand	297/8"	23 1/2"	485/16"	Y	DT3WSLH5030BBFL	1,991.	2,288.	2,387.
right hand	297/8"	231/2"	485/16"	Y	DT3WSRH5030BBFL	1,991.	2,288.	2,387.



Order Code

Example:	DT3WSLH5730BBFL- 117
DT3	Series 2 Steel Front
ws	Wardrobe and Single
	Door
LH	Left Hand Access
57	57" High
30	30" Wide
В	Box Drawer
В	Box Drawer
F	File Drawer
L	Locking
117	Soft Grey paint finish

Specification Information

For non-locking towers, deduct \$60 from the list price for single door and double door units or \$75 for units with wardobe. Subtitute the "L" suffix with a "N" within the pattern number to designate a non-locking unit, example (DT3WSLH5030BBFN)

"M" drawers consisting of a box drawer body with a file drawer head are available by substituting any two "B" or any one "F" character within the pattern number, example (DT3WSLH5030MFN). Multiple "M" drawers may be specified providing they equal the total modules available. A 6" drawer, behind a cupboard door is available by adding the numeral 1 to the end of the pattern number, example (DT3WSLH6430BBFL1)

Single door towers: Include (2) locks. Double door towers: Include (2) locks. Wardrobe towers: Include (3) locks. 15" wide Side Access Bookcase and Display towers: Include (1) lock. 24" wide Side Access Bookcase and Display towers: Include (2) locks

Application Notes

Note: 6" drawers behind doors are not available within the wardrobe portion of towers. Drawers behind doors can be specified with fronts painted in one of 6 accent colors. If an accent color is not selected the fronts will be painted black. Accent colors include, (MEY) Memo Yellow, (MRG) Marine Grey, (SFG) Seafoam Green, (REG) Robbins Egg Blue, (SSP) Sunset Pink and (KRD) Knoll

Note: Drawers behind doors list prices are as follows: 1= \$250

Application Notes

Hanging rails and other accessories are not included and must be ordered separately. Hanging rails are included with 24" and 30" wide lateral drawers only. (See Tower Accessories for pricing and order entry information)

Half depth adjustable shelves and coat hooks may be ordered separately allowing the cupboard and wardrobe area of the 15", 24" and 30" wide towers to support binders as well as shorter coats. (See Tower Accessories for pricing and order entry information)

Critical Dimensions

2,396.

2,753.

Dimensions under, w, d and h are actual to the nearest 1/16

50", 57" and 64" Tower Internal

- Box and M drawer height: 4⁵/16"
- Box and M drawer width: 121/16'
- Box and M drawer depth: 183/8"
- File drawer height: 9¹/₄
- File drawer width: 121/16"
- File drawer depth: 183/8"
- Wide drawer height: 9%16"
- Wide drawer width: 20³/₄"
- Wide drawer depth: 227/8"

description	type	W	d	h	lock	pattern no.	P1	P2	P3
50" High tower with two file drawers and door	left hand	297/8"	231/2"	485/16"	Y	DT3WSLH5030FFL	\$1,840.	\$2,117.	\$2,210.
and wardrobe (left hand shown)	right hand	297/8"	231/2"	485/16"	Y	DT3WSRH5030FFL	1,840.	2,117.	2,210.



50" High tower with three file drawers and door and wardrobe (left hand shown)

left hand	297/8"	$23^{1}/2''$	485/16"	Y	DT3WSLH5030FFFL	2,026.	2,330.	2,432.
right hand	297/2"	231/2"	485/16"	Y	DT3WSRH5030FFFI	2.026	2.330	2 432



50" High tower with one box and two file drawers and door and wardrobe (left hand shown)

left hand	$29^{7}/8''$	$23^{1}/2''$	485/16"	Y	DT3WSLH5030BFFL	2,010.	2,311.	2,411.
right hand	297/8"	231/2"	485/16"	Y	DT3WSRH5030BFFL	2,010.	2,311.	2,411.



Order Code

Example: DT3WSLH5730BBFL-DT3 Series 2 Steel Front WS Wardrobe and Single Door LH Left Hand Access 57 57" High 30 30" Wide В Box Drawer В Box Drawer File Drawer Locking 117 Soft Grey paint finish

Specification Information

For non-locking towers, deduct \$60 from the list price for single door and double door units or \$75 for units with wardobe. Subtitute the "L" suffix with a "N" within the pattern number to designate a non-locking unit, example (DT3WSLH5030BBFN)

"M" drawers consisting of a box drawer body with a file drawer head are available by substituting any two "B" or any one "F" character within the pattern number, example (DT3WSLH5030MFN). Multiple "M" drawers may be specified providing they equal the total modules available. A 6" drawer, behind a cupboard door is available by adding the numeral 1 to the end of the pattern number, example (DT3WSLH6430BBFL1)

Single door towers: Include (2) locks. Double door towers: Include (2) locks. Wardrobe towers: Include (3) locks. 15" wide Side Access Bookcase and Display towers: Include (1) lock. 24" wide Side Access Bookcase and Display towers: Include (2) locks

Application Notes

Note: 6" drawers behind doors are not available within the wardrobe portion of towers. Drawers behind doors can be specified with fronts painted in one of 6 accent colors. If an accent color is not selected the fronts will be painted black. Accent colors include, (MEY) Memo Yellow, (MRG) Marine Grey, (SFG) Seafoam Green, (REG) Robbins Egg Blue, (SSP) Sunset Pink and (KRD) Knoll

Note: Drawers behind doors list prices are as follows: 1= \$250

Application Notes

Hanging rails and other accessories are not included and must be ordered separately. Hanging rails are included with 24" and 30" wide lateral drawers only. (See Tower Accessories for pricing and order entry information)

Half depth adjustable shelves and coat hooks may be ordered separately allowing the cupboard and wardrobe area of the 15", 24' and 30" wide towers to support binders as well as shorter coats. (See Tower Accessories for pricing and order entry information)

Critical Dimensions

Dimensions under, w, d and h are actual to the nearest 1/16

50", 57" and 64" Tower Internal

- Box and M drawer height: 4⁵/16"
- Box and M drawer width: 121/16'
- Box and M drawer depth: 183/8"
- File drawer height: 9¹/₄/
- File drawer width: 121/16" File drawer depth: 183/8"
- Wide drawer height: 9%16"
- Wide drawer width: 20³/₄"
- Wide drawer depth: 227/8"

description	type	w	d	h	lock	pattern no.	P1	P2	Р3
50" High tower with two box and two file drawers	left hand	297/8"	23 1/2"	485/16"	Y	DT3WSLH5030BBFFL	\$2,206.	\$2,535.	\$2,647.
and door and wardrobe (left hand shown)	right hand	297/8"	231/2"	485/16"	Y	DT3WSRH5030BBFFL	2,206.	2,535.	2,647.



57" High tower with two file drawers and door	left hand	297/8"	$23^{1}/2''$	56³/16"	Y	DT3WSLH5730FFL	1,938.	2,227.	2,324.
and wardrobe (left hand shown)	right hand	297/8"	231/2"	563/16"	Y	DT3WSRH5730FFL	1,938.	2,227.	2,324.



57" High tower with three file drawers and door and wardrobe (left hand shown)

left hand	297/8''	$23\frac{1}{2}''$	56³/16"	Y	DT3WSLH5730FFFL	2,084.	2,396.	2,500.
right hand	297/8"	23 1/2"	563/16"	Y	DT3WSRH5730FFFL	2,084.	2,396.	2,500.



Order Code

Example: DT3WSLH5730BBFL-DT3 Series 2 Steel Front WS Wardrobe and Single Door LH Left Hand Access 57 57" High 30 30" Wide В Box Drawer В Box Drawer File Drawer Locking 117 Soft Grey paint finish

Specification Information

For non-locking towers, deduct \$60 from the list price for single door and double door units or \$75 for units with wardobe. Subtitute the "L" suffix with a "N" within the pattern number to designate a non-locking unit, example (DT3WSLH5030BBFN)

"M" drawers consisting of a box drawer body with a file drawer head are available by substituting any two "B" or any one "F" character within the pattern number, example (DT3WSLH5030MFN). Multiple "M" drawers may be specified providing they equal the total modules available. A 6" drawer, behind a cupboard door is available by adding the numeral 1 to the end of the pattern number, example (DT3WSLH6430BBFL1)

Single door towers: Include (2) locks. Double door towers: Include (2) locks. Wardrobe towers: Include (3) locks. 15" wide Side Access Bookcase and Display towers: Include (1) lock. 24" wide Side Access Bookcase and Display towers: Include (2) locks

Application Notes

Note: 6" drawers behind doors are not available within the wardrobe portion of towers. Drawers behind doors can be specified with fronts painted in one of 6 accent colors. If an accent color is not selected the fronts will be painted black. Accent colors include, (MEY) Memo Yellow, (MRG) Marine Grey, (SFG) Seafoam Green, (REG) Robbins Egg Blue, (SSP) Sunset Pink and (KRD) Knoll

Note: Drawers behind doors list prices are as follows: 1= \$250

Application Notes

Hanging rails and other accessories are not included and must be ordered separately. Hanging rails are included with 24" and 30" wide lateral drawers only. (See Tower Accessories for pricing and order entry information)

Half depth adjustable shelves and coat hooks may be ordered separately allowing the cupboard and wardrobe area of the 15", 24" and 30" wide towers to support binders as well as shorter coats. (See Tower Accessories for pricing and order entry information)

Critical Dimensions

Dimensions under, w, d and h are actual to the nearest 1/16

50", 57" and 64" Tower Internal

- Box and M drawer height: 4⁵/16"
- Box and M drawer width: 121/16'
- Box and M drawer depth: 183/8"
- File drawer height: 9¹/₄/
- File drawer width: 121/16"
- File drawer depth: 183/8"
- Wide drawer height: 9%16"
- Wide drawer width: 20³/₄"
- Wide drawer depth: 227/8"

description	type	W	d	h	lock	pattern no.	P1	P2	Р3
57" High tower with one box and two file drawers	left hand	297/8"	231/2"	563/16"	Y	DT3WSLH5730BFFL	\$2,091.	\$2,406.	\$2,508.
and door and wardrobe (left hand shown)	right hand	297/8"	231/2"	563/16"	Y	DT3WSRH5730BFFL	2,091.	2,406.	2,508.



57" High tower with two box and one file drawer and door and wardrobe (left hand shown)

left hand	$29^{7}/8''$	$23^{1}/2''$	56³/16"	Y	DT3WSLH5730BBFL	2,085.	2,396.	2,500.
right hand	297/8"	231/2"	563/16"	Y	DT3WSRH5730BBFL	2,085.	2,396.	2,500.



57" High tower with two box and two file drawers and door and wardrobe (left hand shown)

left hand	$29^{7/8}''$	$23^{1}/2''$	56³/16"	Y	DT3WSLH5730BBFFL	2,262.	2,603.	2,715.
right hand	297/8"	231/2"	563/16"	Y	DT3WSRH5730BBFFL	2,262.	2,603.	2,715.



Order Code

Example: DT3WSLH5730BBFL-DT3 Series 2 Steel Front WS Wardrobe and Single Door LH Left Hand Access 57 57" High 30 30" Wide В Box Drawer В Box Drawer File Drawer Locking 117 Soft Grey paint finish

Specification Information

For non-locking towers, deduct \$60 from the list price for single door and double door units or \$75 for units with wardobe. Subtitute the "L" suffix with a "N" within the pattern number to designate a non-locking unit, example (DT3WSLH5030BBFN)

"M" drawers consisting of a box drawer body with a file drawer head are available by substituting any two "B" or any one "F" character within the pattern number, example (DT3WSLH5030MFN). Multiple "M" drawers may be specified providing they equal the total modules available. A 6" drawer, behind a cupboard door is available by adding the numeral 1 to the end of the pattern number, example (DT3WSLH6430BBFL1)

Single door towers: Include (2) locks. Double door towers: Include (2) locks. Wardrobe towers: Include (3) locks. 15" wide Side Access Bookcase and Display towers: Include (1) lock. 24" wide Side Access Bookcase and Display towers: Include (2) locks

Application Notes

Note: 6" drawers behind doors are not available within the wardrobe portion of towers. Drawers behind doors can be specified with fronts painted in one of 6 accent colors. If an accent color is not selected the fronts will be painted black. Accent colors include, (MEY) Memo Yellow, (MRG) Marine Grey, (SFG) Seafoam Green, (REG) Robbins Egg Blue, (SSP) Sunset Pink and (KRD) Knoll

Note: Drawers behind doors list prices are as follows: 1= \$250

Application Notes

Hanging rails and other accessories are not included and must be ordered separately. Hanging rails are included with 24" and 30" wide lateral drawers only. (See Tower Accessories for pricing and order entry information)

Half depth adjustable shelves and coat hooks may be ordered separately allowing the cupboard and wardrobe area of the 15", 24" and 30" wide towers to support binders as well as shorter coats. (See Tower Accessories for pricing and order entry information)

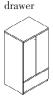
Critical Dimensions

Dimensions under, \mathbf{w} , \mathbf{d} and \mathbf{h} are actual to the nearest $\frac{1}{16}$ "

50'', 57'' and 64'' Tower Internal Dimensions

- Box and M drawer height: 45/16"
- Box and M drawer width: 12¹/16"
- Box and M drawer depth: 18³/₈"
- File drawer height: 9¹/₄"
- File drawer width: 12 1/16"
- File drawer depth: 18³/₈"
- Wide drawer height: 9%16"
- Wide drawer width: 20³/₄"
- Wide drawer depth: 22⁷/8"

description	type	W	d	h	lock	pattern no.	P1	P2	Р3
57" High Double Door tower with one wide		297/8"	231/2"	563/16"	Y	DT3D5730WL	\$2,054.	\$2,361.	\$2,463.



57'' High Double Door tower with two wide $29^{7}/8''$ $23^{1}/2''$ $56^{3}/16''$ Y **DT3D5730WWL** 2,501. 2,875. 2,999.



64" High Double Door tower with one wide 29 1/2" 63 1/2" 63 1/2" Y **DT3D6430WL** 2,097. 2,412. 2,518



24" and 30" wide double door cabinets may be ordered with a grommet option located in the back of the case by adding a "G" between the 4th and 5th character of the pattern number, example (DT3DG6424WL). Add \$100 list for this option. Note, by adding a "G" option, the cabinet will also receive AV hinged doors.

Order Code

Example: DT3WSLH5730BBFL-Series 2 Steel Front DT3 WS Wardrobe and Single Door LH Left Hand Access 57 57" High 30 30" Wide В Box Drawer В Box Drawer F File Drawer ı Locking 117 Soft Grey paint finish

Specification Information

For non-locking towers, deduct \$60 from the list price for single door and double door units or \$75 for units with wardobe. Subtitute the "L" suffix with a "N" within the pattern number to designate a non-locking unit, example (DT3WSLH5030BBFN)

"M" drawers consisting of a box drawer body with a file drawer head are available by substituting any two "B" or any one "F" character within the pattern number, example (DT3WSLH5030MFN). Multiple "M" drawers may be specified providing they equal the total modules available. A 6" drawer, behind a cupboard door is available by adding the numeral 1 to the end of the pattern number, example (DT3WSLH6430BBFL1)

Single door towers: Include (2) locks. Double door towers: Include (2) locks. Wardrobe towers: Include (3) locks. 15" wide Side Access Bookcase and Display towers: Include (1) lock. 24" wide Side Access Bookcase and Display towers: Include (2) locks

Application Notes

Note: 6" drawers behind doors are not available within the wardrobe portion of towers. Drawers behind doors can be specified with fronts painted in one of 6 accent colors. If an accent color is not selected the fronts will be painted black. Accent colors include, (MEY) Memo Yellow, (MRG) Marine Grey, (SFG) Seafoam Green, (REG) Robbins Egg Blue, (SSP) Sunset Pink and (KRD) Knoll

Note: Drawers behind doors list prices are as follows: 1= \$250

Application Notes

Hanging rails and other accessories are not included and must be ordered separately. Hanging rails are included with 24" and 30" wide lateral drawers only. (See Tower Accessories for pricing and order entry information)

Half depth adjustable shelves and coat hooks may be ordered separately allowing the cupboard and wardrobe area of the 15", 24" and 30" wide towers to support binders as well as shorter coats. (See Tower Accessories for pricing and order entry information)

Critical Dimensions

Dimensions under, **w**, **d** and **h** are actual to the nearest 1/16"

50'', 57'' and 64'' Tower Internal Dimensions

- Box and M drawer height: 45/16"
- Box and M drawer width: 121/16"
- Box and M drawer depth: 183/8"
- File drawer height: 9¹/₄/₄
- File drawer width: 12 1/16"
- File drawer depth: 18³/₈"
- Wide drawer height: 9%16"
- Wide drawer width: 203/4"
- Wide drawer depth: 22⁷/8"

description	type	W	d	h	lock	pattern no.	P1	P2	Р3
64" High Double Door tower with two wide		297/8"	23 1/2"	635/16"	Y	DT3D6430WWL	\$2,519.	\$2,896.	\$3,022.

drawers



24" and 30" wide double door cabinets may be ordered with a grommet option located in the back of the case by adding a "G" between the 4th and 5th character of the pattern number, example (DT3DG6424WL). Add \$100 list for this option. Note, by adding a "G" option, the cabinet will also receive AV hinged doors.

64" High tower with two box and one file drawer	left hand	297/8"	$23^{1}/2''$	63 5/16"	Y	DT3WSLH6430BBFL	2,121.	2,440.	2,547.
and door and wardrobe (left hand shown)	right hand	297/8"	23 1/2"	635/16"	Y	DT3WSRH6430BBFL	2,121.	2,440.	2,547.



Order Code

Example: DT3WSLH5730BBFL-DT3 Series 2 Steel Front WS Wardrobe and Single Door LH Left Hand Access 57 57" High 30 30" Wide В Box Drawer В Box Drawer File Drawer Locking 117 Soft Grey paint finish

Specification Information

For non-locking towers, deduct \$60 from the list price for single door and double door units or \$75 for units with wardobe. Subtitute the "L" suffix with a "N" within the pattern number to designate a non-locking unit, example (DT3WSLH5030BBF**N**)

"M" drawers consisting of a box drawer body with a file drawer head are available by substituting any two "B" or any one "F" character within the pattern number, example (DT3WSLH5030MFN). Multiple "M" drawers may be specified providing they equal the total modules available. A 6" drawer, behind a cupboard door is available by adding the numeral 1 to the end of the pattern number, example (DT3WSLH6430BBFL1)

Single door towers: Include (2) locks. Double door towers: Include (2) locks. Wardrobe towers: Include (3) locks. 15" wide Side Access Bookcase and Display towers: Include (1) lock. 24" wide Side Access Bookcase and Display towers: Include (2) locks

Application Notes

Note: 6" drawers behind doors are not available within the wardrobe portion of towers. Drawers behind doors can be specified with fronts painted in one of 6 accent colors. If an accent color is not selected the fronts will be painted black. Accent colors include, (MEY) Memo Yellow, (MRG) Marine Grey, (SFG) Seafoam Green, (REG) Robbins Egg Blue, (SSP) Sunset Pink and (KRD) Knoll

Note: Drawers behind doors list prices are as follows: 1= \$250

Application Notes

Hanging rails and other accessories are not included and must be ordered separately. Hanging rails are included with 24" and 30" wide lateral drawers only. (See Tower Accessories for pricing and order entry information)

Half depth adjustable shelves and coat hooks may be ordered separately allowing the cupboard and wardrobe area of the 15", 24" and 30" wide towers to support binders as well as shorter coats. (See Tower Accessories for pricing and order entry information)

Critical Dimensions

Dimensions under, w, d and h are actual to the nearest 1/16

50", 57" and 64" Tower Internal

- Box and M drawer height: 4⁵/16"
- Box and M drawer width: 121/16'
- Box and M drawer depth: 183/8"
- File drawer height: 9¹/₄
- File drawer width: 121/16"
- File drawer depth: 183/8"
- Wide drawer height: 9%16"
- Wide drawer width: 20³/₄"
- Wide drawer depth: 227/8"

description	type	W	d	h	lock	pattern no.	P1	P2	Р3
64" High tower with two file drawers and door	left hand	297/8"	231/2"	635/16"	Y	DT3WSLH6430FFL	\$1,979.	\$2,276.	\$2,375.
and wardrobe (left hand shown)	right hand	297/8"	231/2"	635/16"	Y	DT3WSRH6430FFL	1,979.	2,276.	2,375.



64" High tower with three file drawers and door	left hand	$29^{7}/8''$	$23^{1}/2''$	63 5/16"	Y	DT3WSLH6430FFFL	2,140.	2,463.	2,569.
and wardrobe (left hand shown)	right hand	297/8"	$23^{1}/2''$	63 5/16"	Y	DT3WSRH6430FFFL	2,140.	2,463.	2,569.



Order Code

Example: DT3WSLH5730BBFL-DT3 Series 2 Steel Front WS Wardrobe and Single Door LH Left Hand Access 57 57" High 30 30" Wide В Box Drawer В Box Drawer File Drawer Locking 117 Soft Grey paint finish

Specification Information

For non-locking towers, deduct \$60 from the list price for single door and double door units or \$75 for units with wardobe. Subtitute the "L" suffix with a "N" within the pattern number to designate a non-locking unit, example (DT3WSLH5030BBFN)

"M" drawers consisting of a box drawer body with a file drawer head are available by substituting any two "B" or any one "F" character within the pattern number, example (DT3WSLH5030MFN). Multiple "M" drawers may be specified providing they equal the total modules available. A 6" drawer, behind a cupboard door is available by adding the numeral 1 to the end of the pattern number, example (DT3WSLH6430BBFL1)

Single door towers: Include (2) locks. Double door towers: Include (2) locks. Wardrobe towers: Include (3) locks. 15" wide Side Access Bookcase and Display towers: Include (1) lock. 24" wide Side Access Bookcase and Display towers: Include (2) locks

Application Notes

Note: 6" drawers behind doors are not available within the wardrobe portion of towers. Drawers behind doors can be specified with fronts painted in one of 6 accent colors. If an accent color is not selected the fronts will be painted black. Accent colors include, (MEY) Memo Yellow, (MRG) Marine Grey, (SFG) Seafoam Green, (REG) Robbins Egg Blue, (SSP) Sunset Pink and (KRD) Knoll

Note: Drawers behind doors list prices are as follows: 1= \$250

Application Notes

Hanging rails and other accessories are not included and must be ordered separately. Hanging rails are included with 24" and 30" wide lateral drawers only. (See Tower Accessories for pricing and order entry information)

Half depth adjustable shelves and coat hooks may be ordered separately allowing the cupboard and wardrobe area of the 15", 24" and 30" wide towers to support binders as well as shorter coats. (See Tower Accessories for pricing and order entry information)

Critical Dimensions

Dimensions under, **w**, **d** and **h** are actual to the nearest ½16"

50'', 57'' and 64'' Tower Internal Dimensions

- Box and M drawer height: 45/16"
- Box and M drawer width: 12¹/16"
- Box and M drawer depth: 18³/₈"
- File drawer height: 9¹/₄/₄
- File drawer width: 12 1/16"
- File drawer depth: 18³/₈"
- Wide drawer height: 9%16"
- Wide drawer width: 20³/₄"
- Wide drawer depth: 22 7/8"

description	type	W	d	h	lock	pattern no.	P1	P2	Р3
64" High tower with one box and two file drawers	left hand	297/8"	231/2"	63 5/16"	Y	DT3WSLH6430BFFL	\$2,150.	\$2,472.	\$2,580.
and door and wardrobe (left hand shown)	right hand	297/8"	231/2"	635/16"	Y	DT3WSRH6430BFFL	2,150.	2,472.	2,580.



64" High tower with two box and two file drawers and door and wardrobe (left hand shown)

left hand	297/8"	231/2"	63 5/16"	Y	DT3WSLH6430BBFFL	2,321.	2,669.	2,785.
right hand	297/8"	231/2"	63 5/16"	Y	DT3WSRH6430BBFFL	2,321.	2,669.	2,785.



Order Code

Example: DT3WSLH5730BBFL-DT3 Series 2 Steel Front WS Wardrobe and Single LH Left Hand Access 57 57" High 30 30" Wide В Box Drawer В Box Drawer File Drawer Locking 117 Soft Grey paint finish

Specification Information

For non-locking towers, deduct \$60 from the list price for single door and double door units or \$75 for units with wardobe. Subtitute the "L" suffix with a "N" within the pattern number to designate a non-locking unit, example (DT3WSLH5030BBFN)

"M" drawers consisting of a box drawer body with a file drawer head are available by substituting any two "B" or any one "F" character within the pattern number, example (DT3WSLH5030MFN). Multiple "M" drawers may be specified providing they equal the total modules available. A 6" drawer, behind a cupboard door is available by adding the numeral 1 to the end of the pattern number, example (DT3WSLH6430BBFL1)

Single door towers: Include (2) locks. Double door towers: Include (2) locks. Wardrobe towers: Include (3) locks. 15" wide Side Access Bookcase and Display towers: Include (1) lock. 24" wide Side Access Bookcase and Display towers: Include (2) locks

Application Notes

Note: 6" drawers behind doors are not available within the wardrobe portion of towers. Drawers behind doors can be specified with fronts painted in one of 6 accent colors. If an accent color is not selected the fronts will be painted black. Accent colors include, (MEY) Memo Yellow, (MRG) Marine Grey, (SFG) Seafoam Green, (REG) Robbins Egg Blue, (SSP) Sunset Pink and (KRD) Knoll

Note: Drawers behind doors list prices are as follows: 1= \$250

Application Notes

Hanging rails and other accessories are not included and must be ordered separately. Hanging rails are included with 24" and 30" wide lateral drawers only. (See Tower Accessories for pricing and order entry information)

Half depth adjustable shelves and coat hooks may be ordered separately allowing the cupboard and wardrobe area of the 15", 24" and 30" wide towers to support binders as well as shorter coats. (See Tower Accessories for pricing and order entry information)

Critical Dimensions

Dimensions under, \mathbf{w} , \mathbf{d} and \mathbf{h} are actual to the nearest $\frac{1}{16}$ "

50'', 57'' and 64'' Tower Internal Dimensions

- Box and M drawer height: 45/16"
- Box and M drawer width: 12¹/16"
- Box and M drawer depth: 183/8"
- File drawer height: 9¹/₄"
- File drawer width: 12 1/16"
- File drawer depth: 18³/₈"
- Wide drawer height: 9%16"
- Wide drawer width: 20³/₄"
- Wide drawer depth: 22⁷/8"

description	type	W	d	h	lock	pattern no.	P1	P2	Р3
64" High tower with four file drawers and door	left hand	297/8"	231/2"	63 5/16"	Y	DT3WSLH6430FFFFL	\$2,350.	\$2,702.	\$2,821.
and wardrobe (left hand shown)	right hand	297/8"	231/2"	635/16"	Y	DT3WSRH6430FFFFL	2,350.	2,702.	2,821.



Order Code

Example:	DT3WSLH5730BBFL- 117
DT3	Series 2 Steel Front
ws	Wardrobe and Single Door
LH	Left Hand Access
57	57" High
30	30" Wide
В	Box Drawer
В	Box Drawer
F	File Drawer
L	Locking
117	Soft Grey paint finish

Specification Information

For non-locking towers, deduct \$60 from the list price for single door and double door units or \$75 for units with wardobe. Subtitute the "L" suffix with a "N" within the pattern number to designate a non-locking unit, example (DT3WSLH5030BBFN)

"M" drawers consisting of a box drawer body with a file drawer head are available by substituting any two "B" or any one "F" character within the pattern number, example (DT3WSLH5030MFN). Multiple "M" drawers may be specified providing they equal the total modules available. A 6" drawer, behind a cupboard door is available by adding the numeral 1 to the end of the pattern number, example (DT3WSLH6430BBFL1)

Single door towers: Include (2) locks. Double door towers: Include (2) locks. Wardrobe towers: Include (3) locks. 15" wide Side Access Bookcase and Display towers: Include (1) lock. 24" wide Side Access Bookcase and Display towers: Include (2) locks

Application Notes

Note: 6" drawers behind doors are not available within the wardrobe portion of towers. Drawers behind doors can be specified with fronts painted in one of 6 accent colors. If an accent color is not selected the fronts will be painted black. Accent colors include, (MEY) Memo Yellow, (MRG) Marine Grey, (SFG) Seafoam Green, (REG) Robbins Egg Blue, (SSP) Sunset Pink and (KRD) Knoll Red

Note: Drawers behind doors list prices are as follows: 1= \$250

Application Notes

Hanging rails and other accessories are not included and must be ordered separately. Hanging rails are included with 24" and 30" wide lateral drawers only. (See Tower Accessories for pricing and order entry information)

Half depth adjustable shelves and coat hooks may be ordered separately allowing the cupboard and wardrobe area of the 15", 24" and 30" wide towers to support binders as well as shorter coats. (See Tower Accessories for pricing and order entry information)

Critical Dimensions

Dimensions under, \boldsymbol{w} , \boldsymbol{d} and \boldsymbol{h} are actual to the nearest $^1\!/_{16}{''}$

50", 57" and 64" Tower Internal Dimensions

- Box and M drawer height: 45/16"
- Box and M drawer width: 12¹/16"
- Box and M drawer depth: 183/8"
- File drawer height: 9 1/4"
- File drawer width: 12 1/16"
- File drawer depth: 183/8"
- Wide drawer height: 9%16"
- Wide drawer width: 20³/₄"
- Wide drawer depth: 22 7/8"

94.

81.

91.

Pedestals Veneer Front Floorstanding Pedestals

description	W	d	h	lock	pattern no.	V1	V2	P1	P2	Р3
Floorstanding Pedestal with two box and one file	147/8"	171/4"	26 7/8"	Y	RS2PFL18A	\$889.	\$979.			
drawer with lock	147/8"	231/4"	267/8"	Y	RS2PFL24A	859.	944.			
	147/8"	291/4"	267/8"	Y	RS2PFL30A	1,001.	1,101.			



Floorstanding Pedestal with two file drawers with lock

147/8"	171/4"	267/8"	Y	RS2PFL18B	850.	935.	
147/8"	231/4"	267/8"	Y	RS2PFL24B	821.	904.	
147/8"	291/4"	267/8"	Y	RS2PFL30B	977.	1,075.	



Series 2 Floorstanding Pedestal Case Back 147/8"

47/8"	N/A	267/8"	N/A	DS2XPB	



Example:	RS2PFL24A-VC 113
RS2	Series 2 Veneer Front
PF	Pedestal Floorstanding
L	Locking
24	Depth
A	Box/Box/File
VC	Front Finish, Med
	Cherry

Dark Grey

Order Code

113

Specification Information

Deduct \$20 from the list price for non-locking units. Substitute the "L" with a "N" within the pattern number to designate a non-locking unit, <code>example</code> (RS2PFN18A).

Note:

24" deep floorstanding pedestals do not include a back panel. Back panels must be ordered separately. 18" and 30" floorstanding pedestals have backs standard.

Note:Be sure to specify a paint finish for the case as well as a veneer selection for the fronts.

Application Notes

Hanging rails and other accessories are not included and must be ordered separately. (See pedestal accessories page (56), for pricing and ordering information)

Note: Do not use with Reff Desk Height components

Pull finish is stainless steel.

Critical Dimensions

Dimensions under, w, dand h are actual to the nearest $^{1}\!/16''$

24" Deep Floorstanding Pedestal Internal Drawer Dimensions

- Box drawer height: 45/16"
- Box drawer width: 12 1/16"
- Box drawer depth: 18³/8"
- File drawer height: 91/4"
- File drawer width: 12 1/16"
 File drawer depth: 18 3/8'

Pedestals Veneer Front Mobile Pedestals

description	W	d	h	lock	pattern no.	V1	V2
Mobile Pedestal with two box and one file drawer	147/8"	163/4"	263/8"	Y	RS2PML18A	\$1,196.	\$1,314.
	147/8"	223/4"	263/8"	Y	RS2PML24A	1,196.	1,314.



Mobile Pedestal with one box and one file drawer	147/8"	163/4"	20 5/8"	Y	RS2PML18F	1,081.	1,189.
	14.7/0"	223/4"	20.5%"	V	RS2PMI 24F	1.081	1 120



Mobile Pedestal with two file drawers	147/8"	163/4"	263/8"	Y	RS2PML18B	1,196.	1,314.
	147/8"	223/4"	263/8"	Y	RS2PML24B	1,196.	1,314.



Cherry

Dark Grey

113

Order Code Specification Information Application Notes Critical Dimensions Example: RS2PML24A-VC 113 Add \$52 list for Mobile Handle. Hanging rails and other accessories Dimensions under, $\boldsymbol{w},\,\boldsymbol{d} and\,\boldsymbol{h}$ are Add a "P" between the "L" lock are not included and must be actual to the nearest 1/16" RS2 Series 2 Veneer Front ordered separately. (See pedestal accessories page (57), for pricing code and the case size to designate РМ Pedestal Mobile Mobile Pedestal Internal Drawer the handle option, example (RS2PML**P**24A) Dimensions L Locking and ordering information) • Box drawer height: 45/16" 24 Depth Deduct \$37 list for units without a top. Add an "O" in place of the "M" in the pattern number to designate Note: Do not use with Reff Desk High • Box drawer width: 12 ½6" • Box drawer depth: 18 3/8" A Box/Box/File Components VC Front Finish, Med • File drawer height: 91/4" Pull finish is stainless steel. the no-top option, example (RS2P**o**L18A) • File drawer width: 12 1/16"

• File drawer depth: 183/8"

Pedestals Veneer Front Double Wide Pedestals

description	W	d	h	lock	pattern no.	V1	V2
Doublewide Pedestal with two file drawers	30"	183/4"	267/8"	Y	RS2DW30L	\$1,209.	\$1,270.
	36"	183/4"	267/8"	Y	RS2DW36L	1.335.	1.402.



Order Cod	de
Example:	RS2DW30L-VC 113
RS2	Series 2 Veneer Front
DW	Doublewide Pedestal
30	30" wide
L	Locking
VC	Front Finish, Med
	Cherry
113	Dark Grey

Specification Information

Deduct \$20 from the list price for non-locking units. Substitute the "L" suffix with a "N" within the pattern number to designate a non-locking unit, example (RS2DW30**N**).

Note: Do not use with Reff Desk **Height Components**

Application Notes

Doublewide pedestals are not intended for freestanding use and must be secured beneath a supported worksurface. (See Calibre lateral files price list for two drawer files that can be used for freestanding applications)

Pull finish is stainless steel.

Critical Dimensions

Dimensions under, \mathbf{w} , \mathbf{d} and \mathbf{h} are actual to the nearest 1/16"

Doublewide Pedestal Drawer Internal Dimensions

- Lateral drawer height: 9³/₄"
 Lateral drawer width: 26³/₄" and $32\sqrt[3]{4}''$
- Lateral drawer depth: 153/4"

Overhead Storage Veneer Front with Dividends Mounting Brackets

Panel Mount Overhead Storage

description	W	d	h	lock	pattern no.	V1-P1	V1-P2	V1-P3
Panel mount overhead cabinet with lock	23 7/8"	141/8"	15"	Y	DS2PM24L	\$705.	\$775.	\$795.
	297/8"	141/8"	15"	Y	DS2PM30L	705.	775.	795.
	35 7/8"	141/8"	15"	Y	DS2PM36L	713.	786.	812.
	41 7/8"	141/8"	15"	Y	DS2PM42L	730.	813.	839.
	477/8"	141/8"	15"	Y	DS2PM48L	784.	872.	902.
	53 7/8"	141/8"	15"	Y	DS2PM54L	1,116.	1,220.	1,257.
	59 7/8"	141/8"	15"	Y	DS2PM60L	1,116.	1,220.	1,257.
	65 7/8"	141/8"	15"	Y	DS2PM66L	1,169.	1,286.	1,325.
	71 7/8"	141/8"	15"	Y	DS2PM72L	1,169.	1,286.	1,325.

Order Co	de
Example:	DS2PM24L-VC 113
DS2	Series 2 Veneer Front
	(Dividends)
PM	Panel Mount Overhead
24	24" wide
L	Locking
VC	Front Finish, Med
	Cherry
113	Dark Grey

Deduct \$20 from the list price for non-locking units. Substitute the "L" suffix with a "N" within the pattern number to designate a non-locking unit, example (DS2PM24N). Units with two doors, deduct \$40 from the list.

Specification Information

24" through 48" wide units have a single door. 54" through 66" wide units have off-set double doors. 72" wide units have two doors. Units with two doors have two locks.

Dimensions under, **w, d** and **h** are actual to the nearest ½16".

Critical Dimensions

Application Notes

Overhead Storage Veneer Front with Dividends Mounting Brackets

Up-Mount Overhead Storage

description	W	d	h	lock	pattern no.	V1-P1	V1-P2	V1-P3
Up-mount overhead cabinet with back and lock	297/8"	141/8"	15"	Y	DS2UM30L	\$828.	\$920.	\$952.
	357/8"	141/8"	15"	Y	DS2UM36L	854.	950.	983.
	417/8"	141/8"	15"	Y	DS2UM42L	887.	986.	1,017.
	477/8"	141/8"	15"	Y	DS2UM48L	934.	1,035.	1,067.
./	537/8"	141/8"	15"	Y	DS2UM54L	1,306.	1,442.	1,484.
	597/8"	141/8"	15"	Y	DS2UM60L	1,306.	1,442.	1,484.
v	657/8"	141/8"	15"	Y	DS2UM66L	1,364.	1,506.	1,551.
	717/8"	141/8"	15"	Y	DS2UM72L	1,364.	1,506.	1,551.
Series 2 Steel Front Up-Mount Bracket (Dividends)	⁷ /8″	123/16"	113/4"	N/A	DB1U18	67.	73.	78.



Order Cod	de Specification Information		Application Notes	Critical Dimensions		
Example:	DS2UM24L-VC 113	Deduct \$20 from the list price for	Note: Up-mount overhead cabinets	Dimensions under, w , d and h are		
DS2	Series 2 Veneer Front (Dividends)	non-locking units. Substitute the "L" suffix with a "N" within the pattern number to designate a	include an enclosed back.	actual to the nearest 1/16"		
UM	Up Mount Overhead	non-locking unit, example				
24	24" wide	(DS2PM24N). Units with two doors,				
L	Locking	deduct \$40 from the list.				
VC	Front Finish, Med Cherry	24" through 48" wide units have a single door. 54" through 66" wide				
113	Dark Grey	units have off-set double doors. 72" wide units have two doors. Units with two doors have two locks.				
		Up-mount brackets are required and must be ordered separately.				

Overhead Storage Veneer Front with Dividends Mounting Brackets

Stanchion Mount Overhead Storage

description	W	d	h	lock	pattern no.	V1-P1	V1-P2	V1-P3
Stanchion mount overhead cabinet with back and	357/8"	141/8"	15"	Y	DS2OD36L	\$1,231.	\$1,385.	\$1,434.
lock	417/8"	141/8"	15"	Y	DS2OD42L	1,265.	1,418.	1,471.
	477/8"	141/8"	15"	Y	DS2OD48L	1,310.	1,469.	1,517.
	537/8"	141/8"	15"	Y	DS2OD54L	1,683.	1,875.	1,937.
	597/8"	141/8"	15"	Y	DS2OD60L	1,683.	1,875.	1,937.
	657/8"	141/8"	15"	Y	DS2OD66L	1,741.	1,939.	2,003.
\\ \ \ \ \ \ \ \ \ \ \ \ \ \ \ \ \ \	717/8"	141/8"	15"	Y	DS2OD72L	1.741.	1.939.	2.003.

Order Code

Example: DS20D36L-113 DS2 Series 2 Veneer Front (Dividends) OD Stanchion Mount Overhead 36 36" wide L Locking VC Front Finish, Med Cherry 113 Dark Grey

Specification Information

Deduct \$20 from the list price for non-locking units. Substitute the "L" suffix with a "N" within the pattern number to designate a non-locking unit, example (DS2PM24N). Units with two doors, deduct \$40 from the list.

24" through 48" wide units have a single door. 54" through 66" wide units have off-set double doors. 72" wide units have two doors. Units with two doors have two locks.

Critical Dimensions

Dimensions under, **w**, **d** and **h** are actual to the nearest $\frac{1}{16}$ ".

Overhead Storage Veneer Front with Reff Mounting Brackets Panel Mount Overhead Storage

description	W	d	h	lock	pattern no.	V1	V2
Panel mount overhead cabinet with lock	23 7/8"	141/8"	15"	Y	RS2PM24L	\$732.	\$806.
	297/8"	141/8"	15"	Y	RS2PM30L	732.	806.
	357/8"	141/8"	15"	Y	RS2PM36L	760.	836.
	41 7/8"	141/8"	15"	Y	RS2PM42L	779.	854.
	477/8"	141/8"	15"	Y	RS2PM48L	828.	912.
	53 7/8"	141/8"	15"	Y	RS2PM54L	1,187.	1,305.
*	597/8"	141/8"	15"	Y	RS2PM60L	1,187.	1,305.
	657/8"	141/8"	15"	Y	RS2PM66L	1,233.	1,356.
	71 7/8"	14 1/8"	15"	Y	RS2PM72L	1,233.	1,356.

Order Cod	de	Specification Information	Application Notes	Critical Dimensions
Example:	RS2PM24L-VC 113	Deduct \$20 from the list price for	Note: Up-mount overhead cabinets	Dimensions under, w, d and h are
RS2	Series 2 Veneer Front (Reff)	non-locking units. Substitute the "L"suffix with a "N" within the	include an enclosed back.	actual to the nearest 1/16".
PM	Panel Mount Overhead	pattern number to designate a non-locking unit,		
24	24" Wide	example(RS2PM24N). Units with		
L	Locking	two doors, deduct \$40 from the list.		
VC	Front Finish, Medium Cherry	24" through 48" wide units have a single door. 54" through 66" wide		
113	Paint Finish, Dark Grey	units have off-set double doors. 72" wide units have two doors. Units with two doors have two locks.		

Overhead Storage Veneer Front with Reff Mounting Brackets Up-Mount Overhead Storage

description	W	d	h	lock	pattern no.	V1	V2	P1	P2	Р3
Up-mount overhead cabinet with back and lock	237/8"	141/8"	15"	Y	RS2UM24L	\$876.	\$964.	\$640.	\$674.	\$707.
	297/8"	141/8"	15"	Y	RS2UM30L	876.	964.	640.	674.	707.
	357/8"	141/8"	15"	Y	RS2UM36L	908.	999.	662.	695.	730.
	417/8"	141/8"	15"	Y	RS2UM42L	940.	1,036.	682.	717.	750.
./	477/8"	141/8"	15"	Y	RS2UM48L	987.	1,083.	694.	729.	766.
	537/8"	141/8"	15"	Y	RS2UM54L	1,376.	1,512.	935.	982.	1,030.
V	597/8"	141/8"	15"	Y	RS2UM60L	1,376.	1,512.	935.	982.	1,030.
	657/8"	141/8"	15"	Y	RS2UM66L	1,439.	1,582.	972.	1,021.	1,073.
	717/8"	141/8"	15"	Y	RS2UM72L	1,439.	1,582.	972.	1,021.	1,073.
Series 2 Veneer Front Up-mount Overhead Bracket (Reff)	123/16"	⁷ /8"	113/4"		RB1U18			282.	297.	311.



Order Co	de	Specification Information	Application Notes	Critical Dimensions
Example:	RS2UM24L-VC 113	Deduct \$20 from the list price for		Dimensions under, w, o
RS2	Series 2 Veneer Front (Reff)	non-locking units. Substitute the "L" suffix with a "N" within the		actual to the nearest 1/10
UM	Up-mount Overhead	pattern number to designate a non-locking unit, <i>example</i>		
24	24" Wide	(RS2UM24N). Units with two doors,		
L	Locking	deduct \$40 from the list.		
VC	Front Finish, Medium Cherry	24" through 48" wide units have a single door. 54" through 66" wide		
113	Paint Finish, Dark Grey	units have off-set double doors. 72" wide units have two doors. Units		

with two doors have two locks.

Up-mount brackets are required and must be ordered separately.

description	W	d	h	pattern no.	P1	P2	Р3
Series 2 Overhead Book Shelf (Reff)	23 7/8"	141/8"	8"	RS2BS24	\$157.	\$164.	\$172.
7	297/8"	141/8"	8"	RS2BS30	163.	170.	180.
	357/8"	141/8"	8"	RS2BS36	163.	170.	180.
	41 7/8"	141/8"	8"	RS2BS42	169.	178.	186.
	477/8"	141/8"	8"	RS2BS48	175.	184.	192.
	53 7/8"	141/8"	8"	RS2BS54	194.	204.	214.
	597/8"	141/8"	8"	RS2BS60	194.	204.	214.
✓	65 7/8"	141/8"	8"	RS2BS66	202.	212.	221.
	71 7/8"	141/8"	8"	RS2BS72	202.	212.	221.

Example:	RS2BS30-113
RS2	Series 2 Veneer Front
BS	Book Shelf
30	30" wide
Y3	Dark Grey

Order Code

Note: Steel construction for use with Reff panels.

Specification Information

Dimensions under, $\boldsymbol{w},\,\boldsymbol{d}$ and \boldsymbol{h} are actual to the nearest $^{1}/16''.$

Critical Dimensions

Application Notes

description	type	W	d	h	lock	pattern no.	V1	V2
50" High Single Door tower with two box and one	left hand	147/8"	231/2"	485/16"	Y	RT3SLH5015BBFL	\$3,072.	\$3,378.
file drawer (right hand shown)	right hand	147/8"	231/2"	485/16"	Y	RT3SRH5015BBFL	3,072.	3,378.



50" High Single Door tower with two file drawers	left hand	147/8"	$23^{1}/2''$	485/16"	Y	RT3SLH5015FFL	2,770.	3,048.
(right hand shown)	right hand	147/8"	231/2"	485/16"	Y	RT3SRH5015FFL	2,770.	3,048.



50" High Single Door tower with two box and two left hand 147/8" 231/2" 485/16" RT3SLH5015BBFFL 3,362. 3,699. file drawers (right hand shown) 147/8" 23 1/2' 485/16 RT3SRH5015BBFFL 3,362. 3,699. right hand



Order Code

Example:	RT3SLH5715FFL-VC 113
RT3	Series 2 Veneer Front
S	Single Door
LH	Left Hand Access
57	57" High
15	15" Wide
F	File Drawer
F	File Drawer
L	Locking
VC	Front Finish Medium
	Cherry
113	Case Finish Dark Grey

Specification Information

For non-locking towers, deduct \$60 from the list price for single and double door units or \$75 for units with wardrobe. Subtitute the "L" suffix with a "N" within the pattern number to designate a non-locking unit, example (RT3SLH6415BBFN)

"M" drawers consisting of a box drawer body with a file drawer head are available by substituting any two "B" or any one "F" character within the pattern number, example (RT3SLH6415MFN). Multiple "M" drawers may be specified providing they equal the total modules available.

A 6" drawer, behind a cupboard door is available by adding the numeral 1 to the end of the pattern number, example (RT3SLH6415BBFL1)Note: 6" drawer behind doors are not available within the wardrobe portion of towers. Drawers behind doors can be specified with fronts painted in one of 6 accent colors. If an accent color is not selected the fronts will be painted black. Accent colors include, (MEY) Memo Yellow, (MRG) Marine Grey, (SFG) Seafoam Green, (REG) Robbins Egg Blue, (SSP) Sunset Pink and (KRD) Knoll Red.

Note: Drawer behind doors list pricing is as follows: 1=\$250

Application Notes

Hanging rails and other accessories are not included and must be ordered separately. Hanging rails are included with 24" and 30" wide lateral drawers only. (See Tower Accessories for pricing and order entry information)

Half depth adjustable shelves and coat hooks may be ordered separately allowing the cupboard area of the 15", 24" and 30" wide towers to support binders as well as shorter coats. (See Tower Accessories for pricing and order entry information)

Note: Veneer front towers are comprised of a steel case with wood veneer fronts and top.

Single door towers: Include (2) locks. Double door towers: Include (2) locks. Wardrobe towers: Include (3) locks. 15" wide Side Access Bookcase and Display towers: Include (1) lock. 24" wide Side Access Bookcase and Display towers: Include (2) locks

Critical Dimensions

Dimensions under, w, d and h are actual to the nearest $^1\!/_16''$

 $42^{\prime\prime}, 50^{\prime\prime}, 57^{\prime\prime}$ and $64^{\prime\prime}$ Tower Internal Dimensions

- Box and M drawer height: 45/16"
- Box and M drawer width: 12 1/16"
- Box and M drawer depth: 183/8"
- File drawer height: 9¹/₄"
- File drawer width: 12¹/16"
- File drawer depth: 18³/8"

Note: All towers are configured from the top down with standard combinations of box and file drawers.

description	type	W	d	h	lock	pattern no.	V1	V2
50" High Single Door tower with three file	left hand	147/8"	23 1/2"	485/16"	Y	RT3SLH5015FFFL	\$3,106.	\$3,419.
drawers (right hand shown)	right hand	147/8"	23 1/2"	485/16"	Y	RT3SRH5015FFFL	3,106.	3,419.



57" High Single Door tower with two box and one	left hand	147/8"	231/2"	563/16"	Y	RT3SLH5715BBFL	3,145.	3,458.
file drawer (right hand shown)	right hand	147/8"	231/2"	56³/16"	Y	RT3SRH5715BBFL	3.145.	3.458.



57" High Single Door tower with three file drawers (right hand shown)

left hand	$14^{7/8}''$	$23^{1}/_{2}''$	56³/16"	Y	RT3SLH5715FFFL	3,175.	3,493.
right hand	147/8"	231/2"	56³/16"	Y	RT3SRH5715FFFL	3,175.	3,493.



Order Code

Example:	RT3SLH5715FFL-VC 113
RT3	Series 2 Veneer Front
S	Single Door
LH	Left Hand Access
57	57" High
15	15" Wide
F	File Drawer
F	File Drawer
L	Locking
VC	Front Finish Medium
	Cherry
113	Case Finish Dark Grey

Specification Information

For non-locking towers, deduct \$60 from the list price for single and double door units or \$75 for units with wardrobe. Subtitute the "L" suffix with a "N" within the pattern number to designate a non-locking unit, example (RT3SLH6415BBFN)

"M" drawers consisting of a box drawer body with a file drawer head are available by substituting any two "B" or any one "F" character within the pattern number, example (RT3SLH6415MFN). Multiple "M" drawers may be specified providing they equal the total modules available.

A 6" drawer, behind a cupboard door is available by adding the numeral 1 to the end of the pattern number, example (RT3SLH6415BBFL1)Note: 6" drawer behind doors are not available within the wardrobe portion of towers. Drawers behind doors can be specified with fronts painted in one of 6 accent colors. If an accent color is not selected the fronts will be painted black. Accent colors include, (MEY) Memo Yellow, (MRG) Marine Grey, (SFG) Seafoam Green, (REG) Robbins Egg Blue, (SSP) Sunset Pink and (KRD) Knoll Red.

Note: Drawer behind doors list pricing is as follows: 1=\$250

Application Notes

Hanging rails and other accessories are not included and must be ordered separately. Hanging rails are included with 24" and 30" wide lateral drawers only. (See Tower Accessories for pricing and order entry information)

Half depth adjustable shelves and coat hooks may be ordered separately allowing the cupboard area of the 15", 24" and 30" wide towers to support binders as well as shorter coats. (See Tower Accessories for pricing and order entry information)

Note: Veneer front towers are comprised of a steel case with wood veneer fronts and top.

Single door towers: Include (2) locks. Double door towers: Include (2) locks. Wardrobe towers: Include (3) locks. 15" wide Side Access Bookcase and Display towers: Include (1) lock. 24" wide Side Access Bookcase and Display towers: Include (2) locks

Critical Dimensions

Dimensions under, w, d and h are actual to the nearest $^1\!/_16''$

 $42^{\prime\prime}, 50^{\prime\prime}, 57^{\prime\prime}$ and $64^{\prime\prime}$ Tower Internal Dimensions

- Box and M drawer height: 45/16"
- Box and M drawer width: 12 1/16"
- Box and M drawer depth: 183/8"
- File drawer height: 9¹/₄"
- File drawer width: 12½16″
- File drawer depth: 18³/8"

Note: All towers are configured from the top down with standard combinations of box and file

Pull finish is stainless steel.

drawers.

description	type	W	d	h	lock	pattern no.	V1	V2
57" High Single Door tower with two file drawers	left hand	147/8"	23 1/2"	56³/16"	Y	RT3SLH5715FFL	\$2,843.	\$3,127.
(right hand shown)	right hand	147/8"	23 1/2"	56³/16"	Y	RT3SRH5715FFL	2,843.	3,127.



64" High Single Door tower with two box and one left hand 147/8" 23 1/2" 635/16" RT3SLH6415BBFL 3,216. 3,538. file drawer (right hand shown) 147/8" right hand 23 1/2" 635/16" RT3SRH6415BBFL 3,216. 3,538.





Order Code

Example:	113 RT3SLH5715FFL-VC
RT3	Series 2 Veneer Front
S	Single Door
LH	Left Hand Access
57	57" High
15	15" Wide
F	File Drawer
F	File Drawer
L	Locking
VC	Front Finish Medium
	Cherry
113	Case Finish Dark Grey

Specification Information

For non-locking towers, deduct \$60 from the list price for single and double door units or \$75 for units with wardrobe. Subtitute the "L" suffix with a "N" within the pattern number to designate a non-locking unit, example (RT3SLH6415BBFN)

"M" drawers consisting of a box drawer body with a file drawer head are available by substituting any two "B" or any one "F" character within the pattern number, example (RT3SLH6415MFN). Multiple "M" drawers may be specified providing they equal the total modules available.

A 6" drawer, behind a cupboard door is available by adding the numeral 1 to the end of the pattern number, example (RT3SLH6415BBFL1)Note: 6" drawer behind doors are not available within the wardrobe portion of towers. Drawers behind doors can be specified with fronts painted in one of 6 accent colors. If an accent color is not selected the fronts will be painted black. Accent colors include, (MEY) Memo Yellow, (MRG) Marine Grey, (SFG) Seafoam Green, (REG) Robbins Egg Blue, (SSP) Sunset Pink and (KRD) Knoll Red.

Note: Drawer behind doors list pricing is as follows: 1=\$250

Application Notes

Hanging rails and other accessories are not included and must be ordered separately. Hanging rails are included with 24" and 30" wide lateral drawers only. (See Tower Accessories for pricing and order entry information)

Half depth adjustable shelves and coat hooks may be ordered separately allowing the cupboard area of the 15", 24" and 30" wide towers to support binders as well as shorter coats. (See Tower Accessories for pricing and order entry information)

Note: Veneer front towers are comprised of a steel case with wood veneer fronts and top.

Single door towers: Include (2) locks. Double door towers: Include (2) locks. Wardrobe towers: Include (3) locks. 15" wide Side Access Bookcase and Display towers: Include (1) lock. 24" wide Side Access Bookcase and Display towers: Include (2) locks

Critical Dimensions

Dimensions under, w, d and h are actual to the nearest $^1\!/_16''$

 $42^{\prime\prime}, 50^{\prime\prime}, 57^{\prime\prime}$ and $64^{\prime\prime}$ Tower Internal Dimensions

- Box and M drawer height: 45/16"
- Box and M drawer width: 12 1/16"
- Box and M drawer depth: 183/8"
- File drawer height: 9¹/₄"
- File drawer width: 12½/16″
- File drawer depth: 18³/8"

Note: All towers are configured from the top down with standard combinations of box and file drawers.

description	type	W	d	h	lock	pattern no.	V1	V2
64" High Single Door tower with two box and two	left hand	147/8"	231/2"	63 5/16"	Y	RT3SLH6415BBFFL	\$3,478.	\$3,825.
file drawers (right hand shown)	right hand	147/8"	231/2"	635/16"	Y	RT3SRH6415BBFFL	3,478.	3,825.



64" High Single Door tower with three file drawers (right hand shown)

left hand	147/8"	231/2"	63 5/16"	Y	RT3SLH6415FFFL	3,247.	3,573.
right hand	147/8"	231/2"	635/16"	Y	RT3SRH6415FFFL	3,247.	3,573.



64" High Single Door tower with four file drawers (right hand shown)

left hand	147/8"	$23^{1}/_{2}''$	635/16"	Y	RT3SLH6415FFFFL	3,531.	3,882.
right hand	147/8"	231/2"	635/16"	Y	RT3SRH6415FFFFL	3.531.	3,882.



Order Code

Example: RT3SLH5715FFL-VC RT3 Series 2 Veneer Front S Single Door LH Left Hand Access 57 57" High 15 15" Wide File Drawer File Drawer Locking VC Front Finish Medium Cherry 113 Case Finish Dark Grey

Specification Information

For non-locking towers, deduct \$60 from the list price for single and double door units or \$75 for units with wardrobe. Subtitute the "L" suffix with a "N" within the pattern number to designate a non-locking unit, example (RT3SLH6415BBFN)

"M" drawers consisting of a box drawer body with a file drawer head are available by substituting any two "B" or any one "F" character within the pattern number, example (RT3SLH6415MFN). Multiple "M" drawers may be specified providing they equal the total modules available.

A 6" drawer, behind a cupboard door is available by adding the numeral 1 to the end of the pattern number, example (RT3SLH6415BBFL1)Note: 6" drawer behind doors are not available within the wardrobe portion of towers. Drawers behind doors can be specified with fronts painted in one of 6 accent colors. If an accent color is not selected the fronts will be painted black. Accent colors include, (MEY) Memo Yellow, (MRG) Marine Grey, (SFG) Seafoam Green, (REG) Robbins Egg Blue, (SSP) Sunset Pink and (KRD) Knoll Red.

Note: Drawer behind doors list pricing is as follows: 1=\$250

Application Notes

Hanging rails and other accessories are not included and must be ordered separately. Hanging rails are included with 24" and 30" wide lateral drawers only. (See Tower Accessories for pricing and order entry information)

Half depth adjustable shelves and coat hooks may be ordered separately allowing the cupboard area of the 15", 24" and 30" wide towers to support binders as well as shorter coats. (See Tower Accessories for pricing and order entry information)

Note: Veneer front towers are comprised of a steel case with wood veneer fronts and top.

Single door towers: Include (2) locks. Double door towers: Include (2) locks. Wardrobe towers: Include (3) locks. 15" wide Side Access Bookcase and Display towers: Include (1) lock. 24" wide Side Access Bookcase and Display towers: Include (2) locks

Critical Dimensions

Dimensions under, $\textbf{w},\,\textbf{d}$ and h are actual to the nearest $^1\!\!/_16''$

 $42^{\prime\prime},\,50^{\prime\prime},\,57^{\prime\prime}$ and $64^{\prime\prime}$ Tower Internal Dimensions

- Box and M drawer height: 45/16"
- Box and M drawer width: 12 1/16"
- Box and M drawer depth: 18³/₈"
- File drawer height: 9¹/₄"
- File drawer width: 12¹/16"
- File drawer depth: 183/8"

Note: All towers are configured from the top down with standard combinations of box and file drawers.

description	type	W	h	d	lock	pattern no.	V1	V2
50" High tower with two box and two file drawers	left hand	237/8"	485/16"	231/2"	Y	RT3WSLH5024BBFFL	\$4,005.	\$4,406.
and door and wardrobe (left hand shown)	right hand	237/8"	485/16"	231/2"	Y	RT3WSRH5024BBFFL	4,005.	4,406.



50" High Double Door tower with one wide 237/8" 485/16" 231/2" RT3D5024WL 3.212.



24" and 30" wide double door cabinets may be ordered with a grommet option located in the back of the case by adding a "G" between the 4th and 5th character of the pattern number, example (RT3DG6424WL). Add \$100 for this option. **Note**, by adding a "G" option, the cabinet will also receive AV hinged doors.

Order Code

Example:	RT3SLH5724FFL-VC 113
RT3	Series 2 Veneer Front
S	Single Door
LH	Left Hand Access
57	57" High
24	24" Wide
F	File Drawer
F	File Drawer
L	Locking
VC	Front Finish Medium
	Cherry
113	Case Finish Dark Grey

Specification Information

For non-locking towers, deduct \$60 from the list price for single and double door units or \$75 for units with wardrobe. Subtitute the "L" suffix with a "N" within the pattern number to designate a non-locking unit, example (RT3SLH6424BBFN)

"M" drawers consisting of a box drawer body with a file drawer head are available by substituting any two "B" or any one "F" character within the pattern number, example (RT3SLH6424MFN). Multiple "M" drawers may be specified providing they equal the total modules

A 6" drawer, behind a cupboard door is available by adding the numeral 1 to the end of the pattern number, example (RT3SLH6424BBFL1)

Note: 6" drawer behind doors are not available within the wardrobe portion of towers. Drawers behind doors can be specified with fronts painted in one of 6 accent colors. If an accent color is not selected the fronts will be painted black. Accent colors include, (MEY) Memo Yellow, (MRG) Marine Grey, (SFG) Seafoam Green, (REG) Robbins Egg Blue, (SSP) Sunset Pink and (KRD) Knoll

Note: Drawer behind doors list pricing is as follows: 1=\$250

Application Notes

Note: Within CAP, choose from five front accent colors for 6" drawer behind doors only. Drawer fronts are black unless specified otherwise.

Hanging rails and other accessories are not included and must be ordered separately. Hanging rails are included with 24" and 30" wide lateral drawers only. (See Tower Accessories for pricing and order entry information)

Half depth adjustable shelves and coat hooks may be ordered separately allowing the cupboard area of the 15", 24" and 30" wide towers to support binders as well as shorter coats. (See Tower Accessories for pricing and order entry information)

Note: Veneer front towers are comprised of a steel case with wood veneer fronts and top.

Single door towers: Include (2) locks. Double door towers: Include (2) locks. Wardrobe towers: Include (3) locks. 15" wide Side Access Bookcase and Display towers: Include (1) lock. 24" wide Side Access Bookcase and Display towers: Include (2) locks

Critical Dimensions

Dimensions under, w. d and h are actual to the nearest 1/16"

42", 50", 57" and 64" Tower Internal Dimensions

- Box and M drawer height: 45/16"
- Box and M drawer width: 121/16'
- Box and M drawer depth: 183/8"
- File drawer height: 91/4" File drawer width: 121/16"
- File drawer depth: 183/8"
- Wide drawer height: 9%16"
- Wide drawer width: 203/4"
- Wide drawer depth: 227/8"

Note: All towers are configured from the top down with standard combinations of box and file

description	type	W	h	d	lock	pattern no.	V1	V2
50" High Double Door tower with two wide	9	23 1/8"	485/16"	231/2"	Y	RT3D5024WWL	\$3,690.	\$4,060.

drawers



24" and 30" wide double door cabinets may be ordered with a grommet option located in the back of the case by adding a "G" between the 4th and 5th character of the pattern number, example (RT3DG6424WL). Add \$100 for this option. Note, by adding a "G" option, the cabinet will also receive AV hinged doors.

 $50^{\prime\prime}$ High Single Door tower with two wide drawers (left hand shown)

left hand	$23^{7}/8''$	$48^{5}/_{16}''$	$23^{1}/_{2}''$	Y	RT3SLH5024WWL	3,093.	3,403.
right hand	237/8''	485/16"	231/2"	Y	RT3SRH5024WWL	3,093.	3,403.



Order Code

Example:	RT3SLH5724FFL-VC 113
RT3	Series 2 Veneer Front
S	Single Door
LH	Left Hand Access
57	57" High
24	24" Wide
F	File Drawer
F	File Drawer
L	Locking
VC	Front Finish Medium
	Cherry
113	Case Finish Dark Grey

Specification Information

For non-locking towers, deduct \$60 from the list price for single and double door units or \$75 for units with wardrobe. Subtitute the "L" suffix with a "N" within the pattern number to designate a non-locking unit, example (RT3SLH6424BBFN)

"M" drawers consisting of a box drawer body with a file drawer head are available by substituting any two "B" or any one "F" character within the pattern number, example (RT3SLH6424MFN). Multiple "M" drawers may be specified providing they equal the total modules

A 6" drawer, behind a cupboard door is available by adding the numeral 1 to the end of the pattern number, example (RT3SLH6424BBFL1)

Note: 6" drawer behind doors are not available within the wardrobe portion of towers. Drawers behind doors can be specified with fronts painted in one of 6 accent colors. If an accent color is not selected the fronts will be painted black. Accent colors include, (MEY) Memo Yellow, (MRG) Marine Grey, (SFG) Seafoam Green, (REG) Robbins Egg Blue, (SSP) Sunset Pink and (KRD) Knoll

Note: Drawer behind doors list pricing is as follows: 1=\$250

Application Notes

Note: Within CAP, choose from five front accent colors for 6" drawer behind doors only. Drawer fronts are black unless specified otherwise.

Hanging rails and other accessories are not included and must be ordered separately. Hanging rails are included with 24" and 30" wide lateral drawers only. (See Tower Accessories for pricing and order entry information)

Half depth adjustable shelves and coat hooks may be ordered separately allowing the cupboard area of the 15", 24" and 30" wide towers to support binders as well as shorter coats. (See Tower Accessories for pricing and order entry information)

Note: Veneer front towers are comprised of a steel case with wood veneer fronts and top.

Single door towers: Include (2) locks. Double door towers: Include (2) locks. Wardrobe towers: Include (3) locks. 15" wide Side Access Bookcase and Display towers: Include (1) lock. 24" wide Side Access Bookcase and Display towers: Include (2) locks

Critical Dimensions

Dimensions under, w. d and h are actual to the nearest 1/16"

42", 50", 57" and 64" Tower Internal Dimensions

- Box and M drawer height: 45/16"
- Box and M drawer width: 121/16'
- Box and M drawer depth: 183/8"
- File drawer height: 9 1/4"
 File drawer width: 12 1/16"
- File drawer depth: 183/8"
- Wide drawer height: 9%16"
- Wide drawer width: 203/4"
- Wide drawer depth: 227/8"

Note: All towers are configured from the top down with standard combinations of box and file

description	type	W	h	d	lock	pattern no.	V1	V2
50" High Single Door tower with wide drawer (left	left hand	237/8"	485/16"	231/2"	Y	RT3SLH5024WL	\$2,513.	\$2,765.
hand shown)	right hand	237/8"	485/16"	231/2"	Y	RT3SRH5024WL	2,513.	2,765.



50" High tower with one box and two file drawers	left hand	23 7/8"	485/16"	231/2"	Y	RT3WSLH5024BFFL	3,645.	4,010.
and door and wardrobe (left hand shown)	right hand	237/8"	485/16"	231/2"	Y	RT3WSRH5024BFFL	3,645.	4,010.



Order Code

Example:	RT3SLH5724FFL-VC 113
RT3	Series 2 Veneer Front
S	Single Door
LH	Left Hand Access
57	57" High
24	24" Wide
F	File Drawer
F	File Drawer
L	Locking
VC	Front Finish Medium
	Cherry
113	Case Finish Dark Grey

Specification Information

For non-locking towers, deduct \$60 from the list price for single and double door units or \$75 for units with wardrobe. Subtitute the "L" suffix with a "N" within the pattern number to designate a non-locking unit, example (RT3SLH6424BBFN)

"M" drawers consisting of a box drawer body with a file drawer head are available by substituting any two "B" or any one "F" character within the pattern number, example (RT3SLH6424MFN). Multiple "M" drawers may be specified providing they equal the total modules available.

A 6" drawer, behind a cupboard door is available by adding the numeral 1 to the end of the pattern number, example (RT3SLH6424BBFL1)

Note: 6" drawer behind doors are not available within the wardrobe portion of towers. Drawers behind doors can be specified with fronts painted in one of 6 accent colors. If an accent color is not selected the fronts will be painted black. Accent colors include, (MEY) Memo Yellow, (MRG) Marine Grey, (SFG) Seafoam Green, (REG) Robbins Egg Blue, (SSP) Sunset Pink and (KRD) Knoll Red.

Note: Drawer behind doors list pricing is as follows: 1=\$250

Application Notes

Note: Within CAP, choose from five front accent colors for 6" drawer behind doors only. Drawer fronts are black unless specified otherwise.

Hanging rails and other accessories are not included and must be ordered separately. Hanging rails are included with 24" and 30" wide lateral drawers only. (See Tower Accessories for pricing and order entry information)

Half depth adjustable shelves and coat hooks may be ordered separately allowing the cupboard area of the 15", 24" and 30" wide towers to support binders as well as shorter coats. (See Tower Accessories for pricing and order entry information)

Note: Veneer front towers are comprised of a steel case with wood veneer fronts and top.

Single door towers: Include (2) locks. Double door towers: Include (2) locks. Wardrobe towers: Include (3) locks. 15" wide Side Access Bookcase and Display towers: Include (1) lock. 24" wide Side Access Bookcase and Display towers: Include (2) locks

Critical Dimensions

Dimensions under, \mathbf{w} , \mathbf{d} and \mathbf{h} are actual to the nearest $^1/_16''$

42", 50", 57" and 64" Tower Internal Dimensions

- $\bullet~$ Box and M drawer height: $4\,^5\!/16''$
- Box and M drawer width: 12 1/16"
- Box and M drawer depth: 18³/₈"
- File drawer height: 9¹/₄"
 File drawer width: 12 ¹/₁₆"
- File drawer depth: 183/8"
- Wide drawer height: 9%16"
- Wide drawer width: 20³/₄"
- Wide drawer depth: 22 7/8"

Note: All towers are configured from the top down with standard combinations of box and file

description	type	W	h	d	lock	pattern no.	V1	V2
50" High tower with three file drawers and door	left hand	23 7/8"	485/16"	23 1/2"	Y	RT3WSLH5024FFFL	\$3,667.	\$4,034.
and wardrobe (left hand shown)	right hand	237/8"	485/16"	231/2"	Y	RT3WSRH5024FFFL	3,667.	4,034.



50" High tower with two box and one file drawer and door and wardrobe (left hand shown)

left hand	237/8"	485/16"	23 1/2"	Y	RT3WSLH5024BBFL	3,749.	4,121.
right hand	237/8"	485/16"	231/2"	Y	RT3WSRH5024BBFL	3,749.	4.121.



Order Code

Example:	RT3SLH5724FFL-VC 113
RT3	Series 2 Veneer Front
S	Single Door
LH	Left Hand Access
57	57" High
24	24" Wide
F	File Drawer
F	File Drawer
L	Locking
VC	Front Finish Medium
	Cherry
113	Case Finish Dark Grey

Specification Information

For non-locking towers, deduct \$60 from the list price for single and double door units or \$75 for units with wardrobe. Subtitute the "L" suffix with a "N" within the pattern number to designate a non-locking unit, example (RT3SLH6424BBFN)

"M" drawers consisting of a box drawer body with a file drawer head are available by substituting any two "B" or any one "F" character within the pattern number, example (RT3SLH6424MFN). Multiple "M" drawers may be specified providing they equal the total modules available.

A 6" drawer, behind a cupboard door is available by adding the numeral 1 to the end of the pattern number, example (RT3SLH6424BBFL1)

Note: 6" drawer behind doors are not available within the wardrobe portion of towers. Drawers behind doors can be specified with fronts painted in one of 6 accent colors. If an accent color is not selected the fronts will be painted black. Accent colors include, (MEY) Memo Yellow, (MRG) Marine Grey, (SFG) Seafoam Green, (REG) Robbins Egg Blue, (SSP) Sunset Pink and (KRD) Knoll Red

Note: Drawer behind doors list pricing is as follows: 1=\$250

Application Notes

Note: Within CAP, choose from five front accent colors for 6" drawer behind doors only. Drawer fronts are black unless specified otherwise.

Hanging rails and other accessories are not included and must be ordered separately. Hanging rails are included with 24" and 30" wide lateral drawers only. (See Tower Accessories for pricing and order entry information)

Half depth adjustable shelves and coat hooks may be ordered separately allowing the cupboard area of the 15", 24" and 30" wide towers to support binders as well as shorter coats. (See Tower Accessories for pricing and order entry information)

Note: Veneer front towers are comprised of a steel case with wood veneer fronts and top.

Single door towers: Include (2) locks. Double door towers: Include (2) locks. Wardrobe towers: Include (3) locks. 15" wide Side Access Bookcase and Display towers: Include (1) lock. 24" wide Side Access Bookcase and Display towers: Include (2) locks

Critical Dimensions

Dimensions under, **w**, **d** and **h** are actual to the nearest 1/16"

42", 50", 57" and 64" Tower Internal Dimensions

- Box and M drawer height: 45/16"
- Box and M drawer width: 121/16"
- Box and M drawer depth: 183/8"
- File drawer height: 91/4"
 File drawer width: 121/16"
- File drawer depth: 183/8"
- Wide drawer height: 9%16"
- Wide drawer width: 20³/₄"
- Wide drawer depth: 22 1/8"
- Note: All towers are configured

from the top down with standard combinations of box and file drawers.

2,407.

2,407.

RT3FSLH5024L

RT3FSRH5024L

2,656.

2,656.

Storage Towers Veneer Front 24" Wide Storage Towers

left hand

right hand

description	type	W	h	d	lock	pattern no.	V1	V2
50" High tower with two file drawers and door	left hand	23 7/8"	485/16"	231/2"	Y	RT3WSLH5024FFL	\$3,098.	\$3,404.
and wardrobe (left hand shown)	right hand	237/8"	485/16"	231/2"	Y	RT3WSRH5024FFL	3,098.	3,404.

485/16"

485/16"

231/2"

231/2"

Y

23 7/8"

237/8"



50" High, tower with one single (full length door)(left hand shown)

(1uii iengin door)(ien i

Order Code

Example:	RT3SLH5724FFL-VC 113
RT3	Series 2 Veneer Front
S	Single Door
LH	Left Hand Access
57	57" High
24	24" Wide
F	File Drawer
F	File Drawer
L	Locking
VC	Front Finish Medium
	Cherry
113	Case Finish Dark Grey

Specification Information

For non-locking towers, deduct \$60 from the list price for single and double door units or \$75 for units with wardrobe. Subtitute the "L" suffix with a "N" within the pattern number to designate a non-locking unit, example (RT3SLH6424BBFN)

"M" drawers consisting of a box drawer body with a file drawer head are available by substituting any two "B" or any one "F" character within the pattern number, example (RT3SLH6424MFN). Multiple "M" drawers may be specified providing they equal the total modules

A 6" drawer, behind a cupboard door is available by adding the numeral 1 to the end of the pattern number, example (RT3SLH6424BBFL1)

Note: 6" drawer behind doors are not available within the wardrobe portion of towers. Drawers behind doors can be specified with fronts painted in one of 6 accent colors. If an accent color is not selected the fronts will be painted black. Accent colors include, (MEY) Memo Yellow, (MRG) Marine Grey, (SFG) Seafoam Green, (REG) Robbins Egg Blue, (SSP) Sunset Pink and (KRD) Knoll

Note: Drawer behind doors list pricing is as follows: 1=\$250

Application Notes

Note: Within CAP, choose from five front accent colors for 6" drawer behind doors only. Drawer fronts are black unless specified otherwise.

Hanging rails and other accessories are not included and must be ordered separately. Hanging rails are included with 24" and 30" wide lateral drawers only. (See Tower Accessories for pricing and order entry information)

Half depth adjustable shelves and coat hooks may be ordered separately allowing the cupboard area of the 15", 24" and 30" wide towers to support binders as well as shorter coats. (See Tower Accessories for pricing and order entry information)

Note: Veneer front towers are comprised of a steel case with wood veneer fronts and top.

Single door towers: Include (2) locks. Double door towers: Include (2) locks. Wardrobe towers: Include (3) locks. 15" wide Side Access Bookcase and Display towers: Include (1) lock. 24" wide Side Access Bookcase and Display towers: Include (2) locks

Critical Dimensions

Dimensions under, w, d and h are actual to the nearest 1/16"

42", 50", 57" and 64" Tower Internal Dimensions

- Box and M drawer height: 45/16"
- Box and M drawer width: 121/16'
- Box and M drawer depth: 183/8"
- File drawer height: 91/4" File drawer width: 121/16"
- File drawer depth: 183/8"
- Wide drawer height: 9%16" Wide drawer width: 203/4"
- Wide drawer depth: 227/8"

Note: All towers are configured from the top down with standard combinations of box and file

description	type	W	h	d	lock	pattern no.	V1	V2
57" High Double Door tower with one wide		23 7/8"	563/16"	23 1/2"	Y	RT3D5724WL	\$3,277.	\$3,606.

drawer



24" and 30" wide double door cabinets may be ordered with a grommet option located in the back of the case by adding a ${\it "G"}$ between the 4th and 5th character of the pattern number, example (RT3D ${\it G}$ 6424WL). Add \$100 for this option. Note, by adding a "G" option, the cabinet will also receive AV hinged doors.

57" High Double Door tower with two wide



563/16"

231/2"

RT3D5724WWL

3,867.

4,254.



24" and 30" wide double door cabinets may be ordered with a grommet option located in the back of the case by adding a "G" between the 4th and 5th character of the pattern number, example (RT3DG6424WL). Add \$100 for this option. **Note**, by adding a "G" option, the cabinet will also receive AV hinged doors.

Order Code

Example:	RT3SLH5724FFL-VC 113
RT3	Series 2 Veneer Front
S	Single Door
LH	Left Hand Access
57	57" High
24	24" Wide
F	File Drawer
F	File Drawer
L	Locking
VC	Front Finish Medium
	Cherry
113	Case Finish Dark Grey

Specification Information

For non-locking towers, deduct \$60 from the list price for single and double door units or \$75 for units with wardrobe. Subtitute the "L" suffix with a "N" within the pattern number to designate a non-locking unit, example (RT3SLH6424BBFN)

"M" drawers consisting of a box drawer body with a file drawer head are available by substituting any two "B" or any one "F" character within the pattern number, example (RT3SLH6424MFN). Multiple "M" drawers may be specified providing they equal the total modules

A 6" drawer, behind a cupboard door is available by adding the numeral 1 to the end of the pattern number, example (RT3SLH6424BBFL1)

Note: 6" drawer behind doors are not available within the wardrobe portion of towers. Drawers behind doors can be specified with fronts painted in one of 6 accent colors. If an accent color is not selected the fronts will be painted black. Accent colors include, (MEY) Memo Yellow, (MRG) Marine Grey, (SFG) Seafoam Green, (REG) Robbins Egg Blue, (SSP) Sunset Pink and (KRD) Knoll

Note: Drawer behind doors list pricing is as follows: 1=\$250

Application Notes

Note: Within CAP, choose from five front accent colors for 6" drawer behind doors only. Drawer fronts are black unless specified otherwise.

Hanging rails and other accessories are not included and must be ordered separately. Hanging rails are included with 24" and 30" wide lateral drawers only. (See Tower Accessories for pricing and order entry information)

Half depth adjustable shelves and coat hooks may be ordered separately allowing the cupboard area of the 15", 24" and 30" wide towers to support binders as well as shorter coats. (See Tower Accessories for pricing and order entry information)

Note: Veneer front towers are comprised of a steel case with wood veneer fronts and top.

Single door towers: Include (2) locks. Double door towers: Include (2) locks. Wardrobe towers: Include (3) locks. 15" wide Side Access Bookcase and Display towers: Include (1) lock. 24" wide Side Access Bookcase and Display towers: Include (2) locks

Critical Dimensions

Dimensions under, w. d and h are actual to the nearest 1/16"

42", 50", 57" and 64" Tower Internal Dimensions

- Box and M drawer height: 45/16"
- Box and M drawer width: 121/16'
- Box and M drawer depth: 183/8"
- File drawer height: 91/4" File drawer width: 121/16"
- File drawer depth: 183/8"
- Wide drawer height: 9%16"
- Wide drawer width: 203/4"
- Wide drawer depth: 227/8"

Note: All towers are configured from the top down with standard combinations of box and file

description	type	W	h	d	lock	pattern no.	V1	V2
57" High Single Door tower with two wide	left hand	237/8"	56³/16"	231/2"	Y	RT3SLH5724WWL	\$3,136.	\$3,450.
drawers (left hand shown)	right hand	237/8"	563/16"	231/2"	Y	RT3SRH5724WWL	3,136.	3,450.



57" High Single Door tower with wide drawer (left left hand 237/8" 563/16" 231/2" RT3SLH5724WL 2,596. 2,854. hand shown) 2,854. right hand 237/8" 563/16" 231/2" RT3SRH5724WL 2,596.



Order Code

Example:	RT3SLH5724FFL-VC 113
RT3	Series 2 Veneer Front
S	Single Door
LH	Left Hand Access
57	57" High
24	24" Wide
F	File Drawer
F	File Drawer
L	Locking
VC	Front Finish Medium
	Cherry
113	Case Finish Dark Grey

Specification Information

For non-locking towers, deduct \$60 from the list price for single and double door units or \$75 for units with wardrobe. Subtitute the "L" suffix with a "N" within the pattern number to designate a non-locking unit, example (RT3SLH6424BBFN)

"M" drawers consisting of a box drawer body with a file drawer head are available by substituting any two "B" or any one "F" character within the pattern number, example (RT3SLH6424MFN). Multiple "M" drawers may be specified providing they equal the total modules

A 6" drawer, behind a cupboard door is available by adding the numeral 1 to the end of the pattern number, example (RT3SLH6424BBFL1)

Note: 6" drawer behind doors are not available within the wardrobe portion of towers. Drawers behind doors can be specified with fronts painted in one of 6 accent colors. If an accent color is not selected the fronts will be painted black. Accent colors include, (MEY) Memo Yellow, (MRG) Marine Grey, (SFG) Seafoam Green, (REG) Robbins Egg Blue, (SSP) Sunset Pink and (KRD) Knoll

Note: Drawer behind doors list pricing is as follows: 1=\$250

Application Notes

Note: Within CAP, choose from five front accent colors for 6" drawer behind doors only. Drawer fronts are black unless specified otherwise.

Hanging rails and other accessories are not included and must be ordered separately. Hanging rails are included with 24" and 30" wide lateral drawers only. (See Tower Accessories for pricing and order entry information)

Half depth adjustable shelves and coat hooks may be ordered separately allowing the cupboard area of the 15", 24" and 30" wide towers to support binders as well as shorter coats. (See Tower Accessories for pricing and order entry information)

Note: Veneer front towers are comprised of a steel case with wood veneer fronts and top.

Single door towers: Include (2) locks. Double door towers: Include (2) locks. Wardrobe towers: Include (3) locks. 15" wide Side Access Bookcase and Display towers: Include (1) lock. 24" wide Side Access Bookcase and Display towers: Include (2) locks

Critical Dimensions

Dimensions under, w, d and h are actual to the nearest 1/16"

42", 50", 57" and 64" Tower Internal Dimensions

- Box and M drawer height: 45/16"
- Box and M drawer width: 121/16'
- Box and M drawer depth: 183/8"
- File drawer height: 91/4" File drawer width: 121/16"
- File drawer depth: 183/8"
- Wide drawer height: 9%16"
- Wide drawer width: 203/4"
- Wide drawer depth: 227/8"

Note: All towers are configured from the top down with standard combinations of box and file

description	type	W	h	d	lock	pattern no.	V1	V2
57" High tower with one box and two file drawers	left hand	23 7/8"	56³/16"	231/2"	Y	RT3WSLH5724BFFL	\$3,757.	\$4,134.
and door and wardrobe (left hand shown)	right hand	23 7/8"	563/16"	231/2"	Y	RT3WSRH5724BFFL	3,757.	4,134.



57" High tower with three file drawers and door and wardrobe (left hand shown)

left hand	23 7/8"	563/16"	$23^{1}/2''$	Y	RT3WSLH5724FFFL	3,755.	4,131.
right hand	23 7/8"	563/16"	231/2"	Y	RT3WSRH5724FFFL	3,755.	4,131.



Order Code

Example:	RT3SLH5724FFL-VC 113
RT3	Series 2 Veneer Front
S	Single Door
LH	Left Hand Access
57	57" High
24	24" Wide
F	File Drawer
F	File Drawer
L	Locking
VC	Front Finish Medium
	Cherry
113	Case Finish Dark Grey

Specification Information

For non-locking towers, deduct \$60 from the list price for single and double door units or \$75 for units with wardrobe. Subtitute the "L" suffix with a "N" within the pattern number to designate a non-locking unit, example (RT3SLH6424BBFN) "M" drawers consisting of a box drawer body with a file drawer head are available by substituting any two "B" or any one "F" character within the pattern number, example (RT3SLH6424MFN). Multiple "M" drawers may be specified providing they equal the total modules

A 6" drawer, behind a cupboard door is available by adding the numeral 1 to the end of the pattern number, example (RT3SLH6424BBFL1)

Note: 6" drawer behind doors are not available within the wardrobe portion of towers. Drawers behind doors can be specified with fronts painted in one of 6 accent colors. If an accent color is not selected the fronts will be painted black. Accent colors include, (MEY) Memo Yellow, (MRG) Marine Grey, (SFG) Seafoam Green, (REG) Robbins Egg Blue, (SSP) Sunset Pink and (KRD) Knoll

Note: Drawer behind doors list pricing is as follows: 1=\$250

Application Notes

Note: Within CAP, choose from five front accent colors for 6" drawer behind doors only. Drawer fronts are black unless specified otherwise.

Hanging rails and other accessories are not included and must be ordered separately. Hanging rails are included with 24" and 30" wide lateral drawers only. (See Tower Accessories for pricing and order entry information)

Half depth adjustable shelves and coat hooks may be ordered separately allowing the cupboard area of the 15", 24" and 30" wide towers to support binders as well as shorter coats. (See Tower Accessories for pricing and order entry information)

Note: Veneer front towers are comprised of a steel case with wood veneer fronts and top.

Single door towers: Include (2) locks. Double door towers: Include (2) locks. Wardrobe towers: Include (3) locks. 15" wide Side Access Bookcase and Display towers: Include (1) lock. 24" wide Side Access Bookcase and Display towers: Include (2) locks

Critical Dimensions

Dimensions under, w. d and h are actual to the nearest 1/16"

42", 50", 57" and 64" Tower Internal Dimensions

- Box and M drawer height: 45/16"
- Box and M drawer width: 121/16'
- Box and M drawer depth: 18³/8"
- File drawer height: 9 1/4"
 File drawer width: 12 1/16"
- File drawer depth: 183/8"
- Wide drawer height: 9%16"
- Wide drawer width: 203/4"
- Wide drawer depth: 227/8"

Note: All towers are configured from the top down with standard combinations of box and file

description	type	W	h	d	lock	pattern no.	V1	V2
57" High tower with two box and one file drawer	left hand	23 7/8"	56³/16"	23 1/2"	Y	RT3WSLH5724BBFL	\$3,766.	\$4,139.
and door and wardrobe (left hand shown)	right hand	23 7/8"	563/16"	23 1/2"	Y	RT3WSRH5724BBFL	3,766.	4,139.



57" High tower with two box and two file drawers left hand 237/8" 563/16" 23 1/2" RT3WSLH5724BBFFL 4,091. 4,501. and door and wardrobe (left hand shown) right hand 237/8" 563/16" 23 1/2" RT3WSRH5724BBFFL 4.091. 4,501.



Order Code

Example:	RT3SLH5724FFL-VC 113
RT3	Series 2 Veneer Front
S	Single Door
LH	Left Hand Access
57	57" High
24	24" Wide
F	File Drawer
F	File Drawer
L	Locking
VC	Front Finish Medium
	Cherry
113	Case Finish Dark Grey

Specification Information

For non-locking towers, deduct \$60 from the list price for single and double door units or \$75 for units with wardrobe. Subtitute the "L" suffix with a "N" within the pattern number to designate a non-locking unit, example (RT3SLH6424BBFN)

"M" drawers consisting of a box drawer body with a file drawer head are available by substituting any two "B" or any one "F" character within the pattern number, example (RT3SLH6424MFN). Multiple "M" drawers may be specified providing they equal the total modules

A 6" drawer, behind a cupboard door is available by adding the numeral 1 to the end of the pattern number, example (RT3SLH6424BBFL1)

Note: 6" drawer behind doors are not available within the wardrobe portion of towers. Drawers behind doors can be specified with fronts painted in one of 6 accent colors. If an accent color is not selected the fronts will be painted black. Accent colors include, (MEY) Memo Yellow, (MRG) Marine Grey, (SFG) Seafoam Green, (REG) Robbins Egg Blue, (SSP) Sunset Pink and (KRD) Knoll

Note: Drawer behind doors list pricing is as follows: 1=\$250

Application Notes

Note: Within CAP, choose from five front accent colors for 6" drawer behind doors only. Drawer fronts are black unless specified otherwise.

Hanging rails and other accessories are not included and must be ordered separately. Hanging rails are included with 24" and 30" wide lateral drawers only. (See Tower Accessories for pricing and order entry information)

Half depth adjustable shelves and coat hooks may be ordered separately allowing the cupboard area of the 15", 24" and 30" wide towers to support binders as well as shorter coats. (See Tower Accessories for pricing and order entry information)

Note: Veneer front towers are comprised of a steel case with wood veneer fronts and top.

Single door towers: Include (2) locks. Double door towers: Include (2) locks. Wardrobe towers: Include (3) locks. 15" wide Side Access Bookcase and Display towers: Include (1) lock. 24" wide Side Access Bookcase and Display towers: Include (2) locks

Critical Dimensions

Dimensions under, w. d and h are actual to the nearest 1/16"

42", 50", 57" and 64" Tower Internal Dimensions

- Box and M drawer height: 45/16"
- Box and M drawer width: 121/16'
- Box and M drawer depth: 183/8"
- File drawer height: 91/4" File drawer width: 121/16"
- File drawer depth: 183/8"
- Wide drawer height: 9%16" Wide drawer width: 203/4"
- Wide drawer depth: 227/8"

Note: All towers are configured from the top down with standard combinations of box and file

description	type	W	h	d	lock	pattern no.	V1	V2
57" High tower with two file drawers and door	left hand	23 7/8"	563/16"	231/2"	Y	RT3WSLH5724FFL	\$3,198.	\$3,513.
and wardrobe (left hand shown)	right hand	23 7/8"	563/16"	231/2"	Y	RT3WSRH5724FFL	3,198.	3,513.



Order Code

Example:	RT3SLH5724FFL-VC 113
RT3	Series 2 Veneer Front
S	Single Door
LH	Left Hand Access
57	57" High
24	24" Wide
F	File Drawer
F	File Drawer
L	Locking
VC	Front Finish Medium
	Cherry
113	Case Finish Dark Grey

Specification Information

For non-locking towers, deduct \$60 from the list price for single and double door units or \$75 for units with wardrobe. Subtitute the "L" suffix with a "N" within the pattern number to designate a non-locking unit, example (RT3SLH6424BBFN)

"M" drawers consisting of a box drawer body with a file drawer head are available by substituting any two "B" or any one "F" character within the pattern number, example (RT3SLH6424MFN). Multiple "M" drawers may be specified providing they equal the total modules

A 6" drawer, behind a cupboard door is available by adding the numeral 1 to the end of the pattern number, example (RT3SLH6424BBFL1)

Note: 6" drawer behind doors are not available within the wardrobe portion of towers. Drawers behind doors can be specified with fronts painted in one of 6 accent colors. If an accent color is not selected the fronts will be painted black. Accent colors include, (MEY) Memo Yellow, (MRG) Marine Grey, (SFG) Seafoam Green, (REG) Robbins Egg Blue, (SSP) Sunset Pink and (KRD) Knoll

Note: Drawer behind doors list pricing is as follows: 1=\$250

Application Notes

Note: Within CAP, choose from five front accent colors for 6" drawer behind doors only. Drawer fronts are black unless specified otherwise.

Hanging rails and other accessories are not included and must be ordered separately. Hanging rails are included with 24" and 30" wide lateral drawers only. (See Tower Accessories for pricing and order entry information)

Half depth adjustable shelves and coat hooks may be ordered separately allowing the cupboard area of the 15", 24" and 30" wide towers to support binders as well as shorter coats. (See Tower Accessories for pricing and order entry information)

Note: Veneer front towers are comprised of a steel case with wood veneer fronts and top.

Single door towers: Include (2) locks. Double door towers: Include (2) locks. Wardrobe towers: Include (3) locks. 15" wide Side Access Bookcase and Display towers: Include (1) lock. 24" wide Side Access Bookcase and Display towers: Include (2) locks

Critical Dimensions

Dimensions under, w, d and h are actual to the nearest 1/16"

42", 50", 57" and 64" Tower Internal Dimensions

- Box and M drawer height: 45/16"
- Box and M drawer width: 121/16'
- Box and M drawer depth: 183/8"
- File drawer height: 9 1/4" File drawer width: 12 1/16"
- File drawer depth: 183/8"
- Wide drawer height: 9%16"
- Wide drawer width: 203/4"
- Wide drawer depth: 227/8"

Note: All towers are configured from the top down with standard combinations of box and file

description	type	W	h	d	lock	pattern no.	V1	V2
57" High, tower with one single (full length door)	left hand	23 7/8"	563/16"	231/2"	Y	RT3FSLH5724L	\$2,488.	\$2,744.
(left hand shown)	right hand	237/8"	563/16"	231/2"	Y	RT3FSRH5724L	2,488.	2,744.



Order Code

Example:	RT3SLH5724FFL-VC 113
RT3	Series 2 Veneer Front
S	Single Door
LH	Left Hand Access
57	57" High
24	24" Wide
F	File Drawer
F	File Drawer
L	Locking
VC	Front Finish Medium
	Cherry
113	Case Finish Dark Grey

Specification Information

For non-locking towers, deduct \$60 from the list price for single and double door units or \$75 for units with wardrobe. Subtitute the "L" suffix with a "N" within the pattern number to designate a non-locking unit, example (RT3SLH6424BBFN)

"M" drawers consisting of a box drawer body with a file drawer head are available by substituting any two "B" or any one "F" character within the pattern number, example (RT3SLH6424MFN). Multiple "M" drawers may be specified providing they equal the total modules

A 6" drawer, behind a cupboard door is available by adding the numeral 1 to the end of the pattern number, example (RT3SLH6424BBFL1)

Note: 6" drawer behind doors are not available within the wardrobe portion of towers. Drawers behind doors can be specified with fronts painted in one of 6 accent colors. If an accent color is not selected the fronts will be painted black. Accent colors include, (MEY) Memo Yellow, (MRG) Marine Grey, (SFG) Seafoam Green, (REG) Robbins Egg Blue, (SSP) Sunset Pink and (KRD) Knoll

Note: Drawer behind doors list pricing is as follows: 1=\$250

Application Notes

Note: Within CAP, choose from five front accent colors for 6" drawer behind doors only. Drawer fronts are black unless specified otherwise.

Hanging rails and other accessories are not included and must be ordered separately. Hanging rails are included with 24" and 30" wide lateral drawers only. (See Tower Accessories for pricing and order entry information)

Half depth adjustable shelves and coat hooks may be ordered separately allowing the cupboard area of the 15", 24" and 30" wide towers to support binders as well as shorter coats. (See Tower Accessories for pricing and order entry information)

Note: Veneer front towers are comprised of a steel case with wood veneer fronts and top.

Single door towers: Include (2) locks. Double door towers: Include (2) locks. Wardrobe towers: Include (3) locks. 15" wide Side Access Bookcase and Display towers: Include (1) lock. 24" wide Side Access Bookcase and Display towers: Include (2) locks

Critical Dimensions

Dimensions under, w, d and h are actual to the nearest 1/16"

42", 50", 57" and 64" Tower Internal Dimensions

- Box and M drawer height: 45/16"
- Box and M drawer width: 121/16'
- Box and M drawer depth: 183/8"
- File drawer height: 9 1/4" File drawer width: 12 1/16"
- File drawer depth: 183/8"
- Wide drawer height: 9%16" Wide drawer width: 203/4"
- Wide drawer depth: 227/8"
- Note: All towers are configured from the top down with standard

combinations of box and file

description	type	W	h	d	lock	pattern no.	V1	V2
57" High, tower with wardrobe/cabinet	left hand	23 7/8"	563/16"	231/2"	Y	RT3FWSLH5724L	\$3,163.	\$3,488.
(full length door) (Left hand shown)	right hand	23 7/8"	56³/16"	23 1/2"	Y	RT3FWSRH5724L	3,163.	3,488.



Order Code

Example:	RT3SLH5724FFL-VC 113
RT3	Series 2 Veneer Front
S	Single Door
LH	Left Hand Access
57	57" High
24	24" Wide
F	File Drawer
F	File Drawer
L	Locking
VC	Front Finish Medium
	Cherry
113	Case Finish Dark Grey

Specification Information

For non-locking towers, deduct \$60 from the list price for single and double door units or \$75 for units with wardrobe. Subtitute the "L" suffix with a "N" within the pattern number to designate a non-locking unit, example (RT3SLH6424BBFN)

"M" drawers consisting of a box drawer body with a file drawer head are available by substituting any two "B" or any one "F" character within the pattern number, example (RT3SLH6424MFN). Multiple "M" drawers may be specified providing they equal the total modules

A 6" drawer, behind a cupboard door is available by adding the numeral 1 to the end of the pattern number, example (RT3SLH6424BBFL1)

Note: 6" drawer behind doors are not available within the wardrobe portion of towers. Drawers behind doors can be specified with fronts painted in one of 6 accent colors. If an accent color is not selected the fronts will be painted black. Accent colors include, (MEY) Memo Yellow, (MRG) Marine Grey, (SFG) Seafoam Green, (REG) Robbins Egg Blue, (SSP) Sunset Pink and (KRD) Knoll

Note: Drawer behind doors list pricing is as follows: 1=\$250

Application Notes

Note: Within CAP, choose from five front accent colors for 6" drawer behind doors only. Drawer fronts are black unless specified otherwise.

Hanging rails and other accessories are not included and must be ordered separately. Hanging rails are included with 24" and 30" wide lateral drawers only. (See Tower Accessories for pricing and order entry information)

Half depth adjustable shelves and coat hooks may be ordered separately allowing the cupboard area of the 15", 24" and 30" wide towers to support binders as well as shorter coats. (See Tower Accessories for pricing and order entry information)

Note: Veneer front towers are comprised of a steel case with wood veneer fronts and top.

Single door towers: Include (2) locks. Double door towers: Include (2) locks. Wardrobe towers: Include (3) locks. 15" wide Side Access Bookcase and Display towers: Include (1) lock. 24" wide Side Access Bookcase and Display towers: Include (2) locks

Critical Dimensions

Dimensions under, w, d and h are actual to the nearest 1/16"

42", 50", 57" and 64" Tower Internal Dimensions

- Box and M drawer height: 45/16"
- Box and M drawer width: 121/16'
- Box and M drawer depth: 183/8"
- File drawer height: 9 1/4" File drawer width: 12 1/16"
- File drawer depth: 183/8"
- Wide drawer height: 9%16"
- Wide drawer width: 203/4" Wide drawer depth: 227/8"

Note: All towers are configured from the top down with standard combinations of box and file

description	type	W	h	d	lock	pattern no.	V1	V2
57" High, tower with two box and one file drawer	left hand	23 7/8"	56³/16"	23 1/2"	Y	RT3FWSFLH5724BBFL	\$3,766.	\$4,139.
and door and wardrobe (Left hand shown)	right hand	23 7/8"	563/16"	231/2"	Y	RT3FWSFRH5724BBFL	3,766.	4,139.



57" High, tower with two file drawers and door	left hand	23 7/8"	563/16"	23 1/2"	Y	RT3FWSFLH5724FFL	3,198.	3,513.
and wardrobe (Left hand shown)	right hand	23 7/8"	563/16"	231/2"	Y	RT3FWSFRH5724FFL	3,198.	3,513.

Order Code

Example:	RT3SLH5724FFL-VC 113
RT3	Series 2 Veneer Front
S	Single Door
LH	Left Hand Access
57	57" High
24	24" Wide
F	File Drawer
F	File Drawer
L	Locking
VC	Front Finish Medium
	Cherry
113	Case Finish Dark Grey

Specification Information

For non-locking towers, deduct \$60 from the list price for single and double door units or \$75 for units with wardrobe. Subtitute the "L" suffix with a "N" within the pattern number to designate a non-locking unit, example (RT3SLH6424BBFN)

"M" drawers consisting of a box drawer body with a file drawer head are available by substituting any two "B" or any one "F" character within the pattern number, example (RT3SLH6424MFN). Multiple "M" drawers may be specified providing they equal the total modules available.

A 6" drawer, behind a cupboard door is available by adding the numeral 1 to the end of the pattern number, example (RT3SLH6424BBFL1)

Note: 6" drawer behind doors are not available within the wardrobe portion of towers. Drawers behind doors can be specified with fronts painted in one of 6 accent colors. If an accent color is not selected the fronts will be painted black. Accent colors include, (MEY) Memo Yellow, (MRG) Marine Grey, (SFG) Seafoam Green, (REG) Robbins Egg Blue, (SSP) Sunset Pink and (KRD) Knoll Red.

Note: Drawer behind doors list pricing is as follows: 1=\$250

Application Notes

Note: Within CAP, choose from five front accent colors for 6" drawer behind doors only. Drawer fronts are black unless specified otherwise.

Hanging rails and other accessories are not included and must be ordered separately. Hanging rails are included with 24" and 30" wide lateral drawers only. (See Tower Accessories for pricing and order entry information)

Half depth adjustable shelves and coat hooks may be ordered separately allowing the cupboard area of the 15", 24" and 30" wide towers to support binders as well as shorter coats. (See Tower Accessories for pricing and order entry information)

Note: Veneer front towers are comprised of a steel case with wood veneer fronts and top.

Single door towers: Include (2) locks. Double door towers: Include (2) locks. Wardrobe towers: Include (3) locks. 15" wide Side Access Bookcase and Display towers: Include (1) lock. 24" wide Side Access Bookcase and Display towers: Include (2) locks

Critical Dimensions

Dimensions under, \boldsymbol{w} , \boldsymbol{d} and \boldsymbol{h} are actual to the nearest $^1\!/_16''$

42", 50", 57" and 64" Tower Internal Dimensions

- Box and M drawer height: 45/16"
- Box and M drawer width: 12 1/16"
- Box and M drawer depth: 18³/₈"
- File drawer height: 9¹/₄"
 File drawer width: 12 ¹/₁₆"
- File drawer depth: 183/8"
- Wide drawer height: 9%16"
- Wide drawer width: 20³/₄"
- Wide drawer depth: 22 7/8"

Note: All towers are configured from the top down with standard combinations of box and file

description	type	W	h	d	lock	pattern no.	V1	V2
64" High Double Door tower with one wide		23 7/8"	635/16"	23 1/2"	Y	RT3D6424WL	\$3,340.	\$3,675.

drawer



24" and 30" wide double door cabinets may be ordered with a grommet option located in the back of the case by adding a ${\it "G"}$ between the 4th and 5th character of the pattern number, example (RT3D ${\it G}$ 6424WL). Add \$100 for this option. Note, by adding a "G" option, the cabinet will also receive AV hinged doors.

64" High Double Door tower with two wide



635/16"

231/2"

RT3D6424WWL

3,963.

4,360.

24" and 30" wide double door cabinets may be ordered with a grommet option located in the back of the case by adding a "G" between the 4th and 5th character of the pattern number, example (RT3DG6424WL). Add \$100 for this option. **Note**, by adding a "G" option, the cabinet will also receive AV hinged doors.

Order Code

Example:	RT3SLH5724FFL-VC 113
RT3	Series 2 Veneer Front
S	Single Door
LH	Left Hand Access
57	57" High
24	24" Wide
F	File Drawer
F	File Drawer
L	Locking
VC	Front Finish Medium
	Cherry
113	Case Finish Dark Grey

Specification Information

For non-locking towers, deduct \$60 from the list price for single and double door units or \$75 for units with wardrobe. Subtitute the "L" suffix with a "N" within the pattern number to designate a non-locking unit, example (RT3SLH6424BBFN)

"M" drawers consisting of a box drawer body with a file drawer head are available by substituting any two "B" or any one "F" character within the pattern number, example (RT3SLH6424MFN). Multiple "M" drawers may be specified providing they equal the total modules

A 6" drawer, behind a cupboard door is available by adding the numeral 1 to the end of the pattern number, example (RT3SLH6424BBFL1)

Note: 6" drawer behind doors are not available within the wardrobe portion of towers. Drawers behind doors can be specified with fronts painted in one of 6 accent colors. If an accent color is not selected the fronts will be painted black. Accent colors include, (MEY) Memo Yellow, (MRG) Marine Grey, (SFG) Seafoam Green, (REG) Robbins Egg Blue, (SSP) Sunset Pink and (KRD) Knoll

Note: Drawer behind doors list pricing is as follows: 1=\$250

Application Notes

Note: Within CAP, choose from five front accent colors for 6" drawer behind doors only. Drawer fronts are black unless specified otherwise.

Hanging rails and other accessories are not included and must be ordered separately. Hanging rails are included with 24" and 30" wide lateral drawers only. (See Tower Accessories for pricing and order entry information)

Half depth adjustable shelves and coat hooks may be ordered separately allowing the cupboard area of the 15", 24" and 30" wide towers to support binders as well as shorter coats. (See Tower Accessories for pricing and order entry information)

Note: Veneer front towers are comprised of a steel case with wood veneer fronts and top.

Single door towers: Include (2) locks. Double door towers: Include (2) locks. Wardrobe towers: Include (3) locks. 15" wide Side Access Bookcase and Display towers: Include (1) lock. 24" wide Side Access Bookcase and Display towers: Include (2) locks

Critical Dimensions

Dimensions under, w. d and h are actual to the nearest 1/16"

42", 50", 57" and 64" Tower Internal Dimensions

- Box and M drawer height: 45/16"
- Box and M drawer width: 121/16'
- Box and M drawer depth: 183/8"
- File drawer height: 91/4" File drawer width: 121/16"
- File drawer depth: 183/8"
- Wide drawer height: 9%16"
- Wide drawer width: 203/4"
- Wide drawer depth: 227/8"

Note: All towers are configured from the top down with standard combinations of box and file

description	type	W	h	d	lock	pattern no.	V1	V2
64" High Single Door tower with two wide	left hand	23 7/8"	63 5/16"	231/2"	Y	RT3SLH6424WWL	\$3,157.	\$3,474.
drawers (left hand shown)	right hand	237/8"	63 5/16"	231/2"	Y	RT3SRH6424WWL	3,157.	3,474.



RT3SLH6424WL 64" High Single Door tower with wide drawer (left left hand 237/8" 63 5/16" 231/2" 2,663. 2.930. hand shown) right hand 237/8" 63 5/16" 231/2" Y 2,930. RT3SRH6424WL 2,663.



Order Code

Example:	RT3SLH5724FFL-VC 113
RT3	Series 2 Veneer Front
S	Single Door
LH	Left Hand Access
57	57" High
24	24" Wide
F	File Drawer
F	File Drawer
L	Locking
VC	Front Finish Medium
	Cherry
113	Case Finish Dark Grey

Specification Information

For non-locking towers, deduct \$60 from the list price for single and double door units or \$75 for units with wardrobe. Subtitute the "L" suffix with a "N" within the pattern number to designate a non-locking unit, example (RT3SLH6424BBFN)

"M" drawers consisting of a box drawer body with a file drawer head are available by substituting any two "B" or any one "F" character within the pattern number, example (RT3SLH6424MFN). Multiple "M" drawers may be specified providing they equal the total modules

A 6" drawer, behind a cupboard door is available by adding the numeral 1 to the end of the pattern number, example (RT3SLH6424BBFL1)

Note: 6" drawer behind doors are not available within the wardrobe portion of towers. Drawers behind doors can be specified with fronts painted in one of 6 accent colors. If an accent color is not selected the fronts will be painted black. Accent colors include, (MEY) Memo Yellow, (MRG) Marine Grey, (SFG) Seafoam Green, (REG) Robbins Egg Blue, (SSP) Sunset Pink and (KRD) Knoll

Note: Drawer behind doors list pricing is as follows: 1=\$250

Application Notes

Note: Within CAP, choose from five front accent colors for 6" drawer behind doors only. Drawer fronts are black unless specified otherwise.

Hanging rails and other accessories are not included and must be ordered separately. Hanging rails are included with 24" and 30" wide lateral drawers only. (See Tower Accessories for pricing and order entry information)

Half depth adjustable shelves and coat hooks may be ordered separately allowing the cupboard area of the 15", 24" and 30" wide towers to support binders as well as shorter coats. (See Tower Accessories for pricing and order entry information)

Note: Veneer front towers are comprised of a steel case with wood veneer fronts and top.

Single door towers: Include (2) locks. Double door towers: Include (2) locks. Wardrobe towers: Include (3) locks. 15" wide Side Access Bookcase and Display towers: Include (1) lock. 24" wide Side Access Bookcase and Display towers: Include (2) locks

Critical Dimensions

Dimensions under, w, d and h are actual to the nearest 1/16"

42", 50", 57" and 64" Tower Internal Dimensions

- Box and M drawer height: 45/16"
- Box and M drawer width: 121/16'
- Box and M drawer depth: 183/8"
- File drawer height: 9 1/4" File drawer width: 12 1/16"
- File drawer depth: 183/8"
- Wide drawer height: 9%16"
- Wide drawer width: 203/4"
- Wide drawer depth: 227/8"

Note: All towers are configured from the top down with standard combinations of box and file

description	type	W	h	d	lock	pattern no.	V1	V2
64" High tower with four file drawers and door	left hand	23 7/8"	63 5/16"	231/2"	Y	RT3WSLH6424FFFFL	\$4,232.	\$4,655.
and wardrobe (left hand shown)	right hand	237/8"	63 5/16"	231/2"	Y	RT3WSRH6424FFFFL	4,232.	4,655.



64" High tower with one box and two file drawers and door and wardrobe (left hand shown)

left hand $23\frac{7}{8}$ " $63\frac{5}{16}$ " $23\frac{1}{2}$ " Y RT3WSLH6424BFFL 3.868.	
	4,252
right hand 23 1/8" 63 5/16" 23 1/2" Y RT3WSRH6424BFFL 3,868.	4,252



Order Code

Example:	RT3SLH5724FFL-VC 113
RT3	Series 2 Veneer Front
S	Single Door
LH	Left Hand Access
57	57" High
24	24" Wide
F	File Drawer
F	File Drawer
L	Locking
VC	Front Finish Medium
	Cherry
113	Case Finish Dark Grey

Specification Information

For non-locking towers, deduct \$60 from the list price for single and double door units or \$75 for units with wardrobe. Subtitute the "L" suffix with a "N" within the pattern number to designate a non-locking unit, example (RT3SLH6424BBFN)

"M" drawers consisting of a box drawer body with a file drawer head are available by substituting any two "B" or any one "F" character within the pattern number, example (RT3SLH6424MFN). Multiple "M" drawers may be specified providing they equal the total modules

A 6" drawer, behind a cupboard door is available by adding the numeral 1 to the end of the pattern number, example (RT3SLH6424BBFL1)

Note: 6" drawer behind doors are not available within the wardrobe portion of towers. Drawers behind doors can be specified with fronts painted in one of 6 accent colors. If an accent color is not selected the fronts will be painted black. Accent colors include, (MEY) Memo Yellow, (MRG) Marine Grey, (SFG) Seafoam Green, (REG) Robbins Egg Blue, (SSP) Sunset Pink and (KRD) Knoll

Note: Drawer behind doors list pricing is as follows: 1=\$250

Application Notes

Note: Within CAP, choose from five front accent colors for 6" drawer behind doors only. Drawer fronts are black unless specified otherwise.

Hanging rails and other accessories are not included and must be ordered separately. Hanging rails are included with 24" and 30" wide lateral drawers only. (See Tower Accessories for pricing and order entry information)

Half depth adjustable shelves and coat hooks may be ordered separately allowing the cupboard area of the 15", 24" and 30" wide towers to support binders as well as shorter coats. (See Tower Accessories for pricing and order entry information)

Note: Veneer front towers are comprised of a steel case with wood veneer fronts and top.

Single door towers: Include (2) locks. Double door towers: Include (2) locks. Wardrobe towers: Include (3) locks. 15" wide Side Access Bookcase and Display towers: Include (1) lock. 24" wide Side Access Bookcase and Display towers: Include (2) locks

Critical Dimensions

Dimensions under, w, d and h are actual to the nearest 1/16"

42", 50", 57" and 64" Tower Internal Dimensions

- Box and M drawer height: 45/16"
- Box and M drawer width: 121/16'
- Box and M drawer depth: 183/8"
- File drawer height: 9 1/4" File drawer width: 12 1/16"
- File drawer depth: 183/8"
- Wide drawer height: 9%16"
- Wide drawer width: 203/4"
- Wide drawer depth: 227/8"

Note: All towers are configured from the top down with standard combinations of box and file

description	type	W	h	d	lock	pattern no.	V1	V2
64" High tower with three file drawers and door	left hand	23 7/8"	635/16"	231/2"	Y	RT3WSLH6424FFFL	\$3,844.	\$4,228.
and wardrobe (left hand shown)	right hand	237/8"	63 5/16"	23 1/2"	Y	RT3WSRH6424FFFL	3,844.	4,228.



64" High tower with two box and one file drawer and door and wardrobe (left hand shown)

left hand	237/8"	63 5/16"	$23^{1}/2''$	Y	RT3WSLH6424BBFL	3,776.	4,150.
right hand	237/8"	635/16"	23 1/2"	Y	RT3WSRH6424BBFL	3,776.	4,150.



Order Code

Example:	RT3SLH5724FFL-VC 113
RT3	Series 2 Veneer Front
S	Single Door
LH	Left Hand Access
57	57" High
24	24" Wide
F	File Drawer
F	File Drawer
L	Locking
VC	Front Finish Medium
	Cherry
113	Case Finish Dark Grey

Specification Information

For non-locking towers, deduct \$60 from the list price for single and double door units or \$75 for units with wardrobe. Subtitute the "L" suffix with a "N" within the pattern number to designate a non-locking unit, example (RT3SLH6424BBFN)

"M" drawers consisting of a box drawer body with a file drawer head are available by substituting any two "B" or any one "F" character within the pattern number, example (RT3SLH6424MFN). Multiple "M" drawers may be specified providing they equal the total modules available

A 6" drawer, behind a cupboard door is available by adding the numeral 1 to the end of the pattern number, example (RT3SLH6424BBFL1)

Note: 6" drawer behind doors are not available within the wardrobe portion of towers. Drawers behind doors can be specified with fronts painted in one of 6 accent colors. If an accent color is not selected the fronts will be painted black. Accent colors include, (MEY) Memo Yellow, (MRG) Marine Grey, (SFG) Seafoam Green, (REG) Robbins Egg Blue, (SSP) Sunset Pink and (KRD) Knoll Red

Note: Drawer behind doors list pricing is as follows: 1=\$250

Application Notes

Note: Within CAP, choose from five front accent colors for 6" drawer behind doors only. Drawer fronts are black unless specified otherwise.

Hanging rails and other accessories are not included and must be ordered separately. Hanging rails are included with 24" and 30" wide lateral drawers only. (See Tower Accessories for pricing and order entry information)

Half depth adjustable shelves and coat hooks may be ordered separately allowing the cupboard area of the 15", 24" and 30" wide towers to support binders as well as shorter coats. (See Tower Accessories for pricing and order entry information)

Note: Veneer front towers are comprised of a steel case with wood veneer fronts and top.

Single door towers: Include (2) locks. Double door towers: Include (2) locks. Wardrobe towers: Include (3) locks. 15" wide Side Access Bookcase and Display towers: Include (1) lock. 24" wide Side Access Bookcase and Display towers: Include (2) locks

Critical Dimensions

Dimensions under, **w**, **d** and **h** are actual to the nearest 1/16"

 $42^{\prime\prime}, 50^{\prime\prime}, 57^{\prime\prime}$ and $64^{\prime\prime}$ Tower Internal Dimensions

- Box and M drawer height: 45/16"
- Box and M drawer width: 12 1/16"
- Box and M drawer depth: 183/8"
- File drawer height: 9¹/₄"
 File drawer width: 12 ¹/₁₆"
- File drawer depth: 183/8"
- Wide drawer height: 9%16"
- Wide drawer width: 20³/₄"
- Wide drawer depth: 22 7/8"

Note: All towers are configured from the top down with standard combinations of box and file

description	type	W	h	d	lock	pattern no.	V1	V2
64" High tower with two box and two file drawers	left hand	237/8"	635/16"	23 1/2"	Y	RT3WSLH6424BBFFL	\$4,175.	\$4,593.
and door and wardrobe (left hand shown)	right hand	23 7/8"	635/16"	23 1/2"	Y	RT3WSRH6424BBFFL	4,175.	4,593.



64" High tower with two file drawers and door and wardrobe (left hand shown)

left hand	237/8"	635/16"	$23^{1}/2''$	Y	RT3WSLH6424FFL	3,238.	3,560.
right hand	23 7/8"	63 5/16"	$23^{1}/2''$	Y	RT3WSRH6424FFL	3,238.	3,560.



Order Code

Example:	RT3SLH5724FFL-VC 113
RT3	Series 2 Veneer Front
S	Single Door
LH	Left Hand Access
57	57" High
24	24" Wide
F	File Drawer
F	File Drawer
L	Locking
VC	Front Finish Medium
	Cherry
113	Case Finish Dark Grey

Specification Information

For non-locking towers, deduct \$60 from the list price for single and double door units or \$75 for units with wardrobe. Subtitute the "L" suffix with a "N" within the pattern number to designate a non-locking unit, example (RT3SLH6424BBFN) "M" drawers consisting of a box drawer body with a file drawer head are available by substituting any two "B" or any one "F" character within the pattern number, example (RT3SLH6424MFN). Multiple "M" drawers may be specified providing they equal the total modules

A 6" drawer, behind a cupboard door is available by adding the numeral 1 to the end of the pattern number, example (RT3SLH6424BBFL1)

Note: 6" drawer behind doors are not available within the wardrobe portion of towers. Drawers behind doors can be specified with fronts painted in one of 6 accent colors. If an accent color is not selected the fronts will be painted black. Accent colors include, (MEY) Memo Yellow, (MRG) Marine Grey, (SFG) Seafoam Green, (REG) Robbins Egg Blue, (SSP) Sunset Pink and (KRD) Knoll

Note: Drawer behind doors list pricing is as follows: 1=\$250

Application Notes

Note: Within CAP, choose from five front accent colors for 6" drawer behind doors only. Drawer fronts are black unless specified otherwise.

Hanging rails and other accessories are not included and must be ordered separately. Hanging rails are included with 24" and 30" wide lateral drawers only. (See Tower Accessories for pricing and order entry information)

Half depth adjustable shelves and coat hooks may be ordered separately allowing the cupboard area of the 15", 24" and 30" wide towers to support binders as well as shorter coats. (See Tower Accessories for pricing and order entry information)

Note: Veneer front towers are comprised of a steel case with wood veneer fronts and top.

Single door towers: Include (2) locks. Double door towers: Include (2) locks. Wardrobe towers: Include (3) locks. 15" wide Side Access Bookcase and Display towers: Include (1) lock. 24" wide Side Access Bookcase and Display towers: Include (2) locks

Critical Dimensions

Dimensions under, w, d and h are actual to the nearest 1/16"

42", 50", 57" and 64" Tower Internal Dimensions

- Box and M drawer height: 45/16"
- Box and M drawer width: 121/16'
- Box and M drawer depth: 18³/8"
- File drawer height: 9 1/4"
 File drawer width: 12 1/16"
- File drawer depth: 183/8"
- Wide drawer height: 9%16"
- Wide drawer width: 203/4"
- Wide drawer depth: 227/8"

Note: All towers are configured from the top down with standard combinations of box and file

description	type	W	h	d	lock	pattern no.	V1	V2
64" High, tower with one single door (full length	left hand	23 7/8"	63 5/16"	231/2"	Y	RT3FSLH6424L	\$2,555.	\$2,819.
door)	right hand	23 7/8"	63 5/16"	231/2"	Y	RT3FSRH6424L	2,555.	2,819.
(Left hand shown)								



Order Code

Example:	RT3SLH5724FFL-VC 113
RT3	Series 2 Veneer Front
S	Single Door
LH	Left Hand Access
57	57" High
24	24" Wide
F	File Drawer
F	File Drawer
L	Locking
VC	Front Finish Medium
	Cherry
113	Case Finish Dark Grey

Specification Information

For non-locking towers, deduct \$60 from the list price for single and double door units or \$75 for units with wardrobe. Subtitute the "L" suffix with a "N" within the pattern number to designate a non-locking unit, example (RT3SLH6424BBFN)

"M" drawers consisting of a box drawer body with a file drawer head are available by substituting any two "B" or any one "F" character within the pattern number, example (RT3SLH6424MFN). Multiple "M" drawers may be specified providing they equal the total modules available

A 6" drawer, behind a cupboard door is available by adding the numeral 1 to the end of the pattern number, example (RT3SLH6424BBFL1)

Note: 6" drawer behind doors are not available within the wardrobe portion of towers. Drawers behind doors can be specified with fronts painted in one of 6 accent colors. If an accent color is not selected the fronts will be painted black. Accent colors include, (MEY) Memo Yellow, (MRG) Marine Grey, (SFG) Seafoam Green, (REG) Robbins Egg Blue, (SSP) Sunset Pink and (KRD) Knoll Red

Note: Drawer behind doors list pricing is as follows: 1=\$250

Application Notes

Note: Within CAP, choose from five front accent colors for 6" drawer behind doors only. Drawer fronts are black unless specified otherwise.

Hanging rails and other accessories are not included and must be ordered separately. Hanging rails are included with 24" and 30" wide lateral drawers only. (See Tower Accessories for pricing and order entry information)

Half depth adjustable shelves and coat hooks may be ordered separately allowing the cupboard area of the 15", 24" and 30" wide towers to support binders as well as shorter coats. (See Tower Accessories for pricing and order entry information)

Note: Veneer front towers are comprised of a steel case with wood veneer fronts and top.

Single door towers: Include (2) locks. Double door towers: Include (2) locks. Wardrobe towers: Include (3) locks. 15" wide Side Access Bookcase and Display towers: Include (1) lock. 24" wide Side Access Bookcase and Display towers: Include (2) locks

Critical Dimensions

Dimensions under, **w**, **d** and **h** are actual to the nearest 1/16"

42", 50", 57" and 64" Tower Internal Dimensions

- Box and M drawer height: 45/16"
- Box and M drawer width: 121/16"
- Box and M drawer depth: 18³/₈"
- File drawer height: 91/4"
 File drawer width: 121/16"
- File drawer depth: 183/8"
- Wide drawer height: 9%16"
- Wide drawer width: 20³/₄"
- Wide drawer depth: 22 7/8"

Note: All towers are configured from the top down with standard combinations of box and file

description	type	W	h	d	lock	pattern no.	V1	V2
50" High, tower with wardrobe/cabinet	left hand	23 7/8"	485/16"	23 1/2"	Y	RT3FWSLH5024L	\$3,098.	\$3,418.
(full length doors)(left hand shown)	right hand	237/8"	485/16"	231/2"	Y	RT3FWSRH5024L	3,098.	3,418.



Order Code

Example:	RT3SLH5724FFL-VC 113
RT3	Series 2 Veneer Front
S	Single Door
LH	Left Hand Access
57	57" High
24	24" Wide
F	File Drawer
F	File Drawer
L	Locking
VC	Front Finish Medium
	Cherry
113	Case Finish Dark Grey

Specification Information

For non-locking towers, deduct \$60 from the list price for single and double door units or \$75 for units with wardrobe. Subtitute the "L" suffix with a "N" within the pattern number to designate a non-locking unit, example (RT3SLH6424BBFN)

"M" drawers consisting of a box drawer body with a file drawer head are available by substituting any two "B" or any one "F" character within the pattern number, example (RT3SLH6424MFN). Multiple "M" drawers may be specified providing they equal the total modules

A 6" drawer, behind a cupboard door is available by adding the numeral 1 to the end of the pattern number, example (RT3SLH6424BBFL1)

Note: 6" drawer behind doors are not available within the wardrobe portion of towers. Drawers behind doors can be specified with fronts painted in one of 6 accent colors. If an accent color is not selected the fronts will be painted black. Accent colors include, (MEY) Memo Yellow, (MRG) Marine Grey, (SFG) Seafoam Green, (REG) Robbins Egg Blue, (SSP) Sunset Pink and (KRD) Knoll

Note: Drawer behind doors list pricing is as follows: 1=\$250

Application Notes

Note: Within CAP, choose from five front accent colors for 6" drawer behind doors only. Drawer fronts are black unless specified otherwise.

Hanging rails and other accessories are not included and must be ordered separately. Hanging rails are included with 24" and 30" wide lateral drawers only. (See Tower Accessories for pricing and order entry information)

Half depth adjustable shelves and coat hooks may be ordered separately allowing the cupboard area of the 15", 24" and 30" wide towers to support binders as well as shorter coats. (See Tower Accessories for pricing and order entry information)

Note: Veneer front towers are comprised of a steel case with wood veneer fronts and top.

Single door towers: Include (2) locks. Double door towers: Include (2) locks. Wardrobe towers: Include (3) locks. 15" wide Side Access Bookcase and Display towers: Include (1) lock. 24" wide Side Access Bookcase and Display towers: Include (2) locks

Critical Dimensions

Dimensions under, w, d and h are actual to the nearest 1/16"

42", 50", 57" and 64" Tower Internal Dimensions

- Box and M drawer height: 45/16"
- Box and M drawer width: 121/16'
- Box and M drawer depth: 183/8"
- File drawer height: 9 1/4" File drawer width: 12 1/16"
- File drawer depth: 183/8"
- Wide drawer height: 9%16"
- Wide drawer width: 203/4"
- Wide drawer depth: 227/8"

Note: All towers are configured from the top down with standard combinations of box and file

description	type	W	h	d	lock	pattern no.	V1	V2
50" High, tower with two box and one file drawer	left hand	23 7/8"	485/16"	23 1/2"	Y	RT3FWSFLH5024BBFL	\$3,749.	\$4,121.
and door and wardrobe (left hand shown)	right hand	23 7/8"	485/16"	231/2"	Y	RT3FWSFRH5024BBFL	3,749.	4,121.



50" High, tower with two file drawers and door	left hand	23 7/8"	485/16"	$23^{1}/2''$	Y	RT3FWSFLH5024FFL	3,098.	3,404.
and wardrobe (left hand shown)	right hand	23 7/8"	485/16"	$23^{1}/2''$	Y	RT3FWSFRH5024FFL	3,098.	3,404.

Order Code

Example:	RT3SLH5724FFL-VC 113
RT3	Series 2 Veneer Front
S	Single Door
LH	Left Hand Access
57	57" High
24	24" Wide
F	File Drawer
F	File Drawer
L	Locking
VC	Front Finish Medium
	Cherry
113	Case Finish Dark Grey

Specification Information

For non-locking towers, deduct \$60 from the list price for single and double door units or \$75 for units with wardrobe. Subtitute the "L" suffix with a "N" within the pattern number to designate a non-locking unit, example (RT3SLH6424BBFN)

"M" drawers consisting of a box drawer body with a file drawer head are available by substituting any two "B" or any one "F" character within the pattern number, example (RT3SLH6424MFN). Multiple "M" drawers may be specified providing they equal the total modules

A 6" drawer, behind a cupboard door is available by adding the numeral 1 to the end of the pattern number, example (RT3SLH6424BBFL1)

Note: 6" drawer behind doors are not available within the wardrobe portion of towers. Drawers behind doors can be specified with fronts painted in one of 6 accent colors. If an accent color is not selected the fronts will be painted black. Accent colors include, (MEY) Memo Yellow, (MRG) Marine Grey, (SFG) Seafoam Green, (REG) Robbins Egg Blue, (SSP) Sunset Pink and (KRD) Knoll

Note: Drawer behind doors list pricing is as follows: 1=\$250

Application Notes

Note: Within CAP, choose from five front accent colors for 6" drawer behind doors only. Drawer fronts are black unless specified otherwise.

Hanging rails and other accessories are not included and must be ordered separately. Hanging rails are included with 24" and 30" wide lateral drawers only. (See Tower Accessories for pricing and order entry information)

Half depth adjustable shelves and coat hooks may be ordered separately allowing the cupboard area of the 15", 24" and 30" wide towers to support binders as well as shorter coats. (See Tower Accessories for pricing and order entry information)

Note: Veneer front towers are comprised of a steel case with wood veneer fronts and top.

Single door towers: Include (2) locks. Double door towers: Include (2) locks. Wardrobe towers: Include (3) locks. 15" wide Side Access Bookcase and Display towers: Include (1) lock. 24" wide Side Access Bookcase and Display towers: Include (2) locks

Critical Dimensions

Dimensions under, w, d and h are actual to the nearest 1/16"

42", 50", 57" and 64" Tower Internal Dimensions

- Box and M drawer height: 45/16"
- Box and M drawer width: 121/16'
- Box and M drawer depth: 183/8"
- File drawer height: 9 1/4" File drawer width: 12 1/16"
- File drawer depth: 183/8"
- Wide drawer height: 9%16"
- Wide drawer width: 203/4"
- Wide drawer depth: 227/8"

Note: All towers are configured from the top down with standard combinations of box and file

description	type	W	h	d	lock	pattern no.	V1	V2
64" High, tower with wardrobe/cabinet (full	left hand	237/8"	63 5/16"	23 1/2"	Y	RT3FWSLH6424L	\$3,226.	\$3,557.
length door)(Left hand shown)	right hand	237/8"	635/16"	231/2"	Y	RT3FWSRH6424L	3,226.	3,557.



64" High, tower with two box and one file drawer and door and wardrobe (Left hand shown)

left hand	23 7/8"	63 5/16"	231/2"	Y	RT3FWSFLH6424FFL	3,238.	3,560.
right hand	237/8"	635/16"	231/2"	Y	RT3FWSFRH6424FFL	3,238.	3,560.

Order Code

Example:	RT3SLH5724FFL-VC 113
RT3	Series 2 Veneer Front
S	Single Door
LH	Left Hand Access
57	57" High
24	24" Wide
F	File Drawer
F	File Drawer
L	Locking
VC	Front Finish Medium
	Cherry
113	Case Finish Dark Grey

Specification Information

For non-locking towers, deduct \$60 from the list price for single and double door units or \$75 for units with wardrobe. Subtitute the "L" suffix with a "N" within the pattern number to designate a non-locking unit, example (RT3SLH6424BBFN)

"M" drawers consisting of a box drawer body with a file drawer head are available by substituting any two "B" or any one "F" character within the pattern number, example (RT3SLH6424MFN). Multiple "M" drawers may be specified providing they equal the total modules

A 6" drawer, behind a cupboard door is available by adding the numeral 1 to the end of the pattern number, example (RT3SLH6424BBFL1)

Note: 6" drawer behind doors are not available within the wardrobe portion of towers. Drawers behind doors can be specified with fronts painted in one of 6 accent colors. If an accent color is not selected the fronts will be painted black. Accent colors include, (MEY) Memo Yellow, (MRG) Marine Grey, (SFG) Seafoam Green, (REG) Robbins Egg Blue, (SSP) Sunset Pink and (KRD) Knoll

Note: Drawer behind doors list pricing is as follows: 1=\$250

Application Notes

Note: Within CAP, choose from five front accent colors for 6" drawer behind doors only. Drawer fronts are black unless specified otherwise.

Hanging rails and other accessories are not included and must be ordered separately. Hanging rails are included with 24" and 30" wide lateral drawers only. (See Tower Accessories for pricing and order entry information)

Half depth adjustable shelves and coat hooks may be ordered separately allowing the cupboard area of the 15", 24" and 30" wide towers to support binders as well as shorter coats. (See Tower Accessories for pricing and order entry information)

Note: Veneer front towers are comprised of a steel case with wood veneer fronts and top.

Single door towers: Include (2) locks. Double door towers: Include (2) locks. Wardrobe towers: Include (3) locks. 15" wide Side Access Bookcase and Display towers: Include (1) lock. 24" wide Side Access Bookcase and Display towers: Include (2) locks

Critical Dimensions

Dimensions under, w. d and h are actual to the nearest 1/16"

42", 50", 57" and 64" Tower Internal Dimensions

- Box and M drawer height: 45/16"
- Box and M drawer width: 121/16'
- Box and M drawer depth: 183/8"
- File drawer height: 9 1/4" File drawer width: 12 1/16"
- File drawer depth: 183/8"
- Wide drawer height: 9%16"
- Wide drawer width: 203/4"
- Wide drawer depth: 227/8"

Note: All towers are configured from the top down with standard combinations of box and file

4,856.

4,415.

Storage Towers Veneer Front 30" Wide Storage Towers

description	type	W	d	h	lock	pattern no.	V1	V2
50" High Double Door tower with one wide		297/8"	231/2"	485/16"	Y	RT3D5030WL	\$3,690.	\$4,060.

485/16"

drawer



24" and 30" wide double door cabinets may be ordered with a grommet option located in the back of the case by adding a "G" between the 4th and 5th character of the pattern number, example (RT3DG6424WL). Add \$100 for this option. Note, by adding a "G" option, the cabinet will also receive AV hinged doors.

50" High Double Door tower with two wide drawers



24" and 30" wide double door cabinets may be ordered with a grommet option located in the back of the case by adding a "G" between the 4th and 5th character of the pattern number, example (RT3DG6424WL). Add \$100 for this option. **Note**, by adding a "G" option, the cabinet will also receive AV hinged doors.

RT3D5030WWL

Order Code

Example:	RT3WSLH5730BBFL- VC 113
RT3	Series 2 Veneer Front
WS	Wardrobe and Single
	Door
LH	Left Hand Access
57	57" High
30	30" Wide
В	Box Drawer
В	Box Drawer
F	File Drawer
L	Locking
VC	Front Finish Medium
	Grey
113	Case Finish Dark Grey

Specification Information

For non-locking towers, deduct \$60 from the list price for single and double door units or \$75 list for units with wardrobe. Subtitute the "L" suffix with a "N" within the pattern number to designate a non-locking unit, example (RT3WSLH5030BBFN)

"M" drawers consisting of a box drawer body with a file drawer head are available by substituting any two "B" or any one "F" character within the pattern number, example (RT3WSLH5030MFN). Multiple "M" drawers may be specified providing they equal the total modules available.

297/8"

231/2"

A 6" drawer, behind a cupboard door is available by adding the numeral 1 to the end of the pattern number, example (RT3WSLH6430BBFL1)

Single door towers: Include (2) locks. Double door towers: Include (2) locks. Wardrobe towers: Include (3) locks. 15" wide Side Access Bookcase and Display towers: Include (1) lock. 24" wide Side Access Bookcase and Display towers: Include (2) locks

Note: 6" drawer behind doors are not available within the wardrobe portion of towers. Drawers behind doors can be specified with fronts painted in one of 6 accent colors. If an accent color is not selected the fronts will be painted black. Accent colors include, (MEY) Memo Yellow, (MRG) Marine Grey, (SFG) Seafoam Green, (REG) Robbins Egg Blue, (SSP) Sunset Pink and (KRD) Knoll Red.

Note: Drawers behind doors list prices are as follows: 1=\$250

Application Notes

Hanging rails and other accessories are not included and must be ordered separately. Hanging rails are included with 24" and 30" wide lateral drawers only. (See Tower Accessories for pricing and order entry information)

Half depth adjustable shelves and coat hooks may be ordered separately allowing the cupboard area of the 15", 24" and 30" wide towers to support binders as well as shorter coats. (See Tower Accessories for pricing and order entry information)

Note: Veneer front towers are comprised of a steel case with wood veneer fronts and top.

Critical Dimensions

Dimensions under, w, d and h are actual to the nearest 1/16

42", 50", 57" and 64" Tower Internal Dimensions

- Box and M drawer height: 4⁵/16"
- Box and M drawer width: 121/16'
- Box and M drawer depth: 183/8"
- File drawer height: 9¹/₄
- File drawer width: 121/16"
- File drawer depth: 183/8"
- Wide drawer height: 9%16"
- Wide drawer width: 20³/₄" Wide drawer depth: 22⁷/8"

Note: All towers are configured from the top down with standard

combinations of box and file

description	type	W	d	h	lock	pattern no.	V1	V2
50" High tower with two box and one file drawer	left hand	297/8"	231/2"	485/16"	Y	RT3WSLH5030BBFL	\$3,667.	\$4,034.
and door and wardrobe (left hand shown)	right hand	297/8"	231/2"	485/16"	Y	RT3WSRH5030BBFL	3,667.	4,034.



50" High tower with two file drawers and door and wardrobe (left hand shown)

left hand	297/8"	231/2"	485/16"	Y	RT3WSLH5030FFL	3,394.	3,732.
right hand	297/8"	231/2"	485/16"	Y	RT3WSRH5030FFL	3,394.	3,732.



Order Code

Example:	RT3WSLH5730BBFL- VC 113
RT3	Series 2 Veneer Front
WS	Wardrobe and Single Door
LH	Left Hand Access
57	57" High
30	30" Wide
В	Box Drawer
В	Box Drawer
F	File Drawer
L	Locking
VC	Front Finish Medium Grey
113	Case Finish Dark Grey

Specification Information

For non-locking towers, deduct \$60 from the list price for single and double door units or \$75 list for units with wardrobe. Subtitute the "L" suffix with a "N" within the pattern number to designate a non-locking unit, example (RT3WSLH5030BBFN)

"M" drawers consisting of a box drawer body with a file drawer head are available by substituting any two "B" or any one "F" character within the pattern number, example (RT3WSLH5030MFN). Multiple "M" drawers may be specified providing they equal the total modules available.

A 6" drawer, behind a cupboard door is available by adding the numeral 1 to the end of the pattern number, example (RT3WSLH6430BBFL1)

Single door towers: Include (2) locks. Double door towers: Include (2) locks. Wardrobe towers: Include (3) locks. 15" wide Side Access Bookcase and Display towers: Include (1) lock. 24" wide Side Access Bookcase and Display towers: Include (2) locks

Note: 6" drawer behind doors are not available within the wardrobe portion of towers. Drawers behind doors can be specified with fronts painted in one of 6 accent colors. If an accent color is not selected the fronts will be painted black. Accent colors include, (MEY) Memo Yellow, (MRG) Marine Grey, (SFG) Seafoam Green, (REG) Robbins Egg Blue, (SSP) Sunset Pink and (KRD) Knoll Red.

Note: Drawers behind doors list prices are as follows: 1=\$250

Application Notes

Hanging rails and other accessories are not included and must be ordered separately. Hanging rails are included with 24" and 30" wide lateral drawers only. (See Tower Accessories for pricing and order entry information)

Half depth adjustable shelves and coat hooks may be ordered separately allowing the cupboard area of the 15", 24" and 30" wide towers to support binders as well as shorter coats. (See Tower Accessories for pricing and order entry information)

Note: Veneer front towers are comprised of a steel case with wood veneer fronts and top.

Critical Dimensions

Dimensions under, w, d and h are actual to the nearest 1/16

42'', 50'', 57'' and 64'' Tower Internal Dimensions

- Box and M drawer height: 45/16"
- Box and M drawer width: 121/16' Box and M drawer depth: 183/8"
- File drawer height: 9¹/₄
- File drawer width: 121/16"
- File drawer depth: 183/8"
- Wide drawer height: 9%16" Wide drawer width: 203/4"
- Wide drawer depth: 22⁷/8"

Note: All towers are configured from the top down with standard combinations of box and file

description	type	W	d	h	lock	pattern no.	V1	V2
50" High tower with three file drawers and door	left hand	297/8"	231/2"	485/16"	Y	RT3WSLH5030FFFL	\$3,734.	\$4,107.
and wardrobe (left hand shown)	right hand	297/8"	231/2"	485/16"	Y	RT3WSRH5030FFFL	3,734.	4,107.



50" High tower with one box and two file drawers left hand 297/8" 231/2" 485/16" RT3WSLH5030BFFL 3,704. 4,073. and door and wardrobe (left hand shown) 4,073. right hand 297/8" 231/2" 485/16" RT3WSRH5030BFFL 3,704.



Order Code

Example:	RT3WSLH5730BBFL- VC 113
RT3	Series 2 Veneer Front
WS	Wardrobe and Single
	Door
LH	Left Hand Access
57	57" High
30	30" Wide
В	Box Drawer
В	Box Drawer
F	File Drawer
L	Locking
VC	Front Finish Medium
	Grey
113	Case Finish Dark Grey

Specification Information

For non-locking towers, deduct \$60 from the list price for single and double door units or \$75 list for units with wardrobe. Subtitute the "L" suffix with a "N"within the pattern number to designate a non-locking unit, example (RT3WSLH5030BBFN)

"M" drawers consisting of a box drawer body with a file drawer head are available by substituting any two "B" or any one "F" character within the pattern number, example (RT3WSLH5030MFN). Multiple "M" drawers may be specified providing they equal the total modules available.

A 6" drawer, behind a cupboard door is available by adding the numeral 1 to the end of the pattern number, example (RT3WSLH6430BBFL1)

Single door towers: Include (2) locks. Double door towers: Include (2) locks. Wardrobe towers: Include (3) locks. 15" wide Side Access Bookcase and Display towers: Include (1) lock. 24" wide Side Access Bookcase and Display towers: Include (2) locks

Note: 6" drawer behind doors are not available within the wardrobe portion of towers. Drawers behind doors can be specified with fronts painted in one of 6 accent colors. If an accent color is not selected the fronts will be painted black. Accent colors include, (MEY) Memo Yellow, (MRG) Marine Grey, (SFG) Seafoam Green, (REG) Robbins Egg Blue, (SSP) Sunset Pink and (KRD) Knoll Red.

Note: Drawers behind doors list prices are as follows: 1=\$250

Application Notes

Hanging rails and other accessories are not included and must be ordered separately. Hanging rails are included with 24" and 30" wide lateral drawers only. (See Tower Accessories for pricing and order entry information)

Half depth adjustable shelves and coat hooks may be ordered separately allowing the cupboard area of the 15", 24" and 30" wide towers to support binders as well as shorter coats. (See Tower Accessories for pricing and order entry information)

Note: Veneer front towers are comprised of a steel case with wood veneer fronts and top.

Critical Dimensions

Dimensions under, **w**, **d** and **h** are actual to the nearest 1/16"

42'', 50'', 57'' and 64'' Tower Internal Dimensions

- Box and M drawer height: 45/16"
- Box and M drawer width: 12¹/₁₆"
 Box and M drawer depth: 18³/₈"
- Box and M drawer depth: 10 /8
- File drawer height: 91/4"
- File drawer width: 12¹/16"
 File drawer depth: 18³/8"
- Wide drawer height: 9%16"
- Wide drawer width: 20³/₄"
- Wide drawer depth: 22⁷/8"

Note: All towers are configured from the top down with standard combinations of box and file drawers.

description	type	W	d	h	lock	pattern no.	V1	V2
50" High tower with two box and two file drawers	left hand	297/8"	231/2"	485/16"	Y	RT3WSLH5030BBFFL	\$4,064.	\$4,471.
and door and wardrobe (left hand shown)	right hand	297/8"	231/2"	485/16"	Y	RT3WSRH5030BBFFL	4,064.	4,471.



57" High tower with two box and two file drawers and door and wardrobe (left hand shown)

left hand	297/8"	$23^{1}/2''$	563/16"	Y	RT3WSLH5730BBFFL	4,170.	4,587.
right hand	297/8"	231/2"	563/16"	Y	RT3WSRH5730BBFFL	4.170.	4.587



Order Code

Example:	RT3WSLH5730BBFL- VC 113
RT3	Series 2 Veneer Front
WS	Wardrobe and Single
	Door
LH	Left Hand Access
57	57" High
30	30" Wide
В	Box Drawer
В	Box Drawer
F	File Drawer
L	Locking
VC	Front Finish Medium
	Grey
113	Case Finish Dark Grey

Specification Information

For non-locking towers, deduct \$60 from the list price for single and double door units or \$75 list for units with wardrobe. Subtitute the "L" suffix with a "N" within the pattern number to designate a non-locking unit, example (RT3WSLH5030BBFN)

"M" drawers consisting of a box drawer body with a file drawer head are available by substituting any two "B" or any one "F" character within the pattern number, example (RT3WSLH5030MFN). Multiple "M" drawers may be specified providing they equal the total modules available.

A 6" drawer, behind a cupboard door is available by adding the numeral 1 to the end of the pattern number, example (RT3WSLH6430BBFL1)

Single door towers: Include (2) locks. Double door towers: Include (2) locks. Wardrobe towers: Include (3) locks. 15" wide Side Access Bookcase and Display towers: Include (1) lock. 24" wide Side Access Bookcase and Display towers: Include (2) locks

Note: 6" drawer behind doors are not available within the wardrobe portion of towers. Drawers behind doors can be specified with fronts painted in one of 6 accent colors. If an accent color is not selected the fronts will be painted black. Accent colors include, (MEY) Memo Yellow, (MRG) Marine Grey, (SFG) Seafoam Green, (REG) Robbins Egg Blue, (SSP) Sunset Pink and (KRD) Knoll Red.

Note: Drawers behind doors list prices are as follows: 1=\$250

Application Notes

Hanging rails and other accessories are not included and must be ordered separately. Hanging rails are included with 24" and 30" wide lateral drawers only. (See Tower Accessories for pricing and order entry information)

Half depth adjustable shelves and coat hooks may be ordered separately allowing the cupboard area of the 15", 24" and 30" wide towers to support binders as well as shorter coats. (See Tower Accessories for pricing and order entry information)

Note: Veneer front towers are comprised of a steel case with wood veneer fronts and top.

Critical Dimensions

Dimensions under, w, d and h are actual to the nearest 1/16

42", 50", 57" and 64" Tower Internal Dimensions

- Box and M drawer height: 45/16" Box and M drawer width: 121/16'
- Box and M drawer depth: 183/8"
- File drawer height: 9¹/₄
- File drawer width: 121/16"
- File drawer depth: 183/8"
- Wide drawer height: 9%16" Wide drawer width: 203/4"
- Wide drawer depth: 22⁷/8"

Note: All towers are configured from the top down with standard combinations of box and file

description	type	W	d	h	lock	pattern no.	V1	V2
57" High tower with two box and one file drawer	left hand	297/8"	231/2"	563/16"	Y	RT3WSLH5730BBFL	\$3,840.	\$4,223.
and door and wardrobe (left hand shown)	right hand	297/8"	231/2"	563/16"	Y	RT3WSRH5730BBFL	3,840.	4,223.



57" High tower with one box and two file drawers left hand 297/8" 231/2" 563/16" RT3WSLH5730BFFL 3,853. 4,239. and door and wardrobe (left hand shown) 4,239. right hand 297/8" 231/2" 563/16" RT3WSRH5730BFFL 3.853.



Order Code

Example:	RT3WSLH5730BBFL- VC 113
RT3	Series 2 Veneer Front
WS	Wardrobe and Single Door
LH	Left Hand Access
57	57" High
30	30" Wide
В	Box Drawer
В	Box Drawer
F	File Drawer
L	Locking
VC	Front Finish Medium Grey
113	Case Finish Dark Grey

Specification Information

For non-locking towers, deduct \$60 from the list price for single and double door units or \$75 list for units with wardrobe. Subtitute the "L" suffix with a "N"within the pattern number to designate a non-locking unit, example (RT3WSLH5030BBFN)

"M" drawers consisting of a box drawer body with a file drawer head are available by substituting any two "B" or any one "F" character within the pattern number, example (RT3WSLH5030MFN). Multiple "M" drawers may be specified providing they equal the total modules available.

A 6" drawer, behind a cupboard door is available by adding the numeral 1 to the end of the pattern number, example (RT3WSLH6430BBFL1)

Single door towers: Include (2) locks. Double door towers: Include (2) locks. Wardrobe towers: Include (3) locks. 15" wide Side Access Bookcase and Display towers: Include (1) lock. 24" wide Side Access Bookcase and Display towers: Include (2) locks

Note: 6" drawer behind doors are not available within the wardrobe portion of towers. Drawers behind doors can be specified with fronts painted in one of 6 accent colors. If an accent color is not selected the fronts will be painted black. Accent colors include, (MEY) Memo Yellow, (MRG) Marine Grey, (SFG) Seafoam Green, (REG) Robbins Egg Blue, (SSP) Sunset Pink and (KRD) Knoll Red.

Note: Drawers behind doors list prices are as follows: 1=\$250

Application Notes

Hanging rails and other accessories are not included and must be ordered separately. Hanging rails are included with 24" and 30" wide lateral drawers only. (See Tower Accessories for pricing and order entry information)

Half depth adjustable shelves and coat hooks may be ordered separately allowing the cupboard area of the 15", 24" and 30" wide towers to support binders as well as shorter coats. (See Tower Accessories for pricing and order entry information)

Note: Veneer front towers are comprised of a steel case with wood veneer fronts and top.

Critical Dimensions

Dimensions under, **w**, **d** and **h** are actual to the nearest 1/16"

42'', 50'', 57'' and 64'' Tower Internal Dimensions

- Box and M drawer height: 45/16"
- Box and M drawer width: 12¹/₁₆"
 Box and M drawer depth: 18³/₈"
- File drawer height: 9¹/₄"
- File drawer width: 12 1/16"
- File drawer depth: 18³/8"
- Wide drawer height: 9%16"
- Wide drawer width: 20³/₄"
- Wide drawer depth: 22⁷/8"

Note: All towers are configured from the top down with standard combinations of box and file drawers.

description	type	W	d	h	lock	pattern no.	V1	V2
57" High tower with three file drawers and door	left hand	297/8"	231/2"	56³/16"	Y	RT3WSLH5730FFFL	\$3,840.	\$4,224.
and wardrobe (left hand shown)	right hand	297/8"	231/2"	563/16"	Y	RT3WSRH5730FFFL	3,840.	4,224.



57" High tower with two file drawers and door and wardrobe (left hand shown)

left hand	297/8"	$23^{1}/2''$	563/16"	Y	RT3WSLH5730FFL	3,569.	3,927.
right hand	297/8"	231/2"	563/16"	Y	RT3WSRH5730FFL	3,569.	3,927.



Order Code

Example:	RT3WSLH5730BBFL- VC 113
RT3	Series 2 Veneer Front
WS	Wardrobe and Single
	Door
LH	Left Hand Access
57	57" High
30	30" Wide
В	Box Drawer
В	Box Drawer
F	File Drawer
L	Locking
VC	Front Finish Medium
	Grey
113	Case Finish Dark Grey

Specification Information

For non-locking towers, deduct \$60 from the list price for single and double door units or \$75 list for units with wardrobe. Subtitute the "L" suffix with a "N"within the pattern number to designate a non-locking unit, example (RT3WSLH5030BBFN)

"M" drawers consisting of a box drawer body with a file drawer head are available by substituting any two "B" or any one "F" character within the pattern number, example (RT3WSLH5030MFN). Multiple "M" drawers may be specified providing they equal the total modules available.

A 6" drawer, behind a cupboard door is available by adding the numeral 1 to the end of the pattern number, example (RT3WSLH6430BBFL1)

Single door towers: Include (2) locks. Double door towers: Include (2) locks. Wardrobe towers: Include (3) locks. 15" wide Side Access Bookcase and Display towers: Include (1) lock. 24" wide Side Access Bookcase and Display towers: Include (2) locks

Note: 6" drawer behind doors are not available within the wardrobe portion of towers. Drawers behind doors can be specified with fronts painted in one of 6 accent colors. If an accent color is not selected the fronts will be painted black. Accent colors include, (MEY) Memo Yellow, (MRG) Marine Grey, (SFG) Seafoam Green, (REG) Robbins Egg Blue, (SSP) Sunset Pink and (KRD) Knoll Red.

Note: Drawers behind doors list prices are as follows: 1=\$250

Application Notes

Hanging rails and other accessories are not included and must be ordered separately. Hanging rails are included with 24" and 30" wide lateral drawers only. (See Tower Accessories for pricing and order entry information)

Half depth adjustable shelves and coat hooks may be ordered separately allowing the cupboard area of the 15", 24" and 30" wide towers to support binders as well as shorter coats. (See Tower Accessories for pricing and order entry information)

Note: Veneer front towers are comprised of a steel case with wood veneer fronts and top.

Critical Dimensions

Dimensions under, **w**, **d** and **h** are actual to the nearest \(^1/16''\)

42", 50", 57" and 64" Tower Internal Dimensions

- Box and M drawer height: 45/16"
- Box and M drawer width: 12¹/16"
 Box and M drawer depth: 18³/8"
- Box and M drawer depth: 10 /8
- File drawer height: 91/4"
- File drawer width: 12 1/16"
- File drawer depth: 18³/8"
- Wide drawer height: 9%16"
 Wide drawer width: 203/4"
- Wide drawer depth: 227/8"

Note: All towers are configured from the top down with standard combinations of box and file

drawers.

description	type	W	d	h	lock	pattern no.	V1	V2
57" High Double Door tower with one wide		297/8"	231/2"	563/16"	Y	RT3D5730WL	\$3,786.	\$4,166.

drawer



24" and 30" wide double door cabinets may be ordered with a grommet option located in the back of the case by adding a "G" between the 4th and 5th character of the pattern number, example (RT3DG6424WL). Add \$100 for this option. Note, by adding a "G" option, the cabinet will also receive AV hinged doors.

57" High Double Door tower with two wide



563/16"

231/2"

RT3D5730WWL

4,607.

5,068.



24" and 30" wide double door cabinets may be ordered with a grommet option located in the back of the case by adding a "G" between the 4th and 5th character of the pattern number, example (RT3DG6424WL). Add \$100 for this option. Note, by adding a "G" option, the cabinet will also receive AV hinged doors.

Order Code

Example:	RT3WSLH5730BBFL- VC 113
RT3	Series 2 Veneer Front
WS	Wardrobe and Single
	Door
LH	Left Hand Access
57	57" High
30	30" Wide
В	Box Drawer
В	Box Drawer
F	File Drawer
L	Locking
VC	Front Finish Medium
	Grey
113	Case Finish Dark Grey

Specification Information

For non-locking towers, deduct \$60 from the list price for single and double door units or \$75 list for units with wardrobe. Subtitute the "L" suffix with a "N" within the pattern number to designate a non-locking unit, example (RT3WSLH5030BBFN)

"M" drawers consisting of a box drawer body with a file drawer head are available by substituting any two "B" or any one "F" character within the pattern number, example (RT3WSLH5030MFN). Multiple "M" drawers may be specified providing they equal the total modules available.

A 6" drawer, behind a cupboard door is available by adding the numeral 1 to the end of the pattern number, example (RT3WSLH6430BBFL1)

Single door towers: Include (2) locks. Double door towers: Include (2) locks. Wardrobe towers: Include (3) locks. 15" wide Side Access Bookcase and Display towers: Include (1) lock. 24" wide Side Access Bookcase and Display towers: Include (2) locks

Note: 6" drawer behind doors are not available within the wardrobe portion of towers. Drawers behind doors can be specified with fronts painted in one of 6 accent colors. If an accent color is not selected the fronts will be painted black. Accent colors include, (MEY) Memo Yellow, (MRG) Marine Grey, (SFG) Seafoam Green, (REG) Robbins Egg Blue, (SSP) Sunset Pink and (KRD) Knoll Red.

Note: Drawers behind doors list prices are as follows: 1=\$250

Application Notes

Hanging rails and other accessories are not included and must be ordered separately. Hanging rails are included with 24" and 30" wide lateral drawers only. (See Tower Accessories for pricing and order entry information)

Half depth adjustable shelves and coat hooks may be ordered separately allowing the cupboard area of the 15", 24" and 30" wide towers to support binders as well as shorter coats. (See Tower Accessories for pricing and order entry information)

Note: Veneer front towers are comprised of a steel case with wood veneer fronts and top.

Critical Dimensions

Dimensions under, w, d and h are actual to the nearest 1/16

42", 50", 57" and 64" Tower Internal Dimensions

- Box and M drawer height: 4⁵/16"
- Box and M drawer width: 121/16'
- Box and M drawer depth: 183/8"
- File drawer height: 9¹/₄
- File drawer width: 121/16"
- File drawer depth: 183/8"
- Wide drawer height: 9%16"
- Wide drawer width: 203/4" Wide drawer depth: 22⁷/8"

Note: All towers are configured from the top down with standard combinations of box and file

description	type	W	d	h	lock	pattern no.	V1	V2
64" High Double Door tower with one wide		297/8"	231/2"	63 5/16"	Y	RT3D6430WL	\$3,868.	\$4,252.

64" High Double Door tower with one widdrawer



24" and 30" wide double door cabinets may be ordered with a grommet option located in the back of the case by adding a "G" between the 4th and 5th character of the pattern number, example (RT3DG6424WL). Add \$100 for this option. Note, by adding a "G" option, the cabinet will also receive AV hinged doors.

64" High Double Door tower with two wide drawers



 $23^{1}/2''$

63 5/16"

Y

RT3D6430WWL

4,640.

5,104.



24" and 30" wide double door cabinets may be ordered with a grommet option located in the back of the case by adding a "G" between the 4th and 5th character of the pattern number, example (RT3DG6424WL). Add \$100 for this option. Note, by adding a "G" option, the cabinet will also receive AV hinged doors.

Order Code

Example:	RT3WSLH5730BBFL- VC 113
RT3	Series 2 Veneer Front
WS	Wardrobe and Single
	Door
LH	Left Hand Access
57	57" High
30	30" Wide
В	Box Drawer
В	Box Drawer
F	File Drawer
L	Locking
VC	Front Finish Medium
	Grey
113	Case Finish Dark Grey

Specification Information

For non-locking towers, deduct \$60 from the list price for single and double door units or \$75 list for units with wardrobe. Subtitute the "L" suffix with a "N"within the pattern number to designate a non-locking unit, example (RT3WSLH5030BBFN)

"M" drawers consisting of a box drawer body with a file drawer head are available by substituting any two "B" or any one "F" character within the pattern number, example (RT3WSLH5030MFN). Multiple "M" drawers may be specified providing they equal the total modules available.

A 6" drawer, behind a cupboard door is available by adding the numeral 1 to the end of the pattern number, example (RT3WSLH6430BBFL1)

Single door towers: Include (2) locks. Double door towers: Include (2) locks. Wardrobe towers: Include (3) locks. 15" wide Side Access Bookcase and Display towers: Include (1) lock. 24" wide Side Access Bookcase and Display towers: Include (2) locks

Note: 6" drawer behind doors are not available within the wardrobe portion of towers. Drawers behind doors can be specified with fronts painted in one of 6 accent colors. If an accent color is not selected the fronts will be painted black. Accent colors include, (MEY) Memo Yellow, (MRG) Marine Grey, (SFG) Seafoam Green, (REG) Robbins Egg Blue, (SSP) Sunset Pink and (KRD) Knoll Red.

Note: Drawers behind doors list prices are as follows: 1=\$250

Application Notes

Hanging rails and other accessories are not included and must be ordered separately. Hanging rails are included with 24" and 30" wide lateral drawers only. (See Tower Accessories for pricing and order entry information)

Half depth adjustable shelves and coat hooks may be ordered separately allowing the cupboard area of the 15", 24" and 30" wide towers to support binders as well as shorter coats. (See Tower Accessories for pricing and order entry information)

Note: Veneer front towers are comprised of a steel case with wood veneer fronts and top.

Critical Dimensions

Dimensions under, **w**, **d** and **h** are actual to the nearest 1/16"

42'', 50'', 57'' and 64'' Tower Internal Dimensions

- Box and M drawer height: 4⁵/16"
- Box and M drawer width: 12¹/16"
- Box and M drawer depth: 183/8"
- File drawer height: 9¹/₄"
- File drawer width: 12 1/16"
- File drawer depth: 18³/8"
- Wide drawer height: 9%16"
- Wide drawer width: 20³/₄"
- Wide drawer depth: 22 1/8"

Note: All towers are configured from the top down with standard combinations of box and file drawers.

description	type	W	d	h	lock	pattern no.	V1	V2
64" High tower with two box and one file drawer	left hand	297/8"	231/2"	63 5/16"	Y	RT3WSLH6430BBFL	\$3,910.	\$4,301.
and door and wardrobe (left hand shown)	right hand	297/8"	231/2"	63 5/16"	Y	RT3WSRH6430BBFL	3,910.	4,301.



64" High tower with two file drawers and door and wardrobe (left hand shown)

left hand	297/8"	231/2"	63 5/16"	Y	RT3WSLH6430FFL	3,645.	4,010.
right hand	297/8"	231/2"	63 5/16"	Y	RT3WSRH6430FFL	3,645.	4,010.



Order Code

Example:	RT3WSLH5730BBFL- VC 113
RT3	Series 2 Veneer Front
WS	Wardrobe and Single
	Door
LH	Left Hand Access
57	57" High
30	30" Wide
В	Box Drawer
В	Box Drawer
F	File Drawer
L	Locking
VC	Front Finish Medium
	Grey
113	Case Finish Dark Grey

Specification Information

For non-locking towers, deduct \$60 from the list price for single and double door units or \$75 list for units with wardrobe. Subtitute the "L" suffix with a "N" within the pattern number to designate a non-locking unit, example (RT3WSLH5030BBFN)

"M" drawers consisting of a box drawer body with a file drawer head are available by substituting any two "B" or any one "F" character within the pattern number, example (RT3WSLH5030MFN). Multiple "M" drawers may be specified providing they equal the total modules available.

A 6" drawer, behind a cupboard door is available by adding the numeral 1 to the end of the pattern number, example (RT3WSLH6430BBFL1)

Single door towers: Include (2) locks. Double door towers: Include (2) locks. Wardrobe towers: Include (3) locks. 15" wide Side Access Bookcase and Display towers: Include (1) lock. 24" wide Side Access Bookcase and Display towers: Include (2) locks

Note: 6" drawer behind doors are not available within the wardrobe portion of towers. Drawers behind doors can be specified with fronts painted in one of 6 accent colors. If an accent color is not selected the fronts will be painted black. Accent colors include, (MEY) Memo Yellow, (MRG) Marine Grey, (SFG) Seafoam Green, (REG) Robbins Egg Blue, (SSP) Sunset Pink and (KRD) Knoll Red.

Note: Drawers behind doors list prices are as follows: 1=\$250

Application Notes

Hanging rails and other accessories are not included and must be ordered separately. Hanging rails are included with 24" and 30" wide lateral drawers only. (See Tower Accessories for pricing and order entry information)

Half depth adjustable shelves and coat hooks may be ordered separately allowing the cupboard area of the 15", 24" and 30" wide towers to support binders as well as shorter coats. (See Tower Accessories for pricing and order entry information)

Note: Veneer front towers are comprised of a steel case with wood veneer fronts and top.

Critical Dimensions

Dimensions under, w, d and h are actual to the nearest 1/16

42", 50", 57" and 64" Tower Internal Dimensions

- Box and M drawer height: 45/16" Box and M drawer width: 121/16'
- Box and M drawer depth: 183/8"
- File drawer height: 9¹/₄"
- File drawer width: 121/16"
- File drawer depth: 183/8"
- Wide drawer height: 9%16" Wide drawer width: 203/4"
- Wide drawer depth: 22⁷/8"

Note: All towers are configured from the top down with standard combinations of box and file

description	type	W	d	h	lock	pattern no.	V1	V2
64" High tower with three file drawers and door	left hand	297/8"	231/2"	63 5/16"	Y	RT3WSLH6430FFFL	\$3,945.	\$4,341.
and wardrobe (left hand shown)	right hand	297/8"	231/2"	63 5/16"	Y	RT3WSRH6430FFFL	3,945.	4,341.



64" High tower with one box and two file drawers and door and wardrobe (left hand shown)

left hand	297/8"	$23^{1}/2''$	635/16"	Y	RT3WSLH6430BFFL	3,963.	4,360.
right hand	297/8"	$23^{1}/2''$	635/16"	Y	RT3WSRH6430BFFL	3,963.	4,360.



Order Code

Example:	RT3WSLH5730BBFL- VC 113
RT3	Series 2 Veneer Front
WS	Wardrobe and Single
	Door
LH	Left Hand Access
57	57" High
30	30" Wide
В	Box Drawer
В	Box Drawer
F	File Drawer
L	Locking
VC	Front Finish Medium
	Grey
113	Case Finish Dark Grey

Specification Information

For non-locking towers, deduct \$60 from the list price for single and double door units or \$75 list for units with wardrobe. Subtitute the "L" suffix with a "N"within the pattern number to designate a non-locking unit, example (RT3WSLH5030BBFN)

"M" drawers consisting of a box drawer body with a file drawer head are available by substituting any two "B" or any one "F" character within the pattern number, example (RT3WSLH5030MFN). Multiple "M" drawers may be specified providing they equal the total modules available.

A 6" drawer, behind a cupboard door is available by adding the numeral 1 to the end of the pattern number, example (RT3WSLH6430BBFL1)

Single door towers: Include (2) locks. Double door towers: Include (2) locks. Wardrobe towers: Include (3) locks. 15" wide Side Access Bookcase and Display towers: Include (1) lock. 24" wide Side Access Bookcase and Display towers: Include (2) locks

Note: 6" drawer behind doors are not available within the wardrobe portion of towers. Drawers behind doors can be specified with fronts painted in one of 6 accent colors. If an accent color is not selected the fronts will be painted black. Accent colors include, (MEY) Memo Yellow, (MRG) Marine Grey, (SFG) Seafoam Green, (REG) Robbins Egg Blue, (SSP) Sunset Pink and (KRD) Knoll Red.

Note: Drawers behind doors list prices are as follows: 1=\$250

Application Notes

Hanging rails and other accessories are not included and must be ordered separately. Hanging rails are included with 24" and 30" wide lateral drawers only. (See Tower Accessories for pricing and order entry information)

Half depth adjustable shelves and coat hooks may be ordered separately allowing the cupboard area of the 15", 24" and 30" wide towers to support binders as well as shorter coats. (See Tower Accessories for pricing and order entry information)

Note: Veneer front towers are comprised of a steel case with wood veneer fronts and top.

Critical Dimensions

Dimensions under, **w**, **d** and **h** are actual to the nearest 1/16"

42", 50", 57" and 64" Tower Internal Dimensions

- Box and M drawer height: 45/16"
- Box and M drawer width: 121/16'
- Box and M drawer depth: 183/8"
- File drawer height: 91/4"
- File drawer width: 12 1/16"
- File drawer depth: 18³/8"
- Wide drawer height: 9%16"
 Wide drawer width: 203/4"
- Wide drawer depth: 22 1/8"

Note: All towers are configured from the top down with standard combinations of box and file

description	type	W	d	h	lock	pattern no.	V1	V2
64" High tower with two box and two file drawers	left hand	297/8"	231/2"	63 5/16"	Y	RT3WSLH6430BBFFL	\$4,277.	\$4,705.
and door and wardrobe (left hand shown)	right hand	297/8"	231/2"	635/16"	Y	RT3WSRH6430BBFFL	4,277.	4,705.



64" High tower with four file drawers and door and wardrobe (left hand shown)

left hand	297/8"	231/2"	635/16"	Y	RT3WSLH6430FFFFL	4,331.	4,764.
right hand	297/8"	231/2"	635/16"	Y	RT3WSRH6430FFFFL	4,331.	4,764.



Order Code

Example:	RT3WSLH5730BBFL- VC 113
RT3	Series 2 Veneer Front
WS	Wardrobe and Single
	Door
LH	Left Hand Access
57	57" High
30	30" Wide
В	Box Drawer
В	Box Drawer
F	File Drawer
L	Locking
VC	Front Finish Medium
	Grey
113	Case Finish Dark Grey

Specification Information

For non-locking towers, deduct \$60 from the list price for single and double door units or \$75 list for units with wardrobe. Subtitute the "L" suffix with a "N" within the pattern number to designate a non-locking unit, example (RT3WSLH5030BBFN)

"M" drawers consisting of a box drawer body with a file drawer head are available by substituting any two "B" or any one "F" character within the pattern number, example (RT3WSLH5030MFN). Multiple "M" drawers may be specified providing they equal the total modules available.

A 6" drawer, behind a cupboard door is available by adding the numeral 1 to the end of the pattern number, example (RT3WSLH6430BBFL1)

Single door towers: Include (2) locks. Double door towers: Include (2) locks. Wardrobe towers: Include (3) locks. 15" wide Side Access Bookcase and Display towers: Include (1) lock. 24" wide Side Access Bookcase and Display towers: Include (2) locks

Note: 6" drawer behind doors are not available within the wardrobe portion of towers. Drawers behind doors can be specified with fronts painted in one of 6 accent colors. If an accent color is not selected the fronts will be painted black. Accent colors include, (MEY) Memo Yellow, (MRG) Marine Grey, (SFG) Seafoam Green, (REG) Robbins Egg Blue, (SSP) Sunset Pink and (KRD) Knoll Red.

Note: Drawers behind doors list prices are as follows: 1=\$250

Application Notes

Hanging rails and other accessories are not included and must be ordered separately. Hanging rails are included with 24" and 30" wide lateral drawers only. (See Tower Accessories for pricing and order entry information)

Half depth adjustable shelves and coat hooks may be ordered separately allowing the cupboard area of the 15", 24" and 30" wide towers to support binders as well as shorter coats. (See Tower Accessories for pricing and order entry information)

Note: Veneer front towers are comprised of a steel case with wood veneer fronts and top.

Critical Dimensions

Dimensions under, w, d and h are actual to the nearest 1/16

42", 50", 57" and 64" Tower Internal Dimensions

- Box and M drawer height: 45/16" Box and M drawer width: 121/16'
- Box and M drawer depth: 183/8"
- File drawer height: 91/4"
- File drawer width: 121/16"
- File drawer depth: 183/8"
- Wide drawer height: 9%16" Wide drawer width: 203/4"
- Wide drawer depth: 22⁷/8"

Note: All towers are configured from the top down with standard combinations of box and file

Pedestals Morrison Front Floorstanding Pedestals

description	W	d	h	lock	pattern no.	P1	P2	P3
Floorstanding Pedestal with two box and one file	147/8"	171/4"	26 7/8"	Y	MS2PFL18A	\$850.	\$893.	\$937.
drawer with lock	147/8"	231/4"	267/8"	Y	MS2PFL24A	850.	891.	936.
	147/8"	291/4"	267/8"	Y	MS2PFL30A	1,061.	1,115.	1,171.



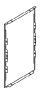
Floorstanding Pedestal with two file drawers with

147/8"	171/4"	267/8"	Y	MS2PFL18B	755.	793.	830.
14 7/8"	23 1/4"	267/8"	Y	MS2PFL24B	755.	793.	830.
147/8"	291/4"	267/8"	Y	MS2PFL30B	957.	1.007.	1.057.



Series 2 Floorstanding Pedestal Case Back

14 7/8" N/A	267/8"	N/A	DS2XPB	81.	91.	94.
-------------	--------	-----	--------	-----	-----	-----



MS2PFL24A- NJ
Series 2 Morrison Front
Pedestal Floorstanding
Locking
Depth
Box/Box/File
Med Grey paint finish

Order Code

Specification Information

Deduct \$20 from the list price for non-locking units. Substitute the "L" with a "N" within the pattern number to designate a non-locking unit, example (MS2PFN18A).

24" deep floorstanding pedestals do not include a back panel. Back panels must be ordered separately. 18" and 30" floorstanding pedestals have a back standard.

Application Notes

Hanging rails and other accessories are not included and must be ordered separately. (See pedestal accessories page (102), for pricing and ordering information)

Critical Dimensions

Dimensions under, w, d and h are actual to the nearest 1/16"

24" Deep Floorstanding Pedestal Internal Drawer Dimensions

- Box drawer height: 45/16"
- Box drawer width: 12 1/16"
 Box drawer depth: 18 3/8"
- File drawer height: 91/4" • File drawer width: 12 1/16"
- File drawer depth: 183/8"

Pedestals Morrison Front *Mobile Pedestals*

description	W	d	h	lock	pattern no.	P1	P2	Р3
Mobile Pedestal with two box and one file drawer	147/8"	163/4"	263/8"	Y	MS2PML18A	\$1,428.	\$1,499.	\$1,572.
	14 7/8"	223/4"	263/8"	Y	MS2PML24A	1,311.	1,377.	1,444.



Mobile Pedestal with one box and one file drawer	147/8"	163/4"	205/8"	Y	MS2PML18F	998.	1,046.	1,095.
^	1.47/-//	993/.//	20.5/2"	V	MCODMI 04E	1.076	1.105	1.170



Mobile Pedestal with two file drawers	147/8"	163/4"	263/8"	Y	MS2PML18B	1,222.	1,284.	1,346.
	14.7/s"	223/4"	263/8"	Y	MS2PMI 24B	1 244	1.307	1.371



Order Co	de	Specification Information	Application Notes	Critical Dimensions
Example:	MS2PML24A- NJ	Add \$50 list for Mobile Handle.	Hanging rails and other accessories	Dimensions under, w , d and h are
MT2	Series 2 Morrison Front	Add a "P" between the "L" lock	are not included and must be	actual to the nearest 1/16"
PM	Pedestal Mobile	code and the case size to designate the handle option, <i>example</i>	ordered separately. (See pedestal accessories page (103), for pricing	24" Deep Mobile Pedestal Internal
L	Locking	(MS2PMLP24A)	and ordering information)	Drawer Dimensions
24	Depth	Deduct \$35 list for units without a		• Box height: 45/16"
Α	Box/Box/File	top. Add an "O" in place of the "M"		 Box width: 12 ½6" Box depth: 18 ½6"
NJ	Med Grey paint finish	in the pattern number to designate		• File height: 91/4"
		the no-top option, example (MS2P O L18A)		• File width: 121/16"
		(MOZI OLION)		• File depth: 183/8"

Pedestals Morrison Front Double Wide Pedestals

description	W	d	h	lock	pattern no.	P1	P2	Р3
Doublewide Pedestal with two file drawers	30"	183/4"	267/8"	Y	MS2DW30L	\$1,136.	\$1,196.	\$1,253.
_	36"	183/4"	267/8"	Y	MS2DW36L	1,439.	1.515.	1.590.



Or	aer	Code	

Example: MS2DW30L-NJ MS2 Series 2 Morrison Front DW Doublewide Pedestal 30 30" wide L Locking NJ Med Grey paint finish

Specification Information

Deduct \$20 from the list price for non-locking units. Substitute the "L" suffix with a "N" within the pattern number to designate a non-locking unit, *example* (MS2DW36N).

Application Notes

Doublewide pedestals are not intended for freestanding use and must be secured beneath a supported worksurface. (See Calibre lateral files price list for two drawer files that can be used for freestanding applications)

Critical Dimensions

Dimensions under, \mathbf{w} , \mathbf{d} and \mathbf{h} are actual to the nearest $^{1}\!/16''$

Doublewide Pedestal Internal Drawer Dimensions

- Lateral drawer height: 93/4"
- Lateral drawer width: $26\sqrt[3]{4}$ and $32\sqrt[3]{4}$
- \bullet Lateral drawer depth: $15^{3}/4''$

Overhead Storage Steel Front with Morrison Mounting Brackets

Panel Mount Overhead Storage

description	W	d	h	lock	pattern no.	P1	P2	P3
Panel mount overhead cabinet with lock	297/8"	141/8"	15"	Y	MS2PM30L	\$473.	\$497.	\$522.
	357/8"	141/8"	15"	Y	MS2PM36L	518.	545.	573.
	41 7/8"	141/8"	15"	Y	MS2PM42L	565.	593.	623.
	477/8"	141/8"	15"	Y	MS2PM48L	615.	648.	680.
	53 7/8"	141/8"	15"	Y	MS2PM54L	732.	769.	808.
	597/8"	141/8"	15"	Y	MS2PM60L	732.	769.	808.
	657/8"	141/8"	15"	Y	MS2PM66L	838.	879.	922.
	71 7/8"	141/8"	15"	Y	MS2PM72L	838.	879.	922.

Order Code					
Example:	MSPM30L-NJ				
MS2	Series 2 Morrison Front				
PM	Panel Mount Overhead				
30	30" wide				
L	Locking				
NJ	Med Grey paint finish				

Deduct \$20 from the list price for non-locking units. Substitute the "L" suffix with a "N" within the pattern number to designate a non-locking unit, example (MS2PM30N). Units with two doors, deduct \$40 from the list.

Specification Information

24" through 48" wide units have a single door. 54" through 66" wide units have off-set double doors. 72" wide units have two doors. Units with two doors have two locks.

Application Notes

Touchdown kits are intended for use with steel door fronts only. (See S2 overhead accessories for Touch-down kits for overheads)

Add \$150 list for Touch Down mechanism. Touch Down requires adding an "E" to the pattern number as indicated MS2PM30EL. For units with two doors add \$300 to the list.

Critical Dimensions

Dimensions under, \boldsymbol{w} , \boldsymbol{d} and \boldsymbol{h} are actual to the nearest $^1\!/_{16}{''}$

Overhead Storage Steel Front with Morrison Mounting Brackets Up-Mount Overhead Storage

description	W	d	h	lock	pattern no.	P1	P2	Р3
Up-mount overhead cabinet with back and lock	297/8"	141/8"	15"	Y	MS2UM30L	\$726.	\$764.	\$799.
	35 1/8"	141/8"	15"	Y	MS2UM36L	751.	790.	827.
	41 7/8"	141/8"	15"	Y	MS2UM42L	774.	811.	849.
	477/8"	141/8"	15"	Y	MS2UM48L	785.	823.	866.
./	53 1/8"	141/8"	15"	Y	MS2UM54L	1,057.	1,109.	1,165.
	597/8"	141/8"	15"	Y	MS2UM60L	1,057.	1,109.	1,165.
V	65 1/8"	141/8"	15"	Y	MS2UM66L	1,103.	1,158.	1,217.
	71 7/8"	141/8"	15"	Y	MS2UM72L	1,103.	1,158.	1,217.
Series 2 Morrison Front Up-mount Overhead	123/16"	⁷ /8"	113/4"		MB1U18	164.	171.	181.
Bracket (Morrison)								



Order Code							
Example:	MS2UM30L-NJ						
MS2	Series 2 Morrison Front						
UM	Up-mount overhead						
30	30" wide						
L	Locking						
NJ	Med Grey paint finish						

Speci	fication	Information	ı

Deduct \$20 from the list price for non-locking units. Substitute the "L" suffix with a "N" within the pattern number to designate a non-locking unit, example (MS2UM30N). Units with two doors, deduct \$40 from the list.

24" through 48" wide units have a single door. 54" through 66" wide units have off-set double doors. 72" wide units have two doors. Units with two doors have two locks.

Up-mount brackets are required and must be ordered separately.

Application Notes

Touchdown kits are intended for use with steel door fronts only. (See S2 overhead accessories for Touch-down kits for overheads)

Add \$150 list for Touch Down mechanism. Touch Down requires adding an "E" to the pattern number as indicated MS2UM30EL. For units with two doors add \$300 to the list.

Critical Dimensions

Dimensions under, \boldsymbol{w} , \boldsymbol{d} and \boldsymbol{h} are actual to the nearest $^{1}/_{16}$ ".

d h P1 P2 Р3 description pattern no. 8" \$172. Overhead Book Shelf 23 7/8" 141/8" \$164. \$164. MS2BS24 MS2BS30 297/8" 141/8" 8" 170. 170. 180. 8" 35 1/8" 141/8" 178. 178. 186. MS2BS36 41 7/8" 141/8" 8" 178. 178. 186. MS2BS42 8" 477/8" 141/8" 184. 184. 192. **MS2BS48** 53 7/8" 141/8" 8" MS2BS54 217. 217. 229. 597/8" 141/8" 8" 229. MS2BS60 217. 217. 657/8" 141/8" 8" 224. 224. 235. MS2BS66 8" MS2BS72 $71^{7}\hspace{-3pt}/\hspace{-3pt}8''$ $14^{1}/8''$ 224. 224. 235.

Bookshelves with Morrison Mounting Brackets

Order Code	Specification Information	Application Notes	Critical Dimensions

Example:	MS2BS30-NJ
MS2	Series 2 Morrison Front
BS	Book Shelf
24	24" wide
NJ	Med Grey paint finish

Dimensions under, \mathbf{w} , \mathbf{d} and \mathbf{h} are actual to the nearest $\frac{1}{16}$.

Storage Towers Morrison Front 15" Wide Storage Towers

description	type	W	d	h	lock	pattern no.	P1	P2	P3
42" High Side Access Bookcase tower with two	left hand	147/8"	231/2"	41 5/16"	Y	MT3SBLH4215BBFL	\$1,714.	\$1,802.	\$1,892.
box and one file drawer (right hand shown)	right hand	147/8"	231/2"	41 5/16"	Y	MT3SBRH4215BBFL	1,714.	1,802.	1,892.



42" High Side Access Bookcase tower with two	left hand	147/8"	231/2"	41 5/16"	Y	MT3SBLH4215FFL	1,638.	1,717.	1,805.
file drawers (right hand shown)	right hand	147/8"	231/2"	41 5/16"	Y	MT3SBRH4215FFL	1,638.	1,717.	1,805.



50" High Single Door tower with two box and one file drawer (left hand shown)

left hand	$14^{7}/8''$	$23^{1}/2''$	485/16"	Y	MT3SLH5015BBFL	2,010.	2,110.	2,217.
right hand	147/8"	231/2"	485/16"	Y	MT3SRH5015BBFL	2,010.	2,110.	2,217.



Order Code

Example: MT3SBLH5715BBFL-MT3 Series 2 Morrison Front SB Side Access Bookcase Left Hand Access LH 57 57" High 15" Wide 15 В Box Drawer В Box Drawer F File Drawer L Locking NJ Medium Grey paint finish

Specification Information

For non-locking towers, deduct \$60 from the list price for single and double door units or \$75 list for units with wardrobe. Subtitute the "L" suffix with a "N" within the pattern number to designate a non-locking unit, example (MT3SLH6415BBFN)

"M" drawers consisting of a box drawer body with a file drawer head are available by substituting any two "B" or any one "F" character within the pattern number, example (MT3SLH6415MFN). Multiple "M" drawers may be specified providing they equal the total modules available.

A 6" drawer, behind a cupboard

door is available by adding the numeral 1 to the end of the pattern number, example (MT3SLH6415BBFL1)Note: 6" drawer behind doors are not available within the wardrobe portion of towers. Drawers behind doors can be specified with fronts painted in one of 6 accent colors. If an accent color is not selected the fronts will be painted black. Accent colors include, (MEY) Memo Yellow, (MRG) Marine Grey, (SFG) Seafoam Green, (REG) Robbins Egg Blue, (SSP) Sunset Pink and (KRD) Knoll Red.

Note: Drawer behind doors list pricing is as follows: 1=\$250

Application Notes

Hanging rails and other accessories are not included and must be ordered separately. Hanging rails are included with 24" and 30" wide lateral drawers only. (See Tower Accessories for pricing and order entry information)

Half depth adjustable shelves and coat hooks may be ordered separately allowing the cupboard area of the 15", 24" and 30"wide towers to support binders as well as shorter coats. (See Tower Accessories for pricing and order entry information)

Single door towers: Include (2) locks. Double door towers: Include (2) locks. Wardrobe towers: Include (3) locks. 15" wide Side Access Bookcase and Display towers: Include (1) lock. 24" wide Side Access Bookcase and Display towers: Include (2) locks

Critical Dimensions

Dimensions under, \boldsymbol{w} , \boldsymbol{d} and \boldsymbol{h} are actual to the nearest $^{1}\!/_{16}{''}$

 $42^{\prime\prime},\,50^{\prime\prime},\,57^{\prime\prime}$ and $64^{\prime\prime}$ Tower Internal Dimensions

- Box and M drawer height: 45/16"
- Box and M drawer width: 12¹/16"
- Box and M drawer depth: 183/8"
- File drawer height: 9¹/₄"
 File drawer width: 12¹/₁₄
- File drawer width: 12 1/16"
- File drawer depth: 18³/₈"

Note: All towers are configured from the top down with standard combinations of box and file drawers.

description	type	W	d	h	lock	pattern no.	P1	P2	P3
50" High Single Door tower with two file drawers	left hand	147/8"	231/2"	48 5/16"	Y	MT3SLH5015FFL	\$1,812.	\$1,902.	\$1,998.
(right hand shown)	right hand	147/8"	231/2"	48 5/16"	Y	MT3SRH5015FFL	1,812.	1,902.	1,998.



50" High Single Door tower with two box and two left hand 147/8" 231/2" 485/16" Y MT3SLH5015BBFFL 2,200. 2,312. 2,425. file drawers (right hand shown) 485/16" right hand 147/8" 231/2" MT3SRH5015BBFFL 2,200. 2.312. 2,425.



50" High Single Door tower with three file drawers (right hand shown)

left hand	$14^{7}/8''$	$23^{1}/2''$	48 5/16"	Y	MT3SLH5015FFFL	2,033.	2,134.	2,242.
right hand	147/8"	231/2"	485/16"	Y	MT3SRH5015FFFL	2,033.	2,134.	2,242.



Order Code

Example:	MT3SBLH5715BBFL- NJ
MT3	Series 2 Morrison Front
SB	Side Access Bookcase
LH	Left Hand Access
57	57" High
15	15" Wide
В	Box Drawer
В	Box Drawer
F	File Drawer
L	Locking
NJ	Medium Grey paint finish

Specification Information

For non-locking towers, deduct \$60 from the list price for single and double door units or \$75 list for units with wardrobe. Subtitute the "L" suffix with a "N" within the pattern number to designate a non-locking unit, example (MT3SLH6415BBFN)

"M" drawers consisting of a box drawer body with a file drawer head are available by substituting any two "B" or any one "F" character within the pattern number, example (MT3SLH6415MFN). Multiple "M" drawers may be specified providing they equal the total modules available.

A 6" drawer, behind a cupboard

door is available by adding the

numeral 1 to the end of the pattern number, example (MT3SLH6415BBFL1)Note: 6" drawer behind doors are not available within the wardrobe portion of towers. Drawers behind doors can be specified with fronts painted in one of 6 accent colors. If an accent color is not selected the fronts will be painted black. Accent colors include, (MEY) Memo Yellow, (MRG) Marine Grey, (SFG) Seafoam Green, (REG) Robbins Egg Blue, (SSP) Sunset Pink and (KRD) Knoll Red.

Note: Drawer behind doors list pricing is as follows: 1=\$250

Application Notes

Hanging rails and other accessories are not included and must be ordered separately. Hanging rails are included with 24" and 30" wide lateral drawers only. (See Tower Accessories for pricing and order entry information)

Half depth adjustable shelves and coat hooks may be ordered separately allowing the cupboard area of the 15", 24" and 30"wide towers to support binders as well as shorter coats. (See Tower Accessories for pricing and order entry information)

Single door towers: Include (2) locks. Double door towers: Include (2) locks. Wardrobe towers: Include (3) locks. 15" wide Side Access Bookcase and Display towers: Include (1) lock. 24" wide Side Access Bookcase and Display towers: Include (2) locks

Critical Dimensions

Dimensions under, \boldsymbol{w} , \boldsymbol{d} and \boldsymbol{h} are actual to the nearest $^{1}\!\!/_{16}\!''$

 $42^{\prime\prime},\,50^{\prime\prime},\,57^{\prime\prime}$ and $64^{\prime\prime}$ Tower Internal Dimensions

- Box and M drawer height: 45/16"
- Box and M drawer width: 12¹/16"
- Box and M drawer depth: 183/8"
- File drawer height: 91/4"
- File drawer width: 12 1/16"
- File drawer depth: 18³/₈"

description	type	W	d	h	lock	pattern no.	P1	P2	P3
50" High Side Access Bookcase tower with two	left hand	14 7/8"	231/2"	485/16"	Y	MT3SBLH5015BBFL	\$1,807.	\$1,897.	\$1,993.
box and one file drawer (right hand shown)	right hand	14 7/8"	231/2"	485/16"	Y	MT3SBRH5015BBFL	1,807.	1,897.	1,993.



50" High Side Access Bookcase tower with two	left hand	$14^{7}/8''$	231/2"	485/16"	Y	MT3SBLH5015FFL	1,714.	1,802.	1,892.
file drawers (right hand shown)	right hand	147/8"	231/2"	485/16"	Y	MT3SBRH5015FFL	1.714.	1.802	1.892



57" High Single Door tower with two file drawers (right hand shown)

left hand	$14^{7}/8''$	$23^{1}/_{2}''$	563/16"	Y	MT3SLH5715FFL	1,859.	2,138.	2,230.
right hand	147/8"	231/2"	563/16"	Y	MT3SRH5715FFL	1,859.	2,138.	2,230.



Order Code

Example:	MT3SBLH5715BBFL- NJ
MT3	Series 2 Morrison Front
SB	Side Access Bookcase
LH	Left Hand Access
57	57" High
15	15" Wide
В	Box Drawer
В	Box Drawer
F	File Drawer
L	Locking
NJ	Medium Grey paint
	finish

Specification Information

For non-locking towers, deduct \$60 from the list price for single and double door units or \$75 list for units with wardrobe. Subtitute the "L" suffix with a "N" within the pattern number to designate a non-locking unit, example (MT3SLH6415BBFN)

"M" drawers consisting of a box drawer body with a file drawer head are available by substituting any two "B" or any one "F" character within the pattern number, example (MT3SLH6415MFN). Multiple "M" drawers may be specified providing they equal the total modules available.

A 6" drawer, behind a cupboard

door is available by adding the numeral 1 to the end of the pattern number, example (MT3SLH6415BBFL1)Note: 6" drawer behind doors are not available within the wardrobe portion of towers. Drawers behind doors can be specified with fronts painted in one of 6 accent colors. If an accent color is not selected the fronts will be painted black. Accent colors include, (MEY) Memo Yellow, (MRG) Marine Grey, (SFG) Seafoam Green, (REG) Robbins Egg Blue, (SSP) Sunset Pink and (KRD) Knoll Red.

Note: Drawer behind doors list pricing is as follows: 1=\$250

Application Notes

Hanging rails and other accessories are not included and must be ordered separately. Hanging rails are included with 24" and 30" wide lateral drawers only. (See Tower Accessories for pricing and order entry information)

Half depth adjustable shelves and coat hooks may be ordered separately allowing the cupboard area of the 15", 24" and 30" wide towers to support binders as well as shorter coats. (See Tower Accessories for pricing and order entry information)

Single door towers: Include (2) locks. Double door towers: Include (2) locks. Wardrobe towers: Include (3) locks. 15" wide Side Access Bookcase and Display towers: Include (1) lock. 24" wide Side Access Bookcase and Display towers: Include (2) locks

Critical Dimensions

Dimensions under, \mathbf{w} , \mathbf{d} and \mathbf{h} are actual to the nearest $^{1}/_{16}''$

 $42^{\prime\prime},\,50^{\prime\prime},\,57^{\prime\prime}$ and $64^{\prime\prime}$ Tower Internal Dimensions

- Box and M drawer height: 45/16"
- Box and M drawer width: 121/16"
- Box and M drawer depth: 18³/₈"
- File drawer height: 9¹/₄"
- File drawer width: 12 1/16"
- File drawer depth: 18³/₈"

description	type	W	d	h	lock	pattern no.	P1	P2	Р3
57" High Single Door tower with two box and one	left hand	14 7/8"	231/2"	563/16"	Y	MT3SLH5715BBFL	\$2,057.	\$2,365.	\$2,466.
file drawer (left hand shown)	right hand	147/8"	231/2"	563/16"	Y	MT3SRH5715BBFL	2,057.	2,365.	2,466.



57" High Single Door tower with three file	left hand	$14^{7}/8''$	$23^{1}/2''$	573/16"	Y	MT3SLH5715FFFL	2,079.	2,390.	2,493.
drawers (right hand shown)	right hand	147/8"	231/2"	573/16"	Y	MT3SRH5715FFFL	2,079.	2,390.	2,493.



57" High Side Access Bookcase tower with two file drawers (right hand shown)

left hand	$14^{7}/8''$	$23^{1}/2''$	563/16"	Y	MT3SBLH5715FFL	1,811.	2,084.	2,173.
right hand	147/8"	231/2"	563/16"	Y	MT3SBRH5715FFL	1,811.	2,084.	2,173.



Order Code Application Notes Critical Dimensions

Example:	MT3SBLH5715BBFL- NJ
МТЗ	Series 2 Morrison Front
SB	Side Access Bookcase
LH	Left Hand Access
57	57" High
15	15" Wide
В	Box Drawer
В	Box Drawer
F	File Drawer
L	Locking
NJ	Medium Grey paint finish

Specification Information

For non-locking towers, deduct \$60 from the list price for single and double door units or \$75 list for units with wardrobe. Subtitute the "L" suffix with a "N" within the pattern number to designate a non-locking unit, example (MT3SLH6415BBFN)

"M" drawers consisting of a box drawer body with a file drawer head are available by substituting any two "B" or any one "F" character within the pattern number, example (MT3SLH6415MFN). Multiple "M" drawers may be specified providing they equal the total modules available.

A 6" drawer, behind a cupboard

door is available by adding the

numeral $\boldsymbol{1}$ to the end of the pattern number, example (MT3SLH6415BBFL1)Note: 6" drawer behind doors are not available within the wardrobe portion of towers. Drawers behind doors can be specified with fronts painted in one of 6 accent colors. If an accent color is not selected the fronts will be painted black. Accent colors include, (MEY) Memo Yellow, (MRG) Marine Grey, (SFG) Seafoam Green, (REG) Robbins Egg Blue, (SSP) Sunset Pink and (KRD) Knoll Red.

Note: Drawer behind doors list pricing is as follows: 1=\$250

Hanging rails and other accessories are not included and must be ordered separately. Hanging rails are included with 24" and 30" wide lateral drawers only. (See Tower Accessories for pricing and order entry information)

Half depth adjustable shelves and coat hooks may be ordered separately allowing the cupboard area of the 15", 24" and 30"wide towers to support binders as well as shorter coats. (See Tower Accessories for pricing and order entry information)

Single door towers: Include (2) locks. Double door towers: Include (2) locks. Wardrobe towers: Include (3) locks. 15" wide Side Access Bookcase and Display towers: Include (1) lock. 24" wide Side Access Bookcase and Display towers: Include (2) locks

Dimensions under, w, d and h are actual to the nearest 1/16'

42", 50", 57" and 64" Tower Internal Dimensions

- Box and M drawer height: 45/16"
- Box and M drawer width: 121/16"
- Box and M drawer depth: 183/8"
- File drawer height: 9¹/₄
- File drawer width: 12 1/16"
- File drawer depth: 18³/8"

description	type	W	d	h	lock	pattern no.	P1	P2	Р3
57" High Side Access Bookcase tower with two	left hand	147/8"	231/2"	563/16"	Y	MT3SBLH5715BBFL	\$1,839.	\$2,115.	\$2,206.
box and one file drawer (right hand shown)	right hand	147/8"	231/2"	563/16"	Y	MT3SBRH5715BBFL	1,839.	2,115.	2,206.



64" High Single Door tower with two box and one	left hand	$14^{7}/8''$	231/2"	635/16"	Y	MT3SLH6415BBFL	2,105.	2,211.	2,321.
file drawer (right hand shown)	right hand	147/8"	231/2"	635/16"	Y	MT3SRH6415BBFL	2,105.	2,211.	2,321.



64" High Single Door tower with two file drawers	left hand	147/8"	231/2"	63 5/16"	Y	MT3SLH6415FFL	1,908.	2,003.	2,104.
(right hand shown)	right hand	147/8"	231/2"	635/16"	Y	MT3SRH6415FFL	1,908.	2,003.	2,104.



Order Code Evample: MT3SRI H5715BBEL-

Example:	MT3SBLH5715BBFL- NJ
МТЗ	Series 2 Morrison Front
SB	Side Access Bookcase
LH	Left Hand Access
57	57" High
15	15" Wide
В	Box Drawer
В	Box Drawer
F	File Drawer
L	Locking
NJ	Medium Grey paint finish

Specification Information

For non-locking towers, deduct \$60 from the list price for single and double door units or \$75 list for units with wardrobe. Subtitute the "L" suffix with a "N"within the pattern number to designate a non-locking unit, example (MT3SLH6415BBFN)

"M" drawers consisting of a box drawer body with a file drawer head are available by substituting any two "B" or any one "F" character within the pattern number, example (MT3SLH6415MFN). Multiple "M" drawers may be specified providing they equal the total modules available.

A 6" drawer, behind a cupboard

door is available by adding the numeral 1 to the end of the pattern number, example (MT3SLH6415BBFL1)Note: 6" drawer behind doors are not available within the wardrobe portion of towers. Drawers behind doors can be specified with fronts painted in one of 6 accent colors. If an accent color is not selected the fronts will be painted black. Accent colors include, (MEY) Memo Yellow, (MRG) Marine Grey, (SFG) Seafoam Green, (REG) Robbins Egg Blue, (SSP) Sunset Pink and (KRD) Knoll Red.

Note: Drawer behind doors list pricing is as follows: 1=\$250

Application Notes

Hanging rails and other accessories are not included and must be ordered separately. Hanging rails are included with 24" and 30" wide lateral drawers only. (See Tower Accessories for pricing and order entry information)

Half depth adjustable shelves and coat hooks may be ordered separately allowing the cupboard area of the 15", 24" and 30"wide towers to support binders as well as shorter coats. (See Tower Accessories for pricing and order entry information)

Single door towers: Include (2) locks. Double door towers: Include (2) locks. Wardrobe towers: Include (3) locks. 15" wide Side Access Bookcase and Display towers: Include (1) lock. 24" wide Side Access Bookcase and Display towers: Include (2) locks

Critical Dimensions

Dimensions under, \mathbf{w} , \mathbf{d} and \mathbf{h} are actual to the nearest $^{1}/_{16}''$

 $42^{\prime\prime}, 50^{\prime\prime}, 57^{\prime\prime}$ and $64^{\prime\prime}$ Tower Internal Dimensions

- Box and M drawer height: 45/16"
- Box and M drawer width: 121/16"
- Box and M drawer depth: 183/8"
- File drawer height: 91/4"
- File drawer width: 12 1/16"
- File drawer depth: 18³/₈"

description	type	W	d	h	lock	pattern no.	P1	P2	Р3
64" High Single Door tower with two box and two	left hand	14 7/8"	231/2"	63 5/16"	Y	MT3SLH6415BBFFL	\$2,277.	\$2,389.	\$2,509.
file drawers (right hand shown)	right hand	14 7/8"	231/2"	63 5/16"	Y	MT3SRH6415BBFFL	2,277.	2,389.	2,509.



64" High Single Door tower with three file drawers (right hand shown)

left hand	$14^{7/8}''$	$23^{1}/2''$	63 5/16"	Y	MT3SLH6415FFFL	2,126.	2,231.	2,343.
right hand	147/8"	231/2"	635/16"	Y	MT3SRH6415FFFL	2,126.	2,231.	2,343.



64" High Single Door tower with four file drawers (right hand shown)

left hand	$14^{7/8}''$	$23^{1}/2''$	63 5/16"	Y	MT3SLH6415FFFFL	2,311.	2,423.	2,546.
right hand	14 7/8"	231/2"	63 5/16"	Y	MT3SRH6415FFFFL	2,311.	2,423.	2,546.



Order Code

Example: MT3SBLH5715BBFL-MT3 Series 2 Morrison Front SB Side Access Bookcase LH Left Hand Access 57 57" High 15 15" Wide В Box Drawer В Box Drawer F File Drawer L Locking NJ Medium Grey paint finish

Specification Information

For non-locking towers, deduct \$60 from the list price for single and double door units or \$75 list for units with wardrobe. Subtitute the "L" suffix with a "N"within the pattern number to designate a non-locking unit, example (MT3SLH6415BBFN)

"M" drawers consisting of a box drawer body with a file drawer head are available by substituting any two "B" or any one "F" character within the pattern number, example (MT3SLH6415MFN). Multiple "M" drawers may be specified providing they equal the total modules available.

A 6" drawer, behind a cupboard

door is available by adding the

numeral 1 to the end of the pattern number, example (MT3SLH6415BBFL1)Note: 6" drawer behind doors are not available within the wardrobe portion of towers. Drawers behind doors can be specified with fronts painted in one of 6 accent colors. If an accent color is not selected the fronts will be painted black. Accent colors include, (MEY) Memo Yellow, (MRG) Marine Grey, (SFG) Seafoam Green, (REG) Robbins Egg Blue, (SSP) Sunset Pink and (KRD) Knoll Red

Note: Drawer behind doors list pricing is as follows: 1=\$250

Application Notes

Hanging rails and other accessories are not included and must be ordered separately. Hanging rails are included with 24" and 30" wide lateral drawers only. (See Tower Accessories for pricing and order entry information)

Half depth adjustable shelves and coat hooks may be ordered separately allowing the cupboard area of the 15", 24" and 30"wide towers to support binders as well as shorter coats. (See Tower Accessories for pricing and order entry information)

Single door towers: Include (2) locks. Double door towers: Include (2) locks. Wardrobe towers: Include (3) locks. 15" wide Side Access Bookcase and Display towers: Include (1) lock. 24" wide Side Access Bookcase and Display towers: Include (2) locks

Critical Dimensions

Dimensions under, \boldsymbol{w} , \boldsymbol{d} and \boldsymbol{h} are actual to the nearest $^{1}\!\!/_{16}\!''$

 $42^{\prime\prime}, 50^{\prime\prime}, 57^{\prime\prime}$ and $64^{\prime\prime}$ Tower Internal Dimensions

- Box and M drawer height: 45/16"
- Box and M drawer width: 12¹/16"
- Box and M drawer depth: 18³/₈"
- File drawer height: 9¹/₄"
- File drawer width: 12¹/16"
- File drawer depth: 18³/₈"

description	type	W	d	h	lock	pattern no.	P1	P2	Р3
64" High Side Access Bookcase tower with two	left hand	147/8"	231/2"	63 5/16"	Y	MT3SBLH6415BBFL	\$1,870.	\$1,964.	\$2,062.
box and one file drawer (right hand shown)	right hand	147/8"	231/2"	635/16"	Y	MT3SBRH6415BBFL	1,870.	1,964.	2,062.



64" High Side Access Bookcase tower with two left hand 147/8" 231/2" 635/16" MT3SBLH6415FFL 1.779. 1.867. 1.961. file drawers (right hand shown) 15" 231/2" 635/16" 1,779. 1,867. right hand MT3SBRH6415FFL 1,961.



64" Side Access Display tower with two box and one file drawer (right hand shown)

left hand	$14^{7}/8''$	$23^{1}/2''$	635/16"	Y	MT3BDLH6415BBFL	1,895.	1,991.	2,088.
right hand	15"	231/2"	635/16"	Y	MT3BDRH6415BBFL	1.895.	1.991.	2.088.



Order Code

Example:	MT3SBLH5715BBFL-
	NJ
MT3	Series 2 Morrison Front
SB	Side Access Bookcase
LH	Left Hand Access
57	57" High
15	15" Wide
В	Box Drawer
В	Box Drawer
F	File Drawer
L	Locking
NJ	Medium Grey paint
	finish

Specification Information

For non-locking towers, deduct \$60 from the list price for single and double door units or \$75 list for units with wardrobe. Subtitute the "L" suffix with a "N" within the pattern number to designate a non-locking unit, example (MT3SLH6415BBFN)

"M" drawers consisting of a box drawer body with a file drawer head are available by substituting any two "B" or any one "F" character within the pattern number, example (MT3SLH6415MFN). Multiple "M" drawers may be specified providing they equal the total modules available.

A 6" drawer, behind a cupboard

door is available by adding the numeral 1 to the end of the pattern number, example (MT3SLH6415BBFL1)Note: 6" drawer behind doors are not available within the wardrobe portion of towers. Drawers behind doors can be specified with fronts painted in one of 6 accent colors. If an accent color is not selected the fronts will be painted black. Accent colors include, (MEY) Memo Yellow, (MRG) Marine Grey, (SFG) Seafoam Green, (REG) Robbins Egg Blue, (SSP) Sunset Pink and (KRD) Knoll Red.

Note: Drawer behind doors list pricing is as follows: 1=\$250

Application Notes

Hanging rails and other accessories are not included and must be ordered separately. Hanging rails are included with 24" and 30" wide lateral drawers only. (See Tower Accessories for pricing and order entry information)

Half depth adjustable shelves and coat hooks may be ordered separately allowing the cupboard area of the 15", 24" and 30"wide towers to support binders as well as shorter coats. (See Tower Accessories for pricing and order entry information)

Single door towers: Include (2) locks. Double door towers: Include (2) locks. Wardrobe towers: Include (3) locks. 15" wide Side Access Bookcase and Display towers: Include (1) lock. 24" wide Side Access Bookcase and Display towers: Include (2) locks

Critical Dimensions

Dimensions under, w, d and h are actual to the nearest 1/16'

42", 50", 57" and 64" Tower Internal Dimensions

- Box and M drawer height: 45/16"
- Box and M drawer width: 121/16"
- Box and M drawer depth: 183/8"
- File drawer height: 9¹/₄ File drawer width: 121/16"
- File drawer depth: 18³/8"

description	type	w	d	h	lock	pattern no.	P1	P2	Р3
64" Side Access Display tower with two file	left hand	147/8"	231/2"	63 5/16"	Y	MT3BDLH6415FFL	\$1,802.	\$1,893.	\$1,986.
drawers (right hand shown)	right hand	147/8"	231/2"	635/16"	Y	MT3BDRH6415FFL	1,802.	1,893.	1,986.



Tarila MTOCOLUETIEDOS

Order Code

Example:	MT3SBLH5715BBFL- NJ
MT3	Series 2 Morrison Front
SB	Side Access Bookcase
LH	Left Hand Access
57	57" High
15	15" Wide
В	Box Drawer
В	Box Drawer
F	File Drawer
L	Locking
NJ	Medium Grey paint
	finish

Specification Information

For non-locking towers, deduct \$60 from the list price for single and double door units or \$75 list for units with wardrobe. Subtitute the "L" suffix with a "N" within the pattern number to designate a non-locking unit, example (MT3SLH6415BBFN)

"M" drawers consisting of a box drawer body with a file drawer head are available by substituting any two "B" or any one "F" character within the pattern number, example (MT3SLH6415MFN). Multiple "M" drawers may be specified providing they equal the total modules available.

A 6" drawer, behind a cupboard

door is available by adding the numeral 1 to the end of the pattern number, example (MT3SLH6415BBFL1)Note: 6" drawer behind doors are not available within the wardrobe portion of towers. Drawers behind doors can be specified with fronts painted in one of 6 accent colors. If an accent color is not selected the fronts will be painted black. Accent colors include, (MEY) Memo Yellow, (MRG) Marine Grey, (SFG) Seafoam Green, (REG) Robbins Egg Blue, (SSP) Sunset Pink and (KRD) Knoll Red.

Note: Drawer behind doors list pricing is as follows: 1=\$250

Application Notes

Hanging rails and other accessories are not included and must be ordered separately. Hanging rails are included with 24" and 30" wide lateral drawers only. (See Tower Accessories for pricing and order entry information)

Half depth adjustable shelves and coat hooks may be ordered separately allowing the cupboard area of the 15", 24" and 30" wide towers to support binders as well as shorter coats. (See Tower Accessories for pricing and order entry information)

Single door towers: Include (2) locks. Double door towers: Include (2) locks. Wardrobe towers: Include (3) locks. 15" wide Side Access Bookcase and Display towers: Include (1) lock. 24" wide Side Access Bookcase and Display towers: Include (2) locks

Critical Dimensions

Dimensions under, \mathbf{w} , \mathbf{d} and \mathbf{h} are actual to the nearest $^{1}/_{16}''$

 $42^{\prime\prime},\,50^{\prime\prime},\,57^{\prime\prime}$ and $64^{\prime\prime}$ Tower Internal Dimensions

- Box and M drawer height: 4⁵/16"
- Box and M drawer width: 12¹/16"
- Box and M drawer depth: 18³/₈"
- File drawer height: 91/4"
- File drawer width: 12 1/16"
- File drawer depth: 18³/₈"

description	type	W	d	h	lock	pattern no.	P1	P2	Р3
42" High Side Access Bookcase with two box and	left hand	23 7/8"	231/2"	41 5/16"	Y	MT3WSBLH4224BBFL	\$2,486.	\$2,608.	\$2,740.
one file drawer with wardrobe (left hand shown)	right hand	23 7/8"	231/2"	41 5/16"	Y	MT3WSBRH4224BBFL	2,486.	2,608.	2,740.



42" High Side Access Bookcase with two file drawers with wardrobe (left hand shown)

left hand	$23^{7}/8''$	$23^{1}/2''$	41 5/16"	Y	MT3WSBLH4224FFL	2,390.	2,507.	2,635.
right hand	237/9"	231/2"	41 5/16"	Y	MT3WSBRH4224FFI	2 390	2 507	2 635



50" High Double Door tower with one wide

23 7/8"	$23^{1}/2''$	48 5/16"	Y	MT3D5024WL	2,103.



Order Code

Example: MT3SBLH5724BBFL-MT3 Series 2 Morrison Front SB Side Access Bookcase LH Left Hand Access 57 57" High 24 24" Wide В Box Drawer В Box Drawer F File Drawer Locking NJ Medium Grey paint finish

Specification Information

For non-locking towers, deduct \$60 from the list price for single and double door units or \$75 list for units with wardrobe. Subtitute the "L" suffix with a "N" within the pattern number to designate a non-locking unit, example (MT3SLH6424BBFN)

"M" drawers consisting of a box drawer body with a file drawer head are available by substituting any two "B" or any one "F" character within the pattern number, example (MT3SLH6424MFN). Multiple "M" drawers may be specified providing they equal the total modules available.

A 6" drawer, behind a cupboard door is available by adding the numeral 1 to the end of the pattern number, example (MT3SLH6424BBFL1)

Single door towers: Include (2) locks. Double door towers: Include (2) locks. Wardrobe towers: Include (3) locks. 15" wide Side Access Bookcase and Display towers: Include (1) lock. 24" wide Side Access Bookcase and Display towers: Include (2) locks

Note: 6" drawer behind doors are not available within the wardrobe portion of towers. Drawers behind doors can be specified with fronts painted in one of 6 accent colors. If an accent color is not selected the fronts will be painted black. Accent colors include, (MEY) Memo Yellow, (MRG) Marine Grey, (SFG) Seafoam Green, (REG) Robbins Egg Blue, (SSP) Sunset Pink and (KRD) Knoll

Note: Drawer behind door list pricing is as follows: 1=\$250

Application Notes

Hanging rails and other accessories are not included and must be ordered separately. Hanging rails are included for 24" and 30" wide lateral drawers only. (See Tower Accessories for pricing and order entry information)

Half depth adjustable shelves and coat hooks may be ordered separately allowing the cupboard area of the 15", 24" and 30" wide towers to support binders as well as shorter coats. (See Tower Accessories for pricing and order entry information)

Critical Dimensions

Dimensions under, w, d and h are actual to the nearest 1/16'

2,208.

2,318.

50", 57" and 64" Tower Internal Dimensions

- Box and M drawer height: 45/16"
- Box and M drawer width: 121/16
- Box and M drawer depth: 183/8"
- File drawer height: 91/4'
- File drawer width: 12 1/16" File drawer depth: 183/8"
- Wide drawer height: 9%16"
- Wide drawer width: 203/4"
- Wide drawer depth: 22⁷/8"

description	type	W	d	h	lock	pattern no.	P1	P2	Р3
50" High Double Door tower with two wide		23 7/8"	23 1/2"	485/16"	Y	MT3D5024WWL	\$2,414.	\$2,534.	\$2,661.



drawers

50" High Side Access Bookcase with two box and one file drawer with wardrobe (left hand shown)

left hand	23 7/8"	23 1/2"	485/16"	Y	MT3WSBLH5024BBFL	2,496.	2,619.	2,750.
right hand	23 7/8"	23 1/2"	485/16"	Y	MT3WSBRH5024BBFL	2,496.	2.619.	2,750.



50" High Side Access Bookcase with two file drawers with wardrobe (left hand shown)

left hand	23 1/8"	$23^{1/2}''$	48 5/16"	Y	MT3WSBLH5024FFL	2,400.	2,518.	2,646.
right hand	23 7/8"	$23^{1}/2''$	485/16"	Y	MT3WSBRH5024FFL	2,400.	2,518.	2,646.



Order Code

Example: MT3SBLH5724BBFL-MT3 Series 2 Morrison Front SB Side Access Bookcase LH Left Hand Access 57 57" High 24 24" Wide В Box Drawer В Box Drawer F File Drawer Locking NJ Medium Grey paint finish

Specification Information

For non-locking towers, deduct \$60 from the list price for single and double door units or \$75 list for units with wardrobe. Subtitute the "L" suffix with a "N" within the pattern number to designate a non-locking unit, example (MT3SLH6424BBFN)

"M" drawers consisting of a box drawer body with a file drawer head are available by substituting any two "B" or any one "F" character within the pattern number, example (MT3SLH6424MFN). Multiple "M" drawers may be specified providing they equal the total modules available.

A 6" drawer, behind a cupboard door is available by adding the numeral 1 to the end of the pattern number, example (MT3SLH6424BBFL1)

Single door towers: Include (2) locks. Double door towers: Include (2) locks. Wardrobe towers: Include (3) locks. 15" wide Side Access Bookcase and Display towers: Include (1) lock. 24" wide Side Access Bookcase and Display towers: Include (2) locks

Note: 6" drawer behind doors are not available within the wardrobe portion of towers. Drawers behind doors can be specified with fronts painted in one of 6 accent colors. If an accent color is not selected the fronts will be painted black. Accent colors include, (MEY) Memo Yellow, (MRG) Marine Grey, (SFG) Seafoam Green, (REG) Robbins Egg Blue, (SSP) Sunset Pink and (KRD) Knoll Red

Note: Drawer behind door list pricing is as follows: 1=\$250

Application Notes

Hanging rails and other accessories are not included and must be ordered separately. Hanging rails are included for 24" and 30" wide lateral drawers only. (See Tower Accessories for pricing and order entry information)

Half depth adjustable shelves and coat hooks may be ordered separately allowing the cupboard area of the 15", 24" and 30" wide towers to support binders as well as shorter coats. (See Tower Accessories for pricing and order entry information)

Critical Dimensions

Dimensions under, \mathbf{w} , \mathbf{d} and \mathbf{h} are actual to the nearest $^{1}\!/_{16}''$

 $50^{\prime\prime},\,57^{\prime\prime}$ and $64^{\prime\prime}$ Tower Internal Dimensions

- Box and M drawer height: 45/16"
- Box and M drawer width: 121/16"
- Box and M drawer depth: 183/8"
- File drawer height: 91/4/
- File drawer width: 121/16"
- File drawer depth: 18³/8"
- Wide drawer height: 9%16"
- Wide drawer width: 20³/₄"
- Wide drawer depth: 22 1/8"

description	type	W	d	h	lock	pattern no.	PI	P2	Р3
50" High Single Door tower with two wide	left hand	23 7/8"	231/2"	485/16"	Y	MT3SLH5024WWL	\$2,068.	\$2,172.	\$2,282.
drawers (left hand shown)	right hand	23 $^{7}/8''$	$23^{1}/2''$	485/16"	Y	MT3SRH5024WWL	2,068.	2,172.	2,282.



50" High Single Door tower with wide drawer (left 237/8" 231/2" 485/16" MT3SLH5024WL 1,741. 1.830. 1,920. left hand hand shown) right hand 237/8" 231/2" 485/16" MT3SRH5024WL 1,741. 1.830. 1,920.



50" High tower with one box and two file drawers and door and wardrobe (left hand shown)

left hand	23 1/8"	$23^{1}/2''$	$48^{5}/_{16}''$	Y	MT3WSLH5024BFFL	2,386.	2,505.	2,630.
right hand	23 7/8"	231/2"	485/16"	Y	MT3WSRH5024BFFL	2,386.	2,505.	2,630.



Order Code

Example: MT3SBLH5724BBFL-MT3 Series 2 Morrison Front SB Side Access Bookcase LH Left Hand Access 57 57" High 24 24" Wide В Box Drawer В Box Drawer F File Drawer Locking NJ Medium Grey paint finish

Specification Information

For non-locking towers, deduct \$60 from the list price for single and double door units or \$75 list for units with wardrobe. Subtitute the "L" suffix with a "N" within the pattern number to designate a non-locking unit, example (MT3SLH6424BBFN)

"M" drawers consisting of a box drawer body with a file drawer head are available by substituting any two "B" or any one "F" character within the pattern number, example (MT3SLH6424MFN). Multiple "M" drawers may be specified providing they equal the total modules available.

A 6" drawer, behind a cupboard door is available by adding the numeral 1 to the end of the pattern number, example (MT3SLH6424BBFL1)

Single door towers: Include (2) locks. Double door towers: Include (2) locks. Wardrobe towers: Include (3) locks. 15" wide Side Access Bookcase and Display towers: Include (1) lock. 24" wide Side Access Bookcase and Display towers: Include (2) locks

Note: 6" drawer behind doors are not available within the wardrobe portion of towers. Drawers behind doors can be specified with fronts painted in one of 6 accent colors. If an accent color is not selected the fronts will be painted black. Accent colors include, (MEY) Memo Yellow, (MRG) Marine Grey, (SFG) Seafoam Green, (REG) Robbins Egg Blue, (SSP) Sunset Pink and (KRD) Knoll

Note: Drawer behind door list pricing is as follows: 1=\$250

Application Notes

Hanging rails and other accessories are not included and must be ordered separately. Hanging rails are included for 24" and 30" wide lateral drawers only. (See Tower Accessories for pricing and order entry information)

Half depth adjustable shelves and coat hooks may be ordered separately allowing the cupboard area of the 15", 24" and 30" wide towers to support binders as well as shorter coats. (See Tower Accessories for pricing and order entry information)

Critical Dimensions

Dimensions under, w, d and h are actual to the nearest 1/16'

50", 57" and 64" Tower Internal Dimensions

- Box and M drawer height: 45/16"
- Box and M drawer width: 121/16
- Box and M drawer depth: 183/8"
- File drawer height: 91/4'
- File drawer width: 12 1/16" File drawer depth: 183/8"
- Wide drawer height: 9%16"
- Wide drawer width: 203/4"
- Wide drawer depth: 22⁷/8"

description	type	W	d	h	lock	pattern no.	P1	P2	Р3
50" High tower with three file drawers and door	left hand	23 7/8"	231/2"	485/16"	Y	MT3WSLH5024FFFL	\$2,400.	\$2,518.	\$2,646.
and wardrobe (left hand shown)	right hand	23 7/8"	231/2"	485/16"	Y	MT3WSRH5024FFFL	2,400.	2,518.	2,646.



50" High tower with two box and one file drawer and door and wardrobe (left hand shown)

left hand	$23^{7/8}''$	$23^{1}/2''$	$48^{5}/_{16}''$	Y	MT3WSLH5024BBFL	2,449.	2,572.	2,701.
right hand	23 7/8"	231/2"	485/16"	Y	MT3WSRH5024BBFL	2,449.	2,572.	2,701.



50" High tower with two box and two file drawers and door and wardrobe (left hand shown)

MT3SBLH5724BBFL-

Series 2 Morrison Front

Side Access Bookcase

Left Hand Access

57" High

24" Wide

Box Drawer

Box Drawer

File Drawer

Medium Grey paint

Locking

finish

left hand	23 78	23 72	48 716"	Y	MT3WSLH5024BBFFL	2,619.	2,750.	2,888.
right hand	23 7/8"	231/2"	485/16"	Y	MT3WSRH5024BBFFL	2,619.	2,750.	2,888.



Order Code Example: N

MT3

SB

LH

57

24

В

В

F

NJ

Specification Information

For non-locking towers, deduct \$60 from the list price for single and double door units or \$75 list for units with wardrobe. Subtitute the "L" suffix with a "N" within the pattern number to designate a non-locking unit, example (MT3SLH6424BBFN)

"M" drawers consisting of a box drawer body with a file drawer head are available by substituting any two "B" or any one "F" character within the pattern number, example (MT3SLH6424MFN). Multiple "M" drawers may be specified providing they equal the total modules available.

A 6" drawer, behind a cupboard door is available by adding the numeral 1 to the end of the pattern number, example (MT3SLH6424BBFL1)

Single door towers: Include (2) locks. Double door towers: Include (2) locks. Wardrobe towers: Include (3) locks. 15" wide Side Access Bookcase and Display towers: Include (1) lock. 24" wide Side Access Bookcase and Display towers: Include (2) locks

Note: 6" drawer behind doors are not available within the wardrobe portion of towers. Drawers behind doors can be specified with fronts painted in one of 6 accent colors. If an accent color is not selected the fronts will be painted black. Accent colors include, (MEY) Memo Yellow, (MRG) Marine Grey, (SFG) Seafoam Green, (REG) Robbins Egg Blue, (SSP) Sunset Pink and (KRD) Knoll Red

Note: Drawer behind door list pricing is as follows: 1=\$250

Application Notes

Hanging rails and other accessories are not included and must be ordered separately. Hanging rails are included for 24" and 30" wide lateral drawers only. (See Tower Accessories for pricing and order entry information)

Half depth adjustable shelves and coat hooks may be ordered separately allowing the cupboard area of the 15", 24" and 30" wide towers to support binders as well as shorter coats. (See Tower Accessories for pricing and order entry information)

Critical Dimensions

Dimensions under, \mathbf{w} , \mathbf{d} and \mathbf{h} are actual to the nearest $\frac{1}{16}$ "

 $50^{\prime\prime},\,57^{\prime\prime}$ and $64^{\prime\prime}$ Tower Internal Dimensions

- Box and M drawer height: 45/16"
- Box and M drawer width: 121/16"
- Box and M drawer depth: 183/8"
- File drawer height: 9¹/₄"
- File drawer width: 121/16"
- File drawer depth: 18³/₈"
- Wide drawer height: 9%16"
- Wide drawer width: 203/4"
- Wide drawer depth: 22 1/8"

description	type	W	d	h	lock	pattern no.	P1	P2	P3
50" High tower with two file drawers and door	left hand	23 7/8"	23 1/2"	485/16"	Y	MT3WSLH5024FFL	\$1,994.	\$2,093.	\$2,198.
and wardrobe (left hand shown)	right hand	23 7/8"	231/2"	485/16"	Y	MT3WSRH5024FFL	1,994.	2,093.	2,198.



57" High Side Access Bookcase with two box and one file drawer with wardrobe (left hand shown)

left hand	23 7/8"	231/2"	56³/16"	Y	MT3WSBLH5724BBFL	2,596.	2,984.	3,112.
right hand	237/8"	231/2"	56³/16"	Y	MT3WSBRH5724BBFL	2,596.	2.984.	3.112.



57" High Side Access Bookcase with two file drawers with wardrobe (left hand shown)

left hand	$23^{7}/8''$	$23^{1}/2''$	563/16"	Y	MT3WSBLH5724FFL	2,501.	2,876.	3,000.
right hand	23 7/8"	23 1/2"	563/16"	Y	MT3WSBRH5724FFL	2,501.	2,876.	3,000.



Order Code

Example: MT3SBLH5724BBFL-MT3 Series 2 Morrison Front SB Side Access Bookcase LH Left Hand Access 57 57" High 24 24" Wide В Box Drawer В Box Drawer F File Drawer Locking NJ Medium Grey paint finish

Specification Information

For non-locking towers, deduct \$60 from the list price for single and double door units or \$75 list for units with wardrobe. Subtitute the "L" suffix with a "N" within the pattern number to designate a non-locking unit, example (MT3SLH6424BBFN)

"M" drawers consisting of a box drawer body with a file drawer head are available by substituting any two "B" or any one "F" character within the pattern number, example (MT3SLH6424MFN). Multiple "M" drawers may be specified providing they equal the total modules available.

A 6" drawer, behind a cupboard door is available by adding the numeral 1 to the end of the pattern number, example (MT3SLH6424BBFL1)

Single door towers: Include (2) locks. Double door towers: Include (2) locks. Wardrobe towers: Include (3) locks. 15" wide Side Access Bookcase and Display towers: Include (1) lock. 24" wide Side Access Bookcase and Display towers: Include (2) locks

Note: 6" drawer behind doors are not available within the wardrobe portion of towers. Drawers behind doors can be specified with fronts painted in one of 6 accent colors. If an accent color is not selected the fronts will be painted black. Accent colors include, (MEY) Memo Yellow, (MRG) Marine Grey, (SFG) Seafoam Green, (REG) Robbins Egg Blue, (SSP) Sunset Pink and (KRD) Knoll

Note: Drawer behind door list pricing is as follows: 1=\$250

Application Notes

Hanging rails and other accessories are not included and must be ordered separately. Hanging rails are included for 24" and 30" wide lateral drawers only. (See Tower Accessories for pricing and order entry information)

Half depth adjustable shelves and coat hooks may be ordered separately allowing the cupboard area of the 15", 24" and 30" wide towers to support binders as well as shorter coats. (See Tower Accessories for pricing and order entry information)

Critical Dimensions

Dimensions under, **w**, **d** and **h** are actual to the nearest $\frac{1}{16}$ "

 $50^{\prime\prime},\,57^{\prime\prime}$ and $64^{\prime\prime}$ Tower Internal Dimensions

- Box and M drawer height: 45/16"
- Box and M drawer width: 12 1/16
- Box and M drawer depth: 183/8"
- File drawer height: 91/4"
- File drawer width: 121/16"
- File drawer depth: 18³/8"
- Wide drawer height: 9%16"
- Wide drawer width: 20³/₄"
- Wide drawer depth: 22 1/8"

description	type	W	d	h	lock	pattern no.	P1	P2	Р3
57" High Single Door tower with two wide	left hand	23 7/8"	231/2"	56³/16"	Y	MT3SLH5724WWL	\$2,148.	\$2,470.	\$2,578.
drawers (left hand shown)	right hand	23 7/8"	231/2"	563/16"	Y	MT3SRH5724WWL	2,148.	2,470.	2,578.



57" High Single Door tower with wide drawer (left left hand 237/8" 231/2" 563/16" MT3SLH5724WL 1,808. 2,080. 2,167. hand shown) right hand 237/8" 231/2" 563/16" MT3SRH5724WL 1.808. 2,080. 2,167.



57" High tower with one box and two file drawers and door and wardrobe (left hand shown)

left hand	23 7/8"	$23^{1/2}''$	56³/16"	Y	MT3WSLH5724BFFL	2,458.	2,827.	2,947.
right hand	23 7/8"	231/2"	563/16"	Y	MT3WSRH5724BFFL	2,458.	2,827.	2,947.



Order Code Example: N

F

NJ

MT3 Series 2 Morrison Front SB Side Access Bookcase LH Left Hand Access 57 57" High 24 24" Wide B Box Drawer B Box Drawer

File Drawer

Medium Grey paint

Locking

finish

MT3SBLH5724BBFL-

Specification Information

For non-locking towers, deduct \$60 from the list price for single and double door units or \$75 list for units with wardrobe. Subtitute the "L" suffix with a "N" within the pattern number to designate a non-locking unit, example (MT3SLH6424BBFN)

"M" drawers consisting of a box drawer body with a file drawer head are available by substituting any two "B" or any one "F" character within the pattern number, example (MT3SLH6424MFN). Multiple "M" drawers may be specified providing they equal the total modules available.

A 6" drawer, behind a cupboard door is available by adding the numeral 1 to the end of the pattern number, example (MT3SLH6424BBFL1)

Single door towers: Include (2) locks. Double door towers: Include (2) locks. Wardrobe towers: Include (3) locks. 15" wide Side Access Bookcase and Display towers: Include (1) lock. 24" wide Side Access Bookcase and Display towers: Include (2) locks

Note: 6" drawer behind doors are not available within the wardrobe portion of towers. Drawers behind doors can be specified with fronts painted in one of 6 accent colors. If an accent color is not selected the fronts will be painted black. Accent colors include, (MEY) Memo Yellow, (MRG) Marine Grey, (SFG) Seafoam Green, (REG) Robbins Egg Blue, (SSP) Sunset Pink and (KRD) Knoll Red

Note: Drawer behind door list pricing is as follows: 1=\$250

Application Notes

Hanging rails and other accessories are not included and must be ordered separately. Hanging rails are included for 24" and 30" wide lateral drawers only. (See Tower Accessories for pricing and order entry information)

Half depth adjustable shelves and coat hooks may be ordered separately allowing the cupboard area of the 15", 24" and 30" wide towers to support binders as well as shorter coats. (See Tower Accessories for pricing and order entry information)

Critical Dimensions

Dimensions under, **w**, **d** and **h** are actual to the nearest 1/16"

 $50^{\prime\prime},\,57^{\prime\prime}$ and $64^{\prime\prime}$ Tower Internal Dimensions

- Box and M drawer height: 45/16"
- Box and M drawer width: 121/16"
- Box and M drawer depth: 183/8"
- File drawer height: 91/4/
- File drawer width: 121/16"
- File drawer depth: 18³/8"
- Wide drawer height: 9%16"
- Wide drawer width: 20³/₄"
- Wide drawer depth: 22 1/8"

description	type	W	d	h	lock	pattern no.	P1	P2	Р3
57" High tower with three file drawers and door	left hand	237/8"	231/2"	56³/16"	Y	MT3WSLH5724FFFL	\$2,459.	\$2,828.	\$2,949.
and wardrobe (left hand shown)	right hand	23 7/8"	231/2"	563/16"	Y	MT3WSRH5724FFFL	2,459.	2,828.	2,949.



57" High tower with two box and one file drawer and door and wardrobe (left hand shown)

left hand	$23^{7/8}''$	$23^{1/2}''$	563/16"	Y	MT3WSLH5724BBFL	2,547.	2,929.	3,053.
right hand	237/8"	231/2"	563/16"	Y	MT3WSRH5724BBFL	2,547.	2,929.	3,053.



57" High tower with two box and two file drawers and door and wardrobe (left hand shown)

left hand	23 1/8"	$23^{1/2''}$	563/16"	Y	MT3WSLH5724BBFFL	2,677.	3,077.	3,210.
right hand	23 7/8"	231/2"	563/16"	Y	MT3WSRH5724BBFFL	2,677.	3,077.	3,210.



Order Code

MT3

SB

LH

57

24

В

В

F

NJ

Example: MT3SBLH5724BBFL-

57" High

24" Wide

Box Drawer

Box Drawer

File Drawer

Medium Grey paint

Locking

finish

Series 2 Morrison Front

Side Access Bookcase

Left Hand Access

Specification Information

non-locking unit, example

(MT3SLH6424BBFN)

For non-locking towers, deduct \$60

from the list price for single and

double door units or \$75 list for

units with wardrobe. Subtitute the

Note: 6" drawer behind doors are not available within the wardrobe portion of towers. Drawers behind

"L" suffix with a "N" within the pattern number to designate a

"M" drawers consisting of a box drawer body with a file drawer head are available by substituting any two "B" or any one "F" character within the pattern number, example (MT3SLH6424MFN). Multiple "M" drawers may be specified providing they equal the total modules available.

A 6" drawer, behind a cupboard door is available by adding the numeral 1 to the end of the pattern number, example (MT3SLH6424BBFL1)

Single door towers: Include (2) locks. Double door towers: Include (2) locks. Wardrobe towers: Include (3) locks. 15" wide Side Access Bookcase and Display towers: Include (1) lock. 24" wide Side Access Bookcase and Display towers: Include (2) locks

doors can be specified with fronts painted in one of 6 accent colors. If an accent color is not selected the fronts will be painted black. Accent colors include, (MEY) Memo Yellow, (MRG) Marine Grey, (SFG) Seafoam Green, (REG) Robbins Egg Blue, (SSP) Sunset Pink and (KRD) Knoll

Note: Drawer behind door list pricing is as follows: 1=\$250

Application Notes

Hanging rails and other accessories are not included and must be ordered separately. Hanging rails are included for 24" and 30" wide lateral drawers only. (See Tower Accessories for pricing and order entry information)

Half depth adjustable shelves and coat hooks may be ordered separately allowing the cupboard area of the 15", 24" and 30" wide towers to support binders as well as shorter coats. (See Tower Accessories for pricing and order entry information)

Critical Dimensions

Dimensions under, w, d and h are actual to the nearest 1/16'

50", 57" and 64" Tower Internal Dimensions

- Box and M drawer height: 45/16"
- Box and M drawer width: 121/16'
- Box and M drawer depth: 183/8"
- File drawer height: 91/4' • File drawer width: 12 1/16"
- File drawer depth: 183/8"
- Wide drawer height: 9%16"
- Wide drawer width: 203/4"
- Wide drawer depth: 22⁷/8"

description	type	W	d	h	lock	pattern no.	P1	P2	P3
57" High tower with two file drawers and door	left hand	237/8"	231/2"	56³/16"	Y	MT3WSLH5724FFL	\$2,057.	\$2,365.	\$2,467.
and wardrobe (left hand shown)	right hand	237/8"	231/2"	563/16"	Y	MT3WSRH5724FFL	2,057.	2,365.	2,467.



57'' High, Double Door tower with one wide $23^{7}/8''$ $23^{1}/2''$ $56^{3}/16''$ Y MT3D5724WL 2,144. 2,467. 2,573.



57" High, Double Door tower with two wide 23⁷/8" 23 ¹/2" 56³/16" Y **MT3D5724WWL** 2,529. 2,909. 3,034.



Order Code

Example: MT3SBLH5724BBFL-MT3 Series 2 Morrison Front SB Side Access Bookcase LH Left Hand Access 57 57" High 24 24" Wide В Box Drawer В Box Drawer F File Drawer Locking NJ Medium Grey paint

finish

Specification Information

For non-locking towers, deduct \$60 from the list price for single and double door units or \$75 list for units with wardrobe. Subtitute the "L" suffix with a "N"within the pattern number to designate a non-locking unit, example (MT3SLH6424BBFN)

"M" drawers consisting of a box drawer body with a file drawer head are available by substituting any two "B" or any one "F" character within the pattern number, example (MT3SLH6424MFN). Multiple "M" drawers may be specified providing they equal the total modules available.

A 6" drawer, behind a cupboard door is available by adding the numeral 1 to the end of the pattern number, example (MT3SLH6424BBFL1)

Single door towers: Include (2) locks. Double door towers: Include (2) locks. Wardrobe towers: Include (3) locks. 15" wide Side Access Bookcase and Display towers: Include (1) lock. 24" wide Side Access Bookcase and Display towers: Include (2) locks

Note: 6" drawer behind doors are not available within the wardrobe portion of towers. Drawers behind doors can be specified with fronts painted in one of 6 accent colors. If an accent color is not selected the fronts will be painted black. Accent colors include, (MEY) Memo Yellow, (MRG) Marine Grey, (SFG) Seafoam Green, (REG) Robbins Egg Blue, (SSP) Sunset Pink and (KRD) Knoll Red

Note: Drawer behind door list pricing is as follows: 1=\$250

Application Notes

Hanging rails and other accessories are not included and must be ordered separately. Hanging rails are included for 24" and 30" wide lateral drawers only. (See Tower Accessories for pricing and order entry information)

Half depth adjustable shelves and coat hooks may be ordered separately allowing the cupboard area of the 15", 24" and 30" wide towers to support binders as well as shorter coats. (See Tower Accessories for pricing and order entry information)

Critical Dimensions

Dimensions under, **w**, **d** and **h** are actual to the nearest 1/16"

 $50^{\prime\prime},\,57^{\prime\prime}$ and $64^{\prime\prime}$ Tower Internal Dimensions

- Box and M drawer height: 45/16"
- Box and M drawer width: 121/16"
- Box and M drawer depth: 183/8"
- File drawer height: 91/4'
- File drawer width: 121/16"
- File drawer depth: 18³/₈"
- Wide drawer height: 9%16"
- Wide drawer width: 203/4"
- Wide drawer depth: 22 1/8"

description	type	w	d	h	lock	pattern no.	P1	P2	Р3
64" High Double Door tower with one wide		237/8"	231/2"	635/16"	Y	MT3D6424WL	\$2,187.	\$2,296.	\$2,411.



MT3D6424WWL 64" High Double Door tower with two wide 231/2" 635/16" 2,595. 2.722. 2,858.



Order Code

Example: MT3SBLH5724BBFL-MT3 Series 2 Morrison Front SB Side Access Bookcase LH Left Hand Access 57 57" High 24 24" Wide В Box Drawer В Box Drawer F File Drawer Locking NJ Medium Grey paint finish

Specification Information

For non-locking towers, deduct \$60 from the list price for single and double door units or \$75 list for units with wardrobe. Subtitute the "L" suffix with a "N" within the pattern number to designate a non-locking unit, example (MT3SLH6424BBFN)

"M" drawers consisting of a box drawer body with a file drawer head are available by substituting any two "B" or any one "F" character within the pattern number, example (MT3SLH6424MFN). Multiple "M" drawers may be specified providing they equal the total modules available.

A 6" drawer, behind a cupboard door is available by adding the numeral 1 to the end of the pattern number, example (MT3SLH6424BBFL1)

Single door towers: Include (2) locks. Double door towers: Include (2) locks. Wardrobe towers: Include (3) locks. 15" wide Side Access Bookcase and Display towers: Include (1) lock. 24" wide Side Access Bookcase and Display towers: Include (2) locks

Note: 6" drawer behind doors are not available within the wardrobe portion of towers. Drawers behind doors can be specified with fronts painted in one of 6 accent colors. If an accent color is not selected the fronts will be painted black. Accent colors include, (MEY) Memo Yellow, (MRG) Marine Grey, (SFG) Seafoam Green, (REG) Robbins Egg Blue, (SSP) Sunset Pink and (KRD) Knoll

Note: Drawer behind door list pricing is as follows: 1=\$250

Application Notes

Hanging rails and other accessories are not included and must be ordered separately. Hanging rails are included for 24" and 30" wide lateral drawers only. (See Tower Accessories for pricing and order entry information)

Half depth adjustable shelves and coat hooks may be ordered separately allowing the cupboard area of the 15'', 24''' and 30'' wide towers to support binders as well as shorter coats. (See Tower Accessories for pricing and order entry information)

Critical Dimensions

Dimensions under, w, d and h are actual to the nearest 1/16'

50", 57" and 64" Tower Internal Dimensions

- Box and M drawer height: 45/16"
- Box and M drawer width: 121/16'
- Box and M drawer depth: 183/8"
- File drawer height: 91/4'
- File drawer width: 12 1/16"
- File drawer depth: 183/8"
- Wide drawer height: 9%16"
- Wide drawer width: 203/4"
- Wide drawer depth: 22⁷/8"

description	type	W	d	h	lock	pattern no.	P1	P2	Р3
64" High Side Access Bookcase with two box and	left hand	23 7/8"	23 1/2"	63 5/16"	Y	MT3WSBLH6424BBFL	\$2,649.	\$2,782.	\$2,921.
one file drawer with wardrobe (left hand shown)	right hand	23 7/8"	23 1/2"	63 5/16"	Y	MT3WSBRH6424BBFL	2,649.	2,782.	2,921.



64" High Side Access Bookcase with two file drawers with wardrobe (left hand shown)

left hand	$23^{7}/8''$	$23^{1}/_{2}''$	63 5/16"	Y	MT3WSBLH6424FFL	2,559.	2,688.	2,820.
right hand	23 7/8"	231/2"	63 5/16"	Y	MT3WSBRH6424FFL	2,559.	2,688.	2,820.



Order Code

Example: MT3SBLH5724BBFL-MT3 Series 2 Morrison Front SB Side Access Bookcase LH Left Hand Access 57" High 57 24 24" Wide В Box Drawer В Box Drawer F File Drawer Locking NJ Medium Grey paint finish

Specification Information

For non-locking towers, deduct \$60 from the list price for single and double door units or \$75 list for units with wardrobe. Subtitute the "L" suffix with a "N" within the pattern number to designate a non-locking unit, example (MT3SLH6424BBFN)

"M" drawers consisting of a box drawer body with a file drawer head are available by substituting any two "B" or any one "F" character within the pattern number, example (MT3SLH6424MFN). Multiple "M" drawers may be specified providing they equal the total modules available.

A 6" drawer, behind a cupboard door is available by adding the numeral 1 to the end of the pattern number, example (MT3SLH6424BBFL1)

Single door towers: Include (2) locks. Double door towers: Include (2) locks. Wardrobe towers: Include (3) locks. 15" wide Side Access Bookcase and Display towers: Include (1) lock. 24" wide Side Access Bookcase and Display towers: Include (2) locks

Note: 6" drawer behind doors are not available within the wardrobe portion of towers. Drawers behind doors can be specified with fronts painted in one of 6 accent colors. If an accent color is not selected the fronts will be painted black. Accent colors include, (MEY) Memo Yellow, (MRG) Marine Grey, (SFG) Seafoam Green, (REG) Robbins Egg Blue, (SSP) Sunset Pink and (KRD) Knoll

Note: Drawer behind door list pricing is as follows: 1=\$250

Application Notes

Hanging rails and other accessories are not included and must be ordered separately. Hanging rails are included for 24" and 30" wide lateral drawers only. (See Tower Accessories for pricing and order entry information)

Half depth adjustable shelves and coat hooks may be ordered separately allowing the cupboard area of the 15", 24" and 30" wide towers to support binders as well as shorter coats. (See Tower Accessories for pricing and order entry information)

Critical Dimensions

Dimensions under, w, d and h are actual to the nearest 1/16'

50", 57" and 64" Tower Internal Dimensions

- Box and M drawer height: 45/16"
- Box and M drawer width: 121/16'
- Box and M drawer depth: 183/8"
- File drawer height: 91/4'
- File drawer width: 12 1/16" File drawer depth: 183/8"
- Wide drawer height: 9%16"
- Wide drawer width: 203/4"
- Wide drawer depth: 22⁷/8"

description	type	W	d	h	lock	pattern no.	P1	P2	Р3
64" High Single Door tower with two wide	left hand	237/8"	231/2"	63 5/16"	Y	MT3SLH6424WWL	\$2,164.	\$2,273.	\$2,387.
drawers (left hand shown)	right hand	237/8"	231/2"	63 5/16"	Y	MT3SRH6424WWL	2,164.	2,273.	2,387.



64" High Sing	le Door tower	with wid	e drawer	(left
hand shown)				

left hand	$23^{7}/8''$	$23^{1}/2''$	63 5/16"	Y	MT3SLH6424WL	1,872.	1,965.	2,063.
right hand	237/8"	$23^{1}/2''$	63 5/16"	Y	MT3SRH6424WL	1,872.	1,965.	2,063.



Order Code

Example: MT3SBLH5724BBFL-MT3 Series 2 Morrison Front SB Side Access Bookcase LH Left Hand Access 57 57" High 24 24" Wide В Box Drawer В Box Drawer F File Drawer Locking NJ Medium Grey paint finish

Specification Information

For non-locking towers, deduct \$60 from the list price for single and double door units or \$75 list for units with wardrobe. Subtitute the "L" suffix with a "N" within the pattern number to designate a non-locking unit, example (MT3SLH6424BBFN)

"M" drawers consisting of a box drawer body with a file drawer head are available by substituting any two "B" or any one "F" character within the pattern number, example (MT3SLH6424MFN). Multiple "M" drawers may be specified providing they equal the total modules available.

A 6" drawer, behind a cupboard door is available by adding the numeral 1 to the end of the pattern number, example (MT3SLH6424BBFL1)

Single door towers: Include (2) locks. Double door towers: Include (2) locks. Wardrobe towers: Include (3) locks. 15" wide Side Access Bookcase and Display towers: Include (1) lock. 24" wide Side Access Bookcase and Display towers: Include (2) locks

Note: 6" drawer behind doors are not available within the wardrobe portion of towers. Drawers behind doors can be specified with fronts painted in one of 6 accent colors. If an accent color is not selected the fronts will be painted black. Accent colors include, (MEY) Memo Yellow, (MRG) Marine Grey, (SFG) Seafoam Green, (REG) Robbins Egg Blue, (SSP) Sunset Pink and (KRD) Knoll Red.

Note: Drawer behind door list pricing is as follows: 1=\$250

Application Notes

Hanging rails and other accessories are not included and must be ordered separately. Hanging rails are included for 24" and 30" wide lateral drawers only. (See Tower Accessories for pricing and order entry information)

Half depth adjustable shelves and coat hooks may be ordered separately allowing the cupboard area of the 15", 24" and 30" wide towers to support binders as well as shorter coats. (See Tower Accessories for pricing and order entry information)

Critical Dimensions

Dimensions under, **w**, **d** and **h** are actual to the nearest $\frac{1}{16}$ "

 $50^{\prime\prime},\,57^{\prime\prime}$ and $64^{\prime\prime}$ Tower Internal Dimensions

- Box and M drawer height: 45/16"
- Box and M drawer width: 12 1/16
- Box and M drawer depth: 183/8"
- File drawer height: 9¹/₄"
- File drawer width: 121/16"
- File drawer depth: 18³/₈"
- Wide drawer height: 9%16"
- Wide drawer width: 20³/₄"
- Wide drawer depth: 22%

Note: All towers are configured from the top down with standard combinations of box and file

126

description	type	W	d	h	lock	pattern no.	P1	P2	Р3
64" High tower with four file drawers and door	left hand	23 7/8"	231/2"	63 5/16"	Y	MT3WSLH6424FFFFL	\$2,769.	\$2,908.	\$3,052.
and wardrobe (left hand shown)	right hand	23 7/8"	231/2"	63 5/16"	Y	MT3WSRH6424FFFFL	2,769.	2,908.	3,052.



64" High tower with one box and two file drawers and door and wardrobe (left hand shown)

left hand	$23^{7}/8''$	$23^{1}/2''$	63 5/16"	Y	MT3WSLH6424BFFL	2,530.	2,656.	2,789.
right hand	237/8"	231/2"	63 5/16"	Y	MT3WSRH6424BFFL	2.530.	2,656.	2,789.



Order Code

Example: MT3SBLH5724BBFL-MT3 Series 2 Morrison Front SB Side Access Bookcase LH Left Hand Access 57 57" High 24 24" Wide В Box Drawer В Box Drawer F File Drawer Locking NJ Medium Grey paint finish

Specification Information

For non-locking towers, deduct \$60 from the list price for single and double door units or \$75 list for units with wardrobe. Subtitute the "L" suffix with a "N" within the pattern number to designate a non-locking unit, example (MT3SLH6424BBFN)

"M" drawers consisting of a box drawer body with a file drawer head are available by substituting any two "B" or any one "F" character within the pattern number, example (MT3SLH6424MFN). Multiple "M" drawers may be specified providing they equal the total modules available.

A 6" drawer, behind a cupboard door is available by adding the numeral 1 to the end of the pattern number, example (MT3SLH6424BBFL1)

Single door towers: Include (2) locks. Double door towers: Include (2) locks. Wardrobe towers: Include (3) locks. 15" wide Side Access Bookcase and Display towers: Include (1) lock. 24" wide Side Access Bookcase and Display towers: Include (2) locks

Note: 6" drawer behind doors are not available within the wardrobe portion of towers. Drawers behind doors can be specified with fronts painted in one of 6 accent colors. If an accent color is not selected the fronts will be painted black. Accent colors include, (MEY) Memo Yellow, (MRG) Marine Grey, (SFG) Seafoam Green, (REG) Robbins Egg Blue, (SSP) Sunset Pink and (KRD) Knoll Red.

Note: Drawer behind door list pricing is as follows: 1=\$250

Application Notes

Hanging rails and other accessories are not included and must be ordered separately. Hanging rails are included for 24" and 30" wide lateral drawers only. (See Tower Accessories for pricing and order entry information)

Half depth adjustable shelves and coat hooks may be ordered separately allowing the cupboard area of the 15", 24" and 30" wide towers to support binders as well as shorter coats. (See Tower Accessories for pricing and order entry information)

Critical Dimensions

Dimensions under, \mathbf{w} , \mathbf{d} and \mathbf{h} are actual to the nearest $^{1}\!/_{16}''$

 $50^{\prime\prime},\,57^{\prime\prime}$ and $64^{\prime\prime}$ Tower Internal Dimensions

- Box and M drawer height: 45/16"
- Box and M drawer width: 12 1/16
- Box and M drawer depth: 183/8"
- File drawer height: 9¹/₄
- File drawer width: 121/16"
- File drawer depth: 18³/₈"
- Wide drawer height: 9%16"
- Wide drawer width: 20³/₄"
- Wide drawer depth: 22 1/8"

description	type	W	d	h	lock	pattern no.	P1	P2	Р3
64" High tower with three file drawers and door	left hand	23 7/8"	231/2"	63 5/16"	Y	MT3WSLH6424FFFL	\$2,515.	\$2,640.	\$2,772.
and wardrobe (left hand shown)	right hand	23 7/8"	231/2"	635/16"	Y	MT3WSRH6424FFFL	2,515.	2,640.	2,772.



64" High tower with two box and one file drawer and door and wardrobe (left hand shown)

left hand	23 7/8"	$23^{1}/2''$	635/16"	Y	MT3WSLH6424BBFL	2,643.	2,773.	2,913.
right hand	237/8"	231/2"	635/16"	Y	MT3WSRH6424BBFL	2,643.	2,773.	2,913.



Order Code

Example: MT3SBLH5724BBFL-MT3 Series 2 Morrison Front SB Side Access Bookcase LH Left Hand Access 57 57" High 24 24" Wide В Box Drawer В Box Drawer F File Drawer Locking NJ Medium Grey paint finish

Specification Information

For non-locking towers, deduct \$60 from the list price for single and double door units or \$75 list for units with wardrobe. Subtitute the "L" suffix with a "N" within the pattern number to designate a non-locking unit, example (MT3SLH6424BBFN)

"M" drawers consisting of a box drawer body with a file drawer head are available by substituting any two "B" or any one "F" character within the pattern number, example (MT3SLH6424MFN). Multiple "M" drawers may be specified providing they equal the total modules available.

A 6" drawer, behind a cupboard door is available by adding the numeral 1 to the end of the pattern number, example (MT3SLH6424BBFL1)

Single door towers: Include (2) locks. Double door towers: Include (2) locks. Wardrobe towers: Include (3) locks. 15" wide Side Access Bookcase and Display towers: Include (1) lock. 24" wide Side Access Bookcase and Display towers: Include (2) locks

Note: 6" drawer behind doors are not available within the wardrobe portion of towers. Drawers behind doors can be specified with fronts painted in one of 6 accent colors. If an accent color is not selected the fronts will be painted black. Accent colors include, (MEY) Memo Yellow, (MRG) Marine Grey, (SFG) Seafoam Green, (REG) Robbins Egg Blue, (SSP) Sunset Pink and (KRD) Knoll

Note: Drawer behind door list pricing is as follows: 1=\$250

Application Notes

Hanging rails and other accessories are not included and must be ordered separately. Hanging rails are included for 24" and 30" wide lateral drawers only. (See Tower Accessories for pricing and order entry information)

Half depth adjustable shelves and coat hooks may be ordered separately allowing the cupboard area of the 15", 24" and 30" wide towers to support binders as well as shorter coats. (See Tower Accessories for pricing and order entry information)

Critical Dimensions

Dimensions under, w, d and h are actual to the nearest 1/16'

50", 57" and 64" Tower Internal Dimensions

- Box and M drawer height: 45/16"
- Box and M drawer width: 121/16'
- Box and M drawer depth: 183/8"
- File drawer height: 91/4'
- File drawer width: 12 1/16" File drawer depth: 183/8"
- Wide drawer height: 9%16"
- Wide drawer width: 203/4"
- Wide drawer depth: 22⁷/8"

description	type	W	d	h	lock	pattern no.	P1	P2	Р3
64" High tower with two box and two file drawers	left hand	23 7/8"	231/2"	63 5/16"	Y	MT3WSLH6424BBFFL	\$2,733.	\$2,869.	\$3,013.
and door and wardrobe (left hand shown)	right hand	237/8"	231/2"	63 5/16"	Y	MT3WSRH6424BBFFL	2,733.	2,869.	3,013.



64" High tower with two file drawers and door and wardrobe (left hand shown)

left hand	$23^{7}/8''$	$23^{1}/2''$	63 5/16"	Y	MT3WSLH6424FFL	2,124.	2,229.	2,341.
right hand	237/8"	231/2"	63 5/16"	Y	MT3WSRH6424FFL	2,124.	2,229.	2,341.



Order Code

Example: MT3SBLH5724BBFL-MT3 Series 2 Morrison Front SB Side Access Bookcase LH Left Hand Access 57 57" High 24 24" Wide В Box Drawer В Box Drawer F File Drawer Locking NJ Medium Grey paint finish

Specification Information

For non-locking towers, deduct \$60 from the list price for single and double door units or \$75 list for units with wardrobe. Subtitute the "L" suffix with a "N" within the pattern number to designate a non-locking unit, example (MT3SLH6424BBFN)

"M" drawers consisting of a box drawer body with a file drawer head are available by substituting any two "B" or any one "F" character within the pattern number, example (MT3SLH6424MFN). Multiple "M" drawers may be specified providing they equal the total modules available.

A 6" drawer, behind a cupboard door is available by adding the numeral 1 to the end of the pattern number, example (MT3SLH6424BBFL1)

Single door towers: Include (2) locks. Double door towers: Include (2) locks. Wardrobe towers: Include (3) locks. 15" wide Side Access Bookcase and Display towers: Include (1) lock. 24" wide Side Access Bookcase and Display towers: Include (2) locks

Note: 6" drawer behind doors are not available within the wardrobe portion of towers. Drawers behind doors can be specified with fronts painted in one of 6 accent colors. If an accent color is not selected the fronts will be painted black. Accent colors include, (MEY) Memo Yellow, (MRG) Marine Grey, (SFG) Seafoam Green, (REG) Robbins Egg Blue, (SSP) Sunset Pink and (KRD) Knoll

Note: Drawer behind door list pricing is as follows: 1=\$250

Application Notes

Hanging rails and other accessories are not included and must be ordered separately. Hanging rails are included for 24" and 30" wide lateral drawers only. (See Tower Accessories for pricing and order entry information)

Half depth adjustable shelves and coat hooks may be ordered separately allowing the cupboard area of the 15", 24" and 30" wide towers to support binders as well as shorter coats. (See Tower Accessories for pricing and order entry information)

Critical Dimensions

Dimensions under, w, d and h are actual to the nearest 1/16'

50", 57" and 64" Tower Internal Dimensions

- Box and M drawer height: 45/16"
- Box and M drawer width: 121/16'
- Box and M drawer depth: 183/8"
- File drawer height: 91/4'
- File drawer width: 12 1/16" File drawer depth: 183/8"
- Wide drawer height: 9%16"
- Wide drawer width: 203/4"
- Wide drawer depth: 22⁷/8"

description	type	W	d	h	lock	pattern no.	P1	P2	P3
64" High Display tower with two box and one file	left hand	237/8"	231/2"	635/16"	Y	MT3WBDLH6424BBFL	\$2,673.	\$2,807.	\$2,949.
drawer and wardrobe (left hand shown)	right hand	237/8"	231/2"	635/16"	Y	MT3WBDRH6424BBFL	2,673.	2,807.	2,949.



64" High Display tower with two file drawers and	left hand	237/8"	$23^{1}/2''$	63 5/16"	Y	MT3WBDLH6424FFL	2,582.	2,712.	2,846.
wardrobe (left hand shown)	right hand	237/8"	$23^{1}/2''$	63 5/16"	Y	MT3WBDRH6424FFL	2,582.	2,712.	2,846.



Order Code

Example: MT3SBLH5724BBFL-MT3 Series 2 Morrison Front SB Side Access Bookcase LH Left Hand Access 57 57" High 24 24" Wide В Box Drawer В Box Drawer F File Drawer Locking NJ Medium Grey paint finish

Specification Information

For non-locking towers, deduct \$60 from the list price for single and double door units or \$75 list for units with wardrobe. Subtitute the "L" suffix with a "N" within the pattern number to designate a non-locking unit, example (MT3SLH6424BBFN)

"M" drawers consisting of a box drawer body with a file drawer head are available by substituting any two "B" or any one "F" character within the pattern number, example (MT3SLH6424MFN). Multiple "M" drawers may be specified providing they equal the total modules available.

A 6" drawer, behind a cupboard door is available by adding the numeral 1 to the end of the pattern number, example (MT3SLH6424BBFL1)

Single door towers: Include (2) locks. Double door towers: Include (2) locks. Wardrobe towers: Include (3) locks. 15" wide Side Access Bookcase and Display towers: Include (1) lock. 24" wide Side Access Bookcase and Display towers: Include (2) locks

Note: 6" drawer behind doors are not available within the wardrobe portion of towers. Drawers behind doors can be specified with fronts painted in one of 6 accent colors. If an accent color is not selected the fronts will be painted black. Accent colors include, (MEY) Memo Yellow, (MRG) Marine Grey, (SFG) Seafoam Green, (REG) Robbins Egg Blue, (SSP) Sunset Pink and (KRD) Knoll

Note: Drawer behind door list pricing is as follows: 1=\$250

Application Notes

Hanging rails and other accessories are not included and must be ordered separately. Hanging rails are included for 24" and 30" wide lateral drawers only. (See Tower Accessories for pricing and order entry information)

Half depth adjustable shelves and coat hooks may be ordered separately allowing the cupboard area of the 15", 24" and 30" wide towers to support binders as well as shorter coats. (See Tower Accessories for pricing and order entry information)

Critical Dimensions

Dimensions under, w, d and h are actual to the nearest 1/16"

50", 57" and 64" Tower Internal Dimensions

- Box and M drawer height: 45/16"
- Box and M drawer width: 121/16'
- Box and M drawer depth: 183/8"
- File drawer height: 91/4'
- File drawer width: 12 1/16"
- File drawer depth: 183/8"
- Wide drawer height: 9%16"
- Wide drawer width: 203/4"
- Wide drawer depth: 22⁷/8"

description	type	W	d	h	lock	pattern no.	P1	P2	Р3
50" High Double Door tower with one wide		297/8"	231/2"	485/16"	Y	MT3D5030WL	\$2,414.	\$2,534.	\$2,661.

297/8"

231/2"

485/16"

drawer



24" and 30" wide double door cabinets may be ordered with a grommet option located in the back of the case by adding a "G" between the 4th and 5th character of the pattern number, example (MT3DG6424WL). Add \$100 list for this option. Note: By adding a "G" option, the cabinet will also receive AV hinged doors.

50" High Double Door tower with two wide



24" and 30" wide double door cabinets may be ordered with a grommet option located in the back of the case by adding a "G" between the 4th and 5th character of the pattern number, example (MT3DG6424WL). Add \$100 list for this option. Note: By adding a "G" option, the cabinet will also receive AV hinged doors.

MT3D5030WWL

50" High tower with two box and one file drawer and door and wardrobe (left hand shown)

left hand	297/8"	$23^{1}/2''$	485/16"	Y	MT3WSLH5030BBFL	2,400.	2,518.	2,646.
right hand	297/8"	231/2"	485/16"	Y	MT3WSRH5030BBFL	2,400.	2,518.	2,646.



Order Code

Example: DT3WSBL5730BBFL-MT3 Series 2 Morrison Front WS Wardrobe and Single Doors LH Left Hand Access 57 57" High 30 30" Wide В Box Drawer В Box Drawer F File Drawer Locking NJ Medium Grey paint finish

Specification Information

For non-locking towers, deduct \$60 from the list price for single and double door units or \$75 for units with wardobe. Subtitute the "L" suffix with a "N" within the pattern number to designate a non-locking

unit, example (MT3WSLH5030BBF**N**)

"M" drawers consisting of a box drawer body with a file drawer head are available by substituting any two "B" or any one "F" character within the pattern number, example (MT3WSLH5030MFN). Multiple "M" drawers may be specified providing they equal the total modules available.

A 6" drawer, behind a cupboard door is available by adding the numeral 1to the end of the pattern number, example (MT3WSLH5030BBFL1)

Single door towers: Include (2) locks. Double door towers: Include (2) locks. Wardrobe towers: Include (3) locks. 15" wide Side Access Bookcase and Display towers: Include (1) lock. 24" wide Side Access Bookcase and Display towers: Include (2) locks

Note: 6" drawer behind doors are not available within the wardrobe portion of towers. Drawers behind doors can be specified with fronts painted in one of 6 accent colors. If an accent color is not selected the fronts will be painted black. Accent colors include, (MEY) Memo Yellow, (MRG) Marine Grey, (SFG) Seafoam Green, (REG) Robbins Egg Blue, (SSP) Sunset Pink and (KRD) Knoll

Note: Drawer behind the doors list price is as follows: 1=\$250

Application Notes

Hanging rails and other accessories are not included and must be ordered separately. Hanging rails are included with 24" and 30" wide lateral drawers only. (See Tower Accessories for pricing and order entry information)

Half depth adjustable shelves and coat hooks may be ordered separately allowing the cupboard area of the 15", 24" and 30" wide towers to support binders as well as shorter coats. (See Tower Accessories for pricing and order entry information)

Critical Dimensions

2,889.

3,034.

Dimensions under, w, d and h are actual to the nearest 1/16

50", 57" and 64" Tower Internal

- Box and M drawer height: 4⁵/16"
- Box and M drawer width: 121/16'
- Box and M drawer depth: 183/8"
- File drawer height: 9¹/₄
- File drawer width: 121/16"
- File drawer depth: 183/8"
- Wide drawer height: 9%16"
- Wide drawer width: 20³/₄"
- Wide drawer depth: 227/8"

description	type	W	d	h	lock	pattern no.	P1	P2	P3
50" High tower with two file drawers and door	left hand	297/8"	231/2"	485/16"	Y	MT3WSLH5030FFL	\$2,221.	\$2,330.	\$2,447.
and wardrobe (left hand shown)	right hand	297/8"	231/2"	485/16"	Y	MT3WSRH5030FFL	2,221.	2,330.	2,447.



50" High tower with three file drawers and door and wardrobe (left hand shown)

left hand	297/8"	$23^{1}/2''$	485/16"	Y	MT3WSLH5030FFFL	2,443.	2,564.	2,694.
right hand	297/9"	231/2"	485/16"	Y	MT3WSRH5030FFFI	2 443	2 564	2 694



50" High tower with one box and two file drawers and door and wardrobe (left hand shown)

left hand	$29^{7}/8''$	$23^{1}/2''$	485/16"	Y	MT3WSLH5030BFFL	2,421.	2,543.	2,669.
right hand	297/8"	231/2"	485/16"	Y	MT3WSRH5030BFFL	2.421.	2.543.	2,669.



Order Code

Example: DT3WSBL5730BBFL-MT3 Series 2 Morrison Front WS Wardrobe and Single Doors LH Left Hand Access 57 57" High 30 30" Wide В Box Drawer В Box Drawer File Drawer Locking NJ Medium Grey paint finish

Specification Information

For non-locking towers, deduct \$60 from the list price for single and double door units or \$75 for units with wardobe. Subtitute the "L" suffix with a "N" within the pattern number to designate a non-locking unit, example (MT3WSLH5030BBF**N**)

"M" drawers consisting of a box drawer body with a file drawer head are available by substituting any two "B" or any one "F" character within the pattern number, example (MT3WSLH5030MFN). Multiple "M" drawers may be specified providing they equal the total modules available.

A 6" drawer, behind a cupboard door is available by adding the numeral 1to the end of the pattern number, example (MT3WSLH5030BBFL1)

Single door towers: Include (2) locks. Double door towers: Include (2) locks. Wardrobe towers: Include (3) locks. 15" wide Side Access Bookcase and Display towers: Include (1) lock. 24" wide Side Access Bookcase and Display towers: Include (2) locks

Note: 6" drawer behind doors are not available within the wardrobe portion of towers. Drawers behind doors can be specified with fronts painted in one of 6 accent colors. If an accent color is not selected the fronts will be painted black. Accent colors include, (MEY) Memo Yellow, (MRG) Marine Grey, (SFG) Seafoam Green, (REG) Robbins Egg Blue, (SSP) Sunset Pink and (KRD) Knoll

Note: Drawer behind the doors list price is as follows: 1=\$250

Application Notes

Hanging rails and other accessories are not included and must be ordered separately. Hanging rails are included with 24" and 30" wide lateral drawers only. (See Tower Accessories for pricing and order entry information)

Half depth adjustable shelves and coat hooks may be ordered separately allowing the cupboard area of the 15", 24" and 30" wide towers to support binders as well as shorter coats. (See Tower Accessories for pricing and order entry information)

Critical Dimensions

Dimensions under, w, d and h are actual to the nearest 1/16

50", 57" and 64" Tower Internal

- Box and M drawer height: 4⁵/16"
- Box and M drawer width: 121/16'
- Box and M drawer depth: 183/8"
- File drawer height: 9¹/₄/
- File drawer width: 121/16"
- File drawer depth: 183/8"
- Wide drawer height: 9%16"
- Wide drawer width: 20³/₄"
- Wide drawer depth: 227/8"

description	type	W	d	h	lock	pattern no.	P1	P2	Р3
50" High tower with two box and two file drawers	left hand	297/8"	231/2"	485/16"	Y	MT3WSLH5030BBFFL	\$2,660.	\$2,793.	\$2,933.
and door and wardrobe (left hand shown)	right hand	297/8"	231/2"	485/16"	Y	MT3WSRH5030BBFFL	2,660.	2,793.	2,933.



57"	High	tower	with t	wo box	and t	two file	drawers
				e (left			

left hand	297/8"	$23^{1}/2''$	56³/16"	Y	MT3WSLH5730BBFFL	2,728.	3,138.	3,273.
right hand	297/8"	231/2"	563/16"	Y	MT3WSRH5730BBFFL	2,728.	3,138.	3,273.



Order Code

Example: DT3WSBL5730BBFL-Series 2 Morrison Front MT3 WS Wardrobe and Single Doors LH Left Hand Access 57 57" High 30 30" Wide В Box Drawer В Box Drawer F File Drawer Locking NJ Medium Grey paint finish

Specification Information

For non-locking towers, deduct \$60 from the list price for single and double door units or \$75 for units with wardobe. Subtitute the "L" suffix with a "N" within the pattern number to designate a non-locking unit, example (MT3WSLH5030BBF**N**)

"M" drawers consisting of a box drawer body with a file drawer head are available by substituting any two "B" or any one "F" character within the pattern number, example (MT3WSLH5030MFN). Multiple "M" drawers may be specified providing they equal the total modules available.

A 6" drawer, behind a cupboard door is available by adding the numeral 1to the end of the pattern number, example (MT3WSLH5030BBFL1)

Single door towers: Include (2) locks. Double door towers: Include (2) locks. Wardrobe towers: Include (3) locks. 15" wide Side Access Bookcase and Display towers: Include (1) lock. 24" wide Side Access Bookcase and Display towers: Include (2) locks

Note: 6" drawer behind doors are not available within the wardrobe portion of towers. Drawers behind doors can be specified with fronts painted in one of 6 accent colors. If an accent color is not selected the fronts will be painted black. Accent colors include, (MEY) Memo Yellow, (MRG) Marine Grey, (SFG) Seafoam Green, (REG) Robbins Egg Blue, (SSP) Sunset Pink and (KRD) Knoll

Note: Drawer behind the doors list price is as follows: 1=\$250

Application Notes

Hanging rails and other accessories are not included and must be ordered separately. Hanging rails are included with 24" and 30" wide lateral drawers only. (See Tower Accessories for pricing and order entry information)

Half depth adjustable shelves and coat hooks may be ordered separately allowing the cupboard area of the 15", 24" and 30" wide towers to support binders as well as shorter coats. (See Tower Accessories for pricing and order entry information)

Critical Dimensions

Dimensions under, w, d and h are actual to the nearest 1/16

50", 57" and 64" Tower Internal

- Box and M drawer height: 4⁵/16"
- Box and M drawer width: 121/16'
- Box and M drawer depth: 183/8"
- File drawer height: 9¹/₄/
- File drawer width: 121/16"
- File drawer depth: 183/8"
- Wide drawer height: 9%16"
- Wide drawer width: 20³/₄"
- Wide drawer depth: 227/8"

description	type	W	d	h	lock	pattern no.	P1	P2	P3
57" High tower with two box and one file drawer	left hand	297/8"	231/2"	56³/16"	Y	MT3WSLH5730BBFL	\$2,514.	\$2,890.	\$3,016.
and door and wardrobe (left hand shown)	right hand	297/8"	231/2"	563/16"	Y	MT3WSRH5730BBFL	2,514.	2,890.	3,016.



57" High tower with one box and two file drawers	left hand	297/8"	$23^{1}/2''$	563/16"	Y	MT3WSLH5730BFFL	2,520.	2,900.	3,023.
and door and wardrobe (left hand shown)	right hand	297/8"	231/2"	563/16"	Y	MT3WSRH5730BFFL	2,520.	2,900.	3,023.



57" High tower with three file drawers and door and wardrobe (left hand shown)

left hand	297/8''	$23^{1}/2''$	56³/16"	Y	MT3WSLH5730FFFL	2,513.	2,889.	3,013.
right hand	297/8"	$23^{1}/2''$	563/16"	Y	MT3WSRH5730FFFL	2,513.	2,889.	3,013.



Order Code

Example: DT3WSBL5730BBFL-Series 2 Morrison Front MT3 WS Wardrobe and Single Doors LH Left Hand Access 57 57" High 30 30" Wide В Box Drawer В Box Drawer F File Drawer Locking NJ Medium Grey paint finish

Specification Information

For non-locking towers, deduct \$60 from the list price for single and double door units or \$75 for units with wardobe. Subtitute the "L" suffix with a "N" within the pattern number to designate a non-locking unit, example (MT3WSLH5030BBF**N**)

"M" drawers consisting of a box drawer body with a file drawer head are available by substituting any two "B" or any one "F" character within the pattern number, example (MT3WSLH5030MFN). Multiple "M" drawers may be specified providing they equal the total modules available.

A 6" drawer, behind a cupboard door is available by adding the numeral 1to the end of the pattern number, example (MT3WSLH5030BBFL1)

Single door towers: Include (2) locks. Double door towers: Include (2) locks. Wardrobe towers: Include (3) locks. 15" wide Side Access Bookcase and Display towers: Include (1) lock. 24" wide Side Access Bookcase and Display towers: Include (2) locks

Note: 6" drawer behind doors are not available within the wardrobe portion of towers. Drawers behind doors can be specified with fronts painted in one of 6 accent colors. If an accent color is not selected the fronts will be painted black. Accent colors include, (MEY) Memo Yellow, (MRG) Marine Grey, (SFG) Seafoam Green, (REG) Robbins Egg Blue, (SSP) Sunset Pink and (KRD) Knoll

Note: Drawer behind the doors list price is as follows: 1=\$250

Application Notes

Hanging rails and other accessories are not included and must be ordered separately. Hanging rails are included with 24" and 30" wide lateral drawers only. (See Tower Accessories for pricing and order entry information)

Half depth adjustable shelves and coat hooks may be ordered separately allowing the cupboard area of the 15'', 24''' and 30'' wide towers to support binders as well as shorter coats. (See Tower Accessories for pricing and order entry information)

Critical Dimensions

Dimensions under, w, d and h are actual to the nearest 1/16

50", 57" and 64" Tower Internal

- Box and M drawer height: 4⁵/16"
- Box and M drawer width: 121/16'
- Box and M drawer depth: 183/8"
- File drawer height: 9¹/₄/
- File drawer width: 121/16"
- File drawer depth: 183/8"
- Wide drawer height: 9%16"
- Wide drawer width: 20³/₄"
- Wide drawer depth: 227/8"

297/8"

297/8"

23 1/2"

23 1/2"

563/16"

563/16"

description	type	W	d	h	lock	pattern no.	P1	P2	Р3
57" High tower with two file drawers and door	left hand	297/8"	23 1/2"	56³/16"	Y	MT3WSLH5730FFL	\$2,337.	\$2,688.	\$2,804.
and wardrobe (left hand shown)	right hand	297/8"	23 1/2"	56³/16"	Y	MT3WSRH5730FFL	2.337.	2,688.	2.804.



57" High Double Door tower with one wide drawer



24" and 30" wide double door cabinets may be ordered with a grommet option located in the back of the case by adding a "G" between the 4th and 5th character of the pattern number, example (MT3DG6424WL). Add \$100 list for this option. Note: By adding a "G" option, the cabinet will also receive AV hinged doors.

MT3D5730WL

MT3D5730WWL

57" High Double Door tower with two wide drawers



24" and 30" wide double door cabinets may be ordered with a grommet option located in the back of the case by adding a "G" between the 4th and 5th character of the pattern number, example (MT3DG6424WL). Add \$100 list for this option. Note: By adding a "G" option, the cabinet will also receive AV hinged doors.

Order Code

Example: DT3WSBL5730BBFL-MT3 Series 2 Morrison Front WS Wardrobe and Single Doors LH Left Hand Access 57 57" High 30 30" Wide В Box Drawer В Box Drawer F File Drawer Locking NJ Medium Grey paint finish

Specification Information

For non-locking towers, deduct \$60 from the list price for single and double door units or \$75 for units with wardobe. Subtitute the "L" suffix with a "N" within the pattern number to designate a non-locking unit, example (MT3WSLH5030BBFN)

"M" drawers consisting of a box drawer body with a file drawer head are available by substituting any two "B" or any one "F" character within the pattern number, example (MT3WSLH5030MFN). Multiple "M" drawers may be specified providing they equal the total modules available.

A 6" drawer, behind a cupboard door is available by adding the numeral 1to the end of the pattern number, example (MT3WSLH5030BBFL1)

Single door towers: Include (2) locks. Double door towers: Include (2) locks. Wardrobe towers: Include (3) locks. 15" wide Side Access Bookcase and Display towers: Include (1) lock. 24" wide Side Access Bookcase and Display towers: Include (2) locks

Note: 6" drawer behind doors are not available within the wardrobe portion of towers. Drawers behind doors can be specified with fronts painted in one of 6 accent colors. If an accent color is not selected the fronts will be painted black. Accent colors include, (MEY) Memo Yellow, (MRG) Marine Grey, (SFG) Seafoam Green, (REG) Robbins Egg Blue, (SSP) Sunset Pink and (KRD) Knoll

Note: Drawer behind the doors list price is as follows: 1=\$250

Application Notes

Hanging rails and other accessories are not included and must be ordered separately. Hanging rails are included with 24" and 30" wide lateral drawers only. (See Tower Accessories for pricing and order entry information)

Half depth adjustable shelves and coat hooks may be ordered separately allowing the cupboard area of the 15", 24" and 30" wide towers to support binders as well as shorter coats. (See Tower Accessories for pricing and order entry information)

Critical Dimensions

2.477.

3,016.

2.848.

3,467

2.970.

Dimensions under, **w**, **d** and **h** are actual to the nearest ½16"

 $50^{\prime\prime},\,57^{\prime\prime}$ and $64^{\prime\prime}$ Tower Internal Dimensions

- Box and M drawer height: 45/16"
- Box and M drawer width: 12¹/16"
- Box and M drawer depth: 18³/₈"
- File drawer height: 9¹/₄/₄
- File drawer width: 12 1/16"
- File drawer depth: 18³/8"
- Wide drawer height: 9%16"
- Wide drawer width: 20³/₄"
- Wide drawer depth: 22 1/8"

description	type	W	d	h	lock	pattern no.	P1	P2	P3
64" High Double Door tower with one wide		297/8"	231/2"	63 5/16"	Y	MT3D6430WL	\$2,530.	\$2,656.	\$2,789.

drawer



24" and 30" wide double door cabinets may be ordered with a grommet option located in the back of the case by adding a "G" between the 4th and 5th character of the pattern number, example (MT3DG6424WL). Add \$100 list for this option. Note: By adding a "G" option, the cabinet will also receive AV hinged doors.

64" High Double Door tower with two wide

231/2"

63 5/16"

MT3D6430WWL

3,036.

3,188.

3,348.

drawers



24" and 30" wide double door cabinets may be ordered with a grommet option located in the back of the case by adding a "G" between the 4th and 5th character of the pattern number, example (MT3DG6424WL). Add \$100 list for this option. Note: By adding a "G" option, the cabinet will also receive AV hinged doors.

Order Code

Example: DT3WSBL5730BBFL-MT3 Series 2 Morrison Front WS Wardrobe and Single Doors LH Left Hand Access 57 57" High 30 30" Wide В Box Drawer В Box Drawer F File Drawer Locking NJ Medium Grey paint finish

Specification Information

For non-locking towers, deduct \$60 from the list price for single and double door units or \$75 for units with wardobe. Subtitute the "L" suffix with a "N" within the pattern number to designate a non-locking unit, example (MT3WSLH5030BBF**N**)

"M" drawers consisting of a box drawer body with a file drawer head are available by substituting any two "B" or any one "F" character within the pattern number, example (MT3WSLH5030MFN). Multiple "M" drawers may be specified providing they equal the total modules available.

A 6" drawer, behind a cupboard door is available by adding the numeral 1to the end of the pattern number, example (MT3WSLH5030BBFL1)

Single door towers: Include (2) locks. Double door towers: Include (2) locks. Wardrobe towers: Include (3) locks. 15" wide Side Access Bookcase and Display towers: Include (1) lock. 24" wide Side Access Bookcase and Display towers: Include (2) locks

Note: 6" drawer behind doors are not available within the wardrobe portion of towers. Drawers behind doors can be specified with fronts painted in one of 6 accent colors. If an accent color is not selected the fronts will be painted black. Accent colors include, (MEY) Memo Yellow, (MRG) Marine Grey, (SFG) Seafoam Green, (REG) Robbins Egg Blue, (SSP) Sunset Pink and (KRD) Knoll

Note: Drawer behind the doors list price is as follows: 1=\$250

Application Notes

Hanging rails and other accessories are not included and must be ordered separately. Hanging rails are included with 24" and 30" wide lateral drawers only. (See Tower Accessories for pricing and order entry information)

Half depth adjustable shelves and coat hooks may be ordered separately allowing the cupboard area of the 15", 24" and 30" wide towers to support binders as well as shorter coats. (See Tower Accessories for pricing and order entry information)

Critical Dimensions

Dimensions under, w, d and h are actual to the nearest 1/16

50", 57" and 64" Tower Internal

- Box and M drawer height: 4⁵/16"
- Box and M drawer width: 121/16'
- Box and M drawer depth: 183/8"
- File drawer height: 9¹/₄
- File drawer width: 121/16"
- File drawer depth: 183/8"
- Wide drawer height: 9%16"
- Wide drawer width: 203/4"
- Wide drawer depth: 227/8"

Note: All towers are configured from the top down with standard combinations of box and file

drawers.

description	type	W	d	h	lock	pattern no.	P1	P2	Р3
64" High tower with two box and one file drawer	left hand	297/8"	231/2"	63 5/16"	Y	MT3WSLH6430BBFL	\$2,559.	\$2,688.	\$2,820.
and door and wardrobe (left hand shown)	right hand	297/8"	231/2"	635/16"	Y	MT3WSRH6430BBFL	2,559.	2,688.	2,820.



64" High tower with two file drawers and door and wardrobe (left hand shown)

left hand	$29^{7}/8''$	$23^{1}/2''$	635/16"	Y	MT3WSLH6430FFL	2,386.	2,505.	2,630.
right hand	297/8"	231/2"	635/16"	Y	MT3WSRH6430FFL	2,386.	2,505.	2,630.



Order Code

Example: DT3WSBL5730BBFL-MT3 Series 2 Morrison Front WS Wardrobe and Single Doors LH Left Hand Access 57 57" High 30 30" Wide В Box Drawer В Box Drawer F File Drawer Locking NJ Medium Grey paint finish

Specification Information

For non-locking towers, deduct \$60 from the list price for single and double door units or \$75 for units with wardobe. Subtitute the "L" suffix with a "N" within the pattern number to designate a non-locking unit, example (MT3WSLH5030BBF**N**)

"M" drawers consisting of a box drawer body with a file drawer head are available by substituting any two "B" or any one "F" character within the pattern number, example (MT3WSLH5030MFN). Multiple "M" drawers may be specified providing they equal the total modules available.

A 6" drawer, behind a cupboard door is available by adding the numeral 1to the end of the pattern number, example (MT3WSLH5030BBFL1)

Single door towers: Include (2) locks. Double door towers: Include (2) locks. Wardrobe towers: Include (3) locks. 15" wide Side Access Bookcase and Display towers: Include (1) lock. 24" wide Side Access Bookcase and Display towers: Include (2) locks

Note: 6" drawer behind doors are not available within the wardrobe portion of towers. Drawers behind doors can be specified with fronts painted in one of 6 accent colors. If an accent color is not selected the fronts will be painted black. Accent colors include, (MEY) Memo Yellow, (MRG) Marine Grey, (SFG) Seafoam Green, (REG) Robbins Egg Blue, (SSP) Sunset Pink and (KRD) Knoll

Note: Drawer behind the doors list price is as follows: 1=\$250

Application Notes

Hanging rails and other accessories are not included and must be ordered separately. Hanging rails are included with 24" and 30" wide lateral drawers only. (See Tower Accessories for pricing and order entry information)

Half depth adjustable shelves and coat hooks may be ordered separately allowing the cupboard area of the 15", 24" and 30" wide towers to support binders as well as shorter coats. (See Tower Accessories for pricing and order entry information)

Critical Dimensions

Dimensions under, w, d and h are actual to the nearest 1/16

50", 57" and 64" Tower Internal

- Box and M drawer height: 4⁵/16"
- Box and M drawer width: 121/16'
- Box and M drawer depth: 183/8"
- File drawer height: 9¹/₄/
- File drawer width: 121/16" File drawer depth: 183/8"
- Wide drawer height: 9%16"
- Wide drawer width: 20³/₄"
- Wide drawer depth: 227/8"

description	type	W	d	h	lock	pattern no.	P1	P2	Р3
64" High tower with three file drawers and door	left hand	297/8"	231/2"	63 5/16"	Y	MT3WSLH6430FFFL	\$2,582.	\$2,712.	\$2,846.
and wardrobe (left hand shown)	right hand	297/8"	231/2"	635/16"	Y	MT3WSRH6430FFFL	2,582.	2,712.	2,846.



64" High tower with one box and two file drawers and door and wardrobe (left hand shown)

left hand	297/8"	$23^{1}/2''$	63 5/16"	Y	MT3WSLH6430BFFL	2,595.	2,722.	2,858.
right hand	297/8"	231/2"	63 5/16"	Y	MT3WSRH6430BFFL	2,595.	2,722.	2,858.



Order Code

Example: DT3WSBL5730BBFL-MT3 Series 2 Morrison Front WS Wardrobe and Single Doors LH Left Hand Access 57 57" High 30 30" Wide В Box Drawer В Box Drawer F File Drawer Locking NJ Medium Grey paint finish

Specification Information

For non-locking towers, deduct \$60 from the list price for single and double door units or \$75 for units with wardobe. Subtitute the "L" suffix with a "N" within the pattern number to designate a non-locking unit, example (MT3WSLH5030BBF**N**)

"M" drawers consisting of a box drawer body with a file drawer head are available by substituting any two "B" or any one "F" character within the pattern number, example (MT3WSLH5030MFN). Multiple "M" drawers may be specified providing they equal the total modules available.

A 6" drawer, behind a cupboard door is available by adding the numeral 1to the end of the pattern number, example (MT3WSLH5030BBFL1)

Single door towers: Include (2) locks. Double door towers: Include (2) locks. Wardrobe towers: Include (3) locks. 15" wide Side Access Bookcase and Display towers: Include (1) lock. 24" wide Side Access Bookcase and Display towers: Include (2) locks

Note: 6" drawer behind doors are not available within the wardrobe portion of towers. Drawers behind doors can be specified with fronts painted in one of 6 accent colors. If an accent color is not selected the fronts will be painted black. Accent colors include, (MEY) Memo Yellow, (MRG) Marine Grey, (SFG) Seafoam Green, (REG) Robbins Egg Blue, (SSP) Sunset Pink and (KRD) Knoll

Note: Drawer behind the doors list price is as follows: 1=\$250

Application Notes

Hanging rails and other accessories are not included and must be ordered separately. Hanging rails are included with 24" and 30" wide lateral drawers only. (See Tower Accessories for pricing and order entry information)

Half depth adjustable shelves and coat hooks may be ordered separately allowing the cupboard area of the 15", 24" and 30" wide towers to support binders as well as shorter coats. (See Tower Accessories for pricing and order entry information)

Critical Dimensions

Dimensions under, w, d and h are actual to the nearest 1/16

50", 57" and 64" Tower Internal

- Box and M drawer height: 4⁵/16"
- Box and M drawer width: 121/16'
- Box and M drawer depth: 183/8"
- File drawer height: 9¹/₄
- File drawer width: 121/16"
- File drawer depth: 183/8"
- Wide drawer height: 9%16"
- Wide drawer width: 20³/₄"
- Wide drawer depth: 227/8"

description	type	W	d	h	lock	pattern no.	P1	P2	Р3
64" High tower with two box and two file drawers	left hand	297/8"	231/2"	63 5/16"	Y	MT3WSLH6430BBFFL	\$2,799.	\$2,938.	\$3,086.
and door and wardrobe (left hand shown)	right hand	297/8"	231/2"	63 5/16"	Y	MT3WSRH6430BBFFL	2,799.	2,938.	3,086.



64" High tower with four file drawers and door and wardrobe (left hand shown)

left hand	$29^{7}/8''$	$23^{1}/2''$	63 5/16"	Y	MT3WSLH6430FFFFL	2,833.	2,974.	3,123.
right hand	297/8"	231/2"	63 5/16"	Y	MT3WSRH6430FFFFL	2,833.	2,974.	3,123.



Order Code

Example: DT3WSBL5730BBFL-Series 2 Morrison Front MT3 WS Wardrobe and Single Doors LH Left Hand Access 57 57" High 30 30" Wide В Box Drawer В Box Drawer F File Drawer Locking NJ Medium Grey paint finish

Specification Information

For non-locking towers, deduct \$60 from the list price for single and double door units or \$75 for units with wardobe. Subtitute the "L" suffix with a "N" within the pattern number to designate a non-locking unit, example (MT3WSLH5030BBF**N**)

"M" drawers consisting of a box drawer body with a file drawer head are available by substituting any two "B" or any one "F" character within the pattern number, example (MT3WSLH5030MFN). Multiple "M" drawers may be specified providing they equal the total modules available.

A 6" drawer, behind a cupboard door is available by adding the numeral 1to the end of the pattern number, example (MT3WSLH5030BBFL1)

Single door towers: Include (2) locks. Double door towers: Include (2) locks. Wardrobe towers: Include (3) locks. 15" wide Side Access Bookcase and Display towers: Include (1) lock. 24" wide Side Access Bookcase and Display towers: Include (2) locks

Note: 6" drawer behind doors are not available within the wardrobe portion of towers. Drawers behind doors can be specified with fronts painted in one of 6 accent colors. If an accent color is not selected the fronts will be painted black. Accent colors include, (MEY) Memo Yellow, (MRG) Marine Grey, (SFG) Seafoam Green, (REG) Robbins Egg Blue, (SSP) Sunset Pink and (KRD) Knoll

Note: Drawer behind the doors list price is as follows: 1=\$250

Application Notes

Hanging rails and other accessories are not included and must be ordered separately. Hanging rails are included with 24" and 30" wide lateral drawers only. (See Tower Accessories for pricing and order entry information)

Half depth adjustable shelves and coat hooks may be ordered separately allowing the cupboard area of the 15'', 24''' and 30'' wide towers to support binders as well as shorter coats. (See Tower Accessories for pricing and order entry information)

Critical Dimensions

Dimensions under, w, d and h are actual to the nearest 1/16

50", 57" and 64" Tower Internal

- Box and M drawer height: 4⁵/16"
- Box and M drawer width: 121/16'
- Box and M drawer depth: 183/8"
- File drawer height: 9¹/₄/
- File drawer width: 121/16"
- File drawer depth: 183/8"
- Wide drawer height: 9%16"
- Wide drawer width: 20³/₄"
- Wide drawer depth: 227/8"


Pedestals Currents Front Floorstanding Pedestals

description	W	a	h	lock	pattern no.	PI	PZ	P3
Floorstanding Pedestal with two box and one file	147/8"	171/4"	267/8"	Y	AS2PFL18A	\$825.	\$866.	\$910.
drawer with lock	147/8"	231/4"	267/8"	Y	AS2PFL24A	825.	866.	910.
	147/8"	291/4"	267/8"	Y	AS2PFL30A	1,076.	1,127.	1,183.




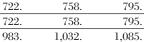
Floorstanding Pedestal	with	two fi	ile (drawer	s with	i
lock						













Series 2 Floorstanding Pedestal Case Back

147/8" N/A 267/8"

N/A

DS2XPB

81.

91.

94.



Order Code

Example: AS2PFL24A-NJ AT2 Series 2 Currents Front PF Pedestal, Floorstanding L Locking 24 Depth A Box/Box/File Med Grey NJ

Specification Information

Deduct \$20 from the list price for non-locking units. Substitute the "L" with a "N" within the pattern number to designate a non-locking unit, *example* (AS2PF**N**18D).

24" deep floorstanding pedestals do not include a back panel. Back panels must be ordered separately. 18" and 30" floorstanding pedestals have a back standard.

Application Notes

Hanging rails and other accessories are not included and must be ordered separately. (See pedestal accessories page (140), for pricing and ordering information)

Critical Dimensions

Dimensions under, w, d and h are actual to the nearest 1/16"

24" Floorstanding Pedestal Internal Drawer Dimensions

- Box drawer height: 45/16"
- Box drawer width: 12 ½6"
 Box drawer depth: 18 ¾8"
- File drawer height: 9½"
 - File drawer width: 121/16"
- File drawer depth: 183/8"

Pedestals Currents Front Mobile Pedestals

W	d	h	lock	pattern no.	PI	P2	P3
147/8"	163/4"	263/8"	Y	AS2PML18A	\$1,115.	\$1,170.	\$1,228.
147/8"	223/4"	263/8"	Y	AS2PML24A	1,244.	1,307.	1,371.
	147/8"	147/8" 163/4"	147/8" 163/4" 263/8"	14 ⁷ /8" 16 ³ /4" 26 ³ /8" Y	14^{7} /s" 16^{3} /4" 26^{3} /s" Y AS2PML18A	14%" $16%$ " $26%$ " Y AS2PML18A \$1,115.	14^{7} /s" 16^{3} /4" 26^{3} /s" Y AS2PML18A \$1,115. \$1,170.



Mobile Pedestal with one box and one file drawer	147/8"	163/4"	205/8"	Y	AS2PML18F	935.	982.	1,031.
	147/8"	223/4"	205/8"	Y	AS2PML24F	1,011.	1,062.	1,116.



Mobile Pedestal with two file drawers	147/8"	163/4"	263/8"	Y	AS2PML18B	1,009.	1,059.	1,113.
	147/8"	223/4"	263/8"	Y	AS2PML24B	1,140.	1,198.	1,257.



Example: AS2PML24A-NJ AT2 Series 2 Currents Front PM Pedestal Mobile ī Locking 24 Depth Ā Box/Box/File

Med Grey

Order Code

NJ

Specification Information

Add \$50 list for Mobile Handle. Add a "P" between the "L" lock code and the case size to designate the handle option, example (AS2PML**P**24A)

Deduct \$35 list for units without a top. Add an "O" in place of the "M" in the pattern number to designate the no-top option, example (AS2P**O**L18A)

Deduct \$15 from the list price for non-locking units. Substitute the "L" with a "N" within the pattern number to designate a non-locking unit, *example* (AS2PM**N**18D).

Application Notes

Hanging rails and other accessories are not included and must be ordered separately. (See pedestal accessories page (141), for pricing and ordering information)

Critical Dimensions

Dimensions under, w, d and h are actual to the nearest 1/16'

24" Mobile Pedestal Internal Drawer Dimension

- Box drawer height: 45/16"
- Box drawer width: 12 ½6"
 Box drawer depth: 18 ½8"
- File drawer height: 91/4"
- File drawer width: 12 ½16"
 File drawer depth: 18 ½8"

Pedestals Currents Front Double Wide Pedestals

description	W	d	h	lock	pattern no.	P1	P2	P3
Doublewide Pedestal with two file drawers	30"	183/4"	267/8"	Y	AS2DW30L	\$1,232.	\$1,293.	\$1,357.
	36"	183/4"	267/8"	Y	AS2DW36L	1,520.	1,595.	1,676.



Order	Code
-------	------

Example:	AS2DW30L-NJ
AS2	Series 2 Currents Front
DW	Doublewide Pedestal
30	30" wide
L	Locking
NJ	Med Grey

Specification Information

Deduct \$20 from the list price for non-locking units. Substitute the "L" suffix with a "N" within the pattern number to designate a non-locking unit, *example* (AS2DW36N).

Application Notes

Doublewide pedestals are not intended for freestanding use and must be secured beneath a supported worksurface. (See Calibre lateral files price list for two drawer files that can be used for freestanding applications)

Critical Dimensions

Dimensions under, **w, d** and **h** are actual to the nearest $^{1}\!\!/16''$

Doublewide Pedestals Internal Drawer Dimensions

- Lateral drawer height: $9^3/4''$
- \bullet Lateral drawer width: $26\,^{3}\!/\!4''$ and $32\,^{3}\!/\!4''$
- \bullet Lateral drawer depth: $15^{3}/4''$

Storage Towers Currents Front 15" Wide Storage Towers

description	type	W	d	h	lock	pattern no.	P1	P2	P3
42" High Side Access Bookcase tower with two	left hand	147/8"	231/2"	41 5/16"	Y	AT3SBLH4215BBFL	\$1,698.	\$1,783.	\$1,873.
box and one file drawer (right hand shown)	right hand	147/8"	231/2"	41 5/16"	Y	AT3SBRH4215BBFL	1,698.	1,783.	1,873.



42" High Side Access Bookcase tower with two left hand 147/8" 231/2" 41 5/16" AT3SBLH4215FFL 1,704. 1,788. file drawers (right hand shown) right hand 147/8" 231/2" 41 5/16" AT3SBRH4215FFL 1.621. 1,704. 1,788.



50" High Single Door tower with two box and one file drawer (right hand shown)

left hand	$14^{7}/8''$	$23^{1}/_{2}''$	$48^{5}/16''$	Y	AT3SLH5015BBFL	1,992.	2,090.	2,196.
right hand	147/8"	231/2"	485/16"	Y	AT3SRH5015BBFL	1,992.	2,090.	2,196.



Order Code

Example:	AT3SBLH5715BBFL-N
AT3	Series 2 CurrentsFront
SB	Side Access Bookcase
LH	Left Hand Access
57	57" High
15	15" Wide
В	Box Drawer
В	Box Drawer
F	File Drawer
L	Locking
NJ	Medium Grey paint
	finish

Specification Information

For non-locking towers, deduct \$60 from the list price for single and double door units or \$75 list for units with wardrobe. Subtitute the "L" suffix with a "N" within the pattern number to designate a non-locking unit, example (AT3SLH4215BBFN)

"M" drawers consisting of a box drawer body with a file drawer head are available by substituting any two "B" or any one "F" character within the pattern number, example (AT3SLH4215MFN). Multiple "M" drawers may be specified providing they equal the total modules available.

A 6" drawer, behind a cupboard door is available by adding the numeral 1 to the end of the pattern number, example (AT3SLH6415BBFL1)Note: 6" drawer behind doors are not available within the wardrobe portion of towers. Drawers behind doors can be specified with fronts painted in one of 6 accent colors. If an accent color is not selected the fronts will be painted black. Accent colors include, (MEY) Memo Yellow, (MRG) Marine Grey, (SFG) Seafoam Green, (REG) Robbins Egg Blue, (SSP) Sunset Pink and (KRD) Knoll Red.

Note: Drawer behind door list pricing is as follows: 1=\$250

Application Notes

Hanging rails and other accessories are not included and must be ordered separately. Hanging rails are included with 24" and 30" wide lateral drawers only. (See Tower Accessories for pricing and order entry information)

Half depth adjustable shelves and coat hooks may be ordered separately allowing the cupboard area of the 15", 24" and 30" wide towers to support binders as well as shorter coats. (See Tower Accessories for pricing and order entry information)

Single door towers: Include (2) locks. Double door towers: Include (2) locks. Wardrobe towers: Include (3) locks. 15" wide Side Access Bookcase and Display towers: Include (1) lock. 24" wide Side Access Bookcase and Display towers: Include (2) locks

Critical Dimensions

Dimensions under, w, d and h are actual to the nearest 1/16"

 $42^{\prime\prime},\,50^{\prime\prime},\,57^{\prime\prime}$ and $64^{\prime\prime}$ Tower Internal Dimensions

- Box and M drawer height: 45/16"
- Box and M drawer width: 12¹/₁₆" Box and M drawer depth: 18³/₈"
- File drawer height: 9 1/4"
- File drawer width: 12 1/16"
- File drawer depth: 183/8"

Storage Towers Currents Front 15" Wide Storage Towers

description	type	W	d	h	lock	pattern no.	P1	P2	P3
50" High Single Door tower with two file drawers	left hand	147/8"	231/2"	485/16"	Y	AT3SLH5015FFL	\$1,796.	\$1,885.	\$1,979.
(right hand shown)	right hand	147/8"	231/2"	485/16"	Y	AT3SRH5015FFL	1,796.	1,885.	1,979.



50" High Single Door tower with two box and two	left hand	$14^{7}/8''$	$23^{1}/_{2}''$	485/16"	Y	AT3SLH5015BBFFL	2,179.	2,288.	2,403.
file drawers (right hand shown)	right hand	14 ⁷ /8"	231/2"	485/16"	Y	AT3SRH5015BBFFL	2.179.	2.288	2.403



50" High Single Door tower with three file drawers (right hand shown)

left hand	$14^{7}/8''$	$23^{1}/2''$	$48^{5}/16''$	Y	AT3SLH5015FFFL	2,013.	2,114.	2,220.
right hand	147/8"	231/2"	485/16"	Y	AT3SRH5015FFFL	2,013.	2.114.	2.220.



Order Code

Example:	AT3SBLH5715BBFL-N
AT3	Series 2 CurrentsFront
SB	Side Access Bookcase
LH	Left Hand Access
57	57" High
15	15" Wide
В	Box Drawer
В	Box Drawer
F	File Drawer
L	Locking
NJ	Medium Grey paint
	finish

Specification Information

For non-locking towers, deduct \$60 from the list price for single and double door units or \$75 list for units with wardrobe. Subtitute the "L" suffix with a "N" within the pattern number to designate a non-locking unit, example (AT3SLH4215BBFN)

"M" drawers consisting of a box drawer body with a file drawer head are available by substituting any two "B" or any one "F" character within the pattern number, example (AT3SLH4215MFN). Multiple "M" drawers may be specified providing they equal the total modules available.

A 6" drawer, behind a cupboard door is available by adding the numeral 1 to the end of the pattern number, example (AT3SLH6415BBFL1)Note: 6" drawer behind doors are not available within the wardrobe portion of towers. Drawers behind doors can be specified with fronts painted in one of 6 accent colors. If an accent color is not selected the fronts will be painted black. Accent colors include, (MEY) Memo Yellow, (MRG) Marine Grey, (SFG) Seafoam Green, (REG) Robbins Egg Blue, (SSP) Sunset Pink and (KRD) Knoll Red.

Note: Drawer behind door list pricing is as follows: 1=\$250

Application Notes

Hanging rails and other accessories are not included and must be ordered separately. Hanging rails are included with 24" and 30" wide lateral drawers only. (See Tower Accessories for pricing and order entry information)

Half depth adjustable shelves and coat hooks may be ordered separately allowing the cupboard area of the 15", 24" and 30" wide towers to support binders as well as shorter coats. (See Tower Accessories for pricing and order entry information)

Single door towers: Include (2) locks. Double door towers: Include (2) locks. Wardrobe towers: Include (3) locks. 15" wide Side Access Bookcase and Display towers: Include (1) lock. 24" wide Side Access Bookcase and Display towers: Include (2) locks

Critical Dimensions

Dimensions under, w, d and h are actual to the nearest 1/16"

 $42^{\prime\prime},\,50^{\prime\prime},\,57^{\prime\prime}$ and $64^{\prime\prime}$ Tower Internal Dimensions

- Box and M drawer height: 45/16"
- Box and M drawer width: 121/16'
- Box and M drawer depth: 183/8"
- File drawer height: 9¹/₄"
- File drawer width: 121/16"
- File drawer depth: 183/8"

description	type	W	d	h	lock	pattern no.	P1	P2	P3
50" High Side Access Bookcase tower with two	left hand	147/8"	231/2"	485/16"	Y	AT3SBLH5015BBFL	\$1,790.	\$1,879.	\$1,974.
box and one file drawer (right hand shown)	right hand	147/8"	231/2"	485/16"	Y	AT3SBRH5015BBFL	1,790.	1,879.	1,974.



50" High Side Access Bookcase tower with two	left hand	147/8"	231/2"	485/16"	Y	AT3SBLH5015FFL	1,698.	1,783.	1,873.
file drawers (right hand shown)	might hand	1.47/6"	221/2"	105/2"	v	AT2CDDUE01EEEI	1.609	1 702	1 072



57" High Single Door tower with two box and one file drawer (right hand shown)

left hand	$14^{7}/8''$	$23^{1}/2''$	563/16"	Y	AT3SLH5715BBFL	2,037.	2,343.	2,443.
right hand	147/8"	231/2"	563/16"	Y	AT3SRH5715BBFL	2,037.	2,343.	2,443.



Order Code

Example:	AT3SBLH5715BBFL-N
AT3	Series 2 CurrentsFront
SB	Side Access Bookcase
LH	Left Hand Access
57	57" High
15	15" Wide
В	Box Drawer
В	Box Drawer
F	File Drawer
L	Locking
NJ	Medium Grey paint
	finish

Specification Information

For non-locking towers, deduct \$60 from the list price for single and double door units or \$75 list for units with wardrobe. Subtitute the "L" suffix with a "N" within the pattern number to designate a non-locking unit, example (AT3SLH4215BBFN)

"M" drawers consisting of a box drawer body with a file drawer head are available by substituting any two "B" or any one "F" character within the pattern number, example (AT3SLH4215MFN). Multiple "M" drawers may be specified providing they equal the total modules available.

A 6" drawer, behind a cupboard door is available by adding the numeral 1 to the end of the pattern number, example (AT3SLH6415BBFL1)Note: 6" drawer behind doors are not available within the wardrobe portion of towers. Drawers behind doors can be specified with fronts painted in one of 6 accent colors. If an accent color is not selected the fronts will be painted black. Accent colors include, (MEY) Memo Yellow, (MRG) Marine Grey, (SFG) Seafoam Green, (REG) Robbins Egg Blue, (SSP) Sunset Pink and (KRD) Knoll Red.

Note: Drawer behind door list pricing is as follows: 1=\$250

Application Notes

Hanging rails and other accessories are not included and must be ordered separately. Hanging rails are included with 24" and 30" wide lateral drawers only. (See Tower Accessories for pricing and order entry information)

Half depth adjustable shelves and coat hooks may be ordered separately allowing the cupboard area of the 15", 24" and 30" wide towers to support binders as well as shorter coats. (See Tower Accessories for pricing and order entry information)

Single door towers: Include (2) locks. Double door towers: Include (2) locks. Wardrobe towers: Include (3) locks. 15" wide Side Access Bookcase and Display towers: Include (1) lock. 24" wide Side Access Bookcase and Display towers: Include (2) locks

Critical Dimensions

Dimensions under, w, d and h are actual to the nearest 1/16"

42", 50", 57" and 64" Tower Internal Dimensions

- Box and M drawer height: 45/16"
- Box and M drawer width: 12¹/₁₆" Box and M drawer depth: 18³/₈"
- File drawer height: 9 1/4"
- File drawer width: 12 1/16"
- File drawer depth: 183/8"

description	type	W	d	h	lock	pattern no.	P1	P2	P3
57" High Single Door tower with three file	left hand	147/8"	23 1/2"	56³/16"	Y	AT3SLH5715FFFL	\$2,058.	\$2,366.	\$2,467.
drawers (right hand shown)	right hand	147/8"	231/2"	563/16"	Y	AT3SRH5715FFFL	2,058.	2,366.	2,467.



57" High Single Door tower with two file drawers 147/8" 231/2" 563/16" AT3SLH5715FFL 2,118. 2,210. left hand (right hand shown) right hand 147/8" 231/2" 563/16" AT3SRH5715FFL 1.843. 2.118. 2.210.



57" High Side Access Bookcase tower with two box and one file drawer (right hand shown)

left hand	147/8"	$23^{1}/2''$	563/16"	Y	AT3SBLH5715BBFL	1,822.	2,095.	2,186.
right hand	147/8"	231/2"	563/16"	Y	AT3SBRH5715BBFL	1,822.	2,095.	2,186.



Order Code

Example:	AT3SBLH5715BBFL-NJ
AT3	Series 2 CurrentsFront
SB	Side Access Bookcase
LH	Left Hand Access
57	57" High
15	15" Wide
В	Box Drawer
В	Box Drawer
F	File Drawer
L	Locking
NJ	Medium Grey paint
	finish

Specification Information

For non-locking towers, deduct \$60 from the list price for single and double door units or \$75 list for units with wardrobe. Subtitute the "L" suffix with a "N"within the pattern number to designate a non-locking unit, example (AT3SLH4215BBFN)

"M" drawers consisting of a box drawer body with a file drawer head are available by substituting any two "B" or any one "F" character within the pattern number, example (AT3SLH4215MFN). Multiple "M" drawers may be specified providing they equal the total modules available.

A 6" drawer, behind a cupboard door is available by adding the numeral 1 to the end of the pattern number, example (AT3SLH6415BBFL1)Note: 6" drawer behind doors are not available within the wardrobe portion of towers. Drawers behind doors can be specified with fronts painted in one of 6 accent colors. If an accent color is not selected the fronts will be painted black. Accent colors include, (MEY) Memo Yellow, (MRG) Marine Grey, (SFG) Seafoam Green, (REG) Robbins Egg Blue, (SSP) Sunset Pink and (KRD) Knoll Red.

Note: Drawer behind door list pricing is as follows: 1=\$250

Application Notes

Hanging rails and other accessories are not included and must be ordered separately. Hanging rails are included with 24" and 30" wide lateral drawers only. (See Tower Accessories for pricing and order entry information)

Half depth adjustable shelves and coat hooks may be ordered separately allowing the cupboard area of the 15", 24" and 30" wide towers to support binders as well as shorter coats. (See Tower Accessories for pricing and order entry information)

Single door towers: Include (2) locks. Double door towers: Include (2) locks. Wardrobe towers: Include (3) locks. 15" wide Side Access Bookcase and Display towers: Include (1) lock. 24" wide Side Access Bookcase and Display towers: Include (2) locks

Critical Dimensions

Dimensions under, ${\bf w}, {\bf d}$ and ${\bf h}$ are actual to the nearest $^1\!/16''$

 $42^{\prime\prime}, 50^{\prime\prime}, 57^{\prime\prime}$ and $64^{\prime\prime}$ Tower Internal Dimensions

- Box and M drawer height: 4⁵/16"
- Box and M drawer width: 121/16"
- Box and M drawer depth: 18³/₈"
- File drawer height: 9¹/₄"
- File drawer width: 12 1/16"
- File drawer depth: 183/8"

Note: All towers are configured from the top down with standard combinations of box and file

combination drawers.

description	type	W	d	h	lock	pattern no.	P1	P2	Р3
57" High Side Access Bookcase tower with two	left hand	147/8"	23 1/2"	563/16"	Y	AT3SBLH5715FFL	\$1,731.	\$1,991.	\$2,077.
file drawers (right hand shown)	right hand	147/8"	231/2"	563/16"	Y	AT3SBRH5715FFL	1,731.	1,991.	2,077.



64" High Single Door tower with two box and one left hand 147/8" 23 1/2" 635/16" AT3SLH6415BBFL 2,085. 2.189. 2,298. file drawer (right hand shown) right hand 147/8" 23 1/2" 635/16" AT3SRH6415BBFL 2.085. 2.189. 2.298.



64" High Single Door tower with two file drawers

left hand	14 1/8"	$23^{1}/2''$	63 1/16"	Y	AT3SLH6415FFL	1,892.	1,984.	2,085.
right hand	147/8"	231/2"	635/16"	Y	AT3SRH6415FFL	1,892.	1,984.	2,085.



Order Code

Example:	AT3SBLH5715BBFL-N
AT3	Series 2 CurrentsFront
SB	Side Access Bookcase
LH	Left Hand Access
57	57" High
15	15" Wide
В	Box Drawer
В	Box Drawer
F	File Drawer
L	Locking
NJ	Medium Grey paint
	finish

Specification Information

For non-locking towers, deduct \$60 from the list price for single and double door units or \$75 list for units with wardrobe. Subtitute the "L" suffix with a "N" within the pattern number to designate a non-locking unit, example (AT3SLH4215BBFN)

"M" drawers consisting of a box drawer body with a file drawer head are available by substituting any two "B" or any one "F" character within the pattern number, example (AT3SLH4215MFN). Multiple "M" drawers may be specified providing they equal the total modules available.

A 6" drawer, behind a cupboard door is available by adding the numeral 1 to the end of the pattern number, example (AT3SLH6415BBFL1)Note: 6" drawer behind doors are not available within the wardrobe portion of towers. Drawers behind doors can be specified with fronts painted in one of 6 accent colors. If an accent color is not selected the fronts will be painted black. Accent colors include, (MEY) Memo Yellow, (MRG) Marine Grey, (SFG) Seafoam Green, (REG) Robbins Egg Blue, (SSP) Sunset Pink and (KRD) Knoll Red.

Note: Drawer behind door list pricing is as follows: 1=\$250

Application Notes

Hanging rails and other accessories are not included and must be ordered separately. Hanging rails are included with 24" and 30" wide lateral drawers only. (See Tower Accessories for pricing and order entry information)

Half depth adjustable shelves and coat hooks may be ordered separately allowing the cupboard area of the 15", 24" and 30" wide towers to support binders as well as shorter coats. (See Tower Accessories for pricing and order entry information)

Single door towers: Include (2) locks. Double door towers: Include (2) locks. Wardrobe towers: Include (3) locks. 15" wide Side Access Bookcase and Display towers: Include (1) lock. 24" wide Side Access Bookcase and Display towers: Include (2) locks

Critical Dimensions

Dimensions under, w, d and h are actual to the nearest 1/16'

 $42^{\prime\prime},\,50^{\prime\prime},\,57^{\prime\prime}$ and $64^{\prime\prime}$ Tower Internal Dimensions

- Box and M drawer height: 45/16"
- Box and M drawer width: 12¹/₁₆" Box and M drawer depth: 18³/₈"
- File drawer height: 9 1/4"
- File drawer width: 12 1/16"
- File drawer depth: 183/8"
- Note: All towers are configured

from the top down with standard combinations of box and file drawers.

description	type	W	d	h	lock	pattern no.	P1	P2	Р3
64" High Single Door tower with two box and two	left hand	147/8"	231/2"	63 5/16"	Y	AT3SLH6415BBFFL	\$2,253.	\$2,367.	\$2,485.
file drawers (right hand shown)	right hand	147/8"	231/2"	63 5/16"	Y	AT3SRH6415BBFFL	2,253.	2,367.	2,485.



64" High Single Door tower with three file drawers (right hand shown)

left hand	$14^{7/8}''$	$23^{1}/2''$	63 5/16"	Y	AT3SLH6415FFFL	2,105.	2,211.	2,321.
right hand	147/8"	231/2"	63 5/16"	Y	AT3SRH6415FFFL	2,105.	2,211.	2.321.



64" High Single Door tower with four file drawers

left hand	$14^{7/8}''$	$23^{1}/2''$	63 5/16"	Y	AT3SLH6415FFFFL	2,288.	2,403.	2,523.
right hand	147/8"	231/2"	63 5/16"	Y	AT3SRH6415FFFFL	2.288.	2,403.	2.523.



Order Code

Example:	AT3SBLH5715BBFL-NJ
AT3	Series 2 CurrentsFront
SB	Side Access Bookcase
LH	Left Hand Access
57	57" High
15	15" Wide
В	Box Drawer
В	Box Drawer
F	File Drawer
L	Locking
NJ	Medium Grey paint
	finish

Specification Information

For non-locking towers, deduct \$60 from the list price for single and double door units or \$75 list for units with wardrobe. Subtitute the "L" suffix with a "N" within the pattern number to designate a non-locking unit, example (AT3SLH4215BBFN)

"M" drawers consisting of a box drawer body with a file drawer head are available by substituting any two "B" or any one "F" character within the pattern number, example (AT3SLH4215MFN). Multiple "M" drawers may be specified providing they equal the total modules available.

A 6" drawer, behind a cupboard door is available by adding the numeral 1 to the end of the pattern number, example (AT3SLH6415BBFL1)Note: 6" drawer behind doors are not available within the wardrobe portion of towers. Drawers behind doors can be specified with fronts painted in one of 6 accent colors. If an accent color is not selected the fronts will be painted black. Accent colors include, (MEY) Memo Yellow, (MRG) Marine Grey, (SFG) Seafoam Green, (REG) Robbins Egg Blue, (SSP) Sunset Pink and (KRD) Knoll Red.

Note: Drawer behind door list pricing is as follows: 1=\$250

Application Notes

Hanging rails and other accessories are not included and must be ordered separately. Hanging rails are included with 24" and 30" wide lateral drawers only. (See Tower Accessories for pricing and order entry information)

Half depth adjustable shelves and coat hooks may be ordered separately allowing the cupboard area of the 15", 24" and 30" wide towers to support binders as well as shorter coats. (See Tower Accessories for pricing and order entry information)

Single door towers: Include (2) locks. Double door towers: Include (2) locks. Wardrobe towers: Include (3) locks. 15" wide Side Access Bookcase and Display towers: Include (1) lock. 24" wide Side Access Bookcase and Display towers: Include (2) locks

Critical Dimensions

Dimensions under, w, d and h are actual to the nearest 1/16"

 $42^{\prime\prime},\,50^{\prime\prime},\,57^{\prime\prime}$ and $64^{\prime\prime}$ Tower Internal Dimensions

- Box and M drawer height: 45/16"
- Box and M drawer width: 121/16'
- Box and M drawer depth: 183/8"
- File drawer height: 9¹/₄"
- File drawer width: 12 1/16"
- File drawer depth: 183/8"

description	type	W	d	h	lock	pattern no.	P1	P2	Р3
64" High Side Access Bookcase tower with two	left hand	147/8"	23 1/2"	635/16"	Y	AT3SBLH6415BBFL	\$1,851.	\$1,945.	\$2,041.
box and one file drawer (right hand shown)	right hand	147/8"	23 1/2"	635/16"	Y	AT3SBRH6415BBFL	1,851.	1,945.	2,041.



64" High Side Access Bookcase tower with two file drawers (right hand shown)

left hand	$14^{7/8}''$	$23^{1}/2''$	635/16"	Y	AT3SBLH6415FFL	1,760.	1,848.	1,942.
right hand	147/8"	231/2"	635/16"	Y	AT3SBRH6415FFL	1,760.	1,848.	1,942.



64" High Side Access Display tower with two box and one file drawer (right hand shown)

left hand	$14^{7}/8''$	$23^{1}/_{2}''$	635/16"	Y	AT3BDLH6415BBFL	1,875.	1,968.	2,066.
right hand	147/8"	23 1/2"	635/16"	Y	AT3BDRH6415BBFL	1.875.	1.968.	2.066.



Order Code

Example:	AT3SBLH5715BBFL-NJ
AT3	Series 2 CurrentsFront
SB	Side Access Bookcase
LH	Left Hand Access
57	57" High
15	15" Wide
В	Box Drawer
В	Box Drawer
F	File Drawer
L	Locking
NJ	Medium Grey paint
	finish

Specification Information

For non-locking towers, deduct \$60 from the list price for single and double door units or \$75 list for units with wardrobe. Subtitute the "L" suffix with a "N" within the pattern number to designate a non-locking unit, example (AT3SLH4215BBFN)

"M" drawers consisting of a box drawer body with a file drawer head are available by substituting any two "B" or any one "F" character within the pattern number, example (AT3SLH4215MFN). Multiple "M" drawers may be specified providing they equal the total modules available.

A 6" drawer, behind a cupboard door is available by adding the numeral 1 to the end of the pattern number, example (AT3SLH6415BBFL1)Note: 6" drawer behind doors are not available within the wardrobe portion of towers. Drawers behind doors can be specified with fronts painted in one of 6 accent colors. If an accent color is not selected the fronts will be painted black. Accent colors include, (MEY) Memo Yellow, (MRG) Marine Grey, (SFG) Seafoam Green, (REG) Robbins Egg Blue, (SSP) Sunset Pink and (KRD) Knoll Red.

Note: Drawer behind door list pricing is as follows: 1=\$250

Application Notes

Hanging rails and other accessories are not included and must be ordered separately. Hanging rails are included with 24" and 30" wide lateral drawers only. (See Tower Accessories for pricing and order entry information)

Half depth adjustable shelves and coat hooks may be ordered separately allowing the cupboard area of the 15", 24" and 30" wide towers to support binders as well as shorter coats. (See Tower Accessories for pricing and order entry information)

Single door towers: Include (2) locks. Double door towers: Include (2) locks. Wardrobe towers: Include (3) locks. 15" wide Side Access Bookcase and Display towers: Include (1) lock. 24" wide Side Access Bookcase and Display towers: Include (2) locks

Critical Dimensions

Dimensions under, w, d and h are actual to the nearest 1/16"

42", 50", 57" and 64" Tower Internal Dimensions

- Box and M drawer height: 45/16"
- Box and M drawer width: 12¹/₁₆" Box and M drawer depth: 18³/₈"
- File drawer height: 9 1/4"
- File drawer width: 121/16"
- File drawer depth: 183/8"

description	type	W	d	h	lock	pattern no.	P1	P2	Р3
64" High Side Access Display tower with two file	left hand	147/8"	231/2"	63 5/16"	Y	AT3BDLH6415FFL	\$1,783.	\$1,873.	\$1,966.
drawers (right hand shown)	right hand	147/8"	231/2"	635/16"	Y	AT3BDRH6415FFL	1,783.	1,873.	1,966.



Order Code

Example:	AT3SBLH5715BBFL-N
AT3	Series 2 CurrentsFront
SB	Side Access Bookcase
LH	Left Hand Access
57	57" High
15	15" Wide
В	Box Drawer
В	Box Drawer
F	File Drawer
L	Locking
NJ	Medium Grey paint
	finish

Specification Information

For non-locking towers, deduct \$60 from the list price for single and double door units or \$75 list for units with wardrobe. Subtitute the "L" suffix with a "N" within the pattern number to designate a non-locking unit, example (AT3SLH4215BBFN)

"M" drawers consisting of a box drawer body with a file drawer head are available by substituting any two "B" or any one "F" character within the pattern number, example (AT3SLH4215MFN). Multiple "M" drawers may be specified providing they equal the total modules available.

A 6" drawer, behind a cupboard door is available by adding the numeral 1 to the end of the pattern number, example (AT3SLH6415BBFL1)Note: 6" drawer behind doors are not available within the wardrobe portion of towers. Drawers behind doors can be specified with fronts painted in one of 6 accent colors. If an accent color is not selected the fronts will be painted black. Accent colors include, (MEY) Memo Yellow, (MRG) Marine Grey, (SFG) Seafoam Green, (REG) Robbins Egg Blue, (SSP) Sunset Pink and (KRD) Knoll Red.

Note: Drawer behind door list pricing is as follows: 1=\$250

Application Notes

Hanging rails and other accessories are not included and must be ordered separately. Hanging rails are included with 24" and 30" wide lateral drawers only. (See Tower Accessories for pricing and order entry information)

Half depth adjustable shelves and coat hooks may be ordered separately allowing the cupboard area of the 15", 24" and 30" wide towers to support binders as well as shorter coats. (See Tower Accessories for pricing and order entry information)

Single door towers: Include (2) locks. Double door towers: Include (2) locks. Wardrobe towers: Include (3) locks. 15" wide Side Access Bookcase and Display towers: Include (1) lock. 24" wide Side Access Bookcase and Display towers: Include (2) locks

Critical Dimensions

Dimensions under, w, d and h are actual to the nearest 1/16"

42", 50", 57" and 64" Tower Internal Dimensions

- Box and M drawer height: 45/16"
- Box and M drawer width: 121/16'
- Box and M drawer depth: 183/8"
- File drawer height: 9¹/₄"
- File drawer width: 121/16"
- File drawer depth: 18³/8"

description	type	W	d	h	lock	pattern no.	P1	P2	Р3
50" High Single Door tower with wide drawer (left	left hand	23 1/8"	231/2"	48 5/16"	Y	AT3SLH5024WL	\$1,728.	\$1,813.	\$1,903.
hand shown)	right hand	23 7/8"	231/2"	485/16"	Y	AT3SRH5024WL	1,728.	1,813.	1,903.



50" High Single Door tower with two wide drawers (left hand shown)

left hand	237/8''	$23^{1}/2''$	$48^{5}/16''$	Y	AT3SLH5024WWL	2,063.	2,165.	2,275.
right hand	23 7/8"	231/2"	485/16"	Y	AT3SRH5024WWL	2,063.	2,165.	2,275.



50" High Double Door tower with one wide



24" and 30" wide double door cabinets may be ordered with a grommet option located in the back of the case by adding a "G" between the 4th and 5th character of the pattern number, example (AT3DG6424WL). Add \$100 for this option.Note: By adding a "G" option, the cabinet will also receive AV hinged doors.

AT3D5024WL

Order Code

Example: AT3SBLH5724BBFL-NJ AT3 Series 2 Steel Front SB Side Access Bookcase LH Left Hand Access 57 57" High 24 24" Wide В Box Drawer В Box Drawer F File Drawer L Locking NJ Medium Grey paint finish

Specification Information

For non-locking towers, deduct \$60 from the list price for single and double door units or \$75 list for units with wardobe. Subtitute the "L" suffix with a "N" within the pattern number to designate a non-locking unit, example (AT3SLH6424BBFN)

23 7/8"

231/2"

485/16"

"M" drawers consisting of a box drawer body with a file drawer head are available by substituting any two "B" or any one "F" character within the pattern number, example (AT3SLH6424MFN). Multiple "M" drawers may be specified providing they equal the total modules available.

A 6" drawer, behind a cupboard door is available by adding the numeral 1 to the end of the pattern number, example (AT3SLH6424BBFL1)

Single door towers: Include (2) locks. Double door towers: Include (2) locks. Wardrobe towers: Include (3) locks. 15" wide Side Access Bookcase and Display towers: Include (1) lock. 24" wide Side Access Bookcase and Display towers: Include (2) locks

Note: 6" drawer behind doors are not available within the wardrobe portion of towers. Drawers behind doors can be specified with fronts painted in one of 6 accent colors. If an accent color is not selected the fronts will be painted black. Accent colors include, (MEY) Memo Yellow, (MRG) Marine Grey, (SFG) Seafoam Green, (REG) Robbins Egg Blue, (SSP) Sunset Pink and (KRD) Knoll Red

Note: Drawer behind door list pricing is as follows: 1=\$250

Application Notes

Hanging rails and other accessories are not included and must be ordered separately. Hanging rails are included with 24" and 30" wide lateral drawers only. (See Tower Accessories for pricing and order entry information)

Half depth adjustable shelves and coat hooks may be ordered separately allowing the cupboard area of the 15", 24" and 30" wide towers to support binders as well as shorter coats. (See Tower Accessories for pricing and order entry information)

Critical Dimensions

2.083.

2,187.

2.296.

Dimensions under, **w**, **d** and **h** are actual to the nearest 1/16"

50", 57" and 64" Tower Internal Dimensions

- Box and M drawer height: 45/16"
- Box and M drawer width: 121/16"
- Box and M drawer depth: 18³/₈"
- File drawer height: 9 1/4"
- File drawer width: 12 1/16"
- File drawer depth: 183/8"
- Wide drawer height: 9%16"
- Wide drawer width: 20³/₄"
- Wide drawer depth: 22⁷/8"

description	type	W	d	h	lock	pattern no.	P1	P2	Р3
50" High Double Door tower with two wide		23 7/8"	23 1/2"	485/16"	Y	AT3D5024WWL	\$2,390.	\$2,510.	\$2,635.

drawers



24" and 30" wide double door cabinets may be ordered with a grommet option located in the back of the case by adding a ${\it "G"}$ between the 4th and 5th character of the pattern number, example (AT3D ${\it G}$ 6424WL). Add \$100 for this option. Note: By adding a "G" option, the cabinet will also receive AV hinged doors.

50" High tower with two box and one file drawer	left hand	237/8"	$23^{1}/2''$	485/16"	Y	AT3WSLH5024BBFL	2,422.	2,544.	2,672.
and door and wardrobe (left hand shown)	right hand	237/8"	231/2"	485/16"	Y	AT3WSRH5024BBFL	2,422.	2.544.	2.672.



50" High tower with two file drawers and door	left hand	237/8"	23 1/2"	485/16"	Y	AT3WSLH5024FFL	1,980.	2,080.	2,185.
and wardrobe (left hand shown)	right hand	237/8"	23 1/2"	485/16"	Y	AT3WSRH5024FFL	1,980.	2,080.	2,185.



Order Code

Example: AT3SBLH5724BBFL-NJ AT3 Series 2 Steel Front SB $\overline{\text{Side Access Bookcase}}$ LH Left Hand Access 57 57" High 24 24" Wide В Box Drawer В Box Drawer F File Drawer L Locking NJ Medium Grey paint finish

Specification Information

For non-locking towers, deduct \$60 from the list price for single and double door units or \$75 list for units with wardobe. Subtitute the "L" suffix with a "N" within the pattern number to designate a non-locking unit, example (AT3SLH6424BBFN)

"M" drawers consisting of a box drawer body with a file drawer head are available by substituting any two "B" or any one "F" character within the pattern number, example (AT3SLH6424MFN). Multiple "M" drawers may be specified providing they equal the total modules available.

A 6" drawer, behind a cupboard door is available by adding the numeral 1 to the end of the pattern number, example (AT3SLH6424BBFL1)

Single door towers: Include (2) locks. Double door towers: Include (2) locks. Wardrobe towers: Include (3) locks. 15" wide Side Access Bookcase and Display towers: Include (1) lock. 24" wide Side Access Bookcase and Display towers: Include (2) locks

Note: 6" drawer behind doors are not available within the wardrobe portion of towers. Drawers behind doors can be specified with fronts painted in one of 6 accent colors. If an accent color is not selected the fronts will be painted black. Accent colors include, (MEY) Memo Yellow, (MRG) Marine Grey, (SFG) Seafoam Green, (REG) Robbins Egg Blue, (SSP) Sunset Pink and (KRD) Knoll

Note: Drawer behind door list pricing is as follows: 1=\$250

Application Notes

Hanging rails and other accessories are not included and must be ordered separately. Hanging rails are included with 24" and 30" wide lateral drawers only. (See Tower Accessories for pricing and order entry information)

Half depth adjustable shelves and coat hooks may be ordered separately allowing the cupboard area of the 15'', 24''' and 30'' wide towers to support binders as well as shorter coats. (See Tower Accessories for pricing and order entry information)

Critical Dimensions

Dimensions under, w, d and h are actual to the nearest 1/16

50", 57" and 64" Tower Internal

- Box and M drawer height: 4⁵/16"
- Box and M drawer width: 121/16'
- Box and M drawer depth: 183/8"
- File drawer height: 9¹/₄
- File drawer width: 121/16" File drawer depth: 183/8"
- Wide drawer height: 9%16"
- Wide drawer width: 20³/₄"
- Wide drawer depth: 227/8"

description	type	W	d	h	lock	pattern no.	P1	P2	Р3
50" High tower with one box and two file drawers	left hand	237/8"	231/2"	48 5/16"	Y	AT3WSLH5024BFFL	\$2,362.	\$2,481.	\$2,605.
and door and wardrobe (left hand shown)	right hand	237/8"	231/2"	485/16"	Y	AT3WSRH5024BFFL	2,362.	2,481.	2,605.



50" High tower with three file drawers and door and wardrobe (left hand shown)

left hand	$23^{7}/8''$	$23^{1}/2''$	485/16"	Y	AT3WSLH5024FFFL	2,378.	2,497.	2,622.
right hand	237/8"	231/2"	485/16"	Y	AT3WSRH5024FFFL	2,378.	2,497.	2,622.



50" High tower with two box and two file drawers and door and wardrobe (left hand shown)

left hand	237/8"	$23^{1}/2''$	$48^{5}/16''$	Y	AT3WSLH5024BBFFL	2,596.	2,723.	2,859.
right hand	237/8"	231/2"	485/16"	Y	AT3WSRH5024BBFFL	2,596.	2,723.	2,859.



Order Code

Example: AT3SBLH5724BBFL-NJ AT3 Series 2 Steel Front SB Side Access Bookcase LH Left Hand Access 57 57" High 24 24" Wide В Box Drawer В Box Drawer F File Drawer L Locking NJ Medium Grey paint finish

Specification Information

For non-locking towers, deduct \$60 from the list price for single and double door units or \$75 list for units with wardobe. Subtitute the "L" suffix with a "N" within the pattern number to designate a non-locking unit, example (AT3SLH6424BBFN)

"M" drawers consisting of a box drawer body with a file drawer head are available by substituting any two "B" or any one "F" character within the pattern number, example (AT3SLH6424MFN). Multiple "M" drawers may be specified providing they equal the total modules available.

A 6" drawer, behind a cupboard door is available by adding the numeral 1 to the end of the pattern number, example (AT3SLH6424BBFL1)

Single door towers: Include (2) locks. Double door towers: Include (2) locks. Wardrobe towers: Include (3) locks. 15" wide Side Access Bookcase and Display towers: Include (1) lock. 24" wide Side Access Bookcase and Display towers: Include (2) locks

Note: 6" drawer behind doors are not available within the wardrobe portion of towers. Drawers behind doors can be specified with fronts painted in one of 6 accent colors. If an accent color is not selected the fronts will be painted black. Accent colors include, (MEY) Memo Yellow, (MRG) Marine Grey, (SFG) Seafoam Green, (REG) Robbins Egg Blue, (SSP) Sunset Pink and (KRD) Knoll Red

Note: Drawer behind door list pricing is as follows: 1=\$250

Application Notes

Hanging rails and other accessories are not included and must be ordered separately. Hanging rails are included with 24" and 30" wide lateral drawers only. (See Tower Accessories for pricing and order entry information)

Half depth adjustable shelves and coat hooks may be ordered separately allowing the cupboard area of the 15", 24" and 30" wide towers to support binders as well as shorter coats. (See Tower Accessories for pricing and order entry information)

Critical Dimensions

Dimensions under, \boldsymbol{w} , \boldsymbol{d} and \boldsymbol{h} are actual to the nearest $^1\!/_16''$

 $50^{\prime\prime},\,57^{\prime\prime}$ and $64^{\prime\prime}$ Tower Internal Dimensions

- Box and M drawer height: 45/16"
- Box and M drawer width: 121/16"
- Box and M drawer depth: 18³/₈"
- File drawer height: 9¹/₄"
- File drawer width: 12 1/16"
- File drawer depth: 18³/₈"
- Wide drawer height: 9%16"
- Wide drawer width: 20³/₄"
- Wide drawer depth: 22 7/8"

description	type	W	d	h	lock	pattern no.	P1	P2	Р3
42" High Side Access Bookcase with two box and	left hand	23 7/8"	231/2"	41 5/16"	Y	AT3WSBLH4224BBFL	\$2,460.	\$2,584.	\$2,713.
one file drawer with wardrobe (left hand shown)	right hand	237/8"	231/2"	41 5/16"	Y	AT3WSBRH4224BBFL	2,460.	2,584.	2,713.



42" High Side Access Bookcase with two file drawers with wardrobe (left hand shown)

left hand	$23^{7}/8''$	$23^{1}/2''$	$41^{5/16''}$	Y	AT3WSBLH4224FFL	2,366.	2,487.	2,610.
right hand	237/9"	231/2"	41 5/16"	Y	AT3WSBRH4224FFI	2 366	2 487	2 610



50" High Side Access Bookcase with two box and one file drawer with wardrobe (left hand shown)

left hand	23 1/8"	$23^{1}/2''$	485/16"	Y	AT3WSBLH5024BBFL	2,470.	2,596.	2,723.
right hand	237/8"	231/2"	485/16"	Y	AT3WSBRH5024BBFL	2,470.	2,596.	2,723.



Order Code

Example: AT3SBLH5724BBFL-NJ AT3 Series 2 Steel Front SB Side Access Bookcase LH Left Hand Access 57 57" High 24 24" Wide В Box Drawer В Box Drawer F File Drawer L Locking NJ Medium Grey paint finish

Specification Information

For non-locking towers, deduct \$60 from the list price for single and double door units or \$75 list for units with wardobe. Subtitute the "L" suffix with a "N" within the pattern number to designate a non-locking unit, example (AT3SLH6424BBFN)

"M" drawers consisting of a box drawer body with a file drawer head are available by substituting any two "B" or any one "F" character within the pattern number, example (AT3SLH6424MFN). Multiple "M" drawers may be specified providing they equal the total modules available.

A 6" drawer, behind a cupboard door is available by adding the numeral 1 to the end of the pattern number, example (AT3SLH6424BBFL1)

Single door towers: Include (2) locks. Double door towers: Include (2) locks. Wardrobe towers: Include (3) locks. 15" wide Side Access Bookcase and Display towers: Include (1) lock. 24" wide Side Access Bookcase and Display towers: Include (2) locks

Note: 6" drawer behind doors are not available within the wardrobe portion of towers. Drawers behind doors can be specified with fronts painted in one of 6 accent colors. If an accent color is not selected the fronts will be painted black. Accent colors include, (MEY) Memo Yellow, (MRG) Marine Grey, (SFG) Seafoam Green, (REG) Robbins Egg Blue, (SSP) Sunset Pink and (KRD) Knoll

Note: Drawer behind door list pricing is as follows: 1=\$250

Application Notes

Hanging rails and other accessories are not included and must be ordered separately. Hanging rails are included with 24" and 30" wide lateral drawers only. (See Tower Accessories for pricing and order entry information)

Half depth adjustable shelves and coat hooks may be ordered separately allowing the cupboard area of the 15", 24" and 30" wide towers to support binders as well as shorter coats. (See Tower Accessories for pricing and order entry information)

Critical Dimensions

Dimensions under, w, d and h are actual to the nearest 1/16

50", 57" and 64" Tower Internal

- Box and M drawer height: 4⁵/16"
- Box and M drawer width: 121/16'
- Box and M drawer depth: 183/8"
- File drawer height: 9¹/₄/
- File drawer width: 121/16" File drawer depth: 183/8"
- Wide drawer height: 9%16"
- Wide drawer width: 20³/₄"
- Wide drawer depth: 227/8"

description	type	W	d	h	lock	pattern no.	P1	P2	Р3
50" High Side Access Bookcase with two file	left hand	23 7/8"	231/2"	485/16"	Y	AT3WSBLH5024FFL	\$2,378.	\$2,497.	\$2,622.
drawers with wardrobe (left hand shown)	right hand	237/8"	231/2"	485/16"	Y	AT3WSBRH5024FFL	2,378.	2,497.	2,622.



57" High tower with two box and two file drawers	left hand	$23^{7}/8''$	$23^{1}/_{2}''$	56³/16"	Y	AT3WSLH5724BBFFL	2,651.	3,049.	3,180.
and door and wardrobe (left hand shown)	right hand	237/8"	231/2"	563/16"	Y	AT3WSRH5724BBFFL	2,651.	3,049.	3,180.



57" High tower with two box and one file drawer	left hand	237/8"	231/2"	56³/16"	Y	AT3WSLH5724BBFL	2,513.	2,889.	3,015.
and door and wardrobe (left hand shown)	right hand	23 7/8"	231/2"	56³/16"	Y	AT3WSRH5724BBFL	2,513.	2,889.	3,015.



Order Code

Example: AT3SBLH5724BBFL-NJ AT3 Series 2 Steel Front SB Side Access Bookcase LH Left Hand Access 57 57" High 24 24" Wide В Box Drawer В Box Drawer F File Drawer L Locking NJ Medium Grey paint finish

Specification Information

For non-locking towers, deduct \$60 from the list price for single and double door units or \$75 list for units with wardobe. Subtitute the "L" suffix with a "N" within the pattern number to designate a non-locking unit, example (AT3SLH6424BBFN)

"M" drawers consisting of a box drawer body with a file drawer head are available by substituting any two "B" or any one "F" character within the pattern number, example (AT3SLH6424MFN). Multiple "M" drawers may be specified providing they equal the total modules available.

A 6" drawer, behind a cupboard door is available by adding the numeral 1 to the end of the pattern number, example (AT3SLH6424BBFL1)

Single door towers: Include (2) locks. Double door towers: Include (2) locks. Wardrobe towers: Include (3) locks. 15" wide Side Access Bookcase and Display towers: Include (1) lock. 24" wide Side Access Bookcase and Display towers: Include (2) locks

Note: 6" drawer behind doors are not available within the wardrobe portion of towers. Drawers behind doors can be specified with fronts painted in one of 6 accent colors. If an accent color is not selected the fronts will be painted black. Accent colors include, (MEY) Memo Yellow, (MRG) Marine Grey, (SFG) Seafoam Green, (REG) Robbins Egg Blue, (SSP) Sunset Pink and (KRD) Knoll

Note: Drawer behind door list pricing is as follows: 1=\$250

Application Notes

Hanging rails and other accessories are not included and must be ordered separately. Hanging rails are included with 24" and 30" wide lateral drawers only. (See Tower Accessories for pricing and order entry information)

Half depth adjustable shelves and coat hooks may be ordered separately allowing the cupboard area of the 15'', 24''' and 30'' wide towers to support binders as well as shorter coats. (See Tower Accessories for pricing and order entry information)

Critical Dimensions

Dimensions under, w, d and h are actual to the nearest 1/16

50'', 57'' and 64'' Tower Internal

- Box and M drawer height: 4⁵/16"
- Box and M drawer width: 121/16"
- Box and M drawer depth: 183/8"
- File drawer height: 9¹/₄/
- File drawer width: 121/16"
- File drawer depth: 183/8"
- Wide drawer height: 9%16"
- Wide drawer width: 203/4"
- Wide drawer depth: 227/8"

description	type	W	d	h	lock	pattern no.	P1	P2	Р3
57" High tower with one box and two file drawers	left hand	297/8"	231/2"	56³/16"	Y	AT3WSLH5730BFFL	\$2,499.	\$2,874.	\$2,997.
and door and wardrobe (left hand shown)	right hand	297/8"	231/2"	56³/16"	Y	AT3WSRH5730BFFL	2,499.	2,874.	2.997.



57" High tower with three file drawers and door and wardrobe (left hand shown)

left hand	$23^{7}/8''$	$23^{1}/2''$	563/16"	Y	AT3WSLH5724FFFL	2,435.	2,800.	2,919.
right hand	237/8"	231/2"	563/16"	Y	AT3WSRH5724FFFL	2,435.	2,800.	2,919.



57" High tower with two file drawers and door and wardrobe (left hand shown)

left hand	23 1/8"	$23^{1}/2''$	563/16"	Y	AT3WSLH5724FFL	2,043.	2,350.	2,450.
right hand	237/8"	231/2"	563/16"	Y	AT3WSRH5724FFL	2,043.	2,350.	2,450.



Order Code

Example: AT3SBLH5724BBFL-NJ AT3 Series 2 Steel Front SB Side Access Bookcase LH Left Hand Access 57 57" High 24 24" Wide В Box Drawer В Box Drawer F File Drawer L Locking NJ Medium Grey paint finish

Specification Information

For non-locking towers, deduct \$60 from the list price for single and double door units or \$75 list for units with wardobe. Subtitute the "L" suffix with a "N" within the pattern number to designate a non-locking unit, example (AT3SLH6424BBFN)

"M" drawers consisting of a box drawer body with a file drawer head are available by substituting any two "B" or any one "F" character within the pattern number, example (AT3SLH6424MFN). Multiple "M" drawers may be specified providing they equal the total modules available.

A 6" drawer, behind a cupboard door is available by adding the numeral 1 to the end of the pattern number, example (AT3SLH6424BBFL1)

Single door towers: Include (2) locks. Double door towers: Include (2) locks. Wardrobe towers: Include (3) locks. 15" wide Side Access Bookcase and Display towers: Include (1) lock. 24" wide Side Access Bookcase and Display towers: Include (2) locks

Note: 6" drawer behind doors are not available within the wardrobe portion of towers. Drawers behind doors can be specified with fronts painted in one of 6 accent colors. If an accent color is not selected the fronts will be painted black. Accent colors include, (MEY) Memo Yellow, (MRG) Marine Grey, (SFG) Seafoam Green, (REG) Robbins Egg Blue, (SSP) Sunset Pink and (KRD) Knoll Red

Note: Drawer behind door list pricing is as follows: 1=\$250

Application Notes

Hanging rails and other accessories are not included and must be ordered separately. Hanging rails are included with 24" and 30" wide lateral drawers only. (See Tower Accessories for pricing and order entry information)

Half depth adjustable shelves and coat hooks may be ordered separately allowing the cupboard area of the 15", 24" and 30" wide towers to support binders as well as shorter coats. (See Tower Accessories for pricing and order entry information)

Critical Dimensions

Dimensions under, \boldsymbol{w} , \boldsymbol{d} and \boldsymbol{h} are actual to the nearest $^1/_16''$

50'', 57'' and 64'' Tower Internal Dimensions

- Box and M drawer height: 45/16"
- Box and M drawer width: 121/16'
- Box and M drawer depth: 18³/₈"
- File drawer height: 9¹/₄"
- File drawer width: 12 1/16"
- File drawer depth: 18³/₈"
- Wide drawer height: 9%16"
- Wide drawer width: 20³/₄"
- Wide drawer depth: 22⁷/8"

description	type	W	d	h	lock	pattern no.	P1	P2	Р3
57" High Side Access Bookcase with two box and	left hand	23 7/8"	231/2"	573/16"	Y	AT3WSBLH5724BBFL	\$2,569.	\$2,954.	\$3,081.
one file drawer with wardrobe (left hand shown)	right hand	237/8"	231/2"	573/16"	Y	AT3WSBRH5724BBFL	2,569.	2,954.	3,081.



57" High Side Access Bookcase with two file drawers with wardrobe (left hand shown)

left hand	23 7/8"	$23^{1}/2''$	56³/16"	Y	AT3WSBLH5724FFL	2,477.	2,847.	2,970.
right hand	l 23 7/8"	231/2"	563/16"	Y	AT3WSBRH5724FFL	2,477.	2,847.	2,970.



57" High Single Door tower with wide drawer (left hand shown)

left hand	23 78"	23 1/2"	56 %16"	Y	AT3SLH5724WL	1,792.	2,061.	2,150.
right hand	23 1/8"	231/2"	563/16"	Y	AT3SRH5724WL	1,792.	2,061.	2,150.



Order Code

NJ

AT3 Series 2 Steel Front SB Side Access Bookcase LH Left Hand Access 57 57" High 24 24" Wide В Box Drawer В Box Drawer F File Drawer L Locking

Medium Grey paint

finish

Example: AT3SBLH5724BBFL-NJ

Specification Information

For non-locking towers, deduct \$60 from the list price for single and double door units or \$75 list for units with wardobe. Subtitute the "L" suffix with a "N" within the pattern number to designate a non-locking unit, example (AT3SLH6424BBFN)

"M" drawers consisting of a box drawer body with a file drawer head are available by substituting any two "B" or any one "F" character within the pattern number, example (AT3SLH6424MFN). Multiple "M" drawers may be specified providing they equal the total modules available.

A 6" drawer, behind a cupboard door is available by adding the numeral 1 to the end of the pattern number, example (AT3SLH6424BBFL1)

Single door towers: Include (2) locks. Double door towers: Include (2) locks. Wardrobe towers: Include (3) locks. 15" wide Side Access Bookcase and Display towers: Include (1) lock. 24" wide Side Access Bookcase and Display towers: Include (2) locks

Note: 6" drawer behind doors are not available within the wardrobe portion of towers. Drawers behind doors can be specified with fronts painted in one of 6 accent colors. If an accent color is not selected the fronts will be painted black. Accent colors include, (MEY) Memo Yellow, (MRG) Marine Grey, (SFG) Seafoam Green, (REG) Robbins Egg Blue, (SSP) Sunset Pink and (KRD) Knoll

Note: Drawer behind door list pricing is as follows: 1=\$250

Application Notes

Hanging rails and other accessories are not included and must be ordered separately. Hanging rails are included with 24" and 30" wide lateral drawers only. (See Tower Accessories for pricing and order entry information)

Half depth adjustable shelves and coat hooks may be ordered separately allowing the cupboard area of the 15", 24" and 30" wide towers to support binders as well as shorter coats. (See Tower Accessories for pricing and order entry information)

Critical Dimensions

Dimensions under, w, d and h are actual to the nearest 1/16

50", 57" and 64" Tower Internal

- Box and M drawer height: 4⁵/16"
- Box and M drawer width: 121/16"
- Box and M drawer depth: 183/8"
- File drawer height: 9¹/₄
- File drawer width: 121/16"
- File drawer depth: 183/8"
- Wide drawer height: 9%16"
- Wide drawer width: 203/4"
- Wide drawer depth: 227/8"

description	type	W	d	h	lock	pattern no.	P1	P2	Р3
57" High Single Door tower with two wide	left hand	23 7/8"	231/2"	563/16"	Y	AT3SLH5724WWL	\$2,114.	\$2,432.	\$2,535.
drawers (left hand shown)	right hand	23 7/8"	231/2"	563/16"	Y	AT3SRH5724WWL	2,114.	2,432.	2,535.



57" High Double Door tower with one wide

$23^{7}/8''$	$23^{1}/_{2}''$	56³/16"	Y	AT3D5724WL	2,125.	2,443.	2,549.



24" and 30" wide double door cabinets may be ordered with a grommet option located in the back of the case by adding a "G" between the 4th and 5th character of the pattern number, example (AT3DG6424WL). Add \$100 for this option. Note: By adding a "G" option, the cabinet will also receive AV hinged doors.

57" High Double Door tower with two wide

237/8"	231/2"	563/16"	Y	AT3D5724WWL	2,505.	2,881.	3,004.



24" and 30" wide double door cabinets may be ordered with a grommet option located in the back of the case by adding a "G" between the 4th and 5th character of the pattern number, example (AT3DG6424WL). Add \$100 for this option. Note: By adding a "G" option, the cabinet will also receive AV hinged doors.

Order Code

Specification Information

Example: AT3SBLH5724BBFL-NJ For non-locking towers, deduct \$60 from the list price for single and Series 2 Steel Front double door units or \$75 list for Side Access Bookcase units with wardobe. Subtitute the Left Hand Access "L" suffix with a "N" within the pattern number to designate a 57" High non-locking unit, example 24" Wide (AT3SLH6424BBFN) Box Drawer

AT3 SB LH 57 24 В В Box Drawer F File Drawer L Locking NJ Medium Grey paint finish

"M" drawers consisting of a box drawer body with a file drawer head are available by substituting any two "B" or any one "F" character within the pattern number, example (AT3SLH6424MFN). Multiple "M" drawers may be specified providing they equal the total modules available.

A 6" drawer, behind a cupboard door is available by adding the numeral 1 to the end of the pattern number, example (AT3SLH6424BBFL1)

Single door towers: Include (2) locks. Double door towers: Include (2) locks. Wardrobe towers: Include (3) locks. 15" wide Side Access Bookcase and Display towers: Include (1) lock. 24" wide Side Access Bookcase and Display towers: Include (2) locks

Note: 6" drawer behind doors are not available within the wardrobe portion of towers. Drawers behind doors can be specified with fronts painted in one of 6 accent colors. If an accent color is not selected the fronts will be painted black. Accent colors include, (MEY) Memo Yellow, (MRG) Marine Grey, (SFG) Seafoam Green, (REG) Robbins Egg Blue, (SSP) Sunset Pink and (KRD) Knoll

Note: Drawer behind door list pricing is as follows: 1=\$250

Application Notes

Hanging rails and other accessories are not included and must be ordered separately. Hanging rails are included with 24" and 30" wide lateral drawers only. (See Tower Accessories for pricing and order entry information)

Half depth adjustable shelves and coat hooks may be ordered separately allowing the cupboard area of the 15", 24" and 30" wide towers to support binders as well as shorter coats. (See Tower Accessories for pricing and order entry information)

Critical Dimensions

Dimensions under, w, d and h are actual to the nearest 1/16

50", 57" and 64" Tower Internal Dimensions

- Box and M drawer height: 4⁵/16"
- Box and M drawer width: 121/16'
- Box and M drawer depth: 183/8"
- File drawer height: 9¹/₄
- File drawer width: 121/16"
- File drawer depth: 183/8"
- Wide drawer height: 9%16"
- Wide drawer width: 203/4"
- Wide drawer depth: 227/8"

description	type	W	d	h	lock	pattern no.	P1	P2	Р3
64" High Single Door tower with wide drawer (left	left hand	23 1/8"	231/2"	63 5/16"	Y	AT3SLH6424WL	\$1,857.	\$1,949.	\$2,047.
hand shown)	right hand	23 7/8"	231/2"	63 5/16"	Y	AT3SRH6424WL	1,857.	1,949.	2,047.



64" High Single Door tower with two wide drawers (left hand shown)

left hand	237/8''	$23^{1}/2''$	63 5/16"	Y	AT3SLH6424WWL	2,141.	2,249.	2,361.
right hand	23 1/8"	231/2"	63 5/16"	Y	AT3SRH6424WWL	2,141.	2,249.	2,361.



64" High Double Door tower with one wide

23 78	23 72	63 716	Y	A13D6424WL	2,164.	2,273.	2,387.



24" and 30" wide double door cabinets may be ordered with a grommet option located in the back of the case by adding a "G" between the 4th and 5th character of the pattern number, example (AT3DG6424WL). Add \$100 for this option.Note: By adding a "G" option, the cabinet will also receive AV hinged doors.

Order Code

Example: AT3SBLH5724BBFL-NJ AT3 Series 2 Steel Front SB Side Access Bookcase LH Left Hand Access 57 57" High 24 24" Wide В Box Drawer В Box Drawer F File Drawer L Locking NJ Medium Grey paint finish

Specification Information

For non-locking towers, deduct \$60 from the list price for single and double door units or \$75 list for units with wardobe. Subtitute the "L" suffix with a "N" within the pattern number to designate a non-locking unit, example (AT3SLH6424BBFN)

"M" drawers consisting of a box drawer body with a file drawer head are available by substituting any two "B" or any one "F" character within the pattern number, example (AT3SLH6424MFN). Multiple "M" drawers may be specified providing they equal the total modules available.

A 6" drawer, behind a cupboard door is available by adding the numeral 1 to the end of the pattern number, example (AT3SLH6424BBFL1)

Single door towers: Include (2) locks. Double door towers: Include (2) locks. Wardrobe towers: Include (3) locks. 15" wide Side Access Bookcase and Display towers: Include (1) lock. 24" wide Side Access Bookcase and Display towers: Include (2) locks

Note: 6" drawer behind doors are not available within the wardrobe portion of towers. Drawers behind doors can be specified with fronts painted in one of 6 accent colors. If an accent color is not selected the fronts will be painted black. Accent colors include, (MEY) Memo Yellow, (MRG) Marine Grey, (SFG) Seafoam Green, (REG) Robbins Egg Blue, (SSP) Sunset Pink and (KRD) Knoll

Note: Drawer behind door list pricing is as follows: 1=\$250

Application Notes

Hanging rails and other accessories are not included and must be ordered separately. Hanging rails are included with 24" and 30" wide lateral drawers only. (See Tower Accessories for pricing and order entry information)

Half depth adjustable shelves and coat hooks may be ordered separately allowing the cupboard area of the 15", 24" and 30" wide towers to support binders as well as shorter coats. (See Tower Accessories for pricing and order entry information)

Critical Dimensions

Dimensions under, \boldsymbol{w} , \boldsymbol{d} and \boldsymbol{h} are actual to the nearest $^1\!/_16''$

 $50^{\prime\prime},\,57^{\prime\prime}$ and $64^{\prime\prime}$ Tower Internal Dimensions

- Box and M drawer height: 45/16"
- Box and M drawer width: 12¹/16"
- Box and M drawer depth: 18³/₈"
- File drawer height: 9 1/4"
- File drawer width: 12 1/16"
- File drawer depth: 183/8"
- Wide drawer height: 9%16"
- Wide drawer width: 20³/4"
- Wide drawer depth: 22⁷/8"

description	type	W	d	h	lock	pattern no.	P1	P2	P3
64" High Double Door tower with two wide		23 7/8"	23 1/2"	63 5/16"	Y	AT3D6424WWL	\$2,569.	\$2,697.	\$2,832.

drawers

24" and 30" wide double door cabinets may be ordered with a grommet option located in the back of the case by adding a "G" between the 4th and 5th character of the pattern number, example (AT3DG6424WL). Add \$100 for this option.Note: By adding a "G" option, the cabinet will also receive AV hinged doors.

64" High tower with two box and one file drawer	left hand	237/8"	23 1/2"	63 5/16"	Y	AT3WSLH6424BBFL	2,583.	2,713.	2,847.
and door and wardrobe (left hand shown)	right hand	237/8"	231/2"	63 5/16"	Y	AT3WSRH6424BBFL	2.583.	2.713.	2.847.



64" High tower with two file drawers and door left hand 237/8" 23 1/2" 63 5/16" AT3WSLH6424FFL 2,103. 2,208. 2,318. and wardrobe (left hand shown) right hand 237/8" 23 1/2" 63 5/16" AT3WSRH6424FFL 2,103. 2,208. 2,318.



Order Code

Example: AT3SBLH5724BBFL-NJ AT3 Series 2 Steel Front SB Side Access Bookcase LH Left Hand Access 57 57" High 24 24" Wide В Box Drawer В Box Drawer F File Drawer L Locking NJ Medium Grey paint finish

Specification Information

For non-locking towers, deduct \$60 from the list price for single and double door units or \$75 list for units with wardobe. Subtitute the "L" suffix with a "N" within the pattern number to designate a non-locking unit, example (AT3SLH6424BBFN)

"M" drawers consisting of a box drawer body with a file drawer head are available by substituting any two "B" or any one "F" character within the pattern number, example (AT3SLH6424MFN). Multiple "M" drawers may be specified providing they equal the total modules available.

A 6" drawer, behind a cupboard door is available by adding the numeral 1 to the end of the pattern number, example (AT3SLH6424BBFL1)

Single door towers: Include (2) locks. Double door towers: Include (2) locks. Wardrobe towers: Include (3) locks. 15" wide Side Access Bookcase and Display towers: Include (1) lock. 24" wide Side Access Bookcase and Display towers: Include (2) locks

Note: 6" drawer behind doors are not available within the wardrobe portion of towers. Drawers behind doors can be specified with fronts painted in one of 6 accent colors. If an accent color is not selected the fronts will be painted black. Accent colors include, (MEY) Memo Yellow, (MRG) Marine Grey, (SFG) Seafoam Green, (REG) Robbins Egg Blue, (SSP) Sunset Pink and (KRD) Knoll Red

Note: Drawer behind door list pricing is as follows: 1=\$250

Application Notes

Hanging rails and other accessories are not included and must be ordered separately. Hanging rails are included with 24" and 30" wide lateral drawers only. (See Tower Accessories for pricing and order entry information)

Half depth adjustable shelves and coat hooks may be ordered separately allowing the cupboard area of the 15", 24" and 30" wide towers to support binders as well as shorter coats. (See Tower Accessories for pricing and order entry information)

Critical Dimensions

Dimensions under, **w**, **d** and **h** are actual to the nearest 1/16"

50'', 57'' and 64'' Tower Internal Dimensions

- Box and M drawer height: 45/16"
- Box and M drawer width: 121/16'
- Box and M drawer depth: 183/8"
- File drawer height: 9¹/₄"
- File drawer width: 12 1/16"
- File drawer depth: 18³/8"
- Wide drawer height: 9%16"
- Wide drawer width: 20³/₄"
- Wide drawer depth: 22⁷/8"

description	type	W	d	h	lock	pattern no.	P1	P2	Р3
64" High tower with one box and two file drawers	left hand	237/8"	231/2"	63 5/16"	Y	AT3WSLH6424BFFL	\$2,505.	\$2,631.	\$2,762.
and door and wardrobe (left hand shown)	right hand	23 7/8"	231/2"	63 5/16"	Y	AT3WSRH6424BFFL	2,505.	2,631.	2,762.



64" High tower with two box and two file drawers and door and wardrobe (left hand shown)

left hand	$23^{7}/8''$	$23^{1}/2''$	63 5/16"	Y	AT3WSLH6424BBFFL	2,706.	2,841.	2,984.
right hand	237/8"	231/2"	635/16"	Y	AT3WSRH6424BBFFL	2,706.	2,841.	2,984.



Order Code

Example: AT3SBLH5724BBFL-NJ AT3 Series 2 Steel Front SB Side Access Bookcase LH Left Hand Access 57 57" High 24 24" Wide В Box Drawer В Box Drawer F File Drawer L Locking NJ Medium Grey paint finish

Specification Information

For non-locking towers, deduct \$60 from the list price for single and double door units or \$75 list for units with wardobe. Subtitute the "L" suffix with a "N" within the pattern number to designate a non-locking unit, example (AT3SLH6424BBFN)

"M" drawers consisting of a box drawer body with a file drawer head are available by substituting any two "B" or any one "F" character within the pattern number, example (AT3SLH6424MFN). Multiple "M" drawers may be specified providing they equal the total modules available.

A 6" drawer, behind a cupboard door is available by adding the numeral 1 to the end of the pattern number, example (AT3SLH6424BBFL1)

Single door towers: Include (2) locks. Double door towers: Include (2) locks. Wardrobe towers: Include (3) locks. 15" wide Side Access Bookcase and Display towers: Include (1) lock. 24" wide Side Access Bookcase and Display towers: Include (2) locks

Note: 6" drawer behind doors are not available within the wardrobe portion of towers. Drawers behind doors can be specified with fronts painted in one of 6 accent colors. If an accent color is not selected the fronts will be painted black. Accent colors include, (MEY) Memo Yellow, (MRG) Marine Grey, (SFG) Seafoam Green, (REG) Robbins Egg Blue, (SSP) Sunset Pink and (KRD) Knoll Red

Note: Drawer behind door list pricing is as follows: 1=\$250

Application Notes

Hanging rails and other accessories are not included and must be ordered separately. Hanging rails are included with 24" and 30" wide lateral drawers only. (See Tower Accessories for pricing and order entry information)

Half depth adjustable shelves and coat hooks may be ordered separately allowing the cupboard area of the 15", 24" and 30" wide towers to support binders as well as shorter coats. (See Tower Accessories for pricing and order entry information)

Critical Dimensions

Dimensions under, \boldsymbol{w} , \boldsymbol{d} and \boldsymbol{h} are actual to the nearest $^1/_16''$

50", 57" and 64" Tower Internal Dimensions

- Box and M drawer height: 45/16"
- Box and M drawer width: 121/16"
- Box and M drawer depth: 18³/₈"
- File drawer height: 9¹/₄/₄
- File drawer width: 12 1/16"
- File drawer depth: 18³/₈"
- Wide drawer height: 9%16"
- Wide drawer width: 20³/₄"
- Wide drawer depth: 22 7/8"

description	type	W	d	h	lock	pattern no.	P1	P2	P3
64" High tower with three file drawers and door	left hand	23 7/8"	23 1/2"	63 5/16"	Y	AT3WSLH6424FFFL	\$2,493.	\$2,617.	\$2,748.
and wardrobe (left hand shown)	right hand	237/8"	231/2"	635/16"	Y	AT3WSRH6424FFFL	2,493.	2,617.	2,748.



64" High tower with four file drawers and door and wardrobe (left hand shown)

left hand	237/8''	$23^{1}/2''$	635/16"	Y	AT3WSLH6424FFFFL	2,742.	2,881.	3,023.
right hand	23 7/8"	23 1/2"	635/16"	Y	AT3WSRH6424FFFFL	2,742.	2,881.	3,023.



Order Code

Example: AT3SBLH5724BBFL-NJ AT3 Series 2 Steel Front SB Side Access Bookcase LH Left Hand Access 57 57" High 24 24" Wide В Box Drawer В Box Drawer F File Drawer L Locking NJ Medium Grey paint finish

Specification Information

For non-locking towers, deduct \$60 from the list price for single and double door units or \$75 list for units with wardobe. Subtitute the "L" suffix with a "N" within the pattern number to designate a non-locking unit, example (AT3SLH6424BBFN)

"M" drawers consisting of a box drawer body with a file drawer head are available by substituting any two "B" or any one "F" character within the pattern number, example (AT3SLH6424MFN). Multiple "M" drawers may be specified providing they equal the total modules available.

A 6" drawer, behind a cupboard door is available by adding the numeral 1 to the end of the pattern number, example (AT3SLH6424BBFL1)

Single door towers: Include (2) locks. Double door towers: Include (2) locks. Wardrobe towers: Include (3) locks. 15" wide Side Access Bookcase and Display towers: Include (1) lock. 24" wide Side Access Bookcase and Display towers: Include (2) locks

Note: 6" drawer behind doors are not available within the wardrobe portion of towers. Drawers behind doors can be specified with fronts painted in one of 6 accent colors. If an accent color is not selected the fronts will be painted black. Accent colors include, (MEY) Memo Yellow, (MRG) Marine Grey, (SFG) Seafoam Green, (REG) Robbins Egg Blue, (SSP) Sunset Pink and (KRD) Knoll

Note: Drawer behind door list pricing is as follows: 1=\$250

Application Notes

Hanging rails and other accessories are not included and must be ordered separately. Hanging rails are included with 24" and 30" wide lateral drawers only. (See Tower Accessories for pricing and order entry information)

Half depth adjustable shelves and coat hooks may be ordered separately allowing the cupboard area of the 15", 24" and 30" wide towers to support binders as well as shorter coats. (See Tower Accessories for pricing and order entry information)

Critical Dimensions

Dimensions under, \mathbf{w} , \mathbf{d} and \mathbf{h} are actual to the nearest $^{1}/_{16}''$

50'', 57'' and 64'' Tower Internal Dimensions

- \bullet Box and M drawer height: $4^{5}/16''$
- Box and M drawer width: 121/16'
- Box and M drawer depth: 183/8"
- File drawer height: 9¹/₄"
- File drawer width: 12 1/16"
- File drawer depth: 183/8"
- Wide drawer height: 9%16"
- Wide drawer width: 20³/₄"
- Wide drawer depth: 22⁷/8"

description	type	W	d	h	lock	pattern no.	P1	P2	Р3
64" High Side Access Bookcase with two box and	left hand	23 7/8"	231/2"	63 5/16"	Y	AT3WSBLH6424BBFL	\$2,624.	\$2,753.	\$2,892.
one file drawer with wardrobe (left hand shown)	right hand	237/8"	231/2"	635/16"	Y	AT3WSBRH6424BBFL	2,624.	2,753.	2,892.



64" High Side Access Bookcase with two file drawers with wardrobe (left hand shown)

left hand	237/8''	$23^{1}/2''$	63 5/16"	Y	AT3WSBLH6424FFL	2,534.	2,661.	2,793.
right hand	237/8"	231/2"	635/16"	Y	AT3WSBRH6424FFL	2,534.	2,661.	2,793.



64" High Display tower with two box and one file drawer and wardrobe (left hand shown)

left hand	23 78"	23 72"	63 7/16"	Y	AT3WBDLH6424BBFL	2,649.	2,782.	2,921.
right hand	237/8"	231/2"	635/16"	Y	AT3WBDRH6424BBFL	2,649.	2,782.	2,921.



Order Code

Specification Information

Example: AT3SBLH5724BBFL-NJ AT3 Series 2 Steel Front SB Side Access Bookcase LH Left Hand Access 57 57" High 24 24" Wide В Box Drawer В Box Drawer F File Drawer L Locking NJ Medium Grey paint finish

For non-locking towers, deduct \$60 from the list price for single and double door units or \$75 list for units with wardobe. Subtitute the "L" suffix with a "N" within the pattern number to designate a non-locking unit, example (AT3SLH6424BBFN)

"M" drawers consisting of a box drawer body with a file drawer head are available by substituting any two "B" or any one "F" character within the pattern number, example (AT3SLH6424MFN). Multiple "M" drawers may be specified providing they equal the total modules available.

A 6" drawer, behind a cupboard door is available by adding the numeral 1 to the end of the pattern number, example (AT3SLH6424BBFL1)

Single door towers: Include (2) locks. Double door towers: Include (2) locks. Wardrobe towers: Include (3) locks. 15" wide Side Access Bookcase and Display towers: Include (1) lock. 24" wide Side Access Bookcase and Display towers: Include (2) locks

Note: 6" drawer behind doors are not available within the wardrobe portion of towers. Drawers behind doors can be specified with fronts painted in one of 6 accent colors. If an accent color is not selected the fronts will be painted black. Accent colors include, (MEY) Memo Yellow, (MRG) Marine Grey, (SFG) Seafoam Green, (REG) Robbins Egg Blue, (SSP) Sunset Pink and (KRD) Knoll

Note: Drawer behind door list pricing is as follows: 1=\$250

Application Notes

Hanging rails and other accessories are not included and must be ordered separately. Hanging rails are included with 24" and 30" wide lateral drawers only. (See Tower Accessories for pricing and order entry information)

Half depth adjustable shelves and coat hooks may be ordered separately allowing the cupboard area of the 15", 24" and 30" wide towers to support binders as well as shorter coats. (See Tower Accessories for pricing and order entry information)

Critical Dimensions

Dimensions under, w, d and h are actual to the nearest 1/16

50'', 57'' and 64'' Tower Internal

- Box and M drawer height: 4⁵/16"
- Box and M drawer width: 121/16"
- Box and M drawer depth: 183/8"
- File drawer height: 9¹/₄
- File drawer width: 121/16"
- File drawer depth: 183/8"
- Wide drawer height: 9%16"
- Wide drawer width: 203/4"
- Wide drawer depth: 227/8"

description	type	W	d	h	lock	pattern no.	P1	P2	Р3
64" High Display tower with two file drawers and	left hand	23 7/8"	231/2"	63 5/16"	Y	AT3WBDLH6424FFL	\$2,557.	\$2,687.	\$2,819.
wardrobe (left hand shown)	right hand	23 7/8"	231/2"	635/16"	Y	AT3WBDRH6424FFL	2,557.	2,687.	2,819.



Order Code

Example:	AT3SBLH5724BBFL-NJ
AT3	Series 2 Steel Front
SB	Side Access Bookcase
LH	Left Hand Access
57	57" High
24	24" Wide
В	Box Drawer
В	Box Drawer
F	File Drawer
L	Locking
NJ	Medium Grey paint
	finish

Specification Information

For non-locking towers, deduct \$60 from the list price for single and double door units or \$75 list for units with wardobe. Subtitute the "L" suffix with a "N" within the pattern number to designate a non-locking unit, example (AT3SLH6424BBF**N**)

"M" drawers consisting of a box drawer body with a file drawer head are available by substituting any two "B" or any one "F" character within the pattern number, example (AT3SLH6424MFN). Multiple "M" drawers may be specified providing they equal the total modules available.

A 6" drawer, behind a cupboard door is available by adding the numeral 1 to the end of the pattern number, example (AT3SLH6424BBFL1)

Single door towers: Include (2) locks. Double door towers: Include (2) locks. Wardrobe towers: Include (3) locks. 15" wide Side Access Bookcase and Display towers: Include (1) lock. 24" wide Side Access Bookcase and Display towers: Include (2) locks

Note: 6" drawer behind doors are not available within the wardrobe portion of towers. Drawers behind doors can be specified with fronts painted in one of 6 accent colors. If an accent color is not selected the fronts will be painted black. Accent colors include, (MEY) Memo Yellow, (MRG) Marine Grey, (SFG) Seafoam Green, (REG) Robbins Egg Blue, (SSP) Sunset Pink and (KRD) Knoll

Note: Drawer behind door list pricing is as follows: 1=\$250

Application Notes

Hanging rails and other accessories are not included and must be ordered separately. Hanging rails are included with 24" and 30" wide lateral drawers only. (See Tower Accessories for pricing and order entry information)

Half depth adjustable shelves and coat hooks may be ordered separately allowing the cupboard area of the 15", 24" and 30" wide towers to support binders as well as shorter coats. (See Tower Accessories for pricing and order entry information)

Critical Dimensions

Dimensions under, w, d and h are actual to the nearest 1/16

50", 57" and 64" Tower Internal

- Box and M drawer height: 4⁵/16"
- Box and M drawer width: 121/16'
- Box and M drawer depth: 183/8"
- File drawer height: 91/4'
- File drawer width: 121/16"
- File drawer depth: 183/8"
- Wide drawer height: 9%16"
- Wide drawer width: 203/4"
- Wide drawer depth: 227/8"

description	type	W	d	h	lock	pattern no.	P1	P2	Р3
50" High Double Door tower with one wide		297/8"	23 1/2"	485/16"	Y	AT3D5030WL	\$2,390.	\$2,510.	\$2,635.

 $50^{\prime\prime}$ High Double Door tower with one wide drawer



24" and 30" wide double door cabinets may be ordered with a grommet option located in the back of the case by adding a "G" between the 4th and 5th character of the pattern number, example (AT3DG6424WL). Add \$100 for this option.Note: By adding a "G" option, the cabinet will also receive AV hinged doors.

50" High Double Door tower with two wide



23 1/2"

485/16"

Y AT3D5030WWL

2,861.

3,00

004.

3,153.



24" and 30" wide double door cabinets may be ordered with a grommet option located in the back of the case by adding a "G" between the 4th and 5th character of the pattern number, example (AT3DG6424WL). Add \$100 for this option.Note: By adding a "G" option, the cabinet will also receive AV hinged doors.

Order Code

Example: AT3WSLH5730BBFL-AT3 Series 2 Currents Front WS Wardrobe and Single Door LH Left Hand Access 57 57" High 30 30" Wide В Box Drawer В Box Drawer F File Drawer Locking NJ Medium Grey paint

Specification Information

For non-locking towers, deduct \$60 from the list price for single and double door units or \$75 list for units with wardobe. Subtitute the "L" suffix with a "N" within the pattern number to designate a non-locking unit, example (AT3WSLH5030BBFN)

"M" drawers consisting of a box drawer body with a file drawer head are available by substituting any two "B" or any one "F" character within the pattern number, example (AT3WSLH5030MFN). Multiple "M" drawers may be specified providing they equal the total modules available.

A 6" drawer, behind a cupboard door is available by adding the numeral 1 to the end of the pattern number, example (AT3WSLH5030BBFL1)

Single door towers: Include (2) locks. Double door towers: Include (2) locks. Wardrobe towers: Include (3) locks. 15" wide Side Access Bookcase and Display towers: Include (1) lock. 24" wide Side Access Bookcase and Display towers: Include (2) locks

Note: 6" drawer behind doors are not available within the wardrobe portion of towers. Drawers behind doors can be specified with fronts painted in one of 6 accent colors. If an accent color is not selected the fronts will be painted black. Accent colors include, (MEY) Memo Yellow, (MRG) Marine Grey, (SFG) Seafoam Green, (REG) Robbins Egg Blue, (SSP) Sunset Pink and (KRD) Knoll Red

Note: Drawer behind door list pricing is as follows: 1=\$250

Application Notes

Hanging rails and other accessories are not included and must be ordered separately. Hanging rails are included with 24" and 30" wide larteral drawers only. (See Tower Accessories for pricing and order entry information)

Half depth adjustable shelves and coat hooks may be ordered separately allowing the cupboard area of the 15", 24" and 30" wide towers to support binders as well as shorter coats. (See Tower Accessories for pricing and order entry information)

Critical Dimensions

Dimensions under, \mathbf{w} , \mathbf{d} and \mathbf{h} are actual to the nearest 1/16''

50", 57" and 64" Tower Internal Dimensions

- Box and M drawer height: 45/16"
- Box and M drawer width: 121/16"
- Box and M drawer depth: 183/8"
- File drawer height: 9 1/4'
- File drawer width: 12 1/16"
- File drawer depth: 18³/8"
- Wide drawer height: 9%16"
- Wide drawer width: 20³/₄"
- Wide drawer depth: 22 1/8"

description	type	W	d	h	lock	pattern no.	P1	P2	Р3
50" High tower with two box and one file drawer	left hand	297/8"	231/2"	485/16"	Y	AT3WSLH5030BBFL	\$2,378.	\$2,497.	\$2,622.
and door and wardrobe (left hand shown)	right hand	297/8"	231/2"	485/16"	Y	AT3WSRH5030BBFL	2,378.	2,497.	2,622.



50" High tower with two file drawers and door and wardrobe (left hand shown) left hand 297%" right hand 297%"

left hand	297/8"	$23^{1}/2''$	485/16"	Y	AT3WSLH5030FFL	2,199.	2,311.	2,422.
right hand	297/8"	231/2"	485/16"	Y	AT3WSRH5030FFL	2,199.	2,311.	2,422.



Order Code

Example: AT3WSLH5730BBFL-AT3 Series 2 Currents Front WS Wardrobe and Single Door LH Left Hand Access 57 57" High 30 30" Wide В Box Drawer В Box Drawer F File Drawer Locking NJ Medium Grey paint

Specification Information

For non-locking towers, deduct \$60 from the list price for single and double door units or \$75 list for units with wardobe. Subtitute the "L" suffix with a "N" within the pattern number to designate a non-locking unit, example (AT3WSLH5030BBFN)

"M" drawers consisting of a box drawer body with a file drawer head are available by substituting any two "B" or any one "F" character within the pattern number, example (AT3WSLH5030MFN). Multiple "M" drawers may be specified providing they equal the total modules available.

A 6" drawer, behind a cupboard door is available by adding the numeral 1 to the end of the pattern number, example (AT3WSLH5030BBFL1)

Single door towers: Include (2) locks. Double door towers: Include (2) locks. Wardrobe towers: Include (3) locks. 15" wide Side Access Bookcase and Display towers: Include (1) lock. 24" wide Side Access Bookcase and Display towers: Include (2) locks

Note: 6" drawer behind doors are not available within the wardrobe portion of towers. Drawers behind doors can be specified with fronts painted in one of 6 accent colors. If an accent color is not selected the fronts will be painted black. Accent colors include, (MEY) Memo Yellow, (MRG) Marine Grey, (SFG) Seafoam Green, (REG) Robbins Egg Blue, (SSP) Sunset Pink and (KRD) Knoll Red.

Note: Drawer behind door list pricing is as follows: 1=\$250

Application Notes

Hanging rails and other accessories are not included and must be ordered separately. Hanging rails are included with 24" and 30" wide larteral drawers only. (See Tower Accessories for pricing and order entry information)

Half depth adjustable shelves and coat hooks may be ordered separately allowing the cupboard area of the 15", 24" and 30" wide towers to support binders as well as shorter coats. (See Tower Accessories for pricing and order entry information)

Critical Dimensions

Dimensions under, **w**, **d** and **h** are actual to the nearest $\frac{1}{16}$ "

 $50^{\prime\prime},\,57^{\prime\prime}$ and $64^{\prime\prime}$ Tower Internal Dimensions

- Box and M drawer height: 45/16"
- Box and M drawer width: 12 1/16
- Box and M drawer depth: 183/8"
- File drawer height: 91/4"
- File drawer width: 121/16"
- File drawer depth: 18³/₈"
- Wide drawer height: 9%16"
- Wide drawer width: 20³/₄"
- Wide drawer depth: 22%

description	type	w	d	h	lock	pattern no.	P1	P2	Р3
50" High tower with three file drawers and door	left hand	297/8"	231/2"	485/16"	Y	AT3WSLH5030FFFL	\$2,419.	\$2,540.	\$2,667.
and wardrobe (left hand shown)	right hand	297/8"	231/2"	485/16"	Y	AT3WSRH5030FFFL	2,419.	2,540.	2,667.



50" High tower with one box and two file drawers and door and wardrobe (left hand shown)

3	left hand	297/8"	$23^{1}/2''$	485/16"	Y	AT3WSLH5030BFFL	2,400.	2,518.	2,646.
	right hand	297/8"	231/2"	485/16"	Y	AT3WSRH5030BFFL	2,400.	2,518.	2,646.



Order Code

Example: AT3WSLH5730BBFL-AT3 Series 2 Currents Front WS Wardrobe and Single Door LH Left Hand Access 57 57" High 30 30" Wide В Box Drawer В Box Drawer F File Drawer Locking NJ Medium Grey paint

Specification Information

For non-locking towers, deduct \$60 from the list price for single and double door units or \$75 list for units with wardobe. Subtitute the "L" suffix with a "N" within the pattern number to designate a non-locking unit, example (AT3WSLH5030BBFN)

"M" drawers consisting of a box drawer body with a file drawer head are available by substituting any two "B" or any one "F" character within the pattern number, example (AT3WSLH5030MFN). Multiple "M" drawers may be specified providing they equal the total modules available.

A 6" drawer, behind a cupboard door is available by adding the numeral 1 to the end of the pattern number, example (AT3WSLH5030BBFL1)

Single door towers: Include (2) locks. Double door towers: Include (2) locks. Wardrobe towers: Include (3) locks. 15" wide Side Access Bookcase and Display towers: Include (1) lock. 24" wide Side Access Bookcase and Display towers: Include (2) locks

Note: 6" drawer behind doors are not available within the wardrobe portion of towers. Drawers behind doors can be specified with fronts painted in one of 6 accent colors. If an accent color is not selected the fronts will be painted black. Accent colors include, (MEY) Memo Yellow, (MRG) Marine Grey, (SFG) Seafoam Green, (REG) Robbins Egg Blue, (SSP) Sunset Pink and (KRD) Knoll Red.

Note: Drawer behind door list pricing is as follows: 1=\$250

Application Notes

Hanging rails and other accessories are not included and must be ordered separately. Hanging rails are included with 24" and 30" wide larteral drawers only. (See Tower Accessories for pricing and order entry information)

Half depth adjustable shelves and coat hooks may be ordered separately allowing the cupboard area of the 15", 24" and 30" wide towers to support binders as well as shorter coats. (See Tower Accessories for pricing and order entry information)

Critical Dimensions

Dimensions under, \mathbf{w} , \mathbf{d} and \mathbf{h} are actual to the nearest $^{1}/_{16}''$

 $50^{\prime\prime},\,57^{\prime\prime}$ and $64^{\prime\prime}$ Tower Internal Dimensions

- Box and M drawer height: 45/16"
- Box and M drawer width: 121/16"
- Box and M drawer depth: 183/8"
- File drawer height: 91/4'
- File drawer width: 121/16"
- File drawer depth: 183/8"
- Wide drawer height: 9%16"
- Wide drawer width: 20³/₄"
- Wide drawer depth: 22 1/8"

description	type	W	d	h	lock	pattern no.	P1	P2	Р3
50" High tower with two box and two file drawers	left hand	297/8"	23 1/2"	485/16"	Y	AT3WSLH5030BBFFL	\$2,634.	\$2,767.	\$2,905.
and door and wardrobe (left hand shown)	right hand	297/8"	231/2"	485/16"	Y	AT3WSRH5030BBFFL	2,634.	2,767.	2,905.

231/2"

563/16"

297/8"



57" High Double Door tower with one wide

drawer			

24" and 30" wide double door cabinets may be ordered with a grommet option located in the back of the case by adding a "G" between the 4th and 5th character of the pattern number, example (AT3DG6424WL). Add \$100 for this option. Note: By adding a "G" option, the cabinet will also receive AV hinged doors.

AT3D5730WL

Order Code

Example: AT3WSLH5730BBFL-AT3 Series 2 Currents Front WS Wardrobe and Single Door LH Left Hand Access 57 57" High 30 30" Wide В Box Drawer В Box Drawer F File Drawer Locking NJ Medium Grey paint

Specification Information

For non-locking towers, deduct \$60 from the list price for single and double door units or \$75 list for units with wardobe. Subtitute the "L" suffix with a "N" within the pattern number to designate a non-locking unit, example (AT3WSLH5030BBFN)

"M" drawers consisting of a box drawer body with a file drawer head are available by substituting any two "B" or any one "F" character within the pattern number, example (AT3WSLH5030MFN). Multiple "M" drawers may be specified providing they equal the total modules available.

A 6" drawer, behind a cupboard door is available by adding the numeral 1 to the end of the pattern number, example (AT3WSLH5030BBFL1)

Single door towers: Include (2) locks. Double door towers: Include (2) locks. Wardrobe towers: Include (3) locks. 15" wide Side Access Bookcase and Display towers: Include (1) lock. 24" wide Side Access Bookcase and Display towers: Include (2) locks

Note: 6" drawer behind doors are not available within the wardrobe portion of towers. Drawers behind doors can be specified with fronts painted in one of 6 accent colors. If an accent color is not selected the fronts will be painted black. Accent colors include, (MEY) Memo Yellow, (MRG) Marine Grey, (SFG) Seafoam Green, (REG) Robbins Egg Blue, (SSP) Sunset Pink and (KRD) Knoll

Note: Drawer behind door list pricing is as follows: 1=\$250

Application Notes

Hanging rails and other accessories are not included and must be ordered separately. Hanging rails are included with 24" and 30" wide larteral drawers only. (See Tower Accessories for pricing and order entry information)

Half depth adjustable shelves and coat hooks may be ordered separately allowing the cupboard area of the 15", 24" and 30" wide towers to support binders as well as shorter coats. (See Tower Accessories for pricing and order entry information)

Critical Dimensions

2.452.

2.820.

2.941.

Dimensions under, w, d and h are actual to the nearest 1/16'

50", 57" and 64" Tower Internal Dimensions

- Box and M drawer height: 45/16"
- Box and M drawer width: 121/16'
- Box and M drawer depth: 183/8"
- File drawer height: 91/4'
- File drawer width: 12 1/16" File drawer depth: 183/8"
- Wide drawer height: 9%16"
- Wide drawer width: 203/4"
- Wide drawer depth: 22⁷/8"

description	type	W	d	h	lock	pattern no.	P1	P2	P3
57" High Double Door tower with two wide		297/8"	23 1/2"	56³/16"	Y	AT3D5730WWL	\$2,986.	\$3,433.	\$3,582.

drawers



24" and 30" wide double door cabinets may be ordered with a grommet option located in the back of the case by adding a "G" between the 4th and 5th character of the pattern number, example (AT3DG6424WL). Add \$100 for this option. Note: By adding a "G" option, the cabinet will also receive AV hinged doors.

57" High tower with two box and one file drawer	left hand	297/8"	231/2"	56³/16"	Y	AT3WSLH5730BBFL	2,490.	2,862.	2,986.
and door and wardrobe (left hand shown)	right hand	297/8"	23 1/2"	563/16"	Y	AT3WSRH5730BBFL	2,490.	2,862.	2,986.



Order Code

Example: AT3WSLH5730BBFL-AT3 Series 2 Currents Front WS Wardrobe and Single Door LH Left Hand Access 57 57" High 30 30" Wide В Box Drawer В Box Drawer F File Drawer Locking NJ Medium Grey paint

Specification Information

For non-locking towers, deduct \$60 from the list price for single and double door units or \$75 list for units with wardobe. Subtitute the "L" suffix with a "N" within the pattern number to designate a non-locking unit, example (AT3WSLH5030BBFN)

"M" drawers consisting of a box drawer body with a file drawer head are available by substituting any two "B" or any one "F" character within the pattern number, example (AT3WSLH5030MFN). Multiple "M" drawers may be specified providing they equal the total modules available.

A 6" drawer, behind a cupboard door is available by adding the numeral 1 to the end of the pattern number, example (AT3WSLH5030BBFL1)

Single door towers: Include (2) locks. Double door towers: Include (2) locks. Wardrobe towers: Include (3) locks. 15" wide Side Access Bookcase and Display towers: Include (1) lock. 24" wide Side Access Bookcase and Display towers: Include (2) locks

Note: 6" drawer behind doors are not available within the wardrobe portion of towers. Drawers behind doors can be specified with fronts painted in one of 6 accent colors. If an accent color is not selected the fronts will be painted black. Accent colors include, (MEY) Memo Yellow, (MRG) Marine Grey, (SFG) Seafoam Green, (REG) Robbins Egg Blue, (SSP) Sunset Pink and (KRD) Knoll

Note: Drawer behind door list pricing is as follows: 1=\$250

Application Notes

Hanging rails and other accessories are not included and must be ordered separately. Hanging rails are included with 24" and 30" wide larteral drawers only. (See Tower Accessories for pricing and order entry information)

Half depth adjustable shelves and coat hooks may be ordered separately allowing the cupboard area of the 15'', 24''' and 30'' wide towers to support binders as well as shorter coats. (See Tower Accessories for pricing and order entry information)

Critical Dimensions

Dimensions under, w, d and h are actual to the nearest 1/16'

50", 57" and 64" Tower Internal Dimensions

- Box and M drawer height: 45/16" Box and M drawer width: 121/16"
- Box and M drawer depth: 183/8"
- File drawer height: 91/4'
- File drawer width: 12 1/16" File drawer depth: 183/8"
- Wide drawer height: 9%16"
- Wide drawer width: 203/4"
- Wide drawer depth: 22⁷/8"

description	type	W	d	h	lock	pattern no.	P1	P2	P3
57" High tower with two file drawers and door	left hand	297/8"	231/2"	56³/16"	Y	AT3WSLH5730FFL	\$2,314.	\$2,660.	\$2,774.
and wardrobe (left hand shown)	right hand	297/8"	231/2"	563/16"	Y	AT3WSRH5730FFL	2,314.	2,660.	2,774.



57" High tower with three file drawers and door	left hand	297/8"	231/2"	563/16"	Y	AT3WSLH5730FFFL	2,489.	2,861.	2,985.
and wardrobe (left hand shown)	right hand	297/8"	231/2"	563/16"	Y	AT3WSRH5730FFFL	2,489.	2,861.	2,985.



Order Code

Example: AT3WSLH5730BBFL-Series 2 Currents Front AT3 WS Wardrobe and Single Door LH Left Hand Access 57 57" High 30 30" Wide В Box Drawer В Box Drawer F File Drawer Locking NJ Medium Grey paint

Specification Information

For non-locking towers, deduct \$60 from the list price for single and double door units or \$75 list for units with wardobe. Subtitute the "L" suffix with a "N" within the pattern number to designate a non-locking unit, example (AT3WSLH5030BBFN)

"M" drawers consisting of a box drawer body with a file drawer head are available by substituting any two "B" or any one "F" character within the pattern number, example (AT3WSLH5030MFN). Multiple "M" drawers may be specified providing they equal the total modules available.

A 6" drawer, behind a cupboard door is available by adding the numeral 1 to the end of the pattern number, example (AT3WSLH5030BBFL1)

Single door towers: Include (2) locks. Double door towers: Include (2) locks. Wardrobe towers: Include (3) locks. 15" wide Side Access Bookcase and Display towers: Include (1) lock. 24" wide Side Access Bookcase and Display towers: Include (2) locks

Note: 6" drawer behind doors are not available within the wardrobe portion of towers. Drawers behind doors can be specified with fronts painted in one of 6 accent colors. If an accent color is not selected the fronts will be painted black. Accent colors include, (MEY) Memo Yellow, (MRG) Marine Grey, (SFG) Seafoam Green, (REG) Robbins Egg Blue, (SSP) Sunset Pink and (KRD) Knoll Red.

Note: Drawer behind door list pricing is as follows: 1=\$250

Application Notes

Hanging rails and other accessories are not included and must be ordered separately. Hanging rails are included with 24" and 30" wide larteral drawers only. (See Tower Accessories for pricing and order entry information)

Half depth adjustable shelves and coat hooks may be ordered separately allowing the cupboard area of the 15", 24" and 30" wide towers to support binders as well as shorter coats. (See Tower Accessories for pricing and order entry information)

Critical Dimensions

Dimensions under, **w**, **d** and **h** are actual to the nearest $\frac{1}{16}$ "

 $50^{\prime\prime},\,57^{\prime\prime}$ and $64^{\prime\prime}$ Tower Internal Dimensions

- Box and M drawer height: 45/16"
- Box and M drawer width: 121/16"
- Box and M drawer depth: 183/8"
- File drawer height: 9¹/₄"
- File drawer width: 121/16"
- File drawer depth: 18³/₈"
- Wide drawer height: 9%16"
- Wide drawer width: 20³/4"
- Wide drawer depth: 22 1/8"

description	type	W	d	h	lock	pattern no.	P1	P2	Р3
57" High tower with one box and two file drawers	left hand	23 7/8"	231/2"	56³/16"	Y	AT3WSLH5724BFFL	\$2,435.	\$2,799.	\$2,919.
and door and wardrobe (left hand shown)	right hand	237/8"	231/2"	563/16"	Y	AT3WSRH5724BFFL	2,435.	2,799.	2,919.



Order Code

Example:	AT3WSLH5730BBFL- NJ									
AT3	Series 2 Currents Front									
WS	Wardrobe and Single									
	Door									
LH	Left Hand Access									
57	57" High									
30	30" Wide									
В	Box Drawer									
В	Box Drawer									
F	File Drawer									
L	Locking									
NJ	Medium Grey paint									
	finish									

Specification Information

For non-locking towers, deduct \$60 from the list price for single and double door units or \$75 list for units with wardobe. Subtitute the "L" suffix with a "N" within the pattern number to designate a non-locking unit, example (AT3WSLH5030BBFN)

"M" drawers consisting of a box drawer body with a file drawer head are available by substituting any two "B" or any one "F" character within the pattern number, example (AT3WSLH5030MFN). Multiple "M" drawers may be specified providing they equal the total modules available.

A 6" drawer, behind a cupboard door is available by adding the numeral 1 to the end of the pattern number, example (AT3WSLH5030BBFL1)

Single door towers: Include (2) locks. Double door towers: Include (2) locks. Wardrobe towers: Include (3) locks. 15" wide Side Access Bookcase and Display towers: Include (1) lock. 24" wide Side Access Bookcase and Display towers: Include (2) locks

Note: 6" drawer behind doors are not available within the wardrobe portion of towers. Drawers behind doors can be specified with fronts painted in one of 6 accent colors. If an accent color is not selected the fronts will be painted black. Accent colors include, (MEY) Memo Yellow, (MRG) Marine Grey, (SFG) Seafoam Green, (REG) Robbins Egg Blue, (SSP) Sunset Pink and (KRD) Knoll Red.

Note: Drawer behind door list pricing is as follows: 1=\$250

Application Notes

Hanging rails and other accessories are not included and must be ordered separately. Hanging rails are included with 24" and 30" wide larteral drawers only. (See Tower Accessories for pricing and order entry information)

Half depth adjustable shelves and coat hooks may be ordered separately allowing the cupboard area of the 15", 24" and 30" wide towers to support binders as well as shorter coats. (See Tower Accessories for pricing and order entry information)

Critical Dimensions

Dimensions under, \mathbf{w} , \mathbf{d} and \mathbf{h} are actual to the nearest 1/16''

 $50^{\prime\prime},\,57^{\prime\prime}$ and $64^{\prime\prime}$ Tower Internal Dimensions

- Box and M drawer height: 4⁵/16"
- Box and M drawer width: 121/16"
- Box and M drawer depth: 183/8"
- File drawer height: 9¹/₄
- File drawer width: 121/16"
- File drawer depth: 18³/₈"
- Wide drawer height: 9%16"
- Wide drawer width: 20³/₄"
- Wide drawer depth: 22 1/8"

description	type	W	d	h	lock	pattern no.	P1	P2	Р3
57" High tower with two box and two file drawers	left hand	297/8"	23 1/2"	563/16"	Y	AT3WSLH5730BBFFL	\$2,702.	\$3,107.	\$3,241.
and door and wardrobe (left hand shown)	right hand	297/8"	231/2"	563/16"	Y	AT3WSRH5730BBFFL	2,702.	3,107.	3.241.

297/8"

231/2"

635/16"



64" High Double Door tower with one wide

24" and 30" wide double door cabinets may be ordered with a grommet option located in the back of the case by adding a "G" between the 4th and 5th character of the pattern number, example (AT3DG6424WL). Add \$100 for this option.Note: By adding a "G" option, the cabinet will also receive AV hinged doors.

AT3D6430WL

Order Code

Example: AT3WSLH5730BBFL-AT3 Series 2 Currents Front WS Wardrobe and Single Door LH Left Hand Access 57 57" High 30 30" Wide В Box Drawer В Box Drawer F File Drawer Locking NJ Medium Grey paint

Specification Information

For non-locking towers, deduct \$60 from the list price for single and double door units or \$75 list for units with wardobe. Subtitute the "L" suffix with a "N" within the pattern number to designate a non-locking unit, example (AT3WSLH5030BBFN)

"M" drawers consisting of a box drawer body with a file drawer head are available by substituting any two "B" or any one "F" character within the pattern number, example (AT3WSLH5030MFN). Multiple "M" drawers may be specified providing they equal the total modules available.

A 6" drawer, behind a cupboard door is available by adding the numeral 1 to the end of the pattern number, example (AT3WSLH5030BBFL1)

Single door towers: Include (2) locks. Double door towers: Include (2) locks. Wardrobe towers: Include (3) locks. 15" wide Side Access Bookcase and Display towers: Include (1) lock. 24" wide Side Access Bookcase and Display towers: Include (2) locks

Note: 6" drawer behind doors are not available within the wardrobe portion of towers. Drawers behind doors can be specified with fronts painted in one of 6 accent colors. If an accent color is not selected the fronts will be painted black. Accent colors include, (MEY) Memo Yellow, (MRG) Marine Grey, (SFG) Seafoam Green, (REG) Robbins Egg Blue, (SSP) Sunset Pink and (KRD) Knoll Red.

Note: Drawer behind door list pricing is as follows: 1=\$250

Application Notes

Hanging rails and other accessories are not included and must be ordered separately. Hanging rails are included with 24" and 30" wide larteral drawers only. (See Tower Accessories for pricing and order entry information)

Half depth adjustable shelves and coat hooks may be ordered separately allowing the cupboard area of the 15", 24" and 30" wide towers to support binders as well as shorter coats. (See Tower Accessories for pricing and order entry information)

Critical Dimensions

2,505.

2.631.

2,762.

Dimensions under, **w**, **d** and **h** are actual to the nearest $\frac{1}{16}$ "

 $50^{\prime\prime},\,57^{\prime\prime}$ and $64^{\prime\prime}$ Tower Internal Dimensions

- Box and M drawer height: 45/16"
- Box and M drawer width: 12¹/16′
- Box and M drawer depth: 183/8"
- File drawer height: 91/4"
- File drawer width: 12 1/16"
- File drawer depth: 18³/₈"
- Wide drawer height: 9%16"
- Wide drawer width: 20³/₄"
- Wide drawer depth: 22 1/8"

description	type		W	d	h	lock	pattern no.	P1	P2	Р3
64" High Double Door tower with two wide			297/8"	23 1/2"	63 5/16"	Y	AT3D6430WWL	\$3,007.	\$3,156.	\$3,316.
drawers	0.4//	1.00//	. 1 1	11 1	1.1	1	1 1 21	1 . 11	.1 1 1 6.	1

24" and 30" wide double door cabinets may be ordered with a grommet option located in the back of the case by adding a "G" between the 4th and 5th character of the pattern number, example (AT3DG6424WL). Add \$100 for this option. Note: By adding a "G" option, the cabinet will also receive AV hinged doors.

64" High tower with two box and one file drawer	left hand	$29^{7}/8''$	$23^{1}/2''$	63 5/16"	Y	AT3WSLH6430BBFL	2,534.	2,661.	2,793.
and door and wardrobe (left hand shown)	right hand	297/8"	23 1/2"	63 5/16"	Y	AT3WSRH6430BBFL	2,534.	2,661.	2,793.



Order Code

Example: AT3WSLH5730BBFL-AT3 Series 2 Currents Front WS Wardrobe and Single Door LH Left Hand Access 57 57" High 30 30" Wide В Box Drawer В Box Drawer F File Drawer Locking NJ Medium Grey paint

Specification Information

For non-locking towers, deduct \$60 from the list price for single and double door units or \$75 list for units with wardobe. Subtitute the "L" suffix with a "N" within the pattern number to designate a non-locking unit, example (AT3WSLH5030BBFN)

"M" drawers consisting of a box drawer body with a file drawer head are available by substituting any two "B" or any one "F" character within the pattern number, example (AT3WSLH5030MFN). Multiple "M" drawers may be specified providing they equal the total modules available.

A 6" drawer, behind a cupboard door is available by adding the numeral 1 to the end of the pattern number, example (AT3WSLH5030BBFL1)

Single door towers: Include (2) locks. Double door towers: Include (2) locks. Wardrobe towers: Include (3) locks. 15" wide Side Access Bookcase and Display towers: Include (1) lock. 24" wide Side Access Bookcase and Display towers: Include (2) locks

Note: 6" drawer behind doors are not available within the wardrobe portion of towers. Drawers behind doors can be specified with fronts painted in one of 6 accent colors. If an accent color is not selected the fronts will be painted black. Accent colors include, (MEY) Memo Yellow, (MRG) Marine Grey, (SFG) Seafoam Green, (REG) Robbins Egg Blue, (SSP) Sunset Pink and (KRD) Knoll

Note: Drawer behind door list pricing is as follows: 1=\$250

Application Notes

Hanging rails and other accessories are not included and must be ordered separately. Hanging rails are included with 24" and 30" wide larteral drawers only. (See Tower Accessories for pricing and order entry information)

Half depth adjustable shelves and coat hooks may be ordered separately allowing the cupboard area of the 15'', 24''' and 30'' wide towers to support binders as well as shorter coats. (See Tower Accessories for pricing and order entry information)

Critical Dimensions

Dimensions under, w, d and h are actual to the nearest 1/16'

50", 57" and 64" Tower Internal Dimensions

- Box and M drawer height: 45/16"
- Box and M drawer width: 121/16"
- Box and M drawer depth: 183/8"
- File drawer height: 91/4'
- File drawer width: 12 1/16"
- File drawer depth: 183/8"
- Wide drawer height: 9%16"
- Wide drawer width: 203/4"
- Wide drawer depth: 22⁷/8"

description	type	W	d	h	lock	pattern no.	P1	P2	P3
64" High tower with two file drawers and door	left hand	297/8"	231/2"	635/16"	Y	AT3WSLH6430FFL	\$2,362.	\$2,481.	\$2,605.
and wardrobe (left hand shown)	right hand	297/8"	231/2"	63 5/16"	Y	AT3WSRH6430FFL	2,362.	2,481.	2,605.
<u> </u>									



64" High tower with three file drawers and door	left hand	297/8"	231/2"	635/16"	Y	AT3WSLH6430FFFL	2,557.	2,687.	2,819.
and wardrobe (left hand shown)	right hand	297/8"	231/2"	635/16"	Y	AT3WSRH6430FFFL	2.557.	2,687.	2.819.



Order Code

Example: AT3WSLH5730BBFL-AT3 Series 2 Currents Front WS Wardrobe and Single Door LH Left Hand Access 57 57" High 30 30" Wide В Box Drawer В Box Drawer F File Drawer Locking NJ Medium Grey paint

Specification Information

For non-locking towers, deduct \$60 from the list price for single and double door units or \$75 list for units with wardobe. Subtitute the "L" suffix with a "N" within the pattern number to designate a non-locking unit, example (AT3WSLH5030BBFN)

"M" drawers consisting of a box drawer body with a file drawer head are available by substituting any two "B" or any one "F" character within the pattern number, example (AT3WSLH5030MFN). Multiple "M" drawers may be specified providing they equal the total modules available.

A 6" drawer, behind a cupboard door is available by adding the numeral 1 to the end of the pattern number, example (AT3WSLH5030BBFL1)

Single door towers: Include (2) locks. Double door towers: Include (2) locks. Wardrobe towers: Include (3) locks. 15" wide Side Access Bookcase and Display towers: Include (1) lock. 24" wide Side Access Bookcase and Display towers: Include (2) locks

Note: 6" drawer behind doors are not available within the wardrobe portion of towers. Drawers behind doors can be specified with fronts painted in one of 6 accent colors. If an accent color is not selected the fronts will be painted black. Accent colors include, (MEY) Memo Yellow, (MRG) Marine Grey, (SFG) Seafoam Green, (REG) Robbins Egg Blue, (SSP) Sunset Pink and (KRD) Knoll

Note: Drawer behind door list pricing is as follows: 1=\$250

Application Notes

Hanging rails and other accessories are not included and must be ordered separately. Hanging rails are included with 24" and 30" wide larteral drawers only. (See Tower Accessories for pricing and order entry information)

Half depth adjustable shelves and coat hooks may be ordered separately allowing the cupboard area of the 15", 24" and 30" wide towers to support binders as well as shorter coats. (See Tower Accessories for pricing and order entry information)

Critical Dimensions

Dimensions under, w, d and h are actual to the nearest 1/16"

50", 57" and 64" Tower Internal Dimensions

- Box and M drawer height: 45/16"
- Box and M drawer width: 121/16'
- Box and M drawer depth: 183/8"
- File drawer height: 91/4'
- File drawer width: 12 1/16" File drawer depth: 183/8"
- Wide drawer height: 9%16"
- Wide drawer width: 203/4"
- Wide drawer depth: 22⁷/8"

description	type	W	d	h	lock	pattern no.	P1	P2	P3
64" High tower with one box and two file drawers	left hand	297/8"	231/2"	63 5/16"	Y	AT3WSLH6430BFFL	\$2,569.	\$2,697.	\$2,832.
and door and wardrobe (left hand shown)	right hand	297/8"	231/2"	63 5/16"	Y	AT3WSRH6430BFFL	2,569.	2,697.	2,832.



64" High tower with two box and two file drawers and door and wardrobe (left hand shown)

left hand	$29^{7}/8''$	$23^{1}/2''$	63 5/16"	Y	AT3WSLH6430BBFFL	2,771.	2,910.	3,055.
right hand	297/8"	231/2"	63 5/16"	Y	AT3WSRH6430BBFFL	2,771.	2,910.	3,055.



Order Code

Example: AT3WSLH5730BBFL-AT3 Series 2 Currents Front WS Wardrobe and Single Door LH Left Hand Access 57 57" High 30 30" Wide В Box Drawer В Box Drawer F File Drawer Locking NJ Medium Grey paint

Specification Information

For non-locking towers, deduct \$60 from the list price for single and double door units or \$75 list for units with wardobe. Subtitute the "L" suffix with a "N" within the pattern number to designate a non-locking unit, example (AT3WSLH5030BBFN)

"M" drawers consisting of a box drawer body with a file drawer head are available by substituting any two "B" or any one "F" character within the pattern number, example (AT3WSLH5030MFN). Multiple "M" drawers may be specified providing they equal the total modules available.

A 6" drawer, behind a cupboard door is available by adding the numeral 1 to the end of the pattern number, example (AT3WSLH5030BBFL1)

Single door towers: Include (2) locks. Double door towers: Include (2) locks. Wardrobe towers: Include (3) locks. 15" wide Side Access Bookcase and Display towers: Include (1) lock. 24" wide Side Access Bookcase and Display towers: Include (2) locks

Note: 6" drawer behind doors are not available within the wardrobe portion of towers. Drawers behind doors can be specified with fronts painted in one of 6 accent colors. If an accent color is not selected the fronts will be painted black. Accent colors include, (MEY) Memo Yellow, (MRG) Marine Grey, (SFG) Seafoam Green, (REG) Robbins Egg Blue, (SSP) Sunset Pink and (KRD) Knoll

Note: Drawer behind door list pricing is as follows: 1=\$250

Application Notes

Hanging rails and other accessories are not included and must be ordered separately. Hanging rails are included with 24" and 30" wide larteral drawers only. (See Tower Accessories for pricing and order entry information)

Half depth adjustable shelves and coat hooks may be ordered separately allowing the cupboard area of the 15", 24" and 30" wide towers to support binders as well as shorter coats. (See Tower Accessories for pricing and order entry information)

Critical Dimensions

Dimensions under, w, d and h are actual to the nearest 1/16'

50", 57" and 64" Tower Internal Dimensions

- Box and M drawer height: 45/16" Box and M drawer width: 121/16"
- Box and M drawer depth: 183/8"
- File drawer height: 91/4'
- File drawer width: 12 1/16"
- File drawer depth: 183/8"
- Wide drawer height: 9%16"
- Wide drawer width: 203/4"
- Wide drawer depth: 22⁷/8"

description	type	w	d	h	lock	pattern no.	P1	P2	Р3
64" High tower with four file drawers and door	left hand	297/8"	23 1/2"	635/16"	Y	AT3WSLH6430FFFFL	\$2,806.	\$2,946.	\$3,093.
and wardrobe (left hand shown)	right hand	297/8"	231/2"	63 5/16"	Y	AT3WSRH6430FFFFL	2,806.	2,946.	3,093.



Order Code

Example:	AT3WSLH5730BBFL- NJ
AT3	Series 2 Currents Front
WS	Wardrobe and Single
	Door
LH	Left Hand Access
57	57" High
30	30" Wide
В	Box Drawer
В	Box Drawer
F	File Drawer
L	Locking
NJ	Medium Grey paint
	finish

Specification Information

For non-locking towers, deduct \$60 from the list price for single and double door units or \$75 list for units with wardobe. Subtitute the "L" suffix with a "N" within the pattern number to designate a non-locking unit, example (AT3WSLH5030BBFN)

"M" drawers consisting of a box drawer body with a file drawer head are available by substituting any two "B" or any one "F" character within the pattern number, example (AT3WSLH5030MFN). Multiple "M" drawers may be specified providing they equal the total modules available.

A 6" drawer, behind a cupboard door is available by adding the numeral 1 to the end of the pattern number, example (AT3WSLH5030BBFL1)

Single door towers: Include (2) locks. Double door towers: Include (2) locks. Wardrobe towers: Include (3) locks. 15" wide Side Access Bookcase and Display towers: Include (1) lock. 24" wide Side Access Bookcase and Display towers: Include (2) locks

Note: 6" drawer behind doors are not available within the wardrobe portion of towers. Drawers behind doors can be specified with fronts painted in one of 6 accent colors. If an accent color is not selected the fronts will be painted black. Accent colors include, (MEY) Memo Yellow, (MRG) Marine Grey, (SFG) Seafoam Green, (REG) Robbins Egg Blue, (SSP) Sunset Pink and (KRD) Knoll Red.

Note: Drawer behind door list pricing is as follows: 1=\$250

Application Notes

Hanging rails and other accessories are not included and must be ordered separately. Hanging rails are included with 24" and 30" wide larteral drawers only. (See Tower Accessories for pricing and order entry information)

Half depth adjustable shelves and coat hooks may be ordered separately allowing the cupboard area of the 15", 24" and 30" wide towers to support binders as well as shorter coats. (See Tower Accessories for pricing and order entry information)

Critical Dimensions

Dimensions under, **w**, **d** and **h** are actual to the nearest $\frac{1}{16}$ "

 $50^{\prime\prime},\,57^{\prime\prime}$ and $64^{\prime\prime}$ Tower Internal Dimensions

- Box and M drawer height: 45/16"
- Box and M drawer width: 121/16
- Box and M drawer depth: 183/8"
- File drawer height: 9¹/₄"
- File drawer width: 121/16"
- File drawer depth: 18³/₈"
- Wide drawer height: 9%16"
- Wide drawer width: 20³/₄"
- Wide drawer depth: 22⁷/8"

description	type	W	d	h	pattern no.	list
Pedestal Drawer Divider Kit (Not for use in 3"high drawers)				5"	DT3PDD	\$361.
Drawer Divider for Box Drawer					DS1PBD	30.
Drawer Divider for File Drawer					DS1PFD	30.
Pencil Tray					DS2PPT	35.
Pedstal Drawer Reference Tablet with Plexi Glass					DT3RT	104.
Cover						
Stationary Insert for box drawers (4 trays)					DS1PST	160.
1720						

|--|

Order Code	۰	6	Ы	_	0	rd	0	

Example: DT3PDD-MEY DT3 Series 2 Steel PDD Pedestal Drawer Divider Kit MEY Memo Yellow paint finish

Specification Information

DT3PDD Pedestal Drawer Dividers and DT3RT Pedestal Drawer Reference Tablets are supported with a black painted finish standard. Select from six additional accent colors at no-charge. Accent colors are as follows: (MEY) Memo Yellow, (MRG) Marine Grey, (SFG) Seafoam Green, (REG) Robbins Egg Blue, (KRD) Knoll Red and (SSP) Sunset Pink.

Note: Al l other pedestal accessory items including the Pencil tray are finished in Black only.

Application Notes

The Pedestal Drawer Divider Kit (DT3PDD) is comprised of a series of magnetic fences that attach to the bottom of a pedestal drawer body to support the division and management of space within pedestal box or file drawers. Each kit consist of (4) 3" wide, (3) 6" wide, (2) 9" wide and (2) 12" wide dividers. Dividers are constructed from steel and are available in six accent colors as well as black

The Pedestal Drawer Reference Tablet (DT3RT) provides a platform for supporting frequently accessed phone lists or important information. Each (DT3RT) is supported with a removeable clear plexi cover to protect your printed information. Reference tablets are available in six accent colors as well as black.

description	type	W	d	h	pattern no.	list
File Support Channel					DS1PFS	\$30.
Series 2 Floorstanding Pedestal Retrofit Lock Kit					DS2LKKT	55.
Ñ.						

Order Code

Example: DT3PDD-MEY DT3 Series 2 Steel PDD Pedestal Drawer Divider Kit MEY Memo Yellow paint finish

Specification Information

DT3PDD Pedestal Drawer Dividers and DT3RT Pedestal Drawer Reference Tablets are supported with a black painted finish standard. Select from six additional accent colors at no-charge. Accent colors are as follows: (MEY) Memo Yellow, (MRG) Marine Grey, (SFG) Seafoam Green, (REG) Robbins Egg Blue, (KRD) Knoll Red and (SSP) Sunset Pink.

Note: Al l other pedestal accessory items including the Pencil tray are finished in Black only.

Application Notes

The Pedestal Drawer Divider Kit (DT3PDD) is comprised of a series of magnetic fences that attach to the bottom of a pedestal drawer body to support the division and management of space within pedestal box or file drawers. Each kit consist of (4) 3" wide, (3) 6" wide, (2) 9" wide and (2) 12" wide dividers. Dividers are constructed from steel and are available in six accent colors as well as black

The Pedestal Drawer Reference
Tablet (DT3RT) provides a platform
for supporting frequently accessed
phone lists or important information.
Each (DT3RT) is supported with a
removeable clear plexi cover to
protect your printed information.
Reference tablets are available in
six accent colors as well as black.

description	type	W	d	h	pattern no.	standard	advanced
Task Light	Use with 24" and wider overhead	19"	4"	1 1/2"	DL3T5E19()	\$170.	n/a
	Use with 30" and wider overhead	25"	4"	1 1/2"	DL3T5E25()	183.	430.
	Use with 42" and wider overhead	37"	4"	1 1/2"	DL3T5E37()	187.	453.
	Use with 60" and wider overhead	49"	4"	1 1/2"	DL3T5E49()	213.	471.

Cord management clips	(package of 50)	DI 3TC	43	
Cord management cups	(package of 50)	DESTO	TO.	

\cap	rd	٥r	~	ode

Example: DL3T5E25S DL3 Task Light T5 T5 lamp E Electronic ballast 25 Width S Standard

Specification Information

Width - Task Lights mount in cabinets and shelves at least 5" wider than light width.

Type:

Application Notes

Task lights mount into the recess in the underside of overhead cabinets and shelves at least 5" wider than task light width.

Task lights include T5 cool white (4100K) fluorescent lamp, electronic ballast, 9' grounded corset, prismatic lens, rocker switch, one cord exit management clip and mounting hardware.

Cord management clips must be ordered separately.

Task light cordset is center exit. On smaller units cord exit is off-center, but still not handed.

Task lights are TCLP compliant and meet requirements of California Title 24.

Advanced task lights are fitted with ballast and lamp compliant with LEED requirements.

Cord management clips are designed for use with Dividends panels.

Overhead Storage Accessories Wall Mount and Upmount Brackets

description	type	W	d	h	pattern no.	list	P1	P2	Р3
Wall-Mount Overhead Bracket (Dividends)		24"	1/2"	141/4"	DS1WM24	\$68.			
		30"	1/2"	141/4"	DS1WM30	68.			
		36"	1/2"	141/4"	DS1WM36	72.			
		42"	1/2"	141/4"	DS1WM42	81.			
		48"	1/2"	141/4"	DS1WM48	86.			
Wall-Mount Shelf Bracket (Dividends)		30"	1/2"	7"	DS1SWM30		68.	74.	80.
1		36"	1/2"	7"	DS1SWM36		72.	81.	84.
		42"	1/2"	7"	DS1SWM42		80.	88.	91.
		48"	1/2"	7"	DS1SWM48		86.	94.	97.
Vertical Dividers (Dark Grey only)	Package of 4				DS1VD		88.		
Overhead Cabinet Lock Retrofit Kit					DS10HL	53.			

6	~ `	

Order Code

Example: DS1 WM24 DS1 Dividends WM Overhead Wall Mount 24 24" Wide

Specification Information

Overhead wall-mount frames are intended for use with Series 2 Steel front and Veneer front Overheads with Dividends brackets

Overhead Shelf-Mount brackets are intended for use with Dividends and Dividends Series 2 shelves

Critical Dimensions

Dimensions listed under $\boldsymbol{w},\,\boldsymbol{h}$ and \boldsymbol{d} are actual to the nearest $^1\!/16''$

description	type	W	d	h	pattern no.	list	P1	P2	Р3
15" Wide Half Depth Shelf	Half Depth	15"	12"	3/4"	DT3HDS15	\$122.			



24" Wide Half Depth Shelf	Half Depth	24"	12"	3/4"	DT3HDS24	130.	
30" Wide Half Depth Shelf	Half Depth	30"	12"	3/4"	DT3HDS30	155.	
15" Wide Full Depth Shelf	Full Depth	15"	223/8"	1"	DT3FDS15	87.	



24" Wide Full Depth Shelf	Full Depth	24"	223/8"	1"	DT3FDS24	95.	
	•						
30" Wide Full Depth Shelf	Full Depth	30"	223/8"	1"	DT3FDS30	102.	

Order Code

Example:	DT3HDS15
DT3	Series 2 Towers
HDS	Half Depth Shelf
15	15" Wide

Specification Information

Half Depth Shelves:

15" wide half depth shelves are suitable for use with 15" wide single door towers or a 30" wide towers with a 15" wide wardrobe.

24" wide half depth shelves are suitable for use with 24" wide single door or 24" wide double door towers.

30" wide half depth shelves are suitable for use with 30" wide double door towers.

Side Access Bookcase and Display Shelves:

Side Access Bookcase and Display Shelves are available in glass or steel construction. Shelves are for use with Side Access bookcase and Display towers only. Glass shelves are frosted.

Application Notes

Worksurface Splice Plate Kits are intended for use with Side Access Bookcase and Display towers only.

Splice Plate Kits permit the attachment of standard 24" deep (Nominal) worksurfaces. Each kit contains a connector bracket and trim panel. Trim panels should be specified to match the tower paint finish.

Note: All Shelves are user adjustable.

Storage Tower Accessories Shelves and Worksurface Splice Plate Kits

description	type	W	d	h	pattern no.	list	P1	P2	P3
Glass Shelf for Side Access Bookcase and Display Tower	Qty 2 shelves				DT3GBCDS	\$382.			
Metal Shelf for Side Access Bookcase and Display Towers	Qty 2 Shelves				DT3MBCDS		201.	219.	231.
Worksurface Splice Plate Kit for Display and Side					DT3WSP		134.	147.	156.
Access Bookcase Towers									



Order Code

Example:	DT3HDS15
DT3	Series 2 Towers
HDS	Half Depth Shelf
15	15" Wide

Specification Information

Half Depth Shelves:

15" wide half depth shelves are suitable for use with 15" wide single door towers or a 30" wide towers with a 15" wide wardrobe.

24" wide half depth shelves are suitable for use with 24" wide single door or 24" wide double door towers.

30" wide half depth shelves are suitable for use with 30" wide double door towers.

Side Access Bookcase and Display Shelves:

Side Access Bookcase and Display Shelves are available in glass or steel construction. Shelves are for use with Side Access bookcase and Display towers only. Glass shelves are frosted.

Application Notes

Worksurface Splice Plate Kits are intended for use with Side Access Bookcase and Display towers only. Splice Plate Kits permit the attachment of standard 24" deep (Nominal) worksurfaces. Each kit contains a connector bracket and trim panel. Trim panels should be specified to match the tower paint finish.

Note: All Shelves are user adjustable.

description	W	d	h	pattern no.	P1	P2	P3
Tower Add-on module	15"	23 1/2"	15"	DT3A1515	\$750.	\$864.	\$907.
	24"	23 1/2"	15"	DT3A1524	812.	933.	980.



Order Code

Example:	DT3A1515-117
DT3	Series 2 Steel Front
A	Add-on Module
15	Nominal Height
15	Nominal Depth
117	Soft Grey paint finish

Specification Information

Tower Side Access Add-on modules are constructed from steel with a powder coat paint finish. They are not intended for use with veneer front towers or other Knoll storage tower products.

The depth and width of a Side Access Add-on module must match that of the parent tower. Side Access Add-on modules enable side access storage for standard front access, single, double and wardobe door tower configurations. Side Access Add-on modules are compatible with side access display and bookcase towers.

Application Notes

Tower Side Access Add-on modules are intended for use with 15" and 24" wide Steel, Morrison, Calibre and Currents front towers only.

Side Access Add-on modules are field installed and are non-handed.

The overall actual height of an Add-on module is 15'', therefore adding 15'' to the overall height of the parent S2 tower.

The overall actual interior clearance of an Add-on module is $13\,^5\!/\!s''$

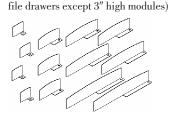
Note: depth corresponds with the width of the parent tower, which is either 15" or 24" wide.

Add-on modules cannot be double stacked.

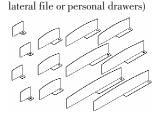
Storage Tower Accessories Drawer Dividers

description	type	W	d	h	pattern no.	list
Pedestal Drawer Divider Kit (Not for use in				5"	DT3PDD	\$361.
3"high drawers)						

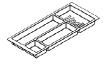
File Drawer Divider Kit (Used within all lateral 5" **DT3FDD** 449.



File Drawer Divider Kit (Used within 3" high 2.5" DT3SDD 449.



Pencil Tray DS2PPT 35.



Order Code

Example:	DT3PDD-MEY
DT3	Series 2 Steel
PDD	Pedestal Drawer Divider
	Kit
MEY	Memo Yellow paint
	finish

Specification Information

DT3PDD Pedestal Drawer Dividers and DT3RT Pedestal Drawer Reference Tablets are supported with a black painted finish standard. Select from six additional accent colors at no-charge. Accent colors are as follows: (MEY) Memo Yellow, (MRG) Marine Grey, (SFG) Seafoam Green, (REG) Robbins Egg Blue, Knoll Red (KRD) and (SSP) Sunset Pink.

Note: All other pedestal accessory items including the Pencil tray are finished in Black only.

Application Notes

The Pedestal Drawer Divider Kit (DT3PDD) is comprised of a series of magnetic fences that attach to the bottom of a pedestal drawer body to support the division and management of space within pedestal box or file drawers. Each kit consist of (4) 3" wide, (3) 6" wide, (2) 9" wide and (2) 12" wide dividers. Dividers are constructed from steel and are available in six accent colors as well as black

The Pedestal Drawer Reference Tablet (DT3RT) provides a platform for supporting frequently accessed phone lists or important information. Each (DT3RT) is supported with a removeable clear plexi cover to protect your printed information. Reference tablets are available in six accent colors as well as black.

Storage Tower Accessories Drawer Dividers

description	type	\mathbf{w}	d	h	pattern no.	list
Pedstal Drawer Reference Tablet with Plexi Glass Cover					DT3RT	\$104.
Drawer Divider for Box Drawer					DS1PBD	30.
Drawer Divider for File Drawer					DS1PFD	30.
Stationary Insert for box drawers (4 trays)					DS1PST	160.
File Support Channel					DS1PFS	30.

Λ.	-4-	 no:	1

Example:	DT3PDD-MEY
DT3	Series 2 Steel
PDD	Pedestal Drawer Divider
	Kit
MEY	Memo Yellow paint
	finish

Specification Information

DT3PDD Pedestal Drawer Dividers and DT3RT Pedestal Drawer Reference Tablets are supported with a black painted finish standard. Select from six additional accent colors at no-charge. Accent colors are as follows: (MEY) Memo Yellow, (MRG) Marine Grey, (SFG) Seafoam Green, (REG) Robbins Egg Blue, Knoll Red (KRD) and (SSP) Sunset Pink.

Note: All other pedestal accessory items including the Pencil tray are finished in Black only.

Application Notes

The Pedestal Drawer Divider Kit (DT3PDD) is comprised of a series of magnetic fences that attach to the bottom of a pedestal drawer body to support the division and management of space within pedestal box or file drawers. Each kit consist of (4) 3" wide, (3) 6" wide, (2) 9" wide and (2) 12" wide dividers. Dividers are constructed from steel and are available in six accent colors as well as black

The Pedestal Drawer Reference Tablet (DT3RT) provides a platform for supporting frequently accessed phone lists or important information. Each (DT3RT) is supported with a removeable clear plexi cover to protect your printed information. Reference tablets are available in six accent colors as well as black.

Storage Tower Accessories Coat Hooks and Rods

description	type	W	d	h	pattern no.	list
Coat bar kit for 9" wide wardrobes					DT3CB9	\$116.
Coat Bar Kit for 15" wide single door or 15" wide wardrobe					DT3CB15	121.
Coat Bar for 30" wide single door tower					DT3CB30	142.
Coat Bar for 24" wide single door towers					DT3CB24	130.
Drop Down Coat Hook for Use in tower without standard wardrobe					DT3DCH	78.
Floor Cover for 9" Wide Wardrobe	9" Wide Wardrobe				DT3FM9	56.
Floor Cover for 15" Wide Wardrobe	15″ Wide Wardrobe				DT3FM15	68.

Specification Information

All towers with a 9" or 15" wardrobe are shipped with one coat hook installed at the factory. Coat rods are available as an accessory item and be placed within a 9" or 15" wardobe or used within a 24" or 30" tower.

Application Notes

Drop Down coat hooks should be used when a wardobe is not present. Drop Down coat hooks permit the hanging of coats and jackets within single door or double door towers. Floor Covers are designed for use within 9" and 15" wardobes only.

Note: Consider combining a Drop Down coat hook with half depth shelves within a single door or double door tower to gain additional functionality from the cupboard area of the tower.

Alpha-Numeric Index

pattern no.	page	pattern no.	page	pattern no.	page	pattern no.	page
AS2DW30L	142	AT3SLH6415FFL	147	AT3WSLH6424BBFFL	161	DS1WM30	180
AS2DW36L	142	AT3SLH6424WL	159	AT3WSLH6424BBFL	160	DS1WM36	180
AS2PFL18A	140	AT3SLH6424WWL	159	AT3WSLH6424BFFL	161	DS1WM42	180
AS2PFL18B	140	AT3SRH5015BBFFL	144	AT3WSLH6424FFFFL	162	DS1WM48	180
AS2PFL24A	140	AT3SRH5015BBFL	143	AT3WSLH6424FFFL	162	DS2DW30L	13
AS2PFL24B	140	AT3SRH5015FFFL	144	AT3WSLH6424FFL	160	DS2DW36L	13
AS2PFL30A	140	AT3SRH5015FFL	144	AT3WSLH6430BBFFL	175	DS2LKKT	178
AS2PFL30B	140	AT3SRH5024WL	151	AT3WSLH6430BBFL	173	DS20D36L	16, 61
AS2PML18A	141	AT3SRH5024WWL	151	AT3WSLH6430BFFL	175	DS20D42L	16, 61
AS2PML18B	141	AT3SRH5715BBFL	145	AT3WSLH6430FFFFL	176	DS20D48L	16, 61
AS2PML18F	141	AT3SRH5715FFFL	146	AT3WSLH6430FFFL	174	DS2OD54L	16, 61
AS2PML24A	141	AT3SRH5715FFL	146	AT3WSLH6430FFL	174	DS20D60L	16, 61
AS2PML24B	141	AT3SRH5724WL	157	AT3WSRH5024BBFFL	153	DS20D66L	16, 61
AS2PML24F	141	AT3SRH5724WWL	158	AT3WSRH5024BBFL	152	DS20D72L	16, 61
AT3BDLH6415BBFL	149	AT3SRH6415BBFFL	148	AT3WSRH5024BFFL	153	DS2PFL18A	11
AT3BDLH6415FFL	150	AT3SRH6415BBFL	147	AT3WSRH5024FFFL	153	DS2PFL18B	11
AT3BDRH6415BBFL	149	AT3SRH6415FFFFL	148	AT3WSRH5024FFL	152	DS2PFL24A	11
AT3BDRH6415FFL	150	AT3SRH6415FFFL	148	AT3WSRH5030BBFFL	168	DS2PFL24B	11
AT3D5024WL	151	AT3SRH6415FFL	147	AT3WSRH5030BBFL	166	DS2PFL30A	11
AT3D5024WE	152	AT3SRH6424WL	159	AT3WSRH5030BFFL	167	DS2PFL30B	11
AT3D5030WL	165	AT3SRH6424WWL	159	AT3WSRH5030FFFL	167	DS2PM24L	14, 59
AT3D5030WL AT3D5030WWL	165	AT3WBDLH6424BBFL	163	AT3WSRH5030FFL	166	DS2PM30L	14, 59
AT3D5724WL	158	AT3WBDLH6424FFL	164	AT3WSRH5724BBFFL	155	DS2PM36L	14, 59
AT3D5724WL AT3D5724WWL	158	AT3WBDRH6424BBFL	163	AT3WSRH5724BBFL	155	DS2PM42L	14, 59
AT3D5730WL	168	AT3WBDRH6424FFL	164	AT3WSRH5724BFFL	171	DS2PM48L	14, 59
AT3D5730WL AT3D5730WWL	169	AT3WSBLH4224BBFL	154	AT3WSRH5724FFFL	156	DS2PM54L	14, 59
AT3D6424WL	159	AT3WSBLH4224FFL	154	AT3WSRH5724FFL	156	DS2PM60L	14, 59
AT3D6424WWL	160	AT3WSBLH5024BBFL	154	AT3WSRH5730BBFFL	172	DS2PM66L	14, 59
AT3D6430WL	172	AT3WSBLH5024FFL	155	AT3WSRH5730BBFL	169	DS2PM72L	14, 59
AT3D6430WWL	173	AT3WSBLH5724BBFL	157	AT3WSRH5730BFFL	156	DS2PML18A	12
AT3SBLH4215BBFL	143	AT3WSBLH5724FFL	157	AT3WSRH5730FFFL	170	DS2PML18B	12
AT3SBLH4215FFL	143	AT3WSBLH6424BBFL	163	AT3WSRH5730FFL	170	DS2PML18F	12
AT3SBLH5015BBFL	145	AT3WSBLH6424FFL	163	AT3WSRH6424BBFFL	161	DS2PML24A	12
AT3SBLH5015FFL	145	AT3WSBRH4224BBFL	154	AT3WSRH6424BBFL	160	DS2PML24B	12
AT3SBLH5715BBFL	146	AT3WSBRH4224FFL	154	AT3WSRH6424BFFL	161	DS2PML24F	12
AT3SBLH5715FFL	147	AT3WSBRH5024BBFL	154	AT3WSRH6424FFFFL	162	DS2PPT	177, 184
AT3SBLH6415BBFL	149	AT3WSBRH5024FFL	155	AT3WSRH6424FFFL	162	DS2UM30L	15, 60
AT3SBLH6415FFL	149	AT3WSBRH5724BBFL	157	AT3WSRH6424FFL	160	DS2UM36L	15, 60
AT3SBRH4215BBFL	143	AT3WSBRH5724FFL	157	AT3WSRH6430BBFFL	175	DS2UM42L	15, 60
AT3SBRH4215FFL	143	AT3WSBRH6424BBFL	163	AT3WSRH6430BBFL	173	DS2UM48L	15, 60
AT3SBRH5015BBFL	145	AT3WSBRH6424FFL	163	AT3WSRH6430BFFL	175	DS2UM54L	15, 60
		AT3WSLH5024BBFFL	153	AT3WSRH6430FFFFL	176	DS2UM60L	15, 60
AT3SBRH5015FFL AT3SBRH5715BBFL	145	AT3WSLH5024BBFL	152	AT3WSRH6430FFFL	174	DS2UM66L	15, 60
AT3SBRH5715FFL	147	AT3WSLH5024BFFL	153	AT3WSRH6430FFL	174	DS2UM72L	15, 60
AT3SBRH6415BBFL	149	AT3WSLH5024FFFL	153	DB1U18	15, 60	DS2XPB	11, 56, 102, 140
	149	AT3WSLH5024FFL	152	DL3T5E19	179	DT3A1515	183
AT3SBRH6415FFL		AT3WSLH5030BBFFL	168	DL3T5E25	179	DT3A1524	183
AT3SLH5015BBFFL	144	AT3WSLH5030BBFL	166	DL3T5E37	179	DT3BDLH6415BBFL	25
AT3SLH5015BBFL	143	AT3WSLH5030BFFL	167	DL3T5E49	179	DT3BDLH6415FFL	26
AT3SLH5015FFFL	144	AT3WSLH5030FFFL	167	DL3TC	179	DT3BDRH6415BBFL	25
AT3SLH5015FFL	144	AT3WSLH5030FFL	166	DS10HL	180	DT3BDRH6415FFL	26
AT3SLH5024WL	151	AT3WSLH5724BBFFL	155	DS1PBD	177, 185	DT3CB15	186
AT3SLH5024WWL	151	AT3WSLH5724BBFL	155	DS1PFD	177, 185	DT3CB24	186
AT3SLH5715BBFL	145	AT3WSLH5724BFFL AT3WSLH5724BFFL	171	DS1PFS DS1PFS	177, 185	DT3CB24 DT3CB30	186
AT3SLH5715FFFL	146	AT3WSLH5724FFFL	156	DS1PST DS1PST	177, 185	DT3CB9	186
AT3SLH5715FFL	146					DT3D5024WL	28
AT3SLH5724WL	157	AT3WSLH5724FFL	156	DS1SWM30	180		
AT3SLH5724WWL	158	AT3WSLH5730BBFFL	172	DS1SWM36	180	DT3D5024WWL	28
AT3SLH6415BBFFL	148	AT3WSLH5730BBFL	169	DS1SWM42	180	DT3D5030WL	47
AT3SLH6415BBFL	147	AT3WSLH5730BFFL	156	DS1SWM48	180	DT3D5030WWL	47
AT3SLH6415FFFFL AT3SLH6415FFFL	148	AT3WSLH5730FFFL AT3WSLH5730FFL	170 170	DS1VD DS1WM24	180	DT3D5724WL DT3D5724WWL	34

pattern no.	page
DT3D5730WL	51
DT3D5730WWL	51
DT3D6424WL	35
DT3D6424WWL DT3D6430WL	36 51
DT3D6430WWL	52
DT3DCH	186
DT3FDD	184
DT3FDS15	181
DT3FDS24	181
DT3FDS30	181
DT3FM15	186
DT3FM9 DT3FSLH5024L	186 41
DT3FSLH5724L	42
DT3FSLH6424L	43
DT3FSRH5024L	41
DT3FSRH5724L	42
DT3FSRH6424L	43
DT3FWSLH5024BBFL	44
DT3FWSLH5024FFL	44
DT3FWSLH5024L DT3FWSLH5724BBFL	41 45
DT3FWSLH5724FFL	45
DT3FWSLH5724L	42
DT3FWSLH6424BBFL	46
DT3FWSLH6424FFL	46
DT3FWSLH6424L	43
DT3FWSRH5024BBFL	44
DT3FWSRH5024FFL	44
DT3FWSRH5024L	41
DT3FWSRH5724BBFL	45
DT3FWSRH5724FFL	$\frac{45}{42}$
DT3FWSRH5724L DT3FWSRH6424BBFL	46
DT3FWSRH6424FFL	46
DT3FWSRH6424L	43
DT3GBCDS	182
DT3HDS15	181
DT3HDS24	181
DT3HDS30	181
DT3MBCDS	182
DT3PDD DT3RT	177, 184
DT3SBLH4215BBFL	177, 185
DT3SBLH4215FFL	19
DT3SBLH5015BBFL	21
DT3SBLH5015FFL	21
DT3SBLH5715BBFL	23
DT3SBLH5715FFL	22
DT3SBLH6415BBFL	25
DT3SBLH6415FFL	25
DT3SBRH4215BBFL	19
DT3SBRH4215FFL DT3SBRH5015BBFL	19
DT3SBRH5015FFL	21
DT3SBRH5715BBFL	23
DT3SBRH5715FFL	22
DT3SBRH6415BBFL	25
DT3SBRH6415FFL	25
DT3SDD	184
DT3SLH5015BBFFL	20
DT3SLH5015BBFL	19
DT3SLH5015FFFL	20
DT3SLH5015FFL	

pattern no.	page
DT3SLH5024WL	27
DT3SLH5024WWL	28
DT3SLH5715BBFL DT3SLH5715FFFL	22 22
DT3SLH5715FFL	21
DT3SLH5724WL	33
DT3SLH5724WWL	34
DT3SLH6415BBFFL	24
DT3SLH6415BBFL	23
DT3SLH6415FFFFL	24
DT3SLH6415FFFL	24
DT3SLH6415FFL DT3SLH6424WL	23 35
DT3SLH6424WWL	35
DT3SRH5015BBFFL	20
DT3SRH5015BBFL	19
DT3SRH5015FFFL	20
DT3SRH5015FFL	20
DT3SRH5024WL	27
DT3SRH5024WWL DT3SRH5715BBFL	28 22
DT3SRH5715FFFL	22
DT3SRH5715FFL	21
DT3SRH5724WL	33
DT3SRH5724WWL	34
DT3SRH6415BBFFL	24
DT3SRH6415BBFL	23
DT3SRH6415FFFFL	24
DT3SRH6415FFFL DT3SRH6415FFL	24
DT3SRH6424WL	35
DT3SRH6424WWL	35
DT3WBDLH6424BBFL	40
DT3WBDLH6424FFL	40
DT3WBDRH6424BBFL	40
DT3WBDRH6424FFL	40
DT3WSBLH4224BBFL DT3WSBLH4224FFL	$\frac{27}{27}$
DT3WSBLH5024BBFL	30
DT3WSBLH5024FFL	31
DT3WSBLH5724BBFL	33
DT3WSBLH5724FFL	33
DT3WSBLH6424BBFL	39
DT3WSBLH6424FFL	40
DT3WSBRH4224BBFL	27
DT3WSBRH4224FFL DT3WSBRH5024BBFL	27 30
DT3WSBRH5024FFL	31
DT3WSBRH5724BBFL	33
DT3WSBRH5724FFL	33
DT3WSBRH6424BBFL	39
DT3WSBRH6424FFL	40
DT3WSLH5024BBFFL	30
DT3WSLH5024BBFL	29
DT3WSLH5024BFFL DT3WSLH5024FFFL	30
DT3WSLH5024FFL	29
DT3WSLH5030BBFFL	49
DT3WSLH5030BBFL	47
DT3WSLH5030BFFL	48
DT3WSLH5030FFFL	48
DT3WSLH5030FFL	48
DT3WSLH5724BBFFL	32
DT3WSLH5724BBFL DT3WSLH5724BFFL	32
D13W3LH3/24DffL	- 32

pattern no. DT3WSLH5724FFFL	page
	31
DT3WSLH5724FFL	31
DT3WSLH5730BBFFL DT3WSLH5730BBFL	50
DT3WSLH5730BFFL	50
DT3WSLH5730FFFL	49
DT3WSLH5730FFL	49
DT3WSLH6424BBFFL	38
DT3WSLH6424BBFL	36
DT3WSLH6424BFFL	37
DT3WSLH6424FFFFL	39
DT3WSLH6424FFFL	38
DT3WSLH6424FFL	37
DT3WSLH6430BBFFL	54
DT3WSLH6430BBFL	52
DT3WSLH6430BFFL	54
DT3WSLH6430FFFFL	55
DT3WSLH6430FFFL	53
DT3WSLH6430FFL	53
DT3WSP	182
DT3WSRH5024BBFFL	30
DT3WSRH5024BBFL	29
DT3WSRH5024BFFL	29
DT3WSRH5024FFFL	30
DT3WSRH5024FFL	29
DT3WSRH5030BBFFL	49
DT3WSRH5030BBFL	47
DT3WSRH5030BFFL	48
DT3WSRH5030FFFL	48
DT3WSRH5030FFL	48
DT3WSRH5724BBFFL	32
DT3WSRH5724BBFL	32
DT3WSRH5724BFFL	32
DT3WSRH5724FFFL	31
DT3WSRH5724FFL	31
DT3WSRH5730BBFFL	50
DT3WSRH5730BBFL	50
DT3WSRH5730BFFL	50
DT3WSRH5730FFFL	49
DT3WSRH5730FFL	49
DT3WSRH6424BBFFL	38
DT3WSRH6424BBFL	36
DT3WSRH6424BFFL	37
DT3WSRH6424FFFFL	39
DT3WSRH6424FFFL	38
DT3WSRH6424FFL	37
DT3WSRH6430BBFFL	54
DT3WSRH6430BBFL	52
DT3WSRH6430BFFL	54
DT3WSRH6430FFFFL	55
DT3WSRH6430FFFL	53
DT3WSRH6430FFL	53
MB1U18	106
MS2BS24	107
MS2BS30	107
MS2BS36	107
MS2BS42	107
MS2BS48	107
MS2BS54	107
MS2BS60	107
MS2BS66	107
MS2BS72	107
MS2DW30L	104
MS2DW36L	104
MS2PFL18A	102

pattern no.	page
MS2PFL18B	102
MS2PFL24A	102
MS2PFL24B	102
MS2PFL30A	102
MS2PFL30B	102
MS2PM30L	105
MS2PM36L	105
MS2PM42L	105
MS2PM48L	105
MS2PM54L	105
MS2PM60L	105
MS2PM66L	105
MS2PM72L	105
MS2PML18A	103
MS2PML18B	103
MS2PML18F	103
MS2PML24A	103
MS2PML24B	103
MS2PML24F	103
MS2UM30L	106
MS2UM36L	106
MS2UM42L	106
MS2UM48L	106
MS2UM54L	106
MS2UM60L	106
MS2UM66L	106
MS2UM72L	106
MT3BDLH6415BBFL	114
MT3BDLH6415FFL	115
MT3BDRH6415BBFL	114
MT3BDRH6415FFL	115
MT3D5024WL	116
MT3D5024WWL	117
MT3D5030WL	131
MT3D5030WWL	131
MT3D5724WL	123
MT3D5724WWL	123
MT3D5730WL	135
MT3D5730WWL	135
MT3D6424WL	124
MT3D6424WWL	124
MT3D6430WL	136
MT3D6430WWL	136
MT3SBLH4215BBFL	108
MT3SBLH4215FFL	108
MT3SBLH5015BBFL	110
MT3SBLH5015FFL	110
MT3SBLH5715BBFL	112
MT3SBLH5715FFL	111
MT3SBLH6415BBFL	114
MT3SBLH6415FFL	114
MT3SBRH4215BBFL	108
MT3SBRH4215FFL	108
MT3SBRH5015BBFL	110
MT3SBRH5015FFL	110
MT3SBRH5715BBFL	112
MT3SBRH5715FFL	111
MT3SBRH6415BBFL	114
MT3SBRH6415FFL	114
MT3SLH5015BBFFL	109
MT3SLH5015BBFL	109
MT3SLH5015FFFL	100
MT3SLH5015FFL	109
MT3SLH5024WL	118
MT3SLH5024WWL	118
MIGGERROUZTW W.L.	110

pattern no.	page
MT3SLH5715BBFL MT3SLH5715FFFL	111
MT3SLH5715FFL	110
MT3SLH5724WL	121
MT3SLH5724WWL	121
MT3SLH6415BBFFL	113
MT3SLH6415BBFL	112
MT3SLH6415FFFFL	113
MT3SLH6415FFFL	113
MT3SLH6415FFL	112
MT3SLH6424WL	126
MT3SLH6424WWL MT3SRH5015BBFFL	120
MT3SRH5015BBFL	108
MT3SRH5015FFFL	109
MT3SRH5015FFL	109
MT3SRH5024WL	118
MT3SRH5024WWL	118
MT3SRH5715BBFL	111
MT3SRH5715FFFL	111
MT3SRH5715FFL	110
MT3SRH5724WL	121
MT3SRH5724WWL	121
MT3SRH6415BBFFL MT3SRH6415BBFL	113
MT3SRH6415FFFFL	113
MT3SRH6415FFFL	113
MT3SRH6415FFL	112
MT3SRH6424WL	126
MT3SRH6424WWL	126
MT3WBDLH6424BBFL	130
MT3WBDLH6424FFL	130
MT3WBDRH6424BBFL	130
MT3WBDRH6424FFL MT3WSBLH4224BBFL	130
MT3WSBLH4224FFL	116 116
MT3WSBLH5024BBFL	117
MT3WSBLH5024FFL	117
MT3WSBLH5724BBFL	120
MT3WSBLH5724FFL	120
MT3WSBLH6424BBFL	125
MT3WSBLH6424FFL	125
MT3WSBRH4224BBFL	116
MT3WSBRH4224FFL	116
MT3WSBRH5024BBFL MT3WSBRH5024FFL	117
MT3WSBRH5724BBFL	120
MT3WSBRH5724FFL	120
MT3WSBRH6424BBFL	125
MT3WSBRH6424FFL	125
MT3WSLH5024BBFFL	119
MT3WSLH5024BBFL	119
MT3WSLH5024BFFL	118
MT3WSLH5024FFFL	119
MT3WSLH5024FFL	120
MT3WSLH5030BBFFL	133
MT3WSLH5030BBFL MT3WSLH5030BFFL	131
MT3WSLH5030FFFL	132
MT3WSLH5030FFL	132
MT3WSLH5724BBFFL	122
MT3WSLH5724BBFL	122
MT3WSLH5724BFFL	121
MT3WSLH5724FFFL	122
MT3WSLH5724FFL	123

pattern no.	page
MT3WSLH5730BBFFL	133
MT3WSLH5730BBFL	134
MT3WSLH5730BFFL	134
MT3WSLH5730FFFL MT3WSLH5730FFL	134
MT3WSLH6424BBFFL	129
MT3WSLH6424BBFL	128
MT3WSLH6424BFFL	127
MT3WSLH6424FFFFL	127
MT3WSLH6424FFFL	128
MT3WSLH6424FFL	129
MT3WSLH6430BBFFL	139
MT3WSLH6430BBFL	137
MT3WSLH6430BFFL	138
MT3WSLH6430FFFFL	139
MT3WSLH6430FFFL	138
MT3WSLH6430FFL	137
MT3WSRH5024BBFFL	119
MT3WSRH5024BBFL	119
MT3WSRH5024BFFL MT3WSRH5024FFFL	119
MT3WSRH5024FFL	120
MT3WSRH5030BBFFL	133
MT3WSRH5030BBFL	131
MT3WSRH5030BFFL	132
MT3WSRH5030FFFL	132
MT3WSRH5030FFL	132
MT3WSRH5724BBFFL	122
MT3WSRH5724BBFL	122
MT3WSRH5724BFFL	121
MT3WSRH5724FFFL	122
MT3WSRH5724FFL	123
MT3WSRH5730BBFFL	133
MT3WSRH5730BBFL	134
MT3WSRH5730BFFL MT3WSRH5730FFFL	134
MT3WSRH5730FFL	135
MT3WSRH6424BBFFL	129
MT3WSRH6424BBFL	128
MT3WSRH6424BFFL	127
MT3WSRH6424FFFFL	127
MT3WSRH6424FFFL	128
MT3WSRH6424FFL	129
MT3WSRH6430BBFFL	139
MT3WSRH6430BBFL	137
MT3WSRH6430BFFL	138
MT3WSRH6430FFFFL	139
MT3WSRH6430FFFL	138
MT3WSRH6430FFL	137
RB1U18	18, 63
RS2BS24	64
RS2BS30 RS2BS36	64
RS2BS42	64
RS2BS48	64
RS2BS54	64
RS2BS60	64
RS2BS66	64
RS2BS72	64
RS2DW30L	58
RS2DW36L	58
RS2PFL18A	56
RS2PFL18B	56
RS2PFL24A	56
RS2PFL24B	56

pattern no.	page
RS2PFL30A RS2PFL30B	50
RS2PM24L	17, 65
RS2PM30L	17, 65
RS2PM36L	17, 62
RS2PM42L	17, 62
RS2PM48L	17, 65
RS2PM54L	17, 65
RS2PM60L	17, 65
RS2PM66L	17, 62
RS2PM72L	17, 65
RS2PML18A	5′
RS2PML18B RS2PML18F	5′
RS2PML24A	5′ 5′
RS2PML24B	5
RS2PML24F	5′
RS2UM24L	18, 63
RS2UM30L	18, 63
RS2UM36L	18, 63
RS2UM42L	18, 63
RS2UM48L	18, 63
RS2UM54L	18, 63
RS2UM60L	18, 63
RS2UM66L	18, 63
RS2UM72L	18, 63
RT3D5024WL RT3D5024WWL	70
RT3D5030WL	9:
RT3D5030WWL	9:
RT3D5724WL	74
RT3D5724WWL	74
RT3D5730WL	9'
RT3D5730WWL	9'
RT3D6424WL	85
RT3D6424WWL	85
RT3D6430WL	98
RT3D6430WWL RT3FSLH5024L	7:
RT3FSLH5724L	79
RT3FSLH6424L	8'
RT3FSRH5024L	73
RT3FSRH5724L	79
RT3FSRH6424L	8'
RT3FWSFLH5024BBFL	89
RT3FWSFLH5024FFL	89
RT3FWSFLH5724BBFL	8
RT3FWSFLH5724FFL	8
RT3FWSFLH6424FFL	90
RT3FWSFRH5024BBFL RT3FWSFRH5024FFL	89
RT3FWSFRH5724BBFL	8:
RT3FWSFRH5724FFL	8:
RT3FWSFRH6424FFL	9(
RT3FWSLH5024L	88
RT3FWSLH5724L	80
RT3FWSLH6424L	90
RT3FWSRH5024L	88
RT3FWSRH5724L	80
RT3FWSRH6424L	90
RT3SLH5015BBFFL	6
RT3SLH5015BBFL	65
RT3SLH5015FFFL RT3SLH5015FFL	66
RT3SLH5024WL	7.
	•

pattern no.	page
RT3SLH5024WWL	70
RT3SLH5715BBFL RT3SLH5715FFFL	66
RT3SLH5715FFL	66
RT3SLH5724WL	75
RT3SLH5724WWL	75
RT3SLH6415BBFFL	68
RT3SLH6415BBFL	67
RT3SLH6415FFFFL RT3SLH6415FFFL	68
RT3SLH6415FFL	67
RT3SLH6424WL	83
RT3SLH6424WWL	83
RT3SRH5015BBFFL	65
RT3SRH5015BBFL	65
RT3SRH5015FFFL RT3SRH5015FFL	66
RT3SRH5024WL	71
RT3SRH5024WWL	70
RT3SRH5715BBFL	66
RT3SRH5715FFFL	66
RT3SRH5715FFL RT3SRH5724WL	75
RT3SRH5724WWL	75
RT3SRH6415BBFFL	68
RT3SRH6415BBFL	67
RT3SRH6415FFFFL	68
RT3SRH6415FFFL RT3SRH6415FFL	68
RT3SRH6424WL	83
RT3SRH6424WWL	83
RT3WSLH5024BBFFL	69
RT3WSLH5024BBFL	72
RT3WSLH5024BFFL RT3WSLH5024FFFL	71
RT3WSLH5024FFL	73
RT3WSLH5030BBFFL	94
RT3WSLH5030BBFL	92
RT3WSLH5030BFFL	93
RT3WSLH5030FFFL	93
RT3WSLH5030FFL RT3WSLH5724BBFFL	92
RT3WSLH5724BBFL	77
RT3WSLH5724BFFL	76
RT3WSLH5724FFFL	76
RT3WSLH5724FFL	78
RT3WSLH5730BBFFL RT3WSLH5730BBFL	94
RT3WSLH5730BFFL	95
RT3WSLH5730FFFL	96
RT3WSLH5730FFL	96
RT3WSLH6424BBFFL	86
RT3WSLH6424BBFL RT3WSLH6424BFFL	85
RT3WSLH6424FFFFL	84
RT3WSLH6424FFFL	85
RT3WSLH6424FFL	86
RT3WSLH6430BBFFL	101
RT3WSLH6430BBFL RT3WSLH6430BFFL	99
RT3WSLH6430FFFFL	100
RT3WSLH6430FFFL	100
RT3WSLH6430FFL	99
RT3WSRH5024BBFFL	69
RT3WSRH5024BBFL	72

pattern no.	page
RT3WSRH5024BFFL	71
RT3WSRH5024FFFL	72
RT3WSRH5024FFL	73
RT3WSRH5030BBFFL	94
RT3WSRH5030BBFL	92
RT3WSRH5030BFFL	93
RT3WSRH5030FFFL	93
RT3WSRH5030FFL	92
RT3WSRH5724BBFFL	77
RT3WSRH5724BBFL	77
RT3WSRH5724BFFL	76
RT3WSRH5724FFFL	76
RT3WSRH5724FFL	78
RT3WSRH5730BBFFL	94
RT3WSRH5730BBFL	95
RT3WSRH5730BFFL	95
RT3WSRH5730FFFL	96
RT3WSRH5730FFL	96
RT3WSRH6424BBFFL	86
RT3WSRH6424BBFL	85
RT3WSRH6424BFFL	84
RT3WSRH6424FFFFL	84
RT3WSRH6424FFFL	85
RT3WSRH6424FFL	86
RT3WSRH6430BBFFL	101
RT3WSRH6430BBFL	99
RT3WSRH6430BFFL	100
RT3WSRH6430FFFFL	101
RT3WSRH6430FFFL	100
RT3WSRH6430FFL	99

Terms & Conditions of Sales

This Selling Policy supercedes all previous selling policies. Prices, discounts and product offerings are subject to change without notice.

Sales by Knoll, Inc. or Knoll North America Corp. ("Seller") of Knoll Product Lines (hereinafter "Products") within the United States and Canada are made only on the terms which are contained in this Selling Policy. Seller hereby gives notice of its objection to any different or additional terms and conditions. This sale is expressly conditional upon Purchaser's assent to the terms and conditions set forth below. Additional terms and conditions may apply to KnollStudio and KnollTextiles orders. These terms and conditions may be modified or supplemented only by a written document signed by an authorized representative of Seller. These terms and conditions supercede any prior and/or contemporaneous agreements or correspondence between Purchaser and Seller. Written quotations expire thirty (30) days from the date of issuance and can be withdrawn by written notice anytime during that period. Where Purchaser and Seller have entered into the Knoll Electronic Terms and Conditions, all orders, acknowledgements, invoices and other business communications placed or transmitted in accordance with the Knoll Electronic Terms and Conditions shall be deemed to be in writing and signed and shall be valid for all purposes as if they were originated and maintained in documentary form.

Ordering Information Order Confirmation Pricing Policies

All orders must be in writing. The product pattern number(s) contained on Seller's order acknowledgement shall be the final expression of the order.

A purchase order is not binding on Seller until Purchaser has received Seller's order confirmation or acknowledgment.

List prices are subject to change without notice.

List prices shall be those prices in effect on the date of receipt of a complete purchase order unless shipment is requested more than ninety (90) days after order entry in which case prices in effect on the date of shipment apply. List prices include specified freight costs. Unless specified in writing by Seller, no other charges are included in Seller's list prices.

Taxes

All sales, use, excise and other taxes applicable to the sale of the Products shall be paid by Purchaser. If Purchaser claims an exemption from any tax, Purchaser shall submit to Seller the appropriate exemption certificates.

Terms of Payment

Payment for one hundred percent (100%) of the net order amount is due within thirty (30) days of the date of invoice, which is issued upon shipment. In case of any discrepancies, such as shortages, and Seller is notified in writing within ten (10) days of receipt of Product, only that portion may be deducted and the balance paid. For orders greater than \$100,000 net, a one-third (1/3) deposit is due at the time of order placement, with the remainder due within thirty (30) days of the date of invoice.

KnollStudio orders less than \$2,000 require payment for one hundred percent (100%) of the net order amount (including any applicable sales tax and charges for inside delivery, special packaging, etc.), due at time of order placement. For KnollStudio orders greater than \$2,000, a one-half (50%) deposit is due at time of order placement with the remainder (including any applicable sales tax and charges for inside delivery, special packaging, etc.) due prior to shipment.

If, in the judgment of Seller, Purchaser's financial condition does not justify the terms of the payment, Seller may require full or partial payment in advance.

Past due accounts shall be charged one and one-half percent (1.5%) per month, or the highest rate permitted by law, whichever is less, and will be added to the outstanding balance. In the event Purchaser defaults on payment, Purchaser shall be liable for all collection costs, including reasonable attorney's fees and costs.

Changes and Cancellation

Purchase orders may not be changed or cancelled, in whole or in part, without prior written consent of Seller. Changes may effect delivery dates. Expenses incurred because of changes shall be charged to Purchaser. In the event of cancellations, Purchaser will be liable for reasonable cancellation charges established by Seller. Orders for special Product, orders including "COM" (hereinafter defined) material and orders pursuant to expedited delivery programs, may not be canceled.

Freight Prepaid

programs, may not be canceled.

Freight is prepaid and included in the price of all Products, except KnollTextiles, within the 48 contiguous United States for orders placed with Knoll, Inc. and within Canada, excluding the Yukon, Northwest Territories, Nunavut and Newfoundland for orders placed with Knoll North America Corp. Packing is tested for rigorous motion and transportation but is not guaranteed to protect furniture from conditions over which the Seller has no control. If special packaging is required for any reason, please consult with your sales representative or dealer. Seller shall select the method of shipment and routing. All shipments shall be tailgate deliveries. Freight for all KnollTextiles orders is prepaid and added to the invoice.

Delivery/Freight Charges

Shipments outside the contiguous 48 United States and Canada shall be shipped F.O.B. Origin.

For shipments outside the contiguous United States and Canada, Purchaser is responsible for the cost of freight from point of embarkation, including any handling and transportation charges incidental to loading at the point of departure and unloading at the final destination.

Conditions beyond the control of Seller, including weather, available facilities and traffic conditions, may affect exact time of delivery. Seller shall not be responsible for specific carrier delivery date or time unless it has made a specific delivery commitment, in writing.

Nonstandard methods of shipment and/or additional services are available upon request. Purchaser will be billed for the differential cost of any special services in excess of standard surface carrier freight costs. Premium charges, at Purchaser's request, will be added for airfreight, exclusive use of vehicle and extra, export or special packaging. Accessorial charges will be added for inside delivery, extra labor, reconsignment and redelivery. Partial shipments may be made and invoiced by Seller.

Claims

All shipments for all Knoll Products within the contiguous United States and Canada are F.O.B. Origin. Risk of loss passes to Purchaser at time of delivery to carrier. Purchaser shall inspect all Products upon receipt and notify Seller within ten (10) working days after receipt of any damage or defects which are, or should be, apparent from an inspection of the Product and its packaging. Failure of Purchaser to make a claim against carrier or notify Seller during the ten (10) working day period shall constitute acceptance of the Products and waiver of any apparent defects, errors or shortages. Seller will agree to repair or replace Product damaged in shipment if Purchaser has notified Seller of freight damage within ten (10) working days after receipt and assigns its rights against the carrier.

Seller's Security Interest

Until Seller receives the full payment for the Product, Seller shall have a security interest in the Product. Purchaser agrees to perform all acts, including but not limited to the execution and filing of documentation, which may be necessary to perfect and assure the security interest of Seller.

Returns

The return of Products without a written authorization by Seller shall not be accepted. To receive authorization for Product return, please call Customer Service. All Products that are returned pursuant to a valid authorization shall be subject to a twenty-five percent (25%) of list restocking charge. Products not currently offered for sale by Seller (including COM) shall not be authorized for return. All returned Products must be unused, in original condition and in the original Seller packing cartons. No refund or credit shall be given for damaged Products.

Held Orders/Storage

If Purchaser requests that an order be held or delayed, prices and terms and conditions in effect at the time of shipment shall apply. If Purchaser requests a delay after the time when Seller can defer production, Purchaser will be invoiced for the Product, payable in accordance with standard terms, when the order is ready for shipment. Seller may transfer the Product to storage, in which case all expenses incurred in connection with storage, including demurrage, preparation for storage, storage charges and handling shall be payable by Purchaser upon submission of invoices by Seller. Risk of loss to the Product shall pass to the Purchaser upon delivery of the Product into storage.

Customer's Own Material A Purchaser who requests a fabric or other surface material not standard to Seller's line of Products ("COM") must submit samples of the requested material to Seller prior to entry of a purchaser order. Seller shall determine if the material is suitable to its manufacturing processes and meets any requirements of Underwriters Laboratories. If the COM is acceptable, Seller will then establish a price for using the COM or the Product in question. For a description of the procedures for submitting samples and testing, contact customer resources or your sales representative. Seller shall have no responsibility for the appearance, condition, performance, durability, colorfastness or any other physical attribute of the COM. Purchaser shall indemnify and hold Seller harmless for any damages, injuries or losses arising out of or related to use of the COM on the Product.

Seller warrants to the original Purchaser only that the Products Seller manufactures and sells to Purchaser are free of defects in workmanship and materials, during the applicable warranty period set forth below.

Warranty period set forth below for Bulldog, Chadwick, Essentials Work Chairs, Life, Open Up, RPM, Sapper and SoHo seating is for 24-hour, 7 days a week, multi shift use.

Should any failure to conform with this limited warranty appear to a Product listed below during the applicable warranty period from the date of shipment, Seller shall, upon prompt written notice, repair or replace, at its option and costs, the affected part or parts.

Product and Period of Warranty

Lifetime: AutoStrada, Calibre, Crinion Open Table, Currents, Dividends Horizon, Equity, Morrison, Reff laminate, Series 2 Storage and other non-wood components (except cascade edge worksurfaces, operational parts, controls, electrical, Series 2 Veneer Front Storage, special or custom products or other materials specifically called out below, see below)

10 Years: AutoStrada, Crinion Open Table, Reff wood components, Series 2 Veneer Front Storage, Wood Casegoods (Magnusson, The Graham Collection), Interaction tables (except height adjustment mechanisms for Counterforce, crank-adjustable, and split-top tables and worksurfaces, see below), Reuter overheads, Reuter vertical storage, Bulldog, Chadwick, Essentials Work Chairs, Life, RPM and Sapper seating structural and operational parts, controls, casters, pneumatic cylinders, seat and back mesh (except seating upholstery, finishes and labor, wood casegoods upholstered surfaces, see below) 5 Years: Operational parts, controls, electrical (except light ballasts and bulbs, see below), cascade edge worksurfaces, special or custom product, wood veneer products, A3, Currents handcrank, Interaction Counterforce, Interaction crank-adjustable, and split-top mechanisms, KnollStudio, KnollExtra adjustable keyboard supports, VDT carousel, monitor platform, equipment storage drawers and all universal storage drawers, Open Up and SoHo seating structural and operational parts, controls, pneumatic cylinders (except seating upholstery, finishes and labor, see below)

3 Years: Upholstery, finishes and labor to repair the following chairs: Bulldog, Chadwick, Essentials Work Chairs, Life, Open Up, RPM, Sapper and SoHo. 2 Years: All other KnollExtra product

1 Year: Light ballasts and bulbs, seating upholstered armpads and soft armpads, wood casegoods upholstered surfaces.

This warranty does not apply to:

- Damage caused by a carrier other than the Seller.
- Normal wear and tear or acts or omissions of parties other than Seller (including user modification).
- COM or other third party materials applied to Products.
- Products not installed by or under the auspices of a certified dealer of Seller.
- · Dramatic temperature variations or exposure to unusual conditions

• Except as specifically noted above, textiles and upholstery supplied by KnollTextiles (consult current KnollTextiles price list for applicable warranty). Natural variations occurring in wood, marble, and leather shall not be considered defects, and the Seller does not guarantee the colorfastness or matching of the colors, grains or textures, or surface hardness of such materials. The Seller also does not guarantee the color astness of fiberglass panel surfaces. THE EXPRESS WARRANTIES CONTAINED HEREIN ARE IN LIEU OF ALL OTHER WARRANTIES, EXPRESS OR IMPLIED, INCLUDING ANY WARRANTIES OF MERCHANTABILITY AND FITNESS FOR PARTICULAR PURPOSE AND ALL OTHER WARRANTIES ARISING FROM COURSE OF DEALING OR USAGE OF TRADE.

The remedies provided above are the Purchaser's sole remedies for any failure of Seller to comply with its obligations regarding the workmanship of its Products. Correction of any nonconformity in the manner and for the period of time provided shall constitute complete fulfillment of all liabilities of Seller, with respect to or arising out of the Product furnished hereunder.

Delay/Force Majeure

Seller shall not be liable for failure to perform or for delay in performance due to fire, flood, strike or other labor difficulty, act of God, act of any governmental authority or of the Purchaser, riot, embargo, fuel or energy shortage, wrecks or delay in transportation, inability to obtain necessary labor, materials or manufacturing facilities from usual sources or failure of suppliers to meet their contractual obligations, or due to any cause beyond its reasonable control. If any such event occurs, Seller may extend delivery dates by a period of time necessary to overcome the effect of such delay, allocate available Product or cancel any purchase order.

Compliance with Law

PURCHASER IS SOLELY RESPONSIBLE FOR COMPLIANCE WITH ALL APPLICABLE FEDERAL, STATE AND LOCAL LAWS, ORDINANCES, REGULATIONS, RULES AND STANDARDS RELATING TO THE INSTALLATION, MAINTENANCE, USE AND OPERATION OF THE PRODUCTS.

Patents

Subject to the following provisions, Seller shall, at its own expense, defend or, at its option, settle any claim, suit or proceeding brought against the Purchaser, and/or its vendees, mediate and immediate, so far as based on an allegation that any Product or any part thereof furnished hereunder constitutes a direct or a contributory infringement of any claim of any patent of the United States or Canada. This obligation shall be effective only if Purchaser shall have made all payments then due hereunder and if Seller is notified promptly in writing and given authority, information and assistance for the defense of said claim, suit or proceeding. Seller shall pay all damages and costs awarded in such suit or proceedings so defended.

- The foregoing indemnity does not apply to the following: • Products supplied according to a design other than that of Seller, and which is required by the Purchaser.
- · Combination of the Product with another product not furnished hereunder unless Seller is a contributory infringer.
- Any settlements of a suit or proceeding made without Seller's written consent.

Limitations of Liability

SELLER, ITS CONTRACTORS, AUTHORIZED DEALERS AND SUBCONTRACTORS OR SUPPLIERS OF ANY TIER SHALL NOT BE LIABLE TO PURCHASER FOR ANY SPECIAL, INDIRECT, INCIDENTAL OR CONSEQUENTIAL DAMAGES ARISING FROM A BREACH OF THIS AGREEMENT.

Purchaser's remedies set forth herein are exclusive and the liability of Seller with respect to the breach of this agreement or any contract entered into between the parties pursuant hereto shall not exceed the price of the Product or part on which such liability is based.

KnollKey Lock Program General Information

Following is the KnollKey lock policy, applicable to all products.

Knoll furniture can be ordered keyed-alike or random keyed. Key-alike and random keying instructions cannot be mixed on any single order. Only one of the two instructions can be used on an individual order. When an order is submitted with mixed (key-alike and random) instructions, Knoll will release the order as key-alike only and lock cores will have to be specified separately.

Key-alike

For the convenience of the user, furniture may be keyed alike at no charge. Write "Key-alike" in the description of your purchase order for any pedestal, overhead, file or other item you wish to have keyed alike.

Using the key-alike instructions, order cores and keys as line items on your purchase order. Do NOT submit a key-alike form. The Knoll East Greenville Lock Center will select key numbers from the standard range of K 001 - K 250. Key numbers will not be repeated unless over 250 sets are ordered. Lock cores keyed-alike will ship separately from the product, ready for field installation.

There is no charge for key-alike orders if placed with the furniture order.

IF THE KEY-ALIKE ORDER IS NOT PLACED AT LEAST TWO WEEKS PRIOR TO THE FURNITURE SHIP DATE, A \$50 HANDLING CHARGE AND AIR FREIGHT CHARGES WILL APPLY.

If product is ordered and shipped random-keyed, additional lock cores for key-alike are billable.

Random-Keying

To specify product keyed-random, write "key-random" in the product description. Random-keyed product is shipped with the lock core factory installed. A shrouded key is included. Random means no effort has been made to match key numbers, or to make them different.

Keys

A Knoll shrouded key is shipped with every lock core. 250 Key numbers are available. For numbers above 250, contact Custom Product Development. Additional keys and key blanks are available. See service parts for more information.

Master Keying

Knoll locks can be controlled by means of a master key. There is no additional per-lock charge for master keying. A letter of approval from the client must accompany orders for master keys.

Installing Lock Cores

Lock cores can be installed or removed in the field by using a change key. Cores must be in the unlocked position to be removed. See service parts for change key pattern number and pricing.

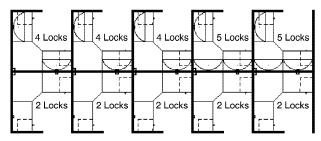
Lock Distribution

All orders for key-alike lock cores/keys are packaged and shipped from the East Greenville Lock Center, regardless of where the pedestals, overhead, or other units are produced. Random keyed product will have cores factory-installed.

How to Specify Key-Alike

Following is an example of how to specify key-alike for a cluster of 10 workstations.

Step 1 - Using the project floorplan, count the number of locks in each workstation.



Step 2 - Count the number of workstations with the same quantity of locks. Group together the workstations with a like number of locks.

- 5 workstations with 2 locks per station
- 3 workstations with 4 locks per station
- 2 workstations with 5 locks per station

Step 3 - For the first group (5 sets of 2 locks), enter the number of workstations in the quantity column.

Qty	Pattern #	Description	Unit List	Ext. List
5				

Step 4 - Then enter the pattern number "KSPEC__" and add a suffix for the number of locks for that group (i.e., for 2 locks per station, add the suffix "2"). Up to 30 lock cores are available in a set (i.e., KSPEC 30).

Qty	Pattern #	Description	Unit List	Ext. List
5	KSPEC 2	Set of 2 cores/keys	N / C	N / C

Step 5 - Repeat for other groups.

Qty	Pattern #	Description	Unit List	Ext. List
5	KSPEC 2	Set of 2 cores/keys	N / C	N / C
3	KSPEC 4	Set of 4 cores/keys	N / C	N / C
2	KSPEC 5	Set of 5 cores/keys	N / C	N / C

Your Key instructions are complete.

Knoll will select key numbers for each set from 250 available numbers. Additional key numbers are available through Custom Product Development. For additions to existing installations, specify desired key numbers in the description.

Service Parts

Pattern #	Description	List Price
KKEY	Shrouded Key Specify key number desired	\$5
KBLANK	Shrouded Key Blank	\$5
KSPECB	Retrofit Universal Core/Key Specify key number desired	\$18
KCHANGE	Change Key	\$5
KMASTER*	Master Key	\$5

^{*}Note: A letter of approval on company letterhead from the client must accompany all orders for master keys.

General Ordering Information

The Products

This guide encompasses all standard products for this product group.

Sizes

Dimensions listed in this guide are indicated as:

H = height

W = width

D = depth

Dia. = diameter

Rad. = radius

Pricing

All prices shown are list.

How to Order

Select pattern numbers and quantities required for your complete installation. Product questions can be addressed in the specific sections of this guide or by contacting your sales representative or customer resource representative at 1-800-343-5665.

Next, select options (if required), along with colors and finishes appropriate to each product. Reference the Finishes and Fabrics pages for color designations.

On large installations, an item's "designated area" can be specified to assist in product organization and handling.

To expedite complete / correct entry of your order, be certain all pattern numbers, quantities, colors and area identifications are completely specified. Also, include complete purchase order numbers, bill-to and ship-to addresses, a contact name and specific factory shipping dates required.

Mail all orders to:

Knoll, Inc. 1235 Water Street P.O. Box 157

East Greenville, PA 18041 Attention: Order Entry

Once your order is entered at Knoll, an acknowledgment will be mailed to you. You will be advised of your scheduled shipping date within five days of the original acknowledgment. If it is necessary to revise your order, please contact your customer resource representative.

Sustainability Statement

Sustainable design is a key component of Knoll's environmental focus. Our commitment to social responsibility and a healthy environment has prompted us to further articulate our longstanding environmental programs and, with encouragement and support from our colleagues in the industry, we have re-energized our focus on such "green" initiatives as life cycle analysis and LEEDTM certification. Knoll is proud to have contributed to projects that have received LEED certification from the U.S. Green Building Council.

For the latest information on Knoll products that help our customers achieve LEED certification, log on to knoll.com, click on "About Knoll" and then "Environmental Focus."