Rockwell "Unscripted



WORK

From Knoll and David Rockwell, renowned for creating places where people want to be, comes an unrivaled work experience designed to let spontaneity unfold and people complete the story. Welcome to Rockwell Unscripted.



So glad I ran into you.



The concept of the workplace is being reinvented. Despite mobile technology and other workspace alternatives, for most people the office is still home base for getting work done. To encourage employees to work on site, companies are providing compelling environments and programs that draw workers together to foster engagement and build community.*

^{*} To explore the research behind Immersive Planning, visit knoll.com/research



Credenza

The piece that works everywhere. Available 48" and 60"W; credenza (24"H) and console (36"H) models; 15", 18", or 24"D cabinets with open, door/open and full-door configurations; wire base or modular storage uprights.



Drink Rail with Easy Stools

A gathering place for a minute or an hour, for exchanging hellos (and ideas). Available counter or bar height; 60", 66", 72", 78", and 84"W; tapered top or easy top with bullnose edge; wood or metal legs; optional cordset power; Easy stool available low (16"H), counter (24"H), or bar (30"H) height, optional seat pad.

Rockwell Unscripted

The elements your workplace could use that it probably doesn't have (yet).



Right and Left Arm Seats

One works alone; two make a sofa; four, a cloverleaf. In combination with other modular pieces, you can create many a welcoming niche. French seams, reversible seat cushion with pinch pleat detail; wood legs in clear oak, espresso, or ebony stained ash; 44"W x 29"D x 29"H, 16" seat height.



rehearsed.

Can we chat for a minute?




This is hospitality, from soup to nuts—or in this case, from drink cart to communal table.



Library Table

The library table is the ultimate communal table to anchor a collective experience—whether reading room, canteen or theater-in-the-round. Available 144", 192", 240", or 288"W; 60"D, 28"H, optional cordset or hardwired surface-access power.



Telly[™] Screen

Soft forms provide peek-a-boo privacy and nicely define a space. Fabric-covered segments link in a straight line or curved up to 160 degrees; two, three or four segments high (overall heights of 32", 46", and 60"H), each totem 19"D at the base, 20"W; minimum of two totems required.



Hospitality Cart

Bring the provisions (or the party) to you and your team. Available 30", 36", or 42"W; 42"H; 18"D, locking casters; shelves with rails; top and bottom fixed; middle adjustable.



Swivel Seats

A soft seat with a bit of unexpected fun (wheee!). 360-degree swivel, French seams, pinch pleat detail around seat; low (18"H), counter (24"H), and bar (30"H) height in 15" diameter cylinder; 15" cube in 18"H only; available in non-swivel glide versions.

"The collection is very much open to what other people will do with it. It's

an invitation

to make it their own."

- David Rockwell

auesaues

Hang on, let me check.





The workplace deconstructed to the performance and surfaces you need to get work done.





Modular Storage

Put inspiration within reach. An open framework of 42", 54", or 68"H uprights, plannable linked or as freestanding or mobile assemblies with an eclectic mix of open and enclosed elements, including shelves, wire baskets, cabinets, lockers, coat bars, work surfaces, and conversation boards; maximum 30" overall depth.



Sawhorse Table

A workhorse for task or team, bringing a constructive spirit to shared workspaces. Available in a wide range of rectangular sizes from 72"W x 36"D up to 288"W x 54"D and 48", 54", and 60" diameter round, all 28"H; tapered top or easy top with bullnose or flat edge; wood or metal legs; optional cordset or hardwired surface-access power.



common.

What if we tried it this way?



Customize these building blocks for a highly flexible, curated work experience.



Creative Wall[™] with Crossbeams and Fins

Expandable planning capabilities provide varying degrees of aperture and enclosure to form scaleable pavilions, portals, galleries, cafés, and workshops. The freestanding, open-ended design allows for circulation and connection, and the ability to transform the space over time. A variety of surface materials and interactive elements bring a sense of play. Crossbeams 64"-288"W in 2" increments; headers 32"-96"W; 4" x 4" columns for L, T, and X connections; fins 24" (fixed only), 30", 36", and 42"W, fixed or pivot; drapery tracks for crossbeams.



Easy Table

Work tables in a wide range of sizes and shapes use friendly rounded corners, handholds, and optional casters to encourage mobility. Available rectangular, square, round, D-shaped and Big Easy, from 40"W x 40"D to 120"W x 60"D bullnose or flat edge; various grommet options and in-surface or below-surface power and data outlets; cordset-supplied or hardwired, modular power distribution.



Mobile Storage Cart

Put your essentials in their place. Available 12"W \times 18"D \times 20"H and 15"W \times 16"D \times 24"H; flip top lid; mesh basket with file suspension; optional loose seat pad.


"In theater, I've always believed

that what

can do is the physical world

for the narrative."

- David Rockwell



Introducing a more casual atmosphere, providing abundant choices for places to work, and integrating social spaces and amenities are ways to empower employees. Inspiration can strike anywhere, but it helps when you can find your ideal creative space.



Yes! I figured it out.

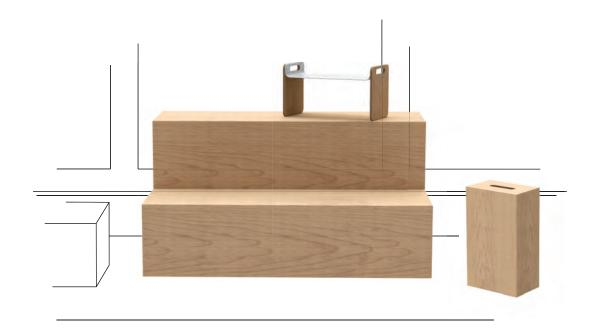
ZZZZUN

Connect, unplug, or collectively unwind where you can be "alone together."



Club Chair

A roomy home base for inspiration to strike. French seams, reversible seat cushion with pinch pleat detail; wire base, wood legs, or 4-star swivel; 33"W x 27"D x 29"H, 17" seat height.



Two Step with Lap Tray and Apple Box

Pick a place to perch for a fresh perspective. Simple cubic forms plan together in myriad ways. Available in corner, one and two step models, from 20"W to 60"W, select models available covered; pair with wood storage blocks, metal cube, lap tray, or loose seat pad.



Occasional Tables

Laidback pieces that encourage working over coffee or lunch. Available in seven models at coffee, side, café, counter, and bar heights, with 22", 27", or 35"W tops, depending on model.



pable.



Find your focus while working in good company.



Big Easy Table

Open table, open mind—with access to power for your digital appendages. Available 60", 72", 96", 108", and 120"W x 60"D with mega grommet cutouts for power access; bullnose or flat edge; optional cordset or hardwired below-surface power; optional privacy screen.



Puffy[™] Screen

An invitation to get comfortable in a cozy nook. 54" or 66"H x 63"W; 3"-6" thickness, 105-degree curve.

Mobile Conversation Board

Write it down before you forget it or tack it up so you won't. $36\text{"W} \times 68\text{"H} \times 26\text{"D}$; available in mix of materials, including peg board, whiteboard, fabric, cork, and magnetic porcelain; glides or casters.



Mixed Lockers

Give your stuff a home for the day. Individual lockers are 12"W, 24", or 30"D, 44" or 58"H when mounted to 54" or 68"H uprights, respectively; available in groups of 2, 3, or 4 lockers; lockers in 54"H uprights are single sided, 68"H upright lockers are back-to-back; range of configurations with open and enclosed; lock not included.

"A sense of play is critical to bringing fifes had been sense of play and the sense of play is critical to bringing fifes had been sense of play is critical to bringing the sense of play is critical

If you have

permission to be
spontaneous,
you find
a new solution."

David Rockwell

ICICAS to the world.



Visual Index

Rockwell Unscripted is a collection of improvisational elements that cultivate community and creativity for the pace and flow of how you work. Unscripted sets the stage. You are the players.



Freestanding Creative Wall

90"H x 4"D, from 6' to 16'W by 6" increments; variety of surface materials and power options.



Creative Wall with Aperture & Enclosure

Span from 32" to 192", interior, centerline or exterior modules; L, T, or X connections; columns; enclose with drapery, fixed, or pivot fins.



Puffy Screen

Two sizes: 54"H x 63"W or 66"H x 63"W, 3"-6" thickness, 105-degree curve.



Telly Screen

Three heights: 32", 46", and 60"H, each totem 19"D at the base, 20"W; minimum of two totems required.



Library Table

Available 144", 192", 240", or 288"W; 60"D, 28"H, optional cordset or hardwired surface-access power.



Sawhorse Table

Rectangular from 72"W x 36"D to 288"W x 54"D and round in 48", 54", and 60" diameter, all 28"H, optional cordset or hardwired surface-access power.



Tall Tables

Counter (36"H) or bar (42"H); 60", 66", 72", 78", and 84"W x 18", 30", 42"D, optional cordset power.



Easy Table

Rectangular, square, round, D-shaped and Big Easy, from 40"W x 40"D to 120"W x 60"D; 28", 36", 42"H models; glides or casters, grommet and power options.



Desk

Change up desk on 68"H upright, 36"W x 28"D surface mounts at 28", 36", and 42"H; fixed height desks on 44", 54", or 68"H uprights; optional basket; glides or casters.



Occasional Tables

Seven models: coffee 35"dia x 17"H, side 22"sq or 22"dia x 20"H, café 27"dia x 28"H, counter 27"sq or 27"dia x 36"H, bar 27" sq or 27"dia x 42"H.



Modular Storage

Linked or freestanding/mobile with 30", 36", and 42"W components between 42", 54", or 68"H uprights (1"W each); max 30" overall depth.



Hospitality Cart

36" and 42"W x 18"D x 42"H; 6" and 36"H fixed shelves with rails, adjustable middle shelf, locking casters.



Conversation Board

36"W x 21"D x 68"H; specify material of choice on each side: peg board, whiteboard, cork, fabric, magnetic porcelain; glides or casters.



Coat Rack

30" or 36"W x 30"D x 68"H, with hat shelf and shoe basket; casters or glides.



Lockers

12"W units in groups of 2, 3, or 4 lockers; 24" or 30"D, 44" or 58"H when mounted to 54" or 68"H uprights, respectively.



Credenza

Wire base or uprights with cabinet at 24"H, models include 48" and 60"W x 15", 18" or 24"D; open, door/open, and full-door configurations.



Console

Uprights (42"H) with cabinet at 24"H and shelf at 36"H, models include 48" and 60"W x 18"D; door/open and full-door configurations.



Mobile Storage Cart

Two sizes: 12"W × 18"D × 20"H and 15"W × 16"D × 24"H; flip top seat, file basket, casters.



Club Chair

33"W x 27"D x 29"H, 17.5" seat height; three models: wire base, wood legs, 4-star swivel base.



Highback Chair

Approx. 36"W × 33.5"D × 45"H, 17.5" seat height, two models: wire base, wood legs.



Highback Settee

Approx. 72"W \times 33.5"D \times 45"H, 17.5" seat height; wood legs.



Modular Lounge

Six models: Left/right arm (44"W x 29"D x 29"H), settee (36", 54" and 72"W x 29"D x 29"H), ottoman (36"W x 25"D x 16"H).



Upholstered Seats

15" Cube or cylinder low (18"H), cylinder counter (24"H) and bar (30"H) heights, glides or swivel.



Easy Stools

15"W x 15"D, three heights: low (16"H), counter (24"H), and bar (30"H).



Steps

Eight models from one step corner 20"W x 20"D x 16"H to two step long 60"W x 40"D x 31"H; four with optional covering.



Wood Blocks

Apple box 12"W x 20"D x 7.5"H; wood storage cube 20" cube; tall wood storage 20"W x 20"D x 40"H.



Metal Cube

Table or seat, you decide, 15.75" cube.



Lap Tray

Or impromptu computer platform, 21.25"W (20"W inside clearance) x 10.6"D x 11.75"H (8.8"H work surface).



Soft Storage Bins

Two sizes: Under desk 12.25"W x 19.5"D x 11"H and mobile 22"W x 15"D x 22"H, optional surface 18"D x 10.25"W.



Mesh Bins

Two sizes: 18"W x 15"D x 10"H and 15"W x 16"D x 9"H.



Pillow

For a touch of home at work. 21" square; pinch pleat detail.

is a constellation of design-driven brands and people, working together with our clients to create inspired modern interiors.

We are people, collaborators, products, and brands, united by a rigorous process, shared experience, and a distinct modern sensibility. Our strength in office systems, seating, furniture, textiles, leather, and architectural and acoustical elements allows us to compose integrated solutions from products and services that naturally work together. Since 1938, we've been thinking about how people interact with their environments impact what they do.

Knoll is Modern Always because modern always works.

Rockwell Group

creates extraordinary experiences and built environments across the globe.


Founded in 1984 by David Rockwell, FAIA, the firm focuses on architecture and design that emphasizes innovation and thought leadership in environments including restaurants, hotels, cultural institutions, and theater. Inspired by live performance, Rockwell Group creates a unique narrative for each project.


Background image used on pages 02–03 © Dennis Gilbert / Ben Adams Architects / VIEW


Background image used on pages 06-07 © Edmund Sumner / VIEW

Background image used on pages 16–17 © Richard Bryant / ARCAID / ARTUR IMAGES

Background image used on pages 22–23 © Zooey Braun / ARTUR IMAGES







Collection Includes:

Borders
Tables
Storage
Seating
Steps
Accessories