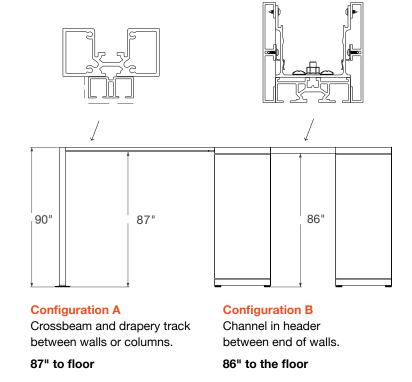
HOW TO SPECIFY DRAPERY

Rockwell Unscripted[®] Creative Wall[®]



Creative Wall Measurements

STEP 1 VERTICAL CONFIGURATION Which Rockwell Unscripted Creative Wall configuration have you ordered?



Note: Vertical configuration does not account for uneven floors. Drapery can only be adjusted when the length is greater than half an inch off from desired length.

STEP 2 HORIZONTAL CONFIGURATION

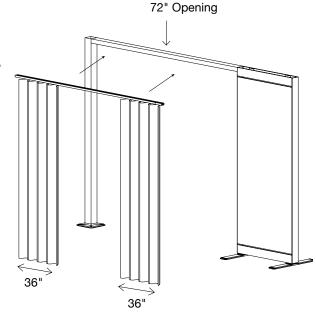
- a. What is the width of the Creative Wall opening?
- b. How many panels will cover the opening?
- c. Divide the opening size by the number of panels.

See Drapery Specification for yardage requirements based on panel size. If panel size is not standard, round up to assure full coverage.

►

Example: A 72" opening is to be covered with 2 drapery panels, divide 72" by 2 = 36". You require qty. (2) 36" panels.

Per panel drapery yardage requirements: 2.5 yards of wide width drapery or 7 yards of standard width drapery



HOW TO SPECIFY DRAPERY: ROCKWELL UNSCRIPTED® CREATIVE WALL®

This guide provides the necessary information to order Knoll Textiles prefabricated ripple fold drapery panels for the Rockwell Unscripted Creative Wall. All Knoll Textiles drapery products are approved for use with Creative Wall.

3 Key Points:

- Place your Rockwell Unscripted system order with Knoll Office. The drapery track is included in your Knoll Office order.
- 2. Place your drapery order with Knoll Textiles.
- **3.** Include the drapery fabrication kit part number(s) on your Knoll Textiles drapery Purchase Order.

STEP 3 YARDAGE REQUIREMENTS

Drapery width and fabricated panel size determine the required drapery yardage at 100% fullness.

Drapery Fullness

Drapery fullness refers to the quantity of fabric needed to make the drapery treatment. Knoll Textiles fabricates drapery panels at 100% fullness for Rockwell Unscripted Creative Wall.

• 0% fullness is the amount of fabric needed to cover the opening.

Railroading Wide Width Fabric

Wide width drapery (110" or over) is intended to be used railroaded to avoid seaming panels together. By turning the drapery 90 degrees, (the width of the fabric becomes the length), the drapery can span any horizontal distance with a seamless appearance.

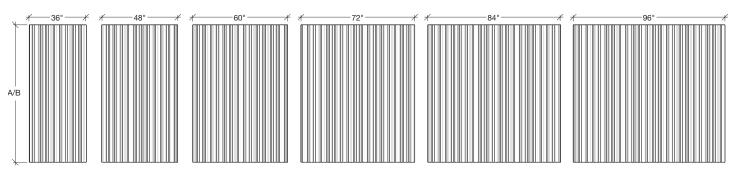
Drapery Panel Size at 100% Fullness	Wide Width Railroaded (Seamless)	Standard Width (Seamed)
36"	2.5 yds	7 yds
48"	3.5 yds	10 yds
60"	4 yds	10 yds
72"	5 yds	10 yds
84"	5.5 yds	13.5 yds
96"	6 yds	13.5 yds

• 100% fullness is double that amount.

Different yardage estimates are required for orders of 10+ panels of the same drapery fabric.

Custom sized panels are available. Please contact your local Knoll Textiles sales representative for information.

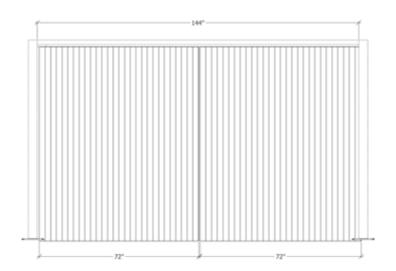
DRAPERY PANEL OPTIONS



When measurement of drawing changes (see note below) the part number changes to: Quantity (2) KT-UD-FK-87-36



Example of a drapery panel kit order number Quantity (2) KT-UD-FK-87-72



FOLLOW THESE STEPS TO PLACE YOUR KNOLL TEXTILES FABRICATION KIT(S) ORDER

Order cut yardage from Knoll Textiles based on yardage estimates in Drapery Specifications.

2 Order Fabrication Kit. Part numbers are found in the chart and follow the logic: KT-UD-FK-(Length-Width)

Note: Refer to vertical & horizontal configuration guides to assure correct measurements.

Order baton if desired. Clear Plexiglas baton mounts between the first and second snap on either side of the finished drapery.

CONFIGURING PART NUMBERS

KT-UD-FK IS THE BASE OF EVERY PART NUMBER. ADD HEIGHT (CONFIGURATION A OR B) AND WIDTH TO COMPLETE THE PART NUMBER FOR EACH PANEL.

Configuration A
KT-UD-FK-87
87" to floor

Configuration B KT-UD-FK-86 86" to floor

KT-UD-B

L	w	Net Price	L		
		USA	CAN		
87"	36"	\$320	\$421	86"	
87"	48"	\$400	\$526	86"	
87"	60"	\$450	\$592	86"	
87"	72"	\$490	\$645	86"	
87"	84"	\$590	\$776	86"	
87"	96"	\$670	\$882	86"	

L	w	Net Price Per Panel	
		USA	CAN
86"	36"	\$315	\$414
86"	48"	\$395	\$520
86"	60"	• • • •	\$586
86"	72"	\$485	\$638
86"	84"	\$585	\$770
86"	96"	\$665	\$875

Baton	w.	slide

USA	\$22
CAN	\$34

Purchase orders for cut yardage and fabrication kits should be submitted to Knoll Textiles:

Phone: 866.565.5858 Email: Textiles_orders@knoll.com Shipping cost estimate based on yardage can be obtained from Knoll Textiles customer service.

Finished drapery panels will be shipped to the given 'ship to' address fifteen (15) days after the workroom receives the fabric. Drapery panels are shipped folded, please install and steam promptly. Knoll Textiles will not provide field measurements or installation of the drapery kits.

There is a 24-hour cancellation period from the time of PO confirmation from Knoll Textiles.