Introduction	Lateral File Planning Overview >>>	2
	Lateral File Sample Bid Technical Specifications >>	6
	Lateral File Built-to-Specification Considerations >>	10
	Ordering Calibre Files and Storage >>	11
	Ordering the Calibre Pedestal >>	12
	Ordering the Calibre Desk >>	13
	Calibre Files and Storage >>	14
	Calibre Pedestal >>	15
	Calibre Desk >>	16
Calibre File Collection	Calibre Front Lateral Files -Preconfigured >>	17
	Calibre Front Hybrids >>>	35
	Calibre Front Wardrobes >>	38
	Calibre Front Cabinets >>>	41
	Lateral File Worksurface Tops >>	48
	Calibre Add-on Modules >>	54
	Calibre bookcases >>>	56
	Planning Built-to-Spec Calibre Lateral Files >>	57
	Built-to-Spec Worksheet >>	58
	Calibre Front Lateral Files- Built-to-Spec >>	59
	Calibre accessories >>	64
	Calibre Front Lateral Files with Individual Locking Drawers >>	67
	Calibre Front Lateral Files with Truck Bases >>	72
	Morrison Front Lateral Files >>>	73
	Morrison Front Cabinets >>	76
	Morrison Front Hybrids >>	80
	Morrison Front Wardrobes >>	81
	Series 2 Front Lateral Files >>>	82
Calibre Front Pedestals	Calibre pedestal >>	85
Calibre Front Pedetals with	Calibre pedestals >>	107
Individual Locking Drawers	Calibre pedestal >>	108
Calibre Front Storage Towers	15" Wide Storage Towers >>	112
	24" Wide Storage Towers >>	118
	30" Wide Storage Towers >>	128
	Calibre Tower Accessories >>	134
	50" High 3/10/10 >>	144
	64" High 3/10/10 >>	145
Calibre Desk	Calibre desk >>	147
	Calibre lighting >>	167
Alpha-Numeric Index >>		168
Selling Policy >>		173
KnollKey Lock Program >>		175
Ceneral Ordering Information		176

# Lateral File Planning Overview Calibre Planning and Technical Specifications

Calibre files are available in pre-configured and built-to-spec models that incorporate a flexible 1.5" planning module to optimize the best use of space within a case. Most applications can be satisfied with pre-configured files, which are available in the most common configurations. For special applications Calibre can be ordered built-to-spec, which allows thousands of drawer and door configurations.

#### Lateral Files, Pre-configured

Calibre pre-configured files are available in 10 heights and 3 widths. All feature the use of a 1.5" vertical planing module. The 1.5" planing module makes better use of space by more efficiently storing and maintaining files, binders, office supplies and other articles as compared to a traditional 3" module. There are 9 drawer/door modules heights available to support front-to-back or side-to-side filing of letter, legal, A4, JIS, standard binders and EDP paper sizes.

#### Lateral Files, Built-to Spec

Calibre, built-to-spec files allow a wide variety of drawer and shelf

options. Through the Combination of the 10 case heights and the 9 drawer modules, thousands of custom case configurations are possible to meet any special application.

#### **Hybrids Pre-configured**

Hybrid storage units combine hinged doors to store binders and supplies with 12" files drawers to support filing. Hybrids are available in heights of 55.5", 63" and 64.5" in widths of 36" and 42".

#### Cabinets Pre-configured

A variety of pre-configured storage cabinets with adjustable shelves are available with or without doors in 6 heights and 2 widths. In addition, 3 heights (55.5", 63" and 64.5") and models (Standard and Vertically divided) of wardrobes are offered: a full width wardrobe with two doors, top shelf and coat rod and a vertically divided wardrobe with adjustable shelves on one side and a coat rod on the other. Think of using a Calibre cabinet without doors when you want to have the appearance of a bookcase when the aligning a cabinet next to lateral files. Cabinets have the same base detail (11/2" tall) of files, as well as the same overall

depth of 18". A Calibre bookcase is only 15" deep and has a  $2^{1}/16$ " base design.

Doors are available in standard Calibre style or with fronts that complement the aesthetic of the Morrison system. Locks are optional for models with doors.

**Note:** Morrison front cabinets are 18% deep compared to Calibre, which are 18 deep.

#### **Add-on Modules**

Calibre lateral files are augmented with add-on modules that help to make maximum use of vertical space. Add-on modules are available in 4 nominal heights and 3 widths and can be mounted to any standard Calibre lateral file. Add-on units come with two hinged doors. 27" and 30" modules have 1 installation adjustable shelf. Modules are available with or without locks.

**Note:** The actual overall exterior height of Calibre Add-on modules is 14%, 16%, 28%, and 31%

Add-on modules are for use with Calibre files only. Calibre files, and Add-on modules are 18" deep. Morrison or S2 front lateral files are 187/8″ deep and have overlay fronts instead of inset front as is the case with Calibre files. Therefore, neither Morrison nor S2 front lateral files will accept an Add-on module. Add-on modules will attach to Calibre files manufactured prior to 2003. There is a limit of one Add-on module per case.

## How would you or why would you use an Add-on module?

- Add-on modules allow for the creation of 6 high or taller case configurations. Match a 55.5" high case with 5-10.5" drawer with a 13.5" nominal height Add-on module and you have a low profile 6 high case that provides high-density filing for hanging file folders with an easily accessed space for binder storage.
- 2. Add-on modules can provide additional storage capacity for binders and supplies by making better use of vertical space (Both 27" and 30" Add-on modules will accommodate two rows of standard size binders)
- 3. Add-on modules provide more design flexibility by extending the range of case heights.

Ext H.

147/8"

IntH.

145/8"

#### Module Application and size

#### **Drawer Modules**

15" Rollout drawer with hanging rails
13.5" Rollout drawer with hanging rails
12" Rollout drawer with hanging rails
10.5" Rollout drawers with hanging rails
9" Rollout drawer
7.5" Rollout drawer
6" Rollout drawer
3" Rollout drawer

#### Drawer Modules

15" Receding door fixed shelf 13.5" Receding door fixed shelf 12" Receding door fixed shelf 15" Receding door pullout shelf 13.5" Receding door pullout shelf 12" Receding door pullout shelf

1.5" Reference/posting shelf

#### pplication

EDP, oversized binders, A4 and standard binders' Binders or suspended binders, top tab files or tape seals Top tab hanging and non-hanging files or end tab files Top tab hanging and non-hanging file folders Oversized specialty items and supplies 5 1/4" diskettes, audio tapes and CD/ROM jewel cases Index cards, microfilm, 3 1/2" diskettes and video tapes Pens, pencils, business cards and other smaller office supplies Touch down platform for sorting or stacking files or documents

#### Application

EDP, oversized binders, A4 or standard binders
Standard binders or suspended top tab files or tape seals
Top tab hanging and non-hanging files or end tab files
EDP, oversized binders, A4 or standard binders
Standard binders or suspended top tab files or tape seals
Top tab hanging and non-hanging files or end tab files

$13^{3}/8''$	131/8"
117/8"	115/8"
103/8"	101/8"
87/8"	85/8"
$7^{3}/8''$	71/8"
57/8"	55/8"
27/8"	2 5/8"
13/8"	N/A
Ext H.	Int H.
<b>Ext H.</b> 14 <sup>7</sup> /8"	Int H. 13 1/4"
147/8"	131/4"
14 <sup>7</sup> /8" 13 <sup>3</sup> /8"	13 <sup>1</sup> /4" 11 <sup>3</sup> /4"
14 <sup>7</sup> /8" 13 <sup>3</sup> /8" 11 <sup>7</sup> /8"	13 <sup>1</sup> /4" 11 <sup>3</sup> /4" 10"
14 <sup>7</sup> /8" 13 <sup>3</sup> /8" 11 <sup>7</sup> /8" 14 <sup>7</sup> /8"	13 \(^1/4''\) 11 \(^3/4''\) 10'' 13 \(^1/4''\)

## Lateral File Planning Overview Calibre Lateral Filing Volume and Weights

#### **Filing Planning**

Calibre pre-configured files include 1.5", 3", 6", 7.5", 10.5", 12", 13.5" and 15" drawer and door modules. The 12", 13.5" and 15" drawers are designed to handle all standard paper sizes including:

Letter (81/2" X 11") Legal (81/2" X 14") A4 Foolscap (9<sup>1</sup>/<sub>5</sub>" X 14<sup>1</sup>/<sub>3</sub>") JIS (91/5" X 121/4") EDP (81/2" X 15")

#### The 10.5" drawer module is designed to handle:

Letter (81/2" X 11") Legal (8 1/2" X 14")

Note: Only 12", 13.5" and 15" modules are available as receding doors with either fixed or pull-out shelves.

#### Filing Volume and Weights

The paper size or media to be stored will determine the best width of file to specify. In applications requiring high-density letter-sized documents filed front-to-back, the most efficient file widths are 30" and 42". Files that are 36'' wide work efficiently to store legal-sized documents in front to back configurations and do not efficiently handle letter-sized documents.

#### **Finding the Optimum Storage Configuration:**

Letter 32 Filing Inches 30'' width (Front-to-Back) = 30" width (Side-to-Side) = Legal 26<sup>3</sup>/<sub>4</sub> Filing Inches 36" width (Front-to-Back) = Letter 32 Filing Inches 36" widths (Side-to-Side) = Legal 323/4 Filing Inches 42" widths (Front-to-Back) = Letter 48 Filing Inches 42" widths (Side-to-Side) = Legal 383/4 Filing Inches

**Example:** If 12' of open wall space were available for 51" high files with 4-12" drawers, two options would be possible:

Option A: Four 36" wide files

Option B: Two 42" and two 30" wide files

If the usage was for letter-sized documents filed front-to-back, option A would provide 504 total filing inches, while option B would allow 628 total filing inches in the same square footage. Please note that all 12" drawers have a 150lb. maximum load-limit. All other drawers support up to .017 pounds per cubic inch of volume.

#### Calibre Lateral File Approximate Case Weights (Empty Units)

#### 27" High File with 2-12" drawers:

30"w (98 lbs.) 36"w (110 lbs.)

42"w (123 lbs.)

#### 39" High File with 3-12" drawers:

30"w (133 lbs.)

36"w (150 lbs.)

42"w (167 lbs.)

#### 51" High File with 4-12" drawers:

30"w (169 lbs.)

36"w (190 lbs.)

42"w (211 lbs.)

#### 63" High File with 5-12" drawers:

30"w (208 lbs.)

36"w (233 lbs.)


42"w (258 lbs.)


#### Front-to-back

36"

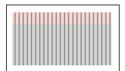


Letter - 31.5 Filing Inches







Side-to-side



Legal - 27 Filing Inches



Legal - 33 Filing Inches



Legal - 39 Filing Inches

#### Combination



Letter/Legal



Letter/Legal



Letter/Legal

# Lateral File Planning Overview Knoll Panel Height Matrix Alignment to Knoll Calibre Lateral Files

Reff Panel		34	42			49								64		
File Height	26.843		38.843	44.843			50.843	53.843	55.343		58.343		62.843	64.343		
Dividends Panel			42				50							64		
File Height	26.843		38.843	44.843			50.843	53.843	55.343		58.343		62.843	64.343		
														3		
Currents Panel			39			48								64		
File Height	26.843		38.843	44.843			50.843	53.843	55.343		58.343		62.843	64.343		
Equity Panel	28		40		48			53				60			65	
File Height	27.403		39.403	44.843			51.403						63.403			
Morrison Panel	30		39	42		48				56				64		74
File Height	26.843		38.843	44.843			50.843	53.843	55.343		58.343		62.843	64.343	65.875	

Note: Knoll Systems are listed with the Calibre file heights that best match their overall panel height. Both the files and panels are listed with a their glides fully retracted. Calibre files provide 3/4" vertical glide adjustment. Plan for the optimization of filing and storage rather than the visual alignment of the drawers between storage solutions. Calibre files are built on a 1.5"planning module with a 12" high drawer head that is actually 11.900" tall. Pedestals have 12" high drawer heads that are 11.733" tall. Therefore, pedestals drawers will not align with file drawers when combined within a workstation. If a lateral file look next to a pedestal is desired, then specify a Doublewide pedestal in place of the lateral file, below the worksurface. Doublewide pedestals share the same 11.733" tall drawer height of the pedestal.

# Lateral File Planning Overview Understanding Pattern Numbers for Calibre Lateral Files

The first eight characters of the alpha/numeric pattern numbers for Calibre, Morrison or S2 files, refers to the type of front, the height and width of the case and whether it is non-lock or locking.

#### Example First 8 Characters: C2F5536CDDDDD

 $\mathbf{C}$  = Calibre front

2 = Generation code

 $\mathbf{F} = \text{File}$ 

**55** = Nominal height of the case

36 = Width

 $\mathbf{C} = \text{Locking}$ 

The remaining characters address the height of the component from the top to the bottom of the file.

#### **Example Last Characters: C2F5536CDDDDD**

D = 10.5'' Drawer

D = 10.5'' Drawer

 $\mathbf{D} = 10.5''$  Drawer

D = 10.5'' Drawer

D = 10.5'' Drawer

A character is required at the end of pattern number to designate the finish code. In some instances there may be a need for additional characters or character substitutions to add options to the product. An example of this is the specification of reference of posting shelves. Pre-configured files come standard with a tie bar/lateral spanner that is denoted with a product pattern code of "K" within the parent pattern number. If a reference/posting shelf is required, you must replace the "K" code with a "J" code within the parent product pattern number and add a list price up-charge.

# Lateral File Sample Bid Technical Specifications Calibre Lateral Files, Hybrids and Cabinets

#### **General Product Description**

- A. Files shall be of contemporary styling, with a steel top, side panels, back panel, full bottom, rollout drawers and shelves mounted on ball bearing suspensions, receding doors, fixed shelves, interlocking drawers and individual locking drawers. Available with or without locks. Individual locking drawers are also available with or without security separators.
- B. Lateral File sizes that must be available:
  Depth: 18" (Must accommodate letter or legal width files)
  Widths: 30", 36" and 42"
  Drawer Head Heights: 3", 6",
  7.5", 9", 10.5", 12", 13.5" and 15"
  Nominal reference shelf: 1.5"
  Overall height of cases with glides fully retracted: 27", 34.5",
  39", 45", 51", 54", 55.5", 58.5",
  63" and 64.5"
- C. Hybrids sizes that must be available:
  Depth: 18"
  Width: 30", 36" and 42"
  Drawer hand heights: 3", 6", 7.5", 9", 10.5", 12", 13.5" and 15"
  Overall height of cases with glides fully retracted 55.5"
- D. Cabinets sizes that must be available
  Depth 18"
  Widths: 30" and 36"
  Overall height of cases with glides fully retracted
  27", 34.5" 39" and 51"
- E. Add-on Modules
  Depth 18"
  Widths: 30", 36", 42"
  Overall height of cases: 14 7/8", 16 3/8", 28 3/8", 313/8"

#### Case

- A. The wrapper, comprising the side panels and back panel, shall be 22-gauge steel with formed 20 gauge steel vertical channels to support the mounting of drawer slides and shelves. Vertical channels shall be welded to the base assembly. In addition the vertical channels shall be glued and welded to the wrapper.
- B. Back panel shall be constructed from 22-gauge steel with a formed vertical channel of 20 gauge steel. The vertical channel shall be welded to the base pan and back, along with the use of an adhesive. In addition to

- increasing the overall structural integrity of the case, the vertical channel reinforcement, shall also support the installation of divider septum's.
- C. Top pan shall be of 20-gauge steel with a formed channel spanning the width of the case. Top shall support the case lock housing. Top shall be mechanically attached to allow for removal and replacement in the field. The top pan is supported by side-to-side cross-rails that are welded to the side vertical channels.
- D. Steel Bottom pan shall be
  20-gauge steel with formed
  channels spanning the depth and
  width of the case. Side-to-side
  and front to back channels are
  installed and welded to the pan
  for increased rigidity. The base
  shall be welded to the vertical
  channels and bottom flanges of
  the wrapper assembly. Base shall
  support (4)-recessed, extendable
  glides.
- E. All drawer bodies and drawer heads shall be constructed from 20-gauge steel. Optional wood composite drawer heads shall be available in painted and powder-coated finishes.

#### Drawers

- A. 10.5" and taller drawers shall be able to accommodate standard and legal Pendaflex file folders.
- **B.** Drawer bodies shall be 20-gauge steel construction. Load capacity for 3"-15" drawers shall be at least .017 pounds per cubic inch of usable space.
- C. Drawers shall be supported with full extension, ball-bearing slides with a minimum 150 pound capacity (15" x 42" drawers)
- **D.** Overlay drawer slide shall be available with Morrison and Series 2 drawer fronts.
- E. Drawer bodies shall be formed from steel with a welded construction.
- **F.** Drawer fronts shall have a full width integral drawer pull.
- **G.** Drawer fronts shall be available in Calibre, Dividends Series 2 and Morrison styles.

#### **Receding Doors**

**A.** 13.5" and 15" receding doors shall be available with either

- fixed or pullout shelves. Fixed shelves shall support standard 8½" X 11" binders. 15" fixed shelves shall support EDP filing.
- B. Receding doors shall use a hinge along with a ball-bearing glide suspension. Hinges shall provide clearance for standard size binders when used with a 13.5" or 15" receding door fixed shelf configuration.
- **C.** Door front shall have a full width integral drawer pull

#### Suspensions (Drawer Slides)

Suspension must be tested and listed to be acceptable.

Suspension shall support heavy duty and high usage application.

- A. Drawers and pullout shelves to operate on full extension metal ball-bearing suspensions. Each slide has 44, 1/4" ball bearings.
- B. Ball-bearing suspensions shall be used for reference/ posting shelves, receding doors and file
- C. All drawers and shelves must be removable with out removing or dismantling the suspension or interlock mechanism.
- D. Suspension shall provide an interlock system for drawers and pullout shelves (excludes reference shelves)

#### Locks

- **A.** Available in locking or non-locking units
- **B.** Locks shall have a removable lock core
- C. Locks may be keyed alike
- D. Locks will be master keyed
- **E.** Individual locking drawers shall be supported

#### **Paint Finish**

Finish coat to be baked enamel or electrostatic applied epoxy powder coat with a range of colors with gloss level not to exceed .50. Color selection shall include custom match non-metallic and non-white paints with no up-charge over list.

#### Labels

Each file is to have a "Caution Label" attached to the top compartment and visible to the user when the compartments are accessed. Label shall contain safety precautions including leveling, loading and weight distribution.

#### Accessories

Each file drawer with the exception of the 3", 6", 7.5" and 9" drawers shall come with file bars that support legal and letter filing. Optional label holders shall be available. D-ring dividers shall be available as an accessory for built to spec pullout and fixed shelves and ordered separately. All preconfigured files with receding doors are shipped with D-ring dividers and file bars.

#### Trim

Pulls shall be full width and integral to the drawer head.

# Lateral File Sample Bid Technical Specifications Calibre Lateral Files with Morrison Fronts

#### **General Product Description**

- A. Files shall be of contemporary styling, with a steel top, side panels, back panel, full bottom, rollout drawers and shelves mounted on ball bearing suspensions, interlocking drawers. Available with or without locks.
- B. Lateral File sizes that must be available: Depth: 18" (Must accommodate letter or legal width files)

Widths: 30", 36" and 42" Drawer Head Heights: 12"

**C.** Overall height of cases with glides fully retracted: 27", 39", 51"

#### Case

Inner frame: 20-gauge steel Wrapper: 22-gauge steel Case top: 20-gauge steel Case base: 20-gauge steel

#### Levelers

Zinc-plated steel threaded rods with nylon pads for 3/4" overall adjustment (Base of file is 1 1/2" tall)

#### Drawer

Drawer body: 20-gauge steel

Drawer front: Constructed from medium-density fiberboard finished with either paint or veneer Full width pull: Constructed from textured plastic finished in black only

#### Shelf

<sup>3</sup>/<sub>4</sub>" Shelf adjustable: 20-gauge steel Cabinet Height adjustment: increments of 2.5"

#### **Lock Assembly**

- A. Lock and interlocking system components are integral to the steel, triple extension ball bearing drawer slides
- B. Master keys available
- C. Field-removable lock cores
- **D.** Lock cores housings are cast metal with a black anodized finish

#### **Drawer Suspensions**

Triple extension, telescoping suspension fitted with steel ball bearings and retainers. Slides contain an integral, cable actuated interlocking systems

#### **Paint Finish**

Electrostatic applied powder-coat epoxy on steel surfaces.

Fronts, excluding drawer pulls are a powder coated MDF material.

Application thickness: 1.5-2.0 mm (Painted steel surfaces)

Gloss range: non-metallic: 30-40 (Painted steel

Gloss range: metallic: 40-50

Paint grades: P1, P2, P3, V1, V2, V3

#### **Dimensions**

Depth: 18% for laterals, cabinets, hybrids and wardrobe

Available widths: 30'', 36'' and 42'' for lateral files Available widths: 30'' and 36''for cabinets, hybrids and wardrobes

Available heights: 27", 39", 51" lateral files Available heights: 27", 39", 51" cabinets Available heights: 63" wardrobes and hybrids

#### **Actual Case Heights:**

(Base height on Morrison front files cabinets, hybrids and wardrobes is 1 1/2")

**27**"  $26^{27}/32$ " **39**"  $38^{27}/32$ " **51**"  $50^{27}/32$ " **63**"  $62^{27}/32$ "

# Lateral File Sample Bid Technical Specifications Calibre Lateral File with Series 2 Steel Fronts

#### **General Product Description**

- A. Files shall be of contemporary styling, with a steel top, side panels, back panel, full bottom, rollout drawers and shelves mounted on ball bearing suspensions, interlocking drawers.

  Available with or without locks.
- B. Lateral File sizes that must be available:
  Depth: 18" (must accommodate letter or legal width files)
  Widths: 30", 36" and 42"
  Drawer Head Heights: 12"
- **C.** Overall height of cases with glides fully retracted: 27", 39" and 51"

#### Case

Inner frame: 20-gauge steel Wrapper: 22-gauge steel Case top: 20-gauge steel Case base: 20-gauge steel

#### Levelers

Zinc-plated steel threaded rods with nylon pads for  $^{3}4''$  overall adjustment (Base of file is  $1\,^{1}2''$  tall)

#### Drawer

Drawer body: 20-gauge steel Drawer front: 20-gauge steel with integral, full width pull

#### Shelf

<sup>3</sup>/<sub>4</sub>" Shelf adjustable: 20-gauge steel Cabinet Height adjustment: increments of 2.5"

#### **Lock Assembly**

- A. Lock and interlocking system components are integral to the steel, triple extension ball bearing drawer slides
- B. Master keys available
- C. Field-removable lock cores
- **D.** Lock cores housings are cast metal with a black anodized finish

#### **Drawer Suspensions**

Triple extension, telescoping suspension fitted with steel ball bearings and retainers. Slides contain an integral, cable actuated interlocking systems

#### **Paint Finish**

Electrostatic applied powder-coat epoxy Application thickness: 1.5-2.0 mm Gloss range: non-metallic: 30-40 Gloss range: metallic: 40-50 Paint grades: P1, P2 and P3

#### Dimensions

Depth:  $18\frac{7}{8}$ " for laterals Available widths: 30", 36" and 42" for lateral files Available heights: 27", 39", 51" lateral files

#### **Actual Case Heights:**

**27**" 26<sup>27</sup>/<sub>32</sub>" **39**" 38<sup>27</sup>/<sub>32</sub>" **51**" 50<sup>27</sup>/<sub>32</sub>"

## Lateral File Sample Bid Technical Specifications Calibre Lateral Files, Hybrids and Cabinets

Component

**Critical Dimensions** 

Component	Description				
Case	Inner frame: Wrapper: Case top: Case base:	20-gauge steel 22-gauge steel 20-gauge steel 20-gauge steel			
Drawer	Drawer body: Drawer front:	20-gauge steel 20-gauge steel with integral full width pull			
Shelf	13.5" receding of Shelf adjustable	18-gauge steel (Only used with loor) 3 '4'': 20-gauge steel adjustment: increments of 2.5"			
Levelers		el threaded rods with nylon pads djustment. (Base of file is 1 ½" tall)			
Lock Assembly	Lock and interlocking system components are integral to the steel, triple extension ball bearing drawer slides				
	Master keys ava	ilable			
	Field-removable	e lock cores			
	Lock core housi anodized finish	ngs are cast metal with a black			
Drawer and Roll-out Suspensions	with steel ball b	, telescoping suspension fitted earings and retainers. Slides ral, cable actuated interlocking			
Receding Door Suspensions	Ball bearing sus	spension slides			
Reference/ Posting Shelf	Ball bearing suspension slides				
Paint Finish	Application thic Gloss range: nor Gloss range: me Paint grades: PI Custom color ma paints provided				

#### Description

External Depth: 18" for Calibre laterals, cabinets, hybrids, wardrobes and add-on units

**External Depth:** 15" for bookcases (Note the base height of Bookcases is 2 ½16" compared to 1 ½" high for Calibre files)

Available widths: 30", 36" and 42" for lateral files

and add-on units

**Available widths:** 30" and 36" for cabinets, hybrids, wardrobes and bookcases

**Available heights:** 27", 34.5", 39", 45", 51", 54", 55.5", 58.5", 63" and 64.5" for lateral files (Nominal)

**Available heights:** 55.5", 63" and 64.5" for hybrids, and wardrobes (Nominal).

Available heights: 27'', 34.5'', 39'', 51'', 63'' and 64.5'' cabinets (Nominal). Bookcases 39'', 51'' and 63'' (Nominal).

**Available heights:** 13.5'', 15'', 27'' and 30'' for add-on's units (Heights listed in price list are nominal, the actual heights of add-on modules are  $14^7 \mbox{k}'', 16^3 \mbox{k}'', 28^3 \mbox{k}''$  and  $31^3 \mbox{k}''$  respectively).

Actual Calibre Case Heights: (Standard 1.5'' high

base) 2627/32" 34 11/32" 34.5" 3827/32" 39" 45" 4427/32" 51" 5027/32" 53 27/32" 54" 55 11/32" 55.5" 5811/32 58.5" 6227/32" 64.5" 6411/32"

Actual Calibre Case Heights: (A 2 \(^1/16''\) high base is used when the Equity height option is requested. Note the Equity base option is not available with an Equity Key and Core. Equity Base option is limited to the 27", 39", 51" and 63" high Calibre files only.) Equity base provides \(^3/4''\) overall glide leveling.

(Nominal and Actual Height at Zero Glide)

27" 27 13/32" 39" 39 13/32" 51" 51 13/32" 63" 63 13/32"

# Lateral File Built-to-Specification Considerations Calibre Lateral Files

#### **Create Custom Solutions**

To create a built-to-spec file, you must first select from one of 10 standard case heights in 3 widths. Case heights are available in 27", 34.5", 39", 45", 51", 54", 55.5", 58.5", 63" and 64.5" (Nominal). Case widths are available in 30", 36" and 42". After you have selected the appropriate case for your application, then you may begin to configure the interior modules that best support the filing and storage requirements as defined by the user. There are 9 standard module heights in various configurations to support any number of filing and storage needs. They are 1.5", 3", 6", 7.5", 10.5", 12", 13.5" and 15" high.

Interior modules are designed to coincide with the interior dimensions of the cases. The total number of modules used within a case must not exceed the total vertical capacity. Listed here are the actual interior heights of the standard Calibre file cases:

Outside Case	Interior Case
27"	24''
34.5"	31.5''
39"	36"
45"	42"
51"	48"
54"	51"
55.5"	52.5"
58.5"	55.5"
63"	60"
64.5"	61.5"

When compiling a product pattern number and pricing for a "Built-to-Spec" case, specify the individual components within the chosen case from the top down. The total number of components within a case will be 3" less than the total overall height of the case. This is a result of a 11/2" deduction for the top and an additional 11/2" deduction for the base for a total 3". When creating your pattern number start with the case pattern number first: C2F5530C (55.5" high x 30" wide case with a lock), then add your drawers from the top down. Each drawer will have an Alfa character designating its size for example a 10.5" high drawer is represented by the character "D". Within a 55.5" high case you may place up to five "D" modules to fill the interior space of 52.5", which is the space available with the 3" deduction for the base and top of the case. The math is simple; just follow the planning rules listed in the document to avoid any mistakes. Also, consult the Calibre price list for additional specification information.

# Please note the following planning considerations when designing a "Built-to-Spec" configuration:

- Posting shelves nor tie-bars are not permitted directly below cupboard doors
- 2. Tie-bars and posting shelves are not permitted within the up-most top location or the bottom location of a lateral file
- 3. Calibre files are painted with a monochromatic color scheme. If seeking case and drawer fronts to be a different color on the same case, this is considered a special and requires a custom product request form from CPD (Custom product development)
- Receding doors with fixed and pullout shelves are not permitted directly below cupboard doors
- **5.** Cases are limited to either one tie-bar or one posting shelf per case
- 6. Individual locking drawers are not available as a "Built-to-Spec" option
- 7. Only 63" and 64.5"
  "Built-to-Spec" Hybrid are permitted
- 8. Morrison and S2 front Calibre lateral files are not available as a "Built-to-Spec"
- **9.** No more that (4) 6" or 3" drawers may be placed within a case

## Additional Calibre File Planning Considerations:

- Neither, Morrison or S2 lateral files will accept standard Calibre worksurface file tops, as the files are 18 7/8" deep
- 2. Calibre Add-on modules will are not designed for use with S2 or Morrison front lateral files
- When using 27" through 45" high files, counterweights are recommended for files not ganged together or anchored to walls
- 4. Posting shelves are best utilized in case configurations that use receding door to support end tab filing
- **5.** Lateral files may not be placed or stacked on top of one another
- **6.** Lateral files must be loaded from the bottom up with the heaviest item in the lower drawers
- 7. Calibre files are built on a 1.5" planning module with a 12" high drawer head that is actually 11.900" tall. Pedestals have 12" high drawer heads that are 11.733" tall. Therefore, pedestals drawers will not align with file drawers when combined within a workstation. If a lateral file look next to a pedestal is desired, then specify a Doublewide pedestal in place of the lateral file, below the worksurface. Doublewide pedestals share the same 11.733" tall drawer height of the pedestal.

#### The Product

This section of the Calibre Collection Price List will give you all the information you will need to specify Calibre Files and Storage products.

To meet different aesthetic requirements, Calibre Files and Storage can be specified with the standard Calibre front, or with an optional front designed to match Morrison and Series 2 products.

To match the various base-heights and under-worksurface dimensions of Knoll's products, or products offered by other companies, Calibre can be specified with two base heights – standard or Equity base height.

If you are not trying to match a specific Knoll system, select the total file height best suited for your application.

#### The Numbers

The options available in specifying Calibre products are clear, and the ordering process simplified, through the numbering system.

This alphanumeric system is modular, like the files themselves. Each digit stands for a single product variable.

The first three digits specify the case front, generation and product type.

The last digits specify the height, width, lock option and module configuration – beginning at the top of the cabinet and descending to the bottom.

#### Preconfigured

Preconfigured units are available and are intended to simplify your ordering process. Preconfigured units are the most common configurations that are ordered and include files and cabinets.

#### **Built-to-Spec**

Calibre can be specified in thousands of configurations to meet any storage need.

We have included a worksheet that is designed to help you build an ordering number and determine the price of your file. You will need this information, and a finish code from the Calibre colors card to place an order.

All units need to be specified from the top down.

Built-to-Spec units that include 3", 6", 9" or 15" components or include R,S,T, or U door options are subject to extended lead times.

#### The Worksheet

Page 58 is a worksheet designed to help you build an ordering number, and determine the price and shipping weight of your file. You will need this information, and a finish code from the Calibre colors card to place an order.

#### Color

All inside and outside case surfaces are painted in the same specified paint color.

Interior components and accessories are painted in black. Mechanical parts are zinc plated or painted in a color integral to manufacturing.

Please refer to the Calibre Colors card for Standard Front and Case finishes, or the Morrison card for front finishes. Color codes are not included in the product order number, and must be specified separately to complete your Calibre order. In addition to the color card, always evaluate an actual paint sample prior to specification.

When ordering Morrison fronts, please specify both the drawer front color as well as the case color.

#### Locks

Most Calibre product may be ordered with or without lock. Product ordered without lock include a black Knoll-logo insert in the same position. Insert may be removed to retrofit a lock later.

#### KnollNow

This price list includes products offered in the KnollNow + program.

To obtain pricing and place a KnollNow order, contact your Knoll dealer. For the Knoll dealer nearest you, visit knoll.com.

All KnollNow orders are manufactured by the fifth business day after receipt of the order from a Knoll dealer. Shipping and delivery time may vary depending upon the "ship to" location. Also keep in mind:

- No changes or cancellations are permitted.
- KnollNow products are available only in the continental United States and Canada.

Order quantities of certain items may be limited and are subject to fabric availability. For more information, contact Knoll Customer Resources at 1-215-679-7991 or 1-800-343-5665.

#### Statement of line

Calibre fronts are available on case heights of 27", 39", 45", 51", 54", 55.5", 58.5", 63" and 64.5" with Inset fronts in heights of 1.5", 3", 6", 7.5", 9", 10.5", 12", 13.5" and 15"

Series 2 fronts are available on 27", 39" and 51" cases with 12" overlay fronts.

Morrison fronts are available on 27", 39" and 51" cases with 12" overlay fronts. Morrison front wardrobes, hybrids and cabinets are supported with an overall max height of 63".

#### The Product

The Calibre pedestal is a storage solution that incorporates the award winning softly radiused pull of the Calibre file with the state-of-the-art technology of a seamless wrapper. The Calibre pedestal is at home in any office environment.

The Calibre pedestal consists of a strong single piece shell that houses several different configurations. Suspended, floorstanding, and mobile pedestals are available in any of the Calibre finish colors.

To match the various base-height and under-worksurface dimensions of Knoll's products, or products offered by other companies, Calibre can be specified with one of two different case heights. There is one case height specifically designed to fit Equity system needs and the other case height is designed to work with other Knoll systems. If you are not trying to match a specific Knoll system, select the total case pedestal height best suited for your application.

Calibre pedestals are not compatible with Morrison desk supports.

#### The Numbers

The specifying process for the Calibre pedestal is clear and simplified through the number system.

The alphanumeric pattern number is 7 digits long with each digit standing for a product variable.

The first digit stands for pedestal case height:

2 = Equity case height

3 = Standard case height

The second digit stands for the style of pedestal:

A Suspended

B Floorstanding

C Mobile

The third and fourth digits stand for depth:

18 18" deep

24 24" deep

30 30" deep

The fifth digit stands for the lock choice:

C Knoll lock

E No lock

The sixth and seventh digits stand for the drawer configuration:

01 box/file (6/12)

02 personal/personal/file (3/3/12)

03 box/box/box (6/6/6)

04 personal/EDP (3/15)

05 box/box/file (6/6/12)

06 personal/personal/box/file (3/3/6/12)

07 file/file (12/12)

08 personal/box/EDP (3/6/15)

09 personal/box/file (3/6/15)

Example: 2B18CO5

Equity height, floorstanding, 18" deep, Knoll lock, box/box/file 6/6/12.

#### Locks

Follow KnollKey Lock Program listed on page 175.

#### Base Fascia

The base fascia should be specified when Calibre Pedestals are used near Calibre Files. See page 106 for more information.

## Construction and Shipping Information

#### Worksurfaces

All Calibre worksurfaces are 11/4" thick, three ply solid construction, and are predrilled at all pedestal, end unit, and bracket locations.

Front and rear have a 3%" double post-formed edge; ends are self-edge. Calibre desk worksurfaces are nominally dimensioned and therefore not compatible with Calibre file sizes. See page 64 for Calibre file worksurfaces tops.

#### End Units

Calibre End Units have a unique "L" design, allowing for interchangeable planning between pedestals and end units. The visitor side of the End Unit is the same width as a pedestal. This design allows for the same width of filler panel to be used with both single and double pedestal desks.

End Units are of steel construction.

End Units are non-handed.

#### Filler Panels

Filler panels install between end units, pedestals, or both.

When installed, a 3/8" wire management slot is created between the top of filler panel and the bottom of the worksurface. This slot allows for wires to be moved to multiple locations without need for more than one grommet.

#### Grommets

All 18", 24" & 30" deep worksurfaces specified with grommet feature with one center grommet on the visitor side of the worksurface. Together with the filler panel, plugs can be placed through the grommet, and wires moved to the desired location.

36" deep worksurfaces specified with grommet feature two 3" round grommets, positioned inside of filler panel and pedestal locations

#### Locks

KnollKey lock program instructions as listed on 175.

#### Note:

Equity "H" series cores and keys are not available on Calibre Desk product.

#### Overdesk Units

Calibre Overdesk Units include two Stanchions, and one Overhead unit. Tackable privacy screens are ordered separately. Locks are available. Calibre Overdesks attach directly to the top of any worksurface.

Vertical slots allow mounting of Orchestra Load Bars to stanchions. A vertical wire manager for task light cords is integral to the design.

Overdesks are painted steel.

#### Brackets

All returns and bridge units include necessary brackets to attach to desk or credenza units.

#### Lighting

Task lights can be mounted to Calibre overdesks equal to or greater than their own width.

Task lights are available in black only and include bulbs.

#### Shipment

All preconfigured units are shipped in a small number of easily assembled sub-components; worksurfaces, pedestals, end units and filler panels are shipped in individual protective corrugated cartons.

Returns, bridges, and overdesk units require in-field attachment.

#### Note:

The information in this price list represents the latest available information at the time of publication. Knoll reserves the right to make changes and improvements to Calibre products without notice.

### Calibre Files and Storage Colors and Finishes

# Core Finishes Calibre, Morrison and S2 Front File and Cabinet Colors

# P1 Paint Finishes 111 Jet Black 112 Brown

112 Brown 113 Dark Grey 114 Folkstone Grey 115 Medium Grey 116 SandStone

#### P2 Paint Finishes

117

611 Beige Mist Metallic 612 Medium Metallic Grey

Soft Grey

# P3 Paint Finishes 118 Bright White 613 Silver

# Core Finishes File Top and Worksurface Laminate and Edge Colors

111 Jet Black
114 Folkstone Grey
117 Soft Grey
118 Bright White

#### Knoll Legacy Finish Selections File Top and Worksurface Laminate and Edge Colors

Equity/Dividends Laminate Options MP70 Light Oak

M95 Grey Granite
M96 Rose Granite
M958 Deep Mahogany
M80 Taupe
M89 Slate

M5 Dark Neutral
MR6 Winter Gray Matrix
PA Pearwood
SD Sand

CM Clear Maple
MC Carmel Maple
WM Warm Cherry
B Snow

CP276 Markerboard Laminate ES7 White Essence

#### Equity 2mm Edge Ban Options

D Dark Neutral
S Slate
R Taupe
Y3 Dark Grey
B Snow
SD Sand

# Legacy Finishes Calibre and S2 Front File and Cabinet Colors

#### P1 Paint Finishes

A381 Bone
11 Classic White
D Dark Neutral
27 Matte Black
Y1 Pewter
R Taupe
WLWB Willow Grey

#### P2 Paint Finishes

V Dark Metallic Grey
2 Flint Metallic
U Light Metallic Grey
W Light Metallic Tan
H Metallic Beige

P3 Paint Finishes
B White

#### Legacy Finishes Morrison Front File and Cabinet Colors

 $\begin{array}{ccc} P1 \ Paint \ Finishes \\ N2 & Flint \\ NW & Light \ Tan \\ NH & Beige \end{array}$ 

P2 Paint Finishes

2 Metallic Flint
U Light Metallic Grey
V Dark Metallic Grey
W Light Tan Metallic
H Beige Metallic

P3 Paint Finishes
B White

Veneer Group 1

T Natural Techgrain

Veneer Group 2

M Maple Techgrain
VR Cherry Techgrain
I Medium Brown Mahogany
Techgrain
C Medium Red Mahogany

Techgrain
P American Cherry
Techgrain

Veneer Group 3

VK Maple X American Cherry Z Medium Red Mahogany

#### KnollNow

This price list includes products offered in the KnollNow + program.

To obtain pricing and place a KnollNow order, contact your Knoll dealer. For the Knoll dealer nearest you, visit knoll.com.

All KnollNow orders are manufactured by the fifth business day after receipt of the order from a Knoll dealer. Shipping and delivery time may vary depending upon the "ship to" location. Also keep in mind:

- No changes or cancellations are permitted.
- Knoll Now products are available only in the continental United States and Canada.

Order quantities of certain items may be limited and are subject to fabric availability. For more information, contact Knoll Customer Resources at 1-215-679-7991 or 1-800-343-5665.

#### **Custom File Colors Policy**

Paint

Custom paint colors may be applied to Knoll Filing products on a select basis.

For colors outside the standard palettes for Calibre as identified on this page, Knoll will custom match to your specification according to the following requirements.

The request for a custom paint color must be accompanied by a purchase order and by a master color-match sample of paint applied to metal, having dimensions of at least 3" x 5".

Knoll will evaluate the sample to determine application feasibility. Upon approval for application, Knoll will forward two factory samples with an assigned Knoll color name and code for customer approval. One of the approved samples must be signed and returned to Knoll before an order may be placed.

Upon receiving customer approval, Knoll will enter the order.

Custom non-metallic paint finishes are supported for Calibre lateral files, hybrids, wardrobes and cabinets with no additional upcharge to the P1 list price. This excludes custom metallic and custom white paints, which will be processed as a P3 list price. All other Calibre product ie., (pedestals, bookcases, overdesks and deskings) and Morrison/Series 2 lateral file front cases will incur a P2 list price for non-metallic finishes or a P3 list price for metallic or white finishes.

Extended lead times may apply. Please consult your Customer Service Representative for current lead-time information.

Supporting literature for Calibre colors includes:

For further assistance with ordering or specifying Calibre products, consult your Knoll sales representative.

# Calibre Pedestal Colors and Finishes

#### **Knoll Color Program**

#### **Core Paint Finishes**

Specify Core finishes for all new customers

#### P1 Paint Finishes

111	Jet Black
	(was 27 Matte Black)
112	Brown
113	Dark Grey (was Y3)
114	Folkstone Grey
115	Medium Grey (was Y2)
116	SandStone
117	Soft Grey (was E)
Do D .	T1 1 1

#### P2 Paint Finishes

611	Beige Mist Metallic
612	Medium Metallic Grey
	(was J)

#### P3 Paint Finishes

118	Bright White
613	Silver (was 3)

#### **Legacy Paint Finishes**

Specify Legacy Finishes to match existing product only. Legacy finishes are not available for new customers

#### P1 Paint Finishes

A381	Bone
11	Classic White
D	Dark Neutral
Y1	Pewter
R	Taupe
WLWB	Willow Grey

#### P2 Paint Finishes

V	Dark Metallic Grey
2	Flint Metallic
U	Light Metallic Grey
W	Light Metallic Tan
Н	Metallic Beige

## P3 Paint Finishes B White

#### Color

All inside and outside case surfaces are painted in the same specified paint color.

Interior components and accessories are painted in Black. Mechanical parts are zinc plated or painted in a color integral to manufacturing.

Please refer to the Calibre finish card for case and front finishes. Color codes are not included in the product order number and must be specified separately to complete your Calibre pedestal order.

#### **Custom Colors Policy**

#### Paint

Custom paint colors may be applied to Calibre Pedestals on a select basis.

For colors outside the standard palette for Calibre, Knoll will custom match to your specification according to the following requirements.

The request for a custom paint color must be accompanied by a purchase order for the product to be ordered and by a master color-match sample of paint applied to metal, having dimensions of at least 3" x 5".

Knoll will evaluate the sample to determine application feasibility. Upon approval for application, Knoll will forward a two factory samples with an assigned Knoll color name and code for customer approval. One of the approved samples must be signed and returned to Knoll before an order may be placed.

Upon receiving customer approval, Knoll will enter the order.

## P2 pricing applies to all custom and discontinued colors.

Custom metallic paint finishes are not available on any Calibre products.

Extended leadtimes may apply. Please consult your Customer Service Representative for current lead time information.

Supporting literature for Calibre Colors includes:

A color finish card displaying paint and laminate finishes available for Calibre Collection products. Please consult this card for color specification codes when ordering Calibre products.

In addition to the color card, always evaluate an actual paint sample prior to specification.

For further assistance with ordering or specifying Calibre products, consult your Knoll sales representative.

### Calibre Desk Colors and Finishes

#### **Knoll Color Program**

#### **Core Paint Finishes**

Specify Core finishes for all new customers

#### P1 Paint Finishes

111	Jet Bl	ack
	/	0.7

(was 27 Matte Black)

112 Brown

113 Dark Grey (was Y3) 114 Folkstone Grey

Medium Grey (was Y2) 115 116 SandStone

117 Soft Grey (was E)

#### P2 Paint Finishes

611 Beige Mist Metallic 612 Medium Metallic Grey (was J)

P3 Paint Finishes

Bright White 118 Silver (was 3)

#### Laminate and Edgeband Finishes

Jet Black 111 114 Folkstone Grey 117 Soft Grey Bright White 118

#### **Legacy Paint Finishes**

Specify Legacy Finishes to match existing product only. Legacy finishes are not available for new customers

#### Calibre Pedestals, End Units, Filler Panels, Overdesk Units, **Stanchions**

#### P1 Paint Finishes

A381 Bone Classic White 11 Dark Neutral D Y1 Pewter R Taupe WLWB Willow Grey

#### P2 Paint Finishes

Dark Metallic Grey Flint Metallic 2 U Light Metallic Grey W Light Metallic Tan Η Metallic Beige

P3 Paint Finishes White

#### Laminate and Edge Colors

D Sand CMClear Maple PA Pearwood WC Warm Cherry DC Deep Cherry В Snow

#### **KNOLLTEXTILES**

#### Approved for privacy screens

Fabric Group 10 Bailey II 🗡 Foundation Newbury > Solid Crepe Taurus Versatility >>

Fabric Group 15

Belgrade

Regency/Fairfield

#### Fabric Group 20

Banyan Bauhaus Block Boardwalk Boulevard Clarity >> Criss Cross Devon + Frequency Labyrinth Litchfield Melbourne

Outback >> Regency Plain Weave

Resolution Saratoga Walkabout + Weave Three +

#### Fabric Group 30

Crescent Freehand Harmony Palmetto Peano Triangle Promenade

Regency Single Crepe

Walls of Rain

Fabric Group 35 Saxony Plus

Fabric Group 40 Box Step Chimes Eurythmic Freefall Sennit Sierra Spinoff Nuance Tissage

Fabric Group 45 Casual Elegance Coral Reef Nuage Ramage

description	W	h	lock	pattern no.	P1	P2	P3
27" high lateral file, 1-13.5" receding door with	30"	27"		C2F2730EMD	\$729.	\$806.	\$850.
fixed shelf, 1-10.5" drawer with hanging rails	30"	27"	Y	C2F2730CMD	770.	846.	889.
	36"	27"		C2F2736EMD	769.	851.	894.
	36"	27"	Y	C2F2736CMD	809.	890.	935.
	42"	27"		C2F2742EMD	811.	896.	944.
	42"	27"	Y	C2F2742CMD	853.	937.	985.

27'' high lateral file, 1-3'', 2-10.5'' drawers with hanging rails



30"	27"		C2F2730EIDD	855.	944.	994.
30"	27"	Y	C2F2730CIDD	895.	985.	1,034.
36"	27"		C2F2736EIDD	932.	1,029.	1,082.
36"	27"	Y	C2F2736CIDD	972.	1,069.	1,123.
42"	27"		C2F2742EIDD	1,000.	1,104.	1,161.
42"	2.7"	Y	C2F2742CIDD	1.041.	1.146.	1.203.

## 27" High Calibre Front Lateral

**Order Code** 

Files	
Example:	C2F2730CCC-115
C 2	Calibre Front
2	Generation Code
F	File
27	27" High
30	30" Wide
С	Knoll Lock
С	12" Drawer with
	Hanging Rails
С	12" Drawer with
	Hanging Rails
115	Medium Grey (P1 paint
	pricing)

#### **Specification Information**

P1= painted finishes

P2= painted finishes

P3= painted finishes

Customer's own non-metallic paint finishes available at P1 pricing. This excludes metallic paints and white paints. (see custom color policy page 14)

For Equity base height option replace the "C" prefix with an "E", example E2F2730CCC-115. Add a \$25 upcharge for Equity base height option. Actual case height with the Equity base is 27 ½z".

### Application Notes

Multiple freestanding files or cabinets (not attached to walls or worksurfaces) should be ganged for security. Single freestanding files (two and three high) should be weighted with a counterweight (see Accessories, page 64)

Rails are provided for filing side-to-side and front-to-back and are adjustable for letter, A4, foolscap, JIS, legal, or EDP paper sizes

Per drawer weight capacity 150 pounds.

See KnollKey lock program on page 175 for keying information.

Dividers and attachment backs must be ordered separately for Rollout shelves only.

#### **Critical Dimensions**

Actual Outside Case Height 26<sup>27</sup>/<sub>32</sub>" Actual Inside Case Height 24"

#### Note

Drawer configurations read from top to bottom of the case. Interiors noted with rails consist of front to back and side to side hanging rails. Refer to front planning pages for additional information.

Label holders are not inleuded with files. Please see Accessories page 64.

Calibre files without locks include a black Knoll-logo insert in the same position. Insert may be removed to retrofit a lock later.

description	W	h	lock	pattern no.	P1	P2	Р3
27" high lateral file, 2-12" drawers receding	30"	27"		C2F2730EZZ	\$730.	\$806.	\$846.
doors with pullout shelves	30"	27"	Y	C2F2730CZZ	770.	850.	891.
	36"	27"		C2F2736EZZ	812.	894.	942.
	36"	27"	Y	C2F2736CZZ	855.	941.	990.
	42"	27"		C2F2742EZZ	874.	965.	1,012.
	42"	27"	Y	C2F2742CZZ	913.	1,010.	1,058.

27'' high lateral file, 2-12'' drawers with hanging rails



	30"	27"		C2F2730ECC	635.	700.	736.
	30"	27"	Y	C2F2730CCC +	675.	743.	781.
	36"	27"		C2F2736ECC	716.	788.	829.
	36"	27"	Y	C2F2736CCC +	758.	834.	878.
	42"	27"		C2F2742ECC	778.	858.	900.
-	42"	27"	Y	C2F2742CCC +)	818.	904.	947.

### 27" High Calibre Front Lateral

**Order Code** 

**Files** 

1 1163	
Example:	C2F2730CCC-115
С	Calibre Front
2	Generation Code
F	File
27	27" High
30	30" Wide
C	Knoll Lock
С	12" Drawer with
	Hanging Rails
С	12" Drawer with
	Hanging Rails
115	Medium Grey (P1 paint
	pricing)

#### **Specification Information**

P1= painted finishes

P2= painted finishes

P3= painted finishes

Customer's own non-metallic paint finishes available at P1 pricing. This excludes metallic paints and white paints. (see custom color policy page 14)

For Equity base height option replace the "C" prefix with an "E", example E2F2730CCC-115. Add a \$25 upcharge for Equity base height option. Actual case height with the Equity base is 27 '%2".

## Application Notes

Multiple freestanding files or cabinets (not attached to walls or worksurfaces) should be ganged for security. Single freestanding files (two and three high) should be weighted with a counterweight (see Accessories, page 64)

Rails are provided for filing side-to-side and front-to-back and are adjustable for letter, A4, foolscap, JIS, legal, or EDP paper sizes

Per drawer weight capacity 150 pounds.

See KnollKey lock program on page 175 for keying information.

Dividers and attachment backs must be ordered separately for Rollout shelves only.

#### **Critical Dimensions**

Actual Outside Case Height 26<sup>27</sup>/<sub>32</sub>" Actual Inside Case Height 24"

#### Note:

Drawer configurations read from top to bottom of the case. Interiors noted with rails consist of front to back and side to side hanging rails. Refer to front planning pages for additional information.

Label holders are not inleuded with files. Please see Accessories page 64.

Calibre files without locks include a black Knoll-logo insert in the same position. Insert may be removed to retrofit a lock later.

description	W	h	lock	pattern no.	P1	P2	Р3
34.5" high lateral file, 3-10.5" drawers with	30"	34.5"		C2F3430EDDD	\$868.	\$955.	\$1,003.
hanging rails	30"	34.5"	Y	C2F3430CDDD	907.	998.	1,047.
	36"	34.5"		C2F3436EDDD	968.	1,065.	1,118.
	36"	34.5"	Y	C2F3436CDDD	1,009.	1,111.	1,165.
	42"	34.5"		C2F3442EDDD	1,053.	1,158.	1,216.
	42"	34.5"	Y	C2F3442CDDD	1.093.	1.203.	1.263.

Order Co	de	Specification Information	Application Notes	Critical Dimensions	
34.5" High	n Calibre Front Lateral	P1= painted finishes	Multiple freestanding files or cabinets (not attached to walls or	Actual Outside Case Height 34 11/32" Actual Inside Case Height 31 1/2"	
Example:	C2F3430CDDD-115	P2= painted finishes	worksurfaces) should be ganged for security. Single freestanding files	Note:	
С	Calibre Front	P3= painted finishes	(two and three high) should be	Drawer configurations read from top	
2	Generation Code	Customer's own non-metallic paint	weighted with a counterweight (see	to bottom of the case. Interiors noted with rails consist of front to back	
F	File	finishes available at P1 pricing.	Accessories, page 64)	and side to side hanging rails. Refer	
34	34.5" High	This excludes metallic paints and white paints. (see custom color	Rails are provided for filing	to front planning pages for additional information.	
30	30" Wide	policy page 14)	side-to-side and front-to-back and		
С	Knoll Lock		are adjustable for letter, A4, foolscap, JIS, legal, or EDP paper	Label holders are not inleuded with	
D	10.5" Drawer with		sizes.	files. Please see Accessories page	
	Hanging Rails		Per drawer weight capacity 150	64.	
D	10.5" Drawer with		pounds.	Calibre files without locks include a	
	Hanging Rails		1	black Knoll-logo insert in the same	
D	10.5" Drawer with		See KnollKey lock program on page 175 for keying information.	position. Insert may be removed to retrofit a lock later.	
	Hanging Rails		, 0		
115	Medium Grey (P1 paint		Dividers and attachment backs must	Calibre files are 18" deep.	
	pricing)		be ordered separately for Rollout shelves only.		

description	W	h	lock	pattern no.	P1	P2	Р3
39" high lateral file, 1-13.5" receding door with	30"	39"		C2F3930EMCD	\$925.	\$1,023.	\$1,076.
fixed shelf, 1-12" drawers with rails, 1-10.5"	30"	39"	Y	C2F3930CMCD	967.	1,064.	1,116.
drawer with hanging rails	36"	39"		C2F3936EMCD	1,031.	1,137.	1,196.
	36"	39"	Y	C2F3936CMCD	1,071.	1,179.	1,238.
	42"	39"		C2F3942EMCD	1,175.	1,296.	1,363.
	42"	39"	Y	C2F3942CMCD	1 215	1 337	1 403



39" high lateral file, 1-15" receding door with fixed shelf, 2-10.5" drawers with hanging rails



30"	39"		C2F3930ELDD	925.	1,023.	1,076.
30"	39"	Y	C2F3930CLDD	967.	1,064.	1,116.
36"	39"		C2F3936ELDD	1,031.	1,137.	1,196.
36"	39"	Y	C2F3936CLDD	1,071.	1,179.	1,238.
42"	39"		C2F3942ELDD	1,214.	1,339.	1,408.
42"	39"	Y	C2F3942CLDD	1,255.	1,380.	1,449.

39" high lateral file, 3-12" drawers with hanging rails



	30"	39"		C2F3930ECCC	876.	964.	1,013.
	30"	39"	Y	C2F3930CCCC +>	914.	1,008.	1,059.
	36"	39"		C2F3936ECCC	975.	1,074.	1,129.
	36"	39"	Y	C2F3936CCCC +>	1,016.	1,121.	1,177.
	42"	39"		C2F3942ECCC	1,066.	1,175.	1,228.
_	42"	39"	Y	C2F3942CCCC +	1,106.	1,218.	1,280.

### Order Code

#### 39" High Calibre Front Lateral **Files** Example: **C2F3930CCCC-115** C Calibre Front 2 Generation Code F File 39" High 39 30 30" Wide $\overline{\mathsf{c}}$ Knoll Lock C 12" Drawer with Hanging Rails c 12" Drawer with Hanging Rails C 12" Drawer with Hanging Rails 115 Medium Grey (P1 paint pricing.)

#### Specification Information

P1= painted finishes

P2= painted finishes

P3= painted finishes

Customer's own non-metallic paint finishes available at P1 pricing. This excludes metallic paints and white paints (see color policy page 14)

For Equity base height option, replace the "C" prefix with and "E", example E2F3930CCCC-115. Add a \$25 upcharge for Equity base height option. Actual case height with the Equity base is 39 ½2".

#### Application Notes

Multiple freestanding files or cabinets (not attached to walls or worksurfaces) should be ganged for security. Single freestanding files (two and three-high) should be weighted with a couterweight (see Accessories, page 64).

Rails are provided for filing side-to-side and front-to-back and are adjustable for letter, A4, foolscap, JIS, legal, or EDP paper sizes

Per Drawer weight capacity 150 pounds.

See KnollKey lock program on page 175 for keying information.

Dividers and attachment backs must be ordered separately for Rollout shelves only.

#### **Critical Dimensions**

Actual Outside Case Height 38<sup>27</sup>/<sub>32</sub>" Actual Inside Case Height 36"

#### Note:

Drawer configurations read from top to bottom of the case. Interiors noted with rails consist of front to back and side to side hanging rails. Refer to front planning pages for additional information.

Label holders are not inleuded with files. Please see Accessories page 64.

Calibre files without locks include a black Knoll-logo insert in the same position. Insert may be removed to retrofit a lock later.

description	W	h	lock	pattern no.	P1	P2	Р3
39" high lateral file, 3-12" receding doors with	30"	39"		C2F3930EZZZ	\$1,017.	\$1,123.	\$1,179.
pullout shelves	30"	39"	Y	C2F3930CZZZ	1,057.	1,167.	1,225.
	36"	39"		C2F3936EZZZ	1,122.	1,234.	1,298.
	36"	39"	Y	C2F3936CZZZ	1,161.	1,280.	1,347.
	42"	39"		C2F3942EZZZ	1,208.	1,334.	1,394.
	42"	39"	Y	C2F3942CZZZ	1,248.	1,378.	1,446.

Order Cod	Order Code				
39" High Calibre Front Lateral Files					
Example:	C2F3930CCCC-115				
С	Calibre Front				
2	Generation Code				
F	File				
39	39" High				
30	30" Wide				
C Knoll Lock					

Files	
Example:	C2F3930CCCC-115
С	Calibre Front
2	Generation Code
F	File
39	39" High
30	30" Wide
С	Knoll Lock
С	12" Drawer with
	Hanging Rails
С	12" Drawer with
	Hanging Rails
С	12" Drawer with
	Hanging Rails
115	Medium Grey (P1 paint
	pricing.)

#### **Specification Information**

P1= painted finishes

P2= painted finishes

P3= painted finishes

Customer's own non-metallic paint finishes available at P1 pricing. This excludes metallic paints and white paints (see color policy page

For Equity base height option, replace the "C" prefix with and "E", example E2F3930CCCC-115. Add a \$25 upcharge for Equity base height option. Actual case height with the Equity base is 3913/32".

#### **Application Notes**

Multiple freestanding files or cabinets (not attached to walls or worksurfaces) should be ganged for security. Single freestanding files (two and three-high) should be weighted with a couterweight (see Accessories, page 64).

Rails are provided for filing side-to-side and front-to-back and are adjustable for letter, A4, foolscap, JIS, legal, or EDP paper

Per Drawer weight capacity 150

See KnollKey lock program on page 175 for keying information.

Dividers and attachment backs must be ordered separately for Rollout shelves only.

#### **Critical Dimensions**

Actual Outside Case Height 3827/32" Actual Inside Case Height 36"

Drawer configurations read from top to bottom of the case. Interiors noted with rails consist of front to back and side to side hanging rails. Refer to front planning pages for additional information.

Label holders are not inleuded with files. Please see Accessories page

Calibre files without locks include a black Knoll-logo insert in the same position. Insert may be removed to retrofit a lock later.

description	W	h	lock	pattern no.	P1	P2	Р3
45" high lateral file, 1-13.5" receding door fixed	30"	45"		C2F4530EMKMM	\$1,089.	\$1,203.	\$1,265.
shelf, 1-1.5" tie bar, 2-13.5" receding doors with	30"	45"	Y	C2F4530CMKMM	1,130.	1,243.	1,306.
fixed shelves	36"	45"		C2F4536EMKMM	1,153.	1,272.	1,338.
^	36"	45"	Y	C2F4536CMKMM	1,193.	1,313.	1,379.
	42"	45"		C2F4542EMKMM	1,334.	1,472.	1,545.
	42"	45"	Y	C2F4542CMKMM	1,374.	1,512.	1,587.



45" high lateral file, 4-10.5" drawers with hanging rails



30"	45"		C2F4530EDDDD	1,115.	1,231.	1,295.
30"	45"	Y	C2F4530CDDDD	1,156.	1,271.	1,336.
36"	45"		C2F4536EDDDD	1,258.	1,387.	1,458.
36"	45"	Y	C2F4536CDDDD	1,297.	1,427.	1,499.
42"	45"		C2F4542EDDDD	1,403.	1,549.	1,627.
42"	45"	Y	C2F4542CDDDD	1,445.	1,589.	1,668.

45" High Calibre Front Lateral	
Files	

**Order Code** 

Files	
Example:	C2F4530CDDDD-115
С	Calibre Front
2	Generation Code
F	File
45	45" High
30	30" Wide
С	Knoll Lock
D	10.5" Drawer with
	Hanging Rails
D	10.5" Drawer with
	Hanging Rails
D	10.5" Drawer with
	Hanging Rails
D	10.5" Drawer with
	Hanging Rails
115	Medium Grey (P1 paint
	pricing)

#### **Specification Information**

P1= painted finishes

P2= painted finishes

P3= painted finishes

Customer's own non-metallic paint finishes available at P1 pricing. This excludes metallic paints and white paints. (see color policy page 14).

For reference shelf option substitute the "K" in the pattern number with a "J". Add \$175 list for reference shelf.

#### **Application Notes**

Multiple freestanding files or cabinets (not attached to walls or worksurfaces) should be ganged for security. Single freestanding files (two and three-high) should be weighted with a counterweight (see Accessories page 64).

Rails are provided for filing side-to-side and front-to-back and are adjustable for letter, A4, foolscap, JIS, legal, or EDP paper sizes.

Per Drawer weight capacity 150 pounds.

See KnollKey lock program on page 175 for keying information.

Dividers and attachment backs must be ordered separately for Rollout shelves only.

#### **Critical Dimensions**

Actual Outside Case Height 44<sup>27</sup>/<sub>32</sub>" Actual Inside Case Height 42"

#### Note:

Drawer configurations read from top to bottom of the case. Interiors noted with rails consist of front to back and side to side hanging rails. Refer to front planning pages for additional information.

Label holders are not inleuded with files. Please see Accessories page

Calibre files without locks include a black Knoll-logo insert in the same position. Insert may be removed to retrofit a lock later.

description	W	h	lock	pattern no.	P1	P2	P3
51" high lateral file, 1-10.5" drawer, 1-1.5" tie	30"	51"		C2F5130EDKCCC	\$1,155.	\$1,274.	\$1,340.
bar, 3-12" drawers with hanging rails	30"	51"	Y	C2F5130CDKCCC	1,195.	1,315.	1,381.
^	36"	51"		C2F5136EDKCCC	1,346.	1,484.	1,560.
	36"	51"	Y	C2F5136CDKCCC	1,385.	1,525.	1,600.
	42"	51"		C2F5142EDKCCC	1,496.	1,649.	1,734.
	42"	51"	Y	C2F5142CDKCCC	1.536	1.690	1 775



51'' high lateral file, 1-13.5'' receding door with fixed shelf, 1-1.5'' tie bar, 1-12'' drawer, 2-10.5'' drawers with hanging rails



30"	51"		C2F5130EMKCDD	1,156.	1,275.	1,341.
30"	51"	Y	C2F5130CMKCDD	1,196.	1,317.	1,382.
36"	51"		C2F5136EMKCDD	1,380.	1,522.	1,600.
36"	51"	Y	C2F5136CMKCDD	1,421.	1,563.	1,642.
42"	51"		C2F5142EMKCDD	1,586.	1,748.	1,837.
42"	51"	Y	C2F5142CMKCDD	1.626.	1.788.	1.879.

51'' high lateral file, 1-15'' receding door with fixed shelf, 1-1.5'' tie bar, 3-10.5'' drawers with hanging rails



**Order Code** 

30"	51"		C2F5130ELKDDD	1,156.	1,275.	1,341.
30"	51"	Y	C2F5130CLKDDD	1,196.	1,317.	1,382.
36"	51"		C2F5136ELKDDD	1,380.	1,522.	1,600.
36"	51"	Y	C2F5136CLKDDD	1,421.	1,563.	1,642.
42"	51"		C2F5142ELKDDD	1,586.	1,748.	1,837.
42"	51"	Y	C2F5142CLKDDD	1,626.	1,788.	1,879.

## 51" High Calibre Front Lateral

Files	
Example:	C2F5130CCCC-115
С	Calibre Front
2	Generation Code
F	File
51	51" High
30	30" Wide
С	Knoll Lock
С	12" Drawer with
	Hanging Rails
С	12" Drawer with
	Hanging Rails
С	12" Drawer with
	Hanging Rails
115	Medium Grey (P1 paint
	pricing.)

#### **Specification Information**

P1= painted finishes

P2= painted finishes

P3 = painted finishes

Customer's own non-metallic paint finishes available at P1 pricing. This excludes metallic paints and white paints. (see custom color policy page 14)

For Equity base height option replace the "C" prefix with an "E", example E2F5130CCC-115. Add a \$25 upcharge for Equity base height option. Actual case height with the Equity base is 51 ½z".

For reference shelf option substitute the "K" in the pattern number with a "J". Add \$175 list for reference shelf.

#### **Application Notes**

Multiple freestanding files or cabinets (not attached to walls or worksurfaces) should be ganged for security. Single freestanding files (two and three high) should be weighted with a counterweight (see Accessories, page 64)

Rails are provided for filing side-to-side and front-to-back and are adjustable for letter, A4, foolscap, JIS, legal, or EDP paper sizes

Per drawer weight capacity 150 pounds

See KnollKey lock program on page 175 for keying information.

Dividers and attachment backs must be ordered separately for Rollout shelves only.

#### **Critical Dimensions**

Actual Outside Case Height 50<sup>27</sup>/32" Actual Inside Case Height 48"

#### Note:

Drawer configurations read from top to bottom of the case. Interiors noted with rails consist of front to back and side to side hanging rails. Refer to front planning pages for additional information.

Lable holders are not inleuded with files. Please see Accessories page 64

Calibre files without locks include a black Knoll-logo insert in the same position. Insert may be removed to retrofit a lock later.

description	W	h	lock	pattern no.	PI	P2	P3
51" high lateral file, 2-13.5" receding doors with	30"	51"		C2F5130EMMDD	\$1,121.	\$1,237.	\$1,300.
fixed shelf, 2-10.5" drawers with hanging rails	30"	51"	Y	C2F5130CMMDD	1,160.	1,277.	1,340.
^	36"	51"		C2F5136EMMDD	1,348.	1,486.	1,562.
	36"	51"	Y	C2F5136CMMDD	1,388.	1,528.	1,603.
	42"	51"		C2F5142EMMDD	1,558.	1,717.	1,805.
	42"	51"	Y	C2F5142CMMDD	1,598.	1,757.	1,846.

51" high lateral file, 4-12" drawers with hanging



51" 30" 1,127. 1,240. 1,304. C2F5130ECCCC 51" 30" Y C2F5130CCCCC + 1,167. 1,285. 1,352. 36" 51" C2F5136ECCCC 1,268. 1,397. 1,469. 36" 51" Y C2F5136CCCCC + 1,309. 1,443. 1,515. 42" 51" C2F5142ECCCC 1,415. 1,558. 1,634. 42" 51" Y C2F5142CCCCC + 1,455. 1,604. 1,683.

 $51^{\prime\prime}$  high lateral file, 4-12  $\!^{\prime\prime}$  receding doors with rollout shelves



**Order Code** 

30"	51"		C2F5130EZZZZ	1,317.	1,452.	1,527.
30"	51"	Y	C2F5130CZZZZ	1,357.	1,498.	1,573.
36"	51"		C2F5136EZZZZ	1,462.	1,609.	1,694.
36"	51"	Y	C2F5136CZZZZ	1,504.	1,654.	1,742.
42"	51"		C2F5142EZZZZ	1,604.	1,770.	1,856.
42"	51"	Y	C2F5142CZZZZ	1,646.	1,815.	1,904.

# 51" High Calibre Front Lateral

Files	
Example:	C2F5130CCCC-115
С	Calibre Front
2	Generation Code
F	File
51	51" High
30	30" Wide
С	Knoll Lock
С	12" Drawer with
	Hanging Rails
С	12" Drawer with
	Hanging Rails
С	12" Drawer with
	Hanging Rails
115	Medium Grey (P1 paint
	pricing.)

#### **Specification Information**

P1= painted finishes

P2= painted finishes

P3 = painted finishes

Customer's own non-metallic paint finishes available at P1 pricing. This excludes metallic paints and white paints. (see custom color policy page 14)

For Equity base height option replace the "C" prefix with an "E", example E2F5130CCC-115. Add a \$25 upcharge for Equity base height option. Actual case height with the Equity base is 51 ½z".

For reference shelf option substitute the "K" in the pattern number with a "J". Add \$175 list for reference shelf.

#### **Application Notes**

Multiple freestanding files or cabinets (not attached to walls or worksurfaces) should be ganged for security. Single freestanding files (two and three high) should be weighted with a counterweight (see Accessories, page 64)

Rails are provided for filing side-to-side and front-to-back and are adjustable for letter, A4, foolscap, JIS, legal, or EDP paper sizes.

Per drawer weight capacity 150 pounds

See KnollKey lock program on page 175 for keying information.

Dividers and attachment backs must be ordered separately for Rollout shelves only.

#### **Critical Dimensions**

Actual Outside Case Height 50<sup>27</sup>/32" Actual Inside Case Height 48"

#### Note:

Drawer configurations read from top to bottom of the case. Interiors noted with rails consist of front to back and side to side hanging rails. Refer to front planning pages for additional information.

Lable holders are not inleuded with files. Please see Accessories page 64.

Calibre files without locks include a black Knoll-logo insert in the same position. Insert may be removed to retrofit a lock later.

description	W	h	lock	pattern no.	P1	P2	Р3
54" high lateral file, 1-13.5" receding door fixed	30"	54"		C2F5430EMKCCC	\$1,170.	\$1,291.	\$1,357.
shelf, 1-1.5" tie bar, 3-12" drawers with hanging	30"	54"	Y	C2F5430CMKCCC	1,211.	1,331.	1,398.
rails	36"	54"		C2F5436EMKCCC	1,383.	1,527.	1,604.
	36"	54"	Y	C2F5436CMKCCC	1,424.	1,566.	1,645.
	42"	54"		C2F5442EMKCCC	1,581.	1,744.	1,832.
	42"	54"	Y	C2F5442CMKCCC	1,622.	1,784.	1,873.

 $54^{\prime\prime}$  high lateral file,  $1\text{--}15^{\prime\prime}$  receding door fixed shelf,  $3\text{--}12^{\prime\prime}$  drawer with hanging rails



30"	54"		C2F5430ELCCC	1,131.	1,248.	1,313.
30"	54"	Y	C2F5430CLCCC	1,173.	1,290.	1,354.
36"	54"		C2F5436ELCCC	1,343.	1,483.	1,559.
36"	54"	Y	C2F5436CLCCC	1,384.	1,524.	1,599.
42"	54"		C2F5442ELCCC	1,579.	1,741.	1,830.
42"	54"	Y	C2F5442CLCCC	1.620.	1.781.	1.871.

54" high lateral file, 2-13.5" receding door fixed shelves, 2-12" drawers with hanging rails



**Order Code** 

30"	54"		C2F5430EMMCC	1,289.	1,422.	1,495.
30"	54"	Y	C2F5430CMMCC	1,329.	1,462.	1,535.
36"	54"		C2F5436EMMCC	1,371.	1,512.	1,590.
36"	54"	Y	C2F5436CMMCC	1,411.	1,554.	1,631.
42"	54"		C2F5442EMMCC	1,536.	1,694.	1,780.
42"	54"	Y	C2F5442CMMCC	1,577.	1,735.	1,822.

### 54" High Calibre Front Lateral

#### **Files** C2F54130CMMCC-115 Example: C Calibre Front 2 Generation Code File 54 54" High 30" Wide 30 С Knoll Lock M 13.5" Receding Door with Fixed Shelf M 13.5" Receding Door with Fixed Shelf C 12" Drawer with Hanging Rails C 12" Drawer with Hanging Rails 115 Medium Grey (P1 paint pricing.)

#### Specification Information

P1= painted finishes

P2= painted finishes

P3 = painted finishes

Customer's own non-metallic paint finishes available at P1 pricing. This excludes metallic paints and white paints. (see custom color policy page 14)

For reference shelf option substitute the "K" in the pattern number with a "J". Add \$175 list for reference shelf.

#### **Application Notes**

Multiple freestanding files or cabinets (not attached to walls or worksurfaces) should be ganged for security. Single freestanding files (two and three high) should be weighted with a counterweight (see Accessories, page 64)

Rails are provided for filing side-to-side and front-to-back and are adjustable for letter, A4, foolscap, JIS, legal, or EDP paper sizes.

Per drawer weight capacity 150 pounds.

See KnollKey lock program on page 175 for keying information.

#### **Critical Dimensions**

Actual Outside Case Height 53<sup>27</sup>/<sub>32</sub>" Actual Inside Case Height 51"

#### Note:

Drawer configurations read from top to bottom of the case. Interiors noted with rails consist of front to back and side to side hanging rails. Refer to front planning pages for additional information.

Label holders are not inleuded with files. Please see Accessories page 64.

Calibre files without locks include a black Knoll-logo insert in the same position. Insert may be removed to retrofit a lock later.

description	W	h	lock	pattern no.	P1	P2	P3
55.5" high lateral file, 1-15" receding doors fixed	30"	55.5"		C2F5530ELKCCC	\$1,178.	\$1,300.	\$1,366.
shelves, 1-1.5"tie bar, 3-12" drawer with hanging	30"	55.5"	Y	C2F5530CLKCCC	1,218.	1,340.	1,407.
rails	36"	55.5"		C2F5536ELKCCC	1,387.	1,530.	1,608.
	36"	55.5"	Y	C2F5536CLKCCC	1,427.	1,569.	1,649.
	42"	55.5"		C2F5542ELKCCC	1,600.	1,765.	1,855.
	42"	55.5"	Y	C2F5542CLKCCC	1,642.	1,805.	1,895.

55.5" high lateral file, 2-13.5" receding doors fixed shelf, 1-1.5" tie bar, 2-12" drawers with



30"	55.5"		C2F5530EMMKCC	1,179.	1,301.	1,368.
30"	55.5"	Y	C2F5530CMMKCC	1,219.	1,341.	1,408.
36"	55.5"		C2F5536EMMKCC	1,394.	1,537.	1,617.
36"	55.5"	Y	C2F5536CMMKCC	1,433.	1,578.	1,657.
42"	55.5"		C2F5542EMMKCC	1,614.	1,779.	1,871.
42"	55.5"	Y	C2F5542CMMKCC	1,654.	1,821.	1,912.

55.5" high lateral file, 5-10.5" drawer with hanging rails



30"	55.5"		C2F5530EDDDDD	1,268.	1,399.	1,471.
30"	55.5"	Y	C2F5530CDDDDD	1,309.	1,441.	1,511.
36"	55.5"		C2F5536EDDDDD	1,425.	1,572.	1,652.
36"	55.5"	Y	C2F5536CDDDDD	1,466.	1,613.	1,693.
42"	55.5"		C2F5542EDDDDD	1,581.	1,744.	1,832.
42"	55.5"	Y	C2F5542CDDDDD	1,622.	1,784.	1,873.

Order Code
55.5" High Calibre Front Lateral

Files	
Example:	C2F5530CDDDDD-115
С	Calibre Front
2	Generation Code
F	File
55	5.5" High
30	30" Wide
С	Knoll Lock
D	10.5" Drawer with
	Hanging Rails
D	10.5" Drawer with
	Hanging Rails
D	10.5" Drawer with
	Hanging Rails
D	10.5" Drawer with
	Hanging Rails
D	10.5" Drawer with
	Hanging Rails
115	Medium Grey (P1 paint
	pricing.)

#### **Specification Information**

P1= painted finishes

P2= painted finishes P3 = painted finishes

Customer's own non-metallic paint finishes available at P1 pricing. This excludes metallic paints and white paints. (see custom color

policy page 14)

For reference shelf option substitute the "K" in the pattern number with a "J". Add \$175 list for reference shelf.

#### **Application Notes**

Multiple freestanding files or cabinets (not attached to walls or worksurfaces) should be ganged for security. Single freestanding files (two and three high) should be weighted with a counterweight (see Accessories, page 64)

Rails are provided for filing side-to-side and front-to-back and are adjustable for letter, A4, foolscap, JIS, legal, or EDP paper sizes

Per drawer weight capacity 150 pounds.

See KnollKey lock program on page 175 for keying information.

Dividers and attachment backs must be ordered separatley for Rollout shelves only.

#### **Critical Dimensions**

Actual Outside Case Height 55 11/32" Actual Inside Case Height 52 1/2"

#### Note:

Drawer configurations read from top to bottom of the case. Interiors noted with rails consist of front to back and side to side hanging rails. Refer to front planning pages for additional information.

Label holders are not inleuded with files. Please see Accessories page 64.

Calibre files without locks include a black Knoll-logo insert in the same position. Insert may be removed to retrofit a lock later.

description	W	h	lock	pattern no.	P1	P2	P3
58.5" high lateral file, 1-12" Drawer with rails,	30"	58.5"		C2F5830ECDKDDD	\$1,356.	\$1,497.	\$1,573.
1-10.5" drawer, 1-1.5" tie bar, 3-10.5" drawers with hanging rails	30"	58.5"	Y	C2F5830CCDKDDD	1,397.	1,537.	1,614.
	36"	58.5"		C2F5836ECDKDDD	1,517.	1,674.	1,760.
	36"	58.5"	Y	C2F5836CCDKDDD	1,559.	1,715.	1,801.
	42"	58.5"		C2F5842ECDKDDD	1,677.	1,850.	1,944.
	42"	58.5"	Y	C2F5842CCDKDDD	1,718.	1,890.	1,985.



58.5" high lateral file, 1-13.5" receding door fixed shelf, 1-1.5" tie bar, 3-13.5" receding doors fixed shelf



30"	58.5"		C2F5830EMKMMM	1,195.	1,319.	1,388.
30"	58.5"	Y	C2F5830CMKMMM	1,237.	1,360.	1,428.
36"	58.5"		C2F5836EMKMMM	1,420.	1,565.	1,646.
36"	58.5"	Y	C2F5836CMKMMM	1,460.	1,606.	1,687.
42"	58.5"		C2F5842EMKMMM	1,652.	1,822.	1,915.
49"	58.5"	V	C2F5842CMKMMM	1 603	1.861	1.056

58.5'' high lateral file, 1-13.5'' receding door fixed shelf, 4-10.5" drawers with hanging rails



**Order Code** 

30"	58.5"		C2F5830EMDDDD	1,335.	1,473.	1,549.
30"	58.5"	Y	C2F5830CMDDDD	1,376.	1,513.	1,589.
36"	58.5"		C2F5836EMDDDD	1,563.	1,723.	1,811.
36"	58.5"	Y	C2F5836CMDDDD	1,604.	1,765.	1,853.
42"	58.5"		C2F5842EMDDDD	1,695.	1,869.	1,964.
42"	58.5"	Y	C2F5842CMDDDD	1,737.	1,911.	2,006.

58.5" High Calibre Front Latera	ıl
•	•
Files	

riies	
Example:	C2F5830CAAKCC-115
C 2	Calibre Front
2	Generation Code
F	File
58	58.5" High
30	30" Wide
С	Knoll Lock
A	10.5" Drawer with
	Hanging Rails
Α	10.5" Drawer with
	Hanging Rails
K	1.5" Tie bar
С	12" Drawer with
	Hanging Rails
С	12" Drawer with
	Hanging Rails
115	Medium Grey (P1 paint
	pricing)

#### **Specification Information**

P1= painted finishes

P2= painted finishes

P3= painted finishes

Customer's own non-metallic paint finishes available at P1 pricing. This excludes metallic paints and white paints. (see color policy page

For reference shelf option substitute the "K" in the pattern number with a "J". Add \$175 list for reference shelf.

#### **Application Notes**

Multiple freestanding files or cabinets (not attached to walls or worksurfaces) should be ganged for security. Single freestanding files (two and three-high) should be weighted with a counterweight (see Accessories page 64).

Rails are provided for filing side-to-side and front-to-back and are adjustable for letter, A4, foolscap, JIS, legal, or EDP paper

Per Drawer weight capacity 150

See Knoll Key lock program on page 175 for keying information.

Dividers and attachment backs must be ordered separately for Rollout shelves only.

#### **Critical Dimensions**

Actual Outside Case Height 5811/32" Actual Inside Case Height 551/2"

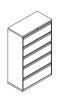
Drawer configurations read from top to bottom of the case. Interiors noted with rails consist of front to back and side to side hanging rails. Refer to front planning pages for additional information.

Label holders are not inleuded with files. Please see Accessories page

Calibre files without locks include a black Knoll-logo insert in the same position. Insert may be removed to retrofit a lock later.

description	W	h	lock	pattern no.	P1	P2	P3
58.5" high lateral file, 2-15" drawers with rails,	30"	58.5"		C2F5830EAAKCC	\$1,315.	\$1,451.	\$1,527.
1-1.5" tie bar, 2-12" drawers with hanging rails	30"	58.5"	Y	C2F5830CAAKCC	1,356.	1,491.	1,566.
	36"	58.5"		C2F5836EAAKCC	1,443.	1,590.	1,672.
	36"	58.5"	Y	C2F5836CAAKCC	1,483.	1,631.	1,713.
	42"	58.5"		C2F5842EAAKCC	1,556.	1,715.	1,803.
	42"	58.5"	Y	C2F5842CAAKCC	1,596.	1,755.	1,844.

58.5" high lateral file, 3-10.5" drawers with rails, 2-12" drawers with hanging rails



**Order Code** 

30"	58.5"		C2F5830EDDDCC	1,282.	1,415.	1,486.
30"	58.5"	Y	C2F5830CDDDCC	1,323.	1,454.	1,528.
36"	58.5"		C2F5836EDDDCC	1,442.	1,589.	1,670.
36"	58.5"	Y	C2F5836CDDDCC	1,482.	1,630.	1,712.
42"	58.5"		C2F5842EDDDCC	1,597.	1,761.	1,852.
42"	58.5"	Y	C2F5842CDDDCC	1,637.	1,802.	1,892.

_	Calibre Front Lateral	P1=
Files Example:	C2F5830CAAKCC-115	- P2=
C	Calibre Front	P3=
2	Generation Code	Cus
F	File	fini
58	58.5" High	- Thi whi
30	30" Wide	14)
С	Knoll Lock	For
A	10.5" Drawer with	the
	Hanging Rails	a ".
Α	10.5" Drawer with	she
	Hanging Rails	_
K	1.5" Tie bar	-
С	12" Drawer with	-
	Hanging Rails	
С	12" Drawer with	-
	Hanging Rails	_
115	Medium Grey (P1 paint	_
	pricing)	

#### Specification Information

P1= painted finishes

P2= painted finishes

P3= painted finishes

Customer's own non-metallic paint finishes available at P1 pricing. This excludes metallic paints and white paints. (see color policy page 14)

For reference shelf option substitute the "K" in the pattern number with a "J". Add \$175 list for reference shelf.

#### **Application Notes**

Multiple freestanding files or cabinets (not attached to walls or worksurfaces) should be ganged for security. Single freestanding files (two and three-high) should be weighted with a counterweight (see Accessories page 64).

Rails are provided for filing side-to-side and front-to-back and are adjustable for letter, A4, foolscap, JIS, legal, or EDP paper sizes

Per Drawer weight capacity 150 pounds.

See KnollKey lock program on page 175 for keying information.

Dividers and attachment backs must be ordered separately for Rollout shelves only.

#### **Critical Dimensions**

Actual Outside Case Height 58 11/32" Actual Inside Case Height 55 1/2"

#### Note:


Drawer configurations read from top to bottom of the case. Interiors noted with rails consist of front to back and side to side hanging rails. Refer to front planning pages for additional information.

Label holders are not inleuded with files. Please see Accessories page 64.

Calibre files without locks include a black Knoll-logo insert in the same position. Insert may be removed to retrofit a lock later.

description	W	h	lock	pattern no.	P1	P2	P3
63" high lateral file, 1-12" receding door fixed	30"	63"		C2F6330ENCCCC	\$1,350.	\$1,488.	\$1,565.
shelf, 4-12" drawers with hanging rails	30"	63"	Y	C2F6330CNCCCC	1,391.	1,530.	1,606.
	36"	63"		C2F6336ENCCCC	1,512.	1,667.	1,753.
	36"	63"	Y	C2F6336CNCCCC	1,554.	1,708.	1,794.
	42"	63"		C2F6342ENCCCC	1,691.	1,863.	1,959.
	42"	63"	Y	C2F6342CNCCCC	1,732.	1,904.	1,999.

63" high lateral file, 1-12" receding door pullout shelf, 4-12" drawers with hanging rails



30"	63"		C2F6330EZCCCC	1,350.	1,487.	1,562.
30"	63"	Y	C2F6330CZCCCC +	1,389.	1,531.	1,608.
36"	63"		C2F6336EZCCCC	1,512.	1,664.	1,749.
36"	63"	Y	C2F6336CZCCCC +	1,554.	1,710.	1,798.
42"	63"		C2F6342EZCCCC	1,692.	1,865.	1,957.
42"	63"	Y	C2F6342CZCCCC →	1.732.	1.909.	2.003.

63" High	Calibre	Front	Lateral

**Order Code** 

#### **Files** Example: C2F6330CMMKDDD-115 c Calibre Front 2 Generation Code F File 63 63" High 30" Wide 30 C Knoll Lock M 13.5" Receding Door with Fixed Shelf M 13.5" Receding Door with Fixed Shelf ĸ 1.5" Tie bar D 10.5" Drawer with Hanging Rails D 10.5" Drawer with Hanging Rails D 10.5" Drawer with Hanging Rails 115 Medium Grey (P1 paint pricing)

### Specification Information

P1= painted finishes

P2= painted finishes

P3= painted finishes

Customer's own non-metallic paint finishes available at P1 pricing. This excludes metallic paints and white paints. (see color policy page 14).

For Equity base height option replace the "C" prefix with an "E", example E2F6330CMMKDDD-115. Add a \$25 upcharge for Equity base height option. Actual case height with the Equity base is 63 13/32".

For reference shelf option substitute the "K" in the pattern number with a "J". Add \$175 list for reference shelf.

### Application Notes

Multiple freestanding files or cabinets (not attached to walls or worksurfaces) should be ganged for security. Single freestanding files (two and three-high) should be weighted with a counterweight (see Accessories page 64).

Rails are provided for filing side-to-side and front-to-back and are adjustable for letter, A4, foolscap, JIS, legal, or EDP paper sizes

Per Drawer weight capacity 150 pounds.

See KnollKey lock program on page 175 for keying information.

Dividers and attachment backs must be ordered seperately for Rollout shelves only.

#### **Critical Dimensions**

Actual Outside Case Height 62<sup>27</sup>/32" Actual Inside Case Height 60"

#### lote:

Drawer configurations read from top to bottom of the case. Interiors noted with rails consist of front to back and side to side hanging rails. Refer to front planning pages for additional information.

Label holders are not inleuded with files. Please see Accessories page 64.

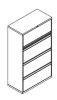
Calibre files without locks include a black Knoll-logo insert in the same position. Insert may be removed to retrofit a lock later.

description 63" high lateral file, 1-13.5" receding door fixed shelf, 1-10.5" drawer, 3-12" drawer with hanging rails



W	h	lock	pattern no.	PI	PZ	P3
30"	63"		C2F6330EMDCCC	\$1,397.	\$1,540.	\$1,620.
30"	63"	Y	C2F6330CMDCCC	1,438.	1,581.	1,660.
36"	63"		C2F6336EMDCCC	1,560.	1,720.	1,807.
36"	63"	Y	C2F6336CMDCCC	1,600.	1,761.	1,849.
42"	63"		C2F6342EMDCCC	1,806.	1,990.	2,093.
42"	63"	Y	C2F6342CMDCCC	1,847.	2,031.	2,132.

63" high lateral file, 1-15" Receding door with fixed shelf, 3-15" drawers with hanging rails



30"	63"		C2F6330ELAAA	1,287.	1,419.	1,491.
30"	63"	Y	C2F6330CLAAA	1,327.	1,459.	1,533.
36"	63"		C2F6336ELAAA	1,475.	1,626.	1,711.
36"	63"	Y	C2F6336CLAAA	1,515.	1,667.	1,750.
42"	63"		C2F6342ELAAA	1,726.	1,903.	2,001.
42"	63"	Y	C2F6342CLAAA	1,768.	1,944.	2,041.

### 63" High Calibre Front Lateral

**Order Code** 

Files	
Example:	C2F6330CMMKDDD-
	115
С	Calibre Front
2	Generation Code
F	File
63	63" High
30	30" Wide
С	Knoll Lock
М	13.5" Receding Door
	with Fixed Shelf
M	13.5" Receding Door
	with Fixed Shelf
K	1.5" Tie bar
D	10.5" Drawer with
	Hanging Rails
D	10.5" Drawer with
	Hanging Rails
D	10.5" Drawer with
	Hanging Rails
115	Medium Grey (P1 paint
	pricing)

#### **Specification Information**

P1= painted finishes

P2= painted finishes

P3= painted finishes

Customer's own non-metallic paint finishes available at P1 pricing. This excludes metallic paints and white paints. (see color policy page

For Equity base height option replace the "C" prefix with an "E" example E2F6330CMMKDDD-115. Add a \$25 upcharge for Equity base height option. Actual case height with the Equity base is 63 13/32".

For reference shelf option substitute the "K" in the pattern number with a "J". Add \$175 list for reference shelf.

### **Application Notes**

Multiple freestanding files or cabinets (not attached to walls or worksurfaces) should be ganged for security. Single freestanding files (two and three-high) should be weighted with a counterweight (see Accessories page 64).

Rails are provided for filing side-to-side and front-to-back and are adjustable for letter, A4, foolscap, JIS, legal, or EDP paper

Per Drawer weight capacity 150 pounds.

See KnollKey lock program on page 175 for keying information.

Dividers and attachment backs must be ordered seperately for Rollout shelves only.

#### **Critical Dimensions**

Actual Outside Case Height 62 27/32" Actual Inside Case Height 60"

Drawer configurations read from top to bottom of the case. Interiors noted with rails consist of front to back and side to side hanging rails. Refer to front planning pages for additional information.

Label holders are not inleuded with files. Please see Accessories page

Calibre files without locks include a black Knoll-logo insert in the same position. Insert may be removed to retrofit a lock later.

description	W	h	lock	pattern no.	P1	P2	P3
63" high lateral file, 2-13.5" receding doors fixed	30"	63"		C2F6330EMMKDDD	\$1,381.	\$1,524.	\$1,602.
shelves, 1-1.5" tie bar, 3-10.5" drawers with	30"	63"	Y	C2F6330CMMKDDD	1,422.	1,564.	1,643.
hanging rails	36"	63"		C2F6336EMMKDDD	1,614.	1,779.	1,871.
	36"	63"	Y	C2F6336CMMKDDD	1,654.	1,821.	1,912.
	42"	63"		C2F6342EMMKDDD	1,860.	2,050.	2,155.
	42"	63"	Y	C2F6342CMMKDDD	1,901.	2,092.	2,196.



63'' high lateral file, 4-15'' receding door fixed shelf



30"	63"		C2F6330ELLLL	1,250.	1,380.	1,451.
30"	63"	Y	C2F6330CLLLL	1,292.	1,421.	1,491.
36"	63"		C2F6336ELLLL	1,460.	1,610.	1,693.
36"	63"	Y	C2F6336CLLLL	1,501.	1,651.	1,734.
42"	63"		C2F6342ELLLL	1,692.	1,865.	1,961.
42"	63"	Y	C2F6342CLLLL	1,733.	1,905.	2,002.

## 63" High Calibre Front Lateral

**Order Code** 

#### Files Example: C2F6330CMMKDDD-115 C Calibre Front 2 Generation Code F File 63 63" High 30" Wide 30 C Knoll Lock M 13.5" Receding Door with Fixed Shelf M 13.5" Receding Door with Fixed Shelf ĸ 1.5" Tie bar D 10.5" Drawer with Hanging Rails D 10.5" Drawer with Hanging Rails D 10.5" Drawer with Hanging Rails 115 Medium Grey (P1 paint pricing)

### Specification Information

P1= painted finishes

P2= painted finishes

P3= painted finishes

Customer's own non-metallic paint finishes available at P1 pricing. This excludes metallic paints and white paints. (see color policy page 14).

For Equity base height option replace the "C" prefix with an "E", example E2F6330CMMKDDD-115. Add a \$25 upcharge for Equity base height option. Actual case height with the Equity base is 63 <sup>13</sup>/<sub>32</sub>".

For reference shelf option substitute the "K" in the pattern number with a "J". Add \$175 list for reference shelf.

### Application Notes

Multiple freestanding files or cabinets (not attached to walls or worksurfaces) should be ganged for security. Single freestanding files (two and three-high) should be weighted with a counterweight (see Accessories page 64).

Rails are provided for filing side-to-side and front-to-back and are adjustable for letter, A4, foolscap, JIS, legal, or EDP paper sizes

Per Drawer weight capacity 150 pounds.

See KnollKey lock program on page 175 for keying information.

Dividers and attachment backs must be ordered seperately for Rollout shelves only.

#### **Critical Dimensions**

Actual Outside Case Height 62<sup>27</sup>/32" Actual Inside Case Height 60"

#### Note:

Drawer configurations read from top to bottom of the case. Interiors noted with rails consist of front to back and side to side hanging rails. Refer to front planning pages for additional information.

Label holders are not inleuded with files. Please see Accessories page 64.

Calibre files without locks include a black Knoll-logo insert in the same position. Insert may be removed to retrofit a lock later.

description	W	h	lock	pattern no.	P1	P2	Р3
63" high lateral file, 5-12" receding door fixed	30"	63"		C2F6330ENNNNN	\$1,341.	\$1,479.	\$1,557.
shelves	30"	63"	Y	C2F6330CNNNNN	1,382.	1,519.	1,597.
	36"	63"		C2F6336ENNNNN	1,561.	1,721.	1,809.
	36"	63"	Y	C2F6336CNNNNN	1,602.	1,762.	1,851.
	42"	63"		C2F6342ENNNNN	1,881.	2,073.	2,179.
	42"	63"	Y	C2F6342CNNNNN	1,921.	2,115.	2,219.
63" high lateral file, 5-12" receding doors with	30"	63"		C2F6330EZZZZZ	1,539.	1,699.	1,783.
rollout shelves	30"	63"	Y	C2F6330CZZZZZ	1,579.	1,743.	1,830.
	36"	63"		C2F6336EZZZZZ	1,707.	1,876.	1,975.
	36"	63"	Y	C2F6336CZZZZZ	1,747.	1,921.	2,023.
	42"	63"		C2F6342EZZZZZ	1,882.	2,077.	2,178.
	42"	63"	Y	C2F6342CZZZZZ	1,921.	2,122.	2,224.

Order Co	de	Specification Information	Application Notes	Critical Dimensions
Ga" High GFiles Example:  C 2 F 63 30 C M M K D	Calibre Front Lateral  C2F6330CMMKDDD- 115  Calibre Front Generation Code File 63" High 30" Wide Knoll Lock 13.5" Receding Door with Fixed Shelf 13.5" Receding Door with Fixed Shelf 1.5" Tie bar 10.5" Drawer with Hanging Rails 10.5" Drawer with Hanging Rails 10.5" Drawer with Hanging Rails	P1= painted finishes P2= painted finishes P3= painted finishes Customer's own non-metallic paint finishes available at P1 pricing. This excludes metallic paints and white paints. (see color policy page 14).  For Equity base height option replace the "C" prefix with an "E", example E2F6330CMMKDDD-115. Add a \$25 upcharge for Equity base height option. Actual case height with the Equity base is 63 13/32".  For reference shelf option substitute the "K" in the pattern number with a "J". Add \$175 list for reference shelf.	Multiple freestanding files or cabinets (not attached to walls or worksurfaces) should be ganged for security. Single freestanding files (two and three-high) should be weighted with a counterweight (see Accessories page 64).  Rails are provided for filing side-to-side and front-to-back and are adjustable for letter, A4, foolscap, JIS, legal, or EDP paper sizes.  Per Drawer weight capacity 150 pounds.  See KnollKey lock program on page 175 for keying information.  Dividers and attachment backs must be ordered seperately for Rollout shelves only.	Actual Outside Case Height 62 27/32 Actual Inside Case Height 60"  Note:  Drawer configurations read from top to bottom of the case. Interiors note with rails consist of front to back and side to side hanging rails. Refer to front planning pages for additional information.  Label holders are not inleuded with files. Please see Accessories page 64.  Calibre files without locks include a black Knoll-logo insert in the same position. Insert may be removed to retrofit a lock later.  Calibre files are 18" deep.
115	Medium Grey (P1 paint pricing)			

description	W	h	lock	pattern no.	P1	P2	P3
64.5" high lateral file, 1-13.5" receding door	30"	64.5"		C2F6430EMCCCC	\$1,406.	\$1,551.	\$1,630.
fixed shelf, 4-12" drawer with handing rails	30"	64.5"	Y	C2F6430CMCCCC	1,447.	1,591.	1,670.
	36"	64.5"		C2F6436EMCCCC	1,569.	1,732.	1,821.
	36"	64.5"	Y	C2F6436CMCCCC	1,610.	1,772.	1,860.
	42"	64.5"		C2F6442EMCCCC	1,752.	1,931.	2,030.
	42"	64.5"	Y	C2F6442CMCCCC	1,793.	1,972.	2,071.

64.5" high lateral file, 1-12" receding doors fixed shelves, 1-12" Drawer, 1-1.5" tie bar, 3-12" drawer with hanging rails



	30"	64.5''		C2F6430ENCKCCC	1,360.	1,500.	1,577.
•	30"	64.5"	Y	C2F6430CNCKCCC	1,400.	1,540.	1,618.
	36"	64.5''		C2F6436ENCKCCC	1,577.	1,739.	1,828.
	36"	64.5''	Y	C2F6436CNCKCCC	1,618.	1,779.	1,868.
	42"	64.5"		C2F6442ENCKCCC	1,811.	1,997.	2,099.
	42"	64.5"	Y	C2F6442CNCKCCC	1.853	2.038	2 140

64.5" high lateral file, 2-12" receding doors fixed shelves,1-1.5" tie bar, 3-12" receding doors with fixed shelves



**Order Code** 

30"	64.5''		C2F6430ENNKNNN	1,360.	1,500.	1,577.
30"	64.5''	Y	C2F6430CNNKNNN	1,400.	1,540.	1,618.
36"	64.5''		C2F6436ENNKNNN	1,603.	1,767.	1,857.
36"	64.5''	Y	C2F6436CNNKNNN	1,644.	1,807.	1,898.
42"	64.5''		C2F6442ENNKNNN	1,794.	1,976.	2,078.
42"	64.5"	Y	C2F6442CNNKNNN	1,834.	2,017.	2,120.

64.5" High Calibre Front Lateral
•
Files

Files	
Example:	C2F6430CNCKCCC-
	115
С	Calibre Front
2	Generation Code
F	File
64	64" High
30	30" Wide
С	Knoll Lock
N	12" Receding Door with
	Fixed Shelf
С	12" Drawer with
	Hanging Rails
K	1.5" Tie bar
С	12" Drawer with
	Hanging Rails
С	12" Drawer with
	Hanging Rails
С	12" Drawer with
	Hanging Rails
115	Medium Grey (P1 paint
	pricing)

### Specification Information

P1= painted finishes

P2= painted finishes

P3= painted finishes

Customer's own non-metallic paint finishes available at P1 pricing. This excludes metallic paints and white paints. (see color policy page 14).

For reference shelf option substitute the "K" in the pattern number with a "J". Add \$175 list for reference shelf.

#### **Application Notes**

Multiple freestanding files or cabinets (not attached to walls or worksurfaces) should be ganged for security. Single freestanding files (two and three-high) should be weighted with a counterweight (see Accessories page 64).

Rails are provided for filing side-to-side and front-to-back and are adjustable for letter, A4, foolscap, JIS, legal, or EDP paper sizes

Per Drawer weight capacity 150 pounds.

See KnollKey lock program on page 175 for keying information.

Dividers and attachment backs must be ordered separately for Rollout shelves only

#### **Critical Dimensions**

Actual Outside Case Height 64 11/32" Actual Inside Case Height 61 1/2"

#### Note:

Drawer configurations read from top to bottom of the case. Interiors noted with rails consist of front to back and side to side hanging rails. Refer to front planning pages for additional information.

Label holders are not inleuded with files. Please see Accessories page 64.

Calibre files without locks include a black Knoll-logo insert in the same position. Insert may be removed to retrofit a lock later.

description	W	h	lock	pattern no.	P1	P2	P3
64.5" high lateral file, 2-12" receding doors	30"	64.5"		C2F6430EZZKZZZ	\$1,476.	\$1,627.	\$1,712.
pullout shelves,1-1.5" tie bar, 3-12" receding doors with pullout shelves	30"	64.5"	Y	C2F6430CZZKZZZ	1,516.	1,668.	1,752.
	36"	64.5"		C2F6436EZZKZZZ	1,660.	1,831.	1,923.
	36"	64.5"	Y	C2F6436CZZKZZZ	1,701.	1,872.	1,964.
	42"	64.5"		C2F6442EZZKZZZ	1,852.	2,040.	2,145.
	42"	64.5"	Y	C2F6442CZZKZZZ	1,892.	2,080.	2,185.

64.5" high lateral file, 2-15" receding doors fixed shelves, 3-10.5" drawers with hanging rails



30"	64.5''		C2F6430ELLDDD	1,343.	1,483.	1,559.
30"	64.5''	Y	C2F6430CLLDDD	1,384.	1,524.	1,599.
36"	64.5"		C2F6436ELLDDD	1,573.	1,735.	1,824.
36"	64.5"	Y	C2F6436CLLDDD	1,614.	1,776.	1,863.
42"	64.5"		C2F6442ELLDDD	1,821.	2,007.	2,107.
42"	64.5"	Y	C2F6442CLLDDD	1,860.	2,047.	2,149.

64.5" high lateral file, 3-13.5" receding doors fixed shelves, 2-10.5" drawers with rails



**Order Code** 

30"	64.5''		C2F6430EMMMDD	1,346.	1,484.	1,560.
30"	64.5''	Y	C2F6430CMMMDD	1,385.	1,525.	1,600.
36"	64.5''		C2F6436EMMMDD	1,581.	1,744.	1,832.
36"	64.5''	Y	C2F6436CMMMDD	1,622.	1,784.	1,873.
42"	64.5''		C2F6442EMMMDD	1,832.	2,019.	2,123.
42"	64.5"	Y	C2F6442CMMMDD	1,873.	2,061.	2,163.

64.5" High	<b>Calibre Front Lateral</b>
Files	

Cambre Front Lateral
C2F6430CNCKCCC-
115
Calibre Front
Generation Code
File
64" High
30" Wide
Knoll Lock
12" Receding Door with
Fixed Shelf
12" Drawer with
Hanging Rails
1.5" Tie bar
12" Drawer with
Hanging Rails
12" Drawer with
Hanging Rails
12" Drawer with
Hanging Rails
Medium Grey (P1 paint
pricing)

#### **Specification Information**

P1= painted finishes

P2= painted finishes

P3= painted finishes

Customer's own non-metallic paint finishes available at P1 pricing. This excludes metallic paints and white paints. (see color policy page 14).

For reference shelf option substitute the "K" in the pattern number with a "J". Add \$175 list for reference shelf.

#### **Application Notes**

Multiple freestanding files or cabinets (not attached to walls or worksurfaces) should be ganged for security. Single freestanding files (two and three-high) should be weighted with a counterweight (see Accessories page 64).

Rails are provided for filing side-to-side and front-to-back and are adjustable for letter, A4, foolscap, JIS, legal, or EDP paper sizes

Per Drawer weight capacity 150 pounds.

See KnollKey lock program on page 175 for keying information.

Dividers and attachment backs must be ordered separately for Rollout shelves only

#### **Critical Dimensions**

Actual Outside Case Height 64 11/32" Actual Inside Case Height 61 1/2"

#### Note:

Drawer configurations read from top to bottom of the case. Interiors noted with rails consist of front to back and side to side hanging rails. Refer to front planning pages for additional information.

Label holders are not inleuded with files. Please see Accessories page 64.

Calibre files without locks include a black Knoll-logo insert in the same position. Insert may be removed to retrofit a lock later.

# Calibre Front Hybrids 55.5" High Calibre Front Hybrid Units

description	W	h	lock	pattern no.	P1	P2	P3
55.5" high hybrid with 21" storage doors and	30"	55.5"		C2H5530EVDDD	\$1,304.	\$1,433.	\$1,506.
3-10.5" drawers with hanging rails (no shelf)	30"	55.5"	Y	C2H5530CVDDD	1,346.	1,480.	1,555.
	36"	55.5"		C2H5536EVDDD	1,511.	1,662.	1,746.
	36"	55.5"	Y	C2H5536CVDDD	1 553	1.708	1 793



55.5" high hybrid with 31.5" storage doors and 2-10.5" drawers with hanging rails (one adjustable shelf)



30"	55.5"		C2H5530EXDD	1,184.	1,302.	1,367.
30"	55.5"	Y	C2H5530CXDD	1,225.	1,347.	1,414.
36"	55.5"		C2H5536EXDD	1,347.	1,482.	1,556.
36"	55.5"	Y	C2H5536CXDD	1.388.	1.526.	1.603.

## 55.5" High Calibre Front Hybrid

**Order Code** 

Unit	
Example:	C2H5530CVDDD-115
<u>C</u>	Calibre Front
2	Generation Code
Н	Hybrid
55	55.5" High
30	30" Wide
С	Knoll Lock
V	21" Storage doors
D	10.5" Drawer with
	Hanging Rails
D	10.5" Drawer with
	Hanging Rails
D	10.5" Drawer with
	Hanging Rails
115	Medium Grey (P1 paint
	pricing)

#### Specification Information

P1= painted finishes

P2= painted finishes

P3= painted finishes

Customer's own non-metallic paint finishes available at P1 pricing. This excludes metallic paints and white paints. (see color policy page 14).

Calibre Hybrids are shipped with two locks that are random keyed. For units with like keys, please consult the Keyed Alike policy.

#### **Application Notes**

Multiple freestanding files or cabinets (not attached to walls or worksurfaces) should be ganged for security. Single freestanding files (two and three-high) should be weighted with a counterweight (see Accessories page 64).

Rails are provided for filing side-to-side and front-to-back and are adjustable for letter, A4, foolscap, JIS, legal, or EDP paper sizes

Per Drawer weight capacity 150 pounds.

See KnollKey lock program on page 175 for keying

#### **Critical Dimensions**

Actual Outside Case Height 55 11/32" Actual Inside Case Height 52 1/2"

#### Note

Drawer configurations read from top to bottom of the case. Interiors noted with rails consist of front to back and side to side hanging rails. Refer to front planning pages for additional information.

Label holders are not inleuded with files. Please see Accessories page 64

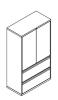
Calibre files without locks include a black Knoll-logo insert in the same position. Insert may be removed to retrofit a lock later.

# Calibre Front Hybrids 63" High Calibre Front Hybrid Units

description	W	h	lock	pattern no.	P1	P2	P3
63" high hybrid unit with 24" storage doors and	30"	63"		C2H6330ERCCC	\$1,376.	\$1,514.	\$1,589.
3-12" drawers with hanging rails	30"	63"	Y	C2H6330CRCCC	1,419.	1,559.	1,637.
	36"	63"		C2H6336ERCCC	1,568.	1,724.	1,811.
	36"	63"	Y	C2H6336CRCCC	1 609	1.770	1.858



63" high hybrid unit with 36" storage doors and 2-12" drawers with hanging rails



30"	63"		C2H6330ETCC	1,242.	1,366.	1,436.
30"	63"	Y	C2H6330CTCC	1,282.	1,411.	1,482.
36"	63"		C2H6336ETCC	1,411.	1,553.	1,631.
36"	63"	Y	C2H6336CTCC	1.452	1.600.	1.678.

### Order Code

#### 63" High Calibre Front Hybrid Unit Example: C2H6330CRCCC-115 C Calibre Front 2 Generation Code Н Hybrid 63 63" High 30 30" Wide C Knoll Lock R 24" Storage doors c 12" Drawer with Hanging Rails C 12" Drawer with Hanging Rails C 12" Drawer with Hanging Rails 115 Medium Grey (P1 paint pricing)

#### **Specification Information**

P1= painted finishes

P2= painted finishes

P3= painted finishes

Customer's own non-metallic paint finishes available at P1 pricing. This excludes metallic paints and white paints. (see color policy page 14).

For Equity base height option replace the "C" prefix with an "E" example E2H6330CRCCC-115. Add a \$25 upcharge for Equity base height option. Actual case height with Equity base is 63 <sup>13</sup>/s2".

Calibre Hybrids are shipped with two locks that are random keyed. For units with like keys, please consult the Keyed Alike policy.

#### **Application Notes**

Multiple freestanding files or cabinets (not attached to walls or worksurfaces) should be ganged for security. Single freestanding files (two and three-high) should be weighted with a counterweight (see Accessories page 64).

Rails are provided for filing side-to-side and front-to-back and are adjustable for letter, A4, foolscap, JIS, legal, or EDP paper sizes.

Per Drawer weight capacity 150 pounds.

See KnollKey lock program on page 175 for keying information.

#### **Critical Dimensions**

Actual Outside Case Height 62<sup>27</sup>/<sub>32</sub>" Actual Inside Case Height 60"

#### Note:

Drawer configurations read from top to bottom of the case. Interiors noted with rails consist of front to back and side to side hanging rails. Refer to front planning pages for additional information.

Label holders are not inleuded with files. Please see Accessories page

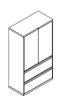
Calibre files without locks include a black Knoll-logo insert in the same position. Insert may be removed to retrofit a lock later.

# Calibre Front Hybrids 64.5" High Calibre Front Hybrid Units

description	W	h	lock	pattern no.	PI	P2	P3
64.5" high hybrid unit with 25.5" storage doors and 3-12" drawers with hanging rails	30"	64.5"		C2H6430ESCCC	\$1,376.	\$1,514.	\$1,589.
	30"	64.5"	Y	C2H6430CSCCC	1,419.	1,559.	1,637.
	36"	64.5"		C2H6436ESCCC	1,568.	1,724.	1,811.
	36"	64.5"	Y	C2H6436CSCCC	1.609.	1.770.	1.858.



64.5" high hybrid unit with 37.5" storage doors and 2-12" drawers with hanging rails



30"	64.5"		C2H6430EUCC	1,242.	1,366.	1,436.
30"	64.5"	Y	C2H6430CUCC	1,282.	1,411.	1,482.
36"	64.5"		C2H6436EUCC	1,411.	1,553.	1,631.
36"	64.5"	Y	C2H6436CUCC	1,452.	1,600.	1,678.

#### 64.5" High Calibre Front Hybrid

**Order Code** 

Unit	
Example:	C2H6430CSCCC-115
С	Calibre Front
2	Generation Code
Н	Hybrid
64	64" High
30	30" Wide
С	Knoll Lock
S	25.5" Storage doors
С	12" Drawer with
	Hanging Rails
С	12" Drawer with
	Hanging Rails
С	12" Drawer with
	Hanging Rails
115	Medium Grey (P1 paint
	pricing)

#### Specification Information

P1= painted finishes

P2= painted finishes

P3= painted finishes

Customer's own non-metallic paint finishes available at P1 pricing. This excludes metallic paints and white paints. (see color policy page 14).

Calibre Hybrids are shipped with two locks that are random keyed. For like locks please consult the Knoll Keyed Alike policy.

#### **Application Notes**

Multiple freestanding files or cabinets (not attached to walls or worksurfaces) should be ganged for security. Single freestanding files (two and three-high) should be weighted with a counterweight (see Accessories page 64).

Rails are provided for filing side-to-side and front-to-back and are adjustable for letter, A4, foolscap, JIS, legal, or EDP paper sizes

Per Drawer weight capacity 150 pounds

See KnollKey lock program on page 175 for keying information.

#### **Critical Dimensions**

Actual Outside Case Height 6411/32" Actual Inside Case Height 611/2"

#### Note:

Drawer configurations read from top to bottom of the case. Interiors noted with rails consist of front to back and side to side hanging rails. Refer to front planning pages for additional information.

Label holders are not inleuded with files. Please see Accessories page 64

Calibre files without locks include a black Knoll-logo insert in the same position. Insert may be removed to retrofit a lock later.

Calibre files are 18" deep.

# Calibre Front Wardrobes 55.5" High Calibre Front Wardrobe Units

description	W	h	lock	pattern no.	P1	P2	P3
55.5" high wardobe with coat rod and shelf	30"	55.5"		C2W5530E	\$724.	\$797.	\$836.
	30"	55.5"	Y	C2W5530C	775.	853.	896.
	36"	55.5"		C2W5536E	791.	870.	914.
	36"	55.5"	Y	C2W5536C	838.	922.	968.

55.5" high vertically divided wardrobe with coat rod and 2 adjustable shelves



30"	55.5"		C2DW5530E	1,250.	1,375.	1,444.
30"	55.5"	Y	C2DW5530C	1,292.	1,421.	1,492.
36"	55.5"		C2DW5536E	1,484.	1,632.	1,714.
36"	55.5"	Y	C2DW5536C	1,523.	1,675.	1,759.

#### **Order Code**

#### 55.5" High Calibre Front Wardrobe Unit

Example:	C2W5530C-115
С	Calibre Front
2	Generation Code
W	Wardrobe
55	55.5" High
30	30" Wide
С	Knoll Lock
115	Medium Grey (P1 paint
	pricing)

#### **Specification Information**

P1= painted finishes

P2= painted finishes

P3= painted finishes

Customer's own non-metallic paint finishes available at P1 pricing. This excludes metallic paints and white paints. (see color policy page 14).

#### **Application Notes**

Multiple freestanding files or cabinets (not attached to walls or worksurfaces) should be ganged for security. Single freestanding files (two and three-high) should be weighted with a counterweight (see Accessories page 64).

Rails are provided for filing side-to-side and front-to-back and are adjustable for letter, A4, foolscap, JIS, legal, or EDP paper sizes.

Per Drawer weight capacity 150 pounds.

See KnollKey lock program on page 175 for keying information.

#### **Critical Dimensions**

Actual Outside Case Height 55 11/32" Actual Inside Case Height 52 1/2"

#### Note:

Drawer configurations read from top to bottom of the case. Interiors noted with rails consist of front to back and side to side hanging rails. Refer to front planning pages for additional information.

Label holders are not inleuded with files. Please see Accessories page 64

Calibre files without locks include a black Knoll-logo insert in the same position. Insert may be removed to retrofit a lock later.

Calibre files are 18" deep.

black Knoll-logo insert in the same

position. Insert may be removed to

retrofit a lock later. Calibre files are 18" deep.

#### Calibre Front Wardrobes 63" High Calibre Front Wardrobe Units

description	W	h	lock	pattern no.	P1	P2	Р3
Wardrobe with coat rod and shelf	30"	63"		C2W6330E	\$733.	\$807.	\$848.
	30"	63"	Y	C2W6330C	784.	862.	905.
	36"	63"		C2W6336E	793.	874.	917.
	36"	63"	Y	C2W6336C	840.	925.	972.
Vertically divided wardrobe, coat rod, 3	30"	63"		C2DW6330E	1,280.	1,405.	1,473.
adjustable shelves	30"	63"	Y	C2DW6330C	1,322.	1,449.	1,521.
	36"	63"		C2DW6336E	1,513.	1,661.	1,743.
	36"	63"	Y	C2DW6336C	1,553.	1,705.	1,789.



pricing)

#### **Order Code Specification Information Application Notes Critical Dimensions** 63" High Calibre Front Wardrobe P1= painted finishes Multiple freestanding files or Actual Outside Case Height 6227/32" cabinets (not attached to walls or Actual Inside Case Height 60" Unit P2= painted finishes worksurfaces) should be ganged for C2W3M4CD-115 Example: Note: security. Single freestanding files P3= painted finishes С Calibre Front Drawer configurations read from top (two and three-high) should be to bottom of the case. Interiors noted 2 Generation Code weighted with a counterweight (see Customer's own non-metallic paint with rails consist of front to back Accessories page 64). W finishes available at P1 pricing. Wardrobe and side to side hanging rails. Refer This excludes metallic paints and 3 Standard Base Rails are provided for filing to front planning pages for white paints. (see color policy page side-to-side and front-to-back and additional information. M Wardrobe Doors are adjustable for letter, A4, 4 30" Wide Label holders are not inleuded with foolscap, JIS, legal, or EDP paper For Equity base height option c files. Please see Accessories page Knoll Lock replace the "C" prefix with an "E" example E2W3M4CD-115. Add a D Coat Rod Shelf Per Drawer weight capacity 150 \$25 upcharge for Equity base height Calibre files without locks include a 115 Medium Grey (P1 paint pounds. option. Actual case height with

Equity base is 63 13/32".

See KnollKey lock program on page

175 for keying information.

## Calibre Front Wardrobes 64.5" High Calibre Front Wardrobe Units

description	W	h	lock	pattern no.	P1	P2	Р3
Wardrobe with coat rod and shelf	30"	64.5"		C2W6430E	\$733.	\$807.	\$848.
	30"	64.5"	Y	C2W6430C	784.	862.	905.
	36"	64.5"		C2W6436E	793.	874.	917.
	36"	64.5"	Y	C2W6436C	840.	925.	972.

Vertically Divided Wardrobe, coat rod, 3 adjustable shelves



30"	64.5''		C2DW6430E	1,280.	1,405.	1,473.
30"	64.5''	Y	C2DW6430C	1,322.	1,449.	1,521.
36"	64.5"		C2DW6436E	1,513.	1,661.	1,743.
36"	64.5"	Y	C2DW6436C	1.553.	1.705.	1.789.

# 64.5" High Calibre Front Wardrobe Unit Example: C2W3M5CD-115

**Order Code** 

Unit	
Example:	C2W3M5CD-115
С	Calibre Front
2	Generation Code
W	Wardrobe
3	Standard Base
M	Wardrobe Doors
5	30" Wide
С	Knoll Lock
D	Coat Rod Shelf
115	Medium Grey (P1 paint
	pricing)

#### **Specification Information**

P1= painted finishes

P2= painted finishes

P3= painted finishes

Customer's own non-metallic paint finishes available at P1 pricing. This excludes metallic paints and white paints. (see color policy page 14).

#### **Application Notes**

Multiple freestanding files or cabinets (not attached to walls or worksurfaces) should be ganged for security. Single freestanding files (two and three-high) should be weighted with a counterweight (see Accessories page 64).

Rails are provided for filing side-to-side and front-to-back and are adjustable for letter, A4, foolscap, JIS, legal, or EDP paper sizes

Per Drawer weight capacity 150 pounds.

See KnollKey lock program on page 175 for keying information.

#### **Critical Dimensions**

Actual Outside Case Height  $64^{11}\!/_{32}"$  Actual Inside Case Height  $61^{1}\!/_{2}"$ 

#### Note:

Drawer configurations read from top to bottom of the case. Interiors noted with rails consist of front to back and side to side hanging rails. Refer to front planning pages for additional information.

Label holders are not inleuded with files. Please see Accessories page 64.

Calibre files without locks include a black Knoll-logo insert in the same position. Insert may be removed to retrofit a lock later.

Calibre files are 18" deep.

# Calibre Front Cabinets 27" High Calibre Front Cabinets

description	W	h	lock	pattern no.	P1	P2	P3
27" high cabinet with, 1 adjustable shelf, no	30"	27"		C2C2730	\$576.	\$635.	\$667.
doors	36"	27"		C2C2736	596.	655.	688.



 $27^{\prime\prime}$  high cabinet with, 1 adjustable shelf, with doors





**Order Code** 

#### 27" High Calibre Front Cabinets P1= painted finishes Multiple freestanding files or cabinets (not attached to walls or Example: **C2C2730C-115** P2= painted finishes worksurfaces) should be ganged for C Calibre security. Single freestanding files (two and three-high) should be P3= painted finishes 2 Generation Customer's own non-metallic paint weighted with a counterweight (see С Cabinet finishes available at P1 pricing. Accessories page 64). 27 27" High Case This excludes metallic paints and For Equity base height option, 30 30" Wide Case white paints. (see color policy page replace the "C" prefix with an "E". С Locking with Doors Add a \$25 upcharge for the Equity 115 Medium Grey (P1 paint base height option. Actual base case height with the Equity base is $27^{13}/32''$ pricing)

**Specification Information** 

# Multiple freestanding files or cabinets (not attached to walls or worksurfaces) should be ganged for security. Single freestanding files (two and three-high) should be weighted with a counterweight (see Accessories page 64). For Equity base height option, replace the "C" prefix with an "E". Add a \$25 upcharge for the Equity base height option. Actual base case height with the Equity base is \$27^{13}/32'' Shelves adjustable on $2^{1}/2''$ increments. Cabinet shelves are black. To match shelves to case color, add "P" suffix to pattern number and \$50 to list price. One shelf area of each unit is intended for storage of item 10" or less in height. Height of unit matches that of corresponding file unit.

See KnollKey lock program on page 175 for keying information.

# Calibre Front Cabinets 34.5" High Calibre Front Cabinets

description	W	h	lock	pattern no.	P1	P2	P3
34.5" high cabinet with, 1 adjustable shelf, no	30"	34.5"		C2C3430	\$589.	\$648.	\$681.
doors	36"	34.5"		C2C3436	600.	659.	692.



34.5'' high cabinet with, 1 adjustable shelf, with



30"	34.5"		C2C3430E	704.	774.	813.
30"	34.5''	Y	C2C3430C	753.	829.	870.
36"	34.5''		C2C3436E	710.	782.	820.
36"	34.5"	Y	C2C3436C	764.	840.	882.

34.5" High	Calibre Front Cabinets
Example:	C2C3430C-115
С	Calibre
2	Generation
С	Cabinet
34	34.5" High Case
30	30" Wide Case
С	Locking with Doors
115	Medium Grey (P1 paint
	pricing)

#### Specification Information

P1= painted finishes

P2= painted finishes

P3= painted finishes

Customer's own non-metallic paint finishes available at P1 pricing. This excludes metallic paints and white paints. (see color policy page 14)

#### **Application Notes**

Multiple freestanding files or cabinets (not attached to walls or worksurfaces) should be ganged for security. Single freestanding files (two and three-high) should be weighted with a counterweight (see Accessories page 64).

Shelves adjustable on 21/2" increments.

Cabinet shelves are black. To match shelves to case color, add "P" suffix to pattern number and \$50 to list price.

One shelf area of each unit is intended for storage of item 10" or less in height. Height of unit matches that of corresponding file unit.

See KnollKey lock program on page 175 for keying information.

#### **Critical Dimensions**

Actual Outside Case Height  $34^{11}/32''$  Actual Inside Case Height  $31^{1}/2''$ 

Calibre cabinets are 18" deep.

# Calibre Front Cabinets 39" High Calibre Front Cabinets

description	W	h	lock	pattern no.	P1	P2	P3
39" high cabinet with, 2 adjustable shelves, no	30"	39"		C2C3930	\$628.	\$691.	\$725.
doors	36"	39"		C2C3936	644.	710.	746.



39" high cabinet with, 2 adjustable shelves, with doors



	30"	39"		C2C3930E	711.	783.	822.
	30"	39"	Y	C2C3930C	760.	837.	880.
-	36"	39"		C2C3936E	728.	803.	842.
	36"	39"	Y	C2C3936C	782.	861.	904.

Order Code Specification Information	Application Notes	Critical Dimensions		
Order Code  39" High Calibre Front Cabinets  Example: C2C3930C-115  C Calibre 2 Generation C Cabinet 39 39" High Case 30 30" Wide Case C Locking wirh Doors 115 Medium Grey (P1 paint pricing)  P1= painted finishes P2= painted finishes Customer's own non-metallic paints are white paints. (see color policy p. 14).	Multiple freestanding files or cabinets (not attached to walls or worksurfaces) should be ganged for security. Single freestanding files (two and three-high) should be weighted with a counterweight (see Accessories page 64).	Critical Dimensions  Actual Outside Case Height 38 <sup>27</sup> /s2" Actual Inside Case Height 36" Calibre cabinets are 18" deep.		

See Knoll Key lock program on page  $175\ {\rm for}\ {\rm keying}\ {\rm information}.$ 

# Calibre Front Cabinets 51" High Calibre Front Cabinets

description	W	h	lock	pattern no.	P1	P2	P3
51" high cabinet with, 2 adjustable shelves, no	30"	51"		C2C5130	\$698.	\$769.	\$807.
doors	36"	51"		C2C5136	727.	801.	840.



51" high cabinet with, 2 adjustable shelves, with doors



30"	51"		C2C5130E	791.	869.	913.
30"	51"	Y	C2C5130C	838.	923.	970.
36"	51"		C2C5136E	823.	906.	951.
36"	51"	Y	C2C5136C	873.	960.	1,006.

Order Code		Specification Information	Application Notes	Critical Dimensions
Example:	51" High Calibre Front Cabinets Example: C2C5130C-115 Pl= painted finishes P2= painted finishes	P2= painted finishes	Multiple freestanding files or cabinets (not attached to walls or worksurfaces) should be ganged for security. Single freestanding files	Actual Outside Case Height 50 <sup>27</sup> /32" Actual Inside Case Height 48" Calibre cabinets are 18" deep.
51 30 C		(two and three-high) should be weighted with a counterweight (see Accessories page 64).  For Equity base height option, replace the "C" prefix with an "E". Add a \$25 upcharge for the Equity base height option. Actual base case height with the Equity base is 51 18/32"  Shelves adjustable on 2 1/2" increments.  Cabinet shelves are black. To match shelves to case color, add "P" suffix to pattern number and \$50 to list price.  One shelf area of each unit is intended for storage of item 10" or less in height. Height of unit matches that of corresponding file unit.		
			See KnollKey lock program on page 175 for keying information.	

#### **Calibre Front Cabinets** 55.5'' High Calibre Front Cabinets

description	W	h	pattern no.	P1	P2	P3
55.5" high cabinet with 2 adjustable shelves, no	30"	55.5"	C2C5530	\$733.	\$806.	\$847.
doors	36"	55.5"	C2C5536	792.	871.	915.



55.5" high cabinet with, 2 adjustable shelves with



30"	55.5"	C2C5530C	908.	999.	1,049.
30"	55.5"	C2C5530E	859.	946.	993.
36"	55.5"	C2C5536C	968.	1,065.	1,118.
36"	55.5"	C2C5536E	915.	1,006.	1,056.

Order Code		Specification Information Application N		Critical Dimensions	
55.5" High Calibre Front Cabinets           Example:         C2C5530C-115           C         Calibre           2         Generation           C         Cabinet           55         55.5" High Case           30         30" Wide Case           C         Locking with Doors		P1= painted finishes P2= painted finishes P3= painted finishes Customer's own non-metallic paint finishes available at P1 pricing. This excludes metallic paints and white paints. (see color policy page	Multiple freestanding files or cabinets (not attached to walls or worksurfaces) should be ganged for security. Single freestanding files (two and three-high) should be weighted with a counterweight (see Accessories page 64).  Shelves adjustable on 2 ½"	Actual Outside Case Height 55 11/32" Actual Inside Case Height 52 1/2" Calibre cabinets are 18" deep.	
C 115	Locking with Doors  Medium Grey (P1 paint pricing)	14).	increments.  Cabinet shelves are black. To match shelves to case color, add "P" suffix to pattern number and \$50 to list price.		
			One shelf area of each unit is intended for storage of item 10" or less in height. Height of unit matches that of corresponding file		

unit.

# Calibre Front Cabinets 63" High Calibre Front Cabinets

description	W	h	lock	pattern no.	P1	P2	P3
63" high cabinet with, 3 adjustable shelves, no	30"	63"		C2C6330	\$754.	\$831.	\$873.
doors	36"	63"		C2C6336	814.	896.	940.



63" high cabinet with, 3 adjustable shelves, with doors



	30"	63"		C2C6330E	859.	946.	994.
-	30"	63"	Y	C2C6330C	908.	999.	1,049.
_	36"	63"		C2C6336E	919.	1,010.	1,061.
_	36"	63"	Y	C2C6336C +	968.	1,065.	1,118.

Order Co	de	Specification Information	Application Notes	Critical Dimensions
63" High	Calibre Front Cabinets C2C6330C-115 Calibre Generation Cabinet 63" High Case 30" Wide Case Locking with Doors Medium Grey (P1 paint pricing)	P1= painted finishes P2= painted finishes P3= painted finishes Customer's own non-metallic paint finishes available at P1 pricing. This excludes metallic paints and white paints. (see color policy page 14).	Application Notes  Multiple freestanding files or cabinets (not attached to walls or worksurfaces) should be ganged for security. Single freestanding files (two and three-high) should be weighted with a counterweight (see Accessories page 64).  For Equity base height option, replace the "C" prefix with an "E". Add a \$25 upcharge for the Equity base height option. Actual base case height with the Equity base is 63 143 27"	Critical Dimensions  Actual Outside Case Height 62 27/32"  Actual Inside Case Height 60"  Calibre cabinets are 18" deep.
			Shelves adjustable on 2½" increments.  Cabinet shelves are black. To match shelves to case color, add "P" suffix to pattern number and \$50 to list price.  One shelf area of each unit is intended for storage of item 10" or less in height. Height of unit matches that of corresponding file unit.  See KnollKey lock program on page 175 for keying information.	

# Calibre Front Cabinets 64.5" High Calibre Front Cabinets

description	W	h	lock	pattern no.	P1	P2	Р3
64.5" high cabinet with, 3 adjustable shelves, no	30"	64.5"		C2C6430	\$790.	\$865.	\$907.
doors	36"	64.5"		C2C6436	850.	931.	976.



64.5" high cabinet with, 3 adjustable shelves, with doors



	30"	64.5"		C2C6430E	894.	980.	1,028.
	30"	64.5''	Y	C2C6430C	944.	1,033.	1,084.
	36"	64.5''		C2C6436E	953.	1,046.	1,096.
_	36"	64.5"	Y	C2C6436C	1,002.	1,100.	1,154.

Order Code	Specification Information	Application Notes	Critical Dimensions
64.5" High Calibre Front Cabinets           Example:         C2C6430C-115           C         Calibre           2         Generation           C         Cabinet           64         64" High Case           30         30" Wide Case           C         Locking with Doors           115         Medium Grey (P1 paint pricing)	P1= painted finishes P2= painted finishes P3= painted finishes Customer's own non-metallic paint finishes available at P1 pricing. This excludes metallic paints and white paints. (see color policy page 14).	Multiple freestanding files or cabinets (not attached to walls or worksurfaces) should be ganged for security. Single freestanding files (two and three-high) should be weighted with a counterweight (see Accessories page 64).  Shelves adjustable on 2½" increments.  Cabinet shelves are black. To match shelves to case color, add "P" suffix to pattern number and \$50 to list price.  One shelf area of each unit is intended for storage of item 10" or less in height. Height of unit matches that of corresponding file unit.	Actual Outside Case Height 64 11/32" Actual Inside Case Height 61 1/2" Calibre cabinets are 18" deep.

See Knoll Key lock program on page  $175\ {\rm for}\ {\rm keying}\ {\rm information}.$ 

# Lateral File Worksurface Tops Calibre Front Lateral File Worksurface Tops Equity / Dividends Style

d	w	h	pattern no.	list price	woodgrain edge	metal edge
18"	30"	1 1/4"	CE3018	\$131.	\$145.	\$157.
18"	36"	1 1/4"	CE3618	148.	162.	177.
18"	42"	1 1/4"	CE4218	158.	174.	189.
18"	60"	1 1/4"	CE6018	204.	225.	244.
18"	72"	1 1/4"	CE7218	233.	256.	280.
18"	84"	1 1/4"	CE8418	260.	286.	312.
18"	90"	1 1/4"	CE9018	267.	294.	320.
18"	108"	1 1/4"	CE10818	336.	370.	403.
36"	30"	1 1/4"	CE3036	154.	169.	185.
36"	36"	1 1/4"	CE3636	182.	200.	218.
36"	42"	1 1/4"	CE4236	194.	213.	233.
36"	60"	1 1/4"	CE6036	309.	340.	370.
36"	72"	1 1/4"	CE7236	348.	384.	418.
36"	84"	1 1/4"	CE8436	388.	427.	466.
36"	90"	1 1/4"	CE9036	403.	443.	484.
36"	108"	1 1/4"	CE10836	501.	551.	601.
	18" 18" 18" 18" 18" 18" 18" 18" 36" 36" 36" 36" 36" 36" 36"	18" 30"  18" 42"  18" 42"  18" 60"  18" 72"  18" 84"  18" 90"  18" 108"  36" 36" 36"  36" 36" 42"  36" 60"  36" 72"  36" 84"  36" 90"	18"         30"         1¼"           18"         36"         1¼"           18"         42"         1¼"           18"         60"         1¼"           18"         72"         1¼"           18"         84"         1¼"           18"         90"         1¼"           18"         108"         1¼"           36"         36"         1¼"           36"         36"         1¼"           36"         42"         1¼"           36"         72"         1¼"           36"         84"         1¼"           36"         90"         1¼"	18" 30" 1'/4" CE3018  18" 36" 1'/4" CE3618  18" 42" 1'/4" CE4218  18" 60" 1'/4" CE6018  18" 72" 1'/4" CE7218  18" 84" 1'/4" CE8418  18" 90" 1'/4" CE9018  18" 108" 1'/4" CE10818  36" 36" 1'/4" CE3036  36" 36" 1'/4" CE3036  36" 36" 1'/4" CE4236  36" 60" 1'/4" CE4236  36" 72" 1'/4" CE7236  36" 84" 1'/4" CE7236  36" 84" 1'/4" CE8436  36" 90" 1'/4" CE8436	18"         30"         1½4"         CE3018         \$131.           18"         36"         1¼4"         CE3618         148.           18"         42"         1¼4"         CE4218         158.           18"         60"         1¼4"         CE6018         204.           18"         72"         1¼4"         CE7218         233.           18"         84"         1¼4"         CE8418         260.           18"         90"         1¼4"         CE9018         267.           18"         108"         1¼4"         CE10818         336.           36"         36"         1¼4"         CE3036         182.           36"         36"         1¼4"         CE4236         194.           36"         60"         1¼4"         CE6036         309.           36"         72"         1¼4"         CE7236         348.           36"         84"         1¼4"         CE8436         388.           36"         90"         1¼4"         CE9036         403.	18"       30"       1½4"       CE3018       \$131.       \$145.         18"       36"       1¼4"       CE3618       148.       162.         18"       42"       1¼4"       CE4218       158.       174.         18"       60"       1¼4"       CE6018       204.       225.         18"       72"       1¼4"       CE7218       233.       256.         18"       84"       1¼4"       CE8418       260.       286.         18"       90"       1¼4"       CE9018       267.       294.         18"       108"       1¼"       CE10818       336.       370.         36"       36"       36"       1¼"       CE3636       182.       200.         36"       42"       1¼"       CE4236       194.       213.         36"       60"       1¼"       CE6036       309.       340.         36"       72"       1¼"       CE7236       348.       384.         36"       84"       1¼"       CE8436       388.       427.         36"       90"       1¼"       CE8436       388.       427.         36"       90"       1¼"

Order Code	Specification Information Application Notes		<b>Critical Dimensions</b>		
30X18 Equity/Dividends Style File Tops (Calibre Files)  Example: CE3018 CE Equity/Dividend Edge 30 30" Wide 18 18" Deep	CE prefixed lateral file tops are designed to be attached to standard 18" deep (nominal) Calibre lateral files and cabinets. Please note that Calibre bookcases are 15" deep nominal and will not accept a Calibre lateral file laminate tops. Calibre desking surfaces are not designed to serve as lateral file worksurface tops.	Designed for use with standard 18" deep nominal Calibre lateral files and cabinets only.  Actual dimensions are listed in inches	Nominal Dimensi 30x18 30x36 36x18 36x36 42x18 42x36 60x18 60x36 72x18 72x36 84x18 84x36 90x18 108x18 108x36	Actual Dimension  30.125 x 18.375 30.125 x 36.500 36.125 x 18.375 36.125 x 36.500 42.125 x 18.375 42.125 x 36.500 60.125 x 18.375 60.125 x 18.375 60.125 x 18.375 72.125 x 18.375 72.125 x 36.500 84.125 x 18.375 84.125 x 36.500 90.125 x 18.375 90.125 x 36.500 108.125 x 18.375	

# Lateral File Worksurface Tops Calibre Front Lateral File Worksurface Tops Morrison / Calibre Style

description	d	W	h	pattern no.	list price
Morrison / Calibre Style Rectangular	18"	30"	1 1/4"	CM3018	\$131.
18"d Laminate File Tops for Calibre Front Files	18"	36"	1 1/4"	CM3618	148.
	18"	42"	1 1/4"	CM4218	158.
	18"	60"	1 1/4"	CM6018	204.
	18"	72"	1 1/4"	CM7218	233.
	18"	84"	1 1/4"	CM8418	260.
	18"	90"	1 1/4"	CM9018	267.
	18"	108"	1 1/4"	CM10818	336.

Morrison / Calibre Style Rectangular	36"	30"	1 1/4"	CM3036	154.
36"d Laminate File Tops for Calibre Front Files	36"	30"	1 1/4"	CM3636	182.
	36"	42"	1 1/4"	CM4236	194.
	36"	60"	1 1/4"	CM6036	309.
	36"	72"	1 1/4"	CM7236	348
	36"	84"	1 1/4"	CM8436	388
	36"	90"	1 1/4"	CM9036	403.
	36"	108"	1 1/4"	CM10836	501

Order Code		Specification Information	Apllication Notes	Critical Di	mensions
30X18 Morrison/Cal Tops (Calibre Files) Example: CME3018	<b>8</b> /Calibre Edge	Specification Information  CM prefixed lateral file tops are designed to be attached to standard 18" deep (nominal) Calibre lateral files and cabinets. Please note that Calibre bookcases are 15" deep nominal and will not accept a Calibre lateral file laminate tops.  Calibre desking surfaces are not designed to serve as lateral file worksurface tops.	Apllication Notes  Designed for use with standard 18" deep nominal Calibre lateral files and cabinets only.  Actual dimensions are listed in inches	Nominal Dimension 30X18 30X36 36X18 36X36 42X18 42X36 60X18 60X36 72X18 72X36 84X18 84X36 90X18	Actual Dimension
				90X36 108X18 108X36	90.125 X 36.500 108.125 X 18.375 108.125 X 36.500

# Lateral File Worksurface Tops Calibre Front Lateral File Worksurface Tops AutoStrada Style

description	d	W	h	pattern no.	list price
Autostrada Style Rectangular	18"	30"	1 1/4"	CA3018	\$188.
18"d Laminate File Tops for Calibre Front Files	18"	36"	1 1/4"	CA3618	209.
	18"	42"	1 1/4"	CA4218	222.
	18"	60"	1 1/4"	CA6018	399.
	18"	72"	1 1/4"	CA7218	477.
	18"	84"	1 1/4"	CA8418	520.
	18"	90"	1 1/4"	CA9018	509.
	18"	108"	1 1/4"	CA10818	656.
Autostrada Style Rectangular	36"	30"	1 1/4"	CA3036	342.
36"d Laminate File Tops for Calibre Front Files	36"	36"	1 1/4"	CA3636	377.
	36"	42"	1 1/4"	CA4236	406.
	36"	60"	1 1/4"	CA6036	560.
	36"	72"	1 1/4"	CA7236	620.
	36"	84"	1 1/4"	CA8436	668.
	36"	90"	1 1/4"	CA9036	677.
	36"	108"	1 1/4"	CA10836	862.
	<u> </u>		·		

Order Code	Specification Information	formation Application Notes		Critical Dimensions		
30X18 AutoStrada Style File Tops (Calibre Files)  Example: CA3018  CA AutoStrada Edge 30 30" Wide 18 18" Deep	CA prefixed lateral file tops are designed to be attached to standard 18" deep (nominal) Calibre lateral files and cabinets. Please note that Calibre bookcases are 15" deep nominal and will not accept a Calibre lateral file laminate tops.  Calibre desking surfaces are not designed to serve as lateral file worksurface tops.	Designed for use with standard 18" deep nominal Calibre lateral files and cabinets only.  Actual dimensions are listed in inches	Nominal Dimensi 30x18 30x36 36x18 36x36 42x18 42x36 60x18 72x18 72x36 84x18 84x36 90x18 90x36 108x18 108x36	Actual Dimension  30.125 x 18.375 30.125 x 36.500 36.125 x 18.375 36.125 x 36.500 42.125 x 18.375 42.125 x 36.500 60.125 x 18.375 60.125 x 36.500 72.125 x 18.375 72.125 x 36.500 84.125 x 18.375 84.125 x 36.500 90.125 x 18.375 90.125 x 36.500 108.125 x 18.375		

# Lateral File Worksurface Tops S2 and Morrison Front Calibre Lateral File Worksurface Tops $Equity \ / Dividends \ Style$

description	d	W	h	pattern no.	list price	woodgrain edge	edge
Equity / Dividends Style Rectangular	18"	30"	1 1/4"	SD3018	\$131.	\$145.	\$157.
18"d Laminate File Tops for Morrison / S2 Front	18"	36"	1 1/4"	SD3618	148.	162.	177.
Calibre Files	18"	42"	1 1/4"	SD4218	158.	174.	189.
	18"	60"	1 1/4"	SD6018	204.	225.	244.
	18"	72"	1 1/4"	SD7218	233.	256.	280.
<u> </u>	18"	72"	1 1/4"	SD8418	260.	286.	312.
	18"	90"	1 1/4"	SD9018	267.	294.	320.
	18"	108"	1 1/4"	SD10818	336.	370.	403.

Equity / Dividends Style Rectangular 36"d Laminate File Tops for Morrison / S2 Front Calibre Files



36"	30"	1 1/4"	SD3036	154.	169.	185.
36"	36"	1 1/4"	SD3636	182.	200.	218.
36"	42"	1 1/4"	SD4236	194.	213.	233.
36"	60"	1 1/4"	SD6036	309.	340.	370.
36"	72"	1 1/4"	SD7236	348.	384.	418.
36"	84"	1 1/4"	SD8436	388.	427.	466.
36"	90"	1 1/4"	SD9036	403.	443.	484.
36"	108"	1 1/4"	SD10836	501.	551.	601.

Order Co	de	Specification Information	Application Notes	Critical D	imensions
30X18 Eq	uity/Dividends Style File and Morrison Front Files)	Specification Information  SD prefixed lateral file tops are designed to be attached to 18 ½" deep (nominal) Calibre lateral files and cabinets with Morrison or S2 overlay fronts. Please note that Calibre bookcases are 15" deep nominal and will not accept a Calibre lateral file laminate tops.  Calibre desking surfaces are not designed to serve as lateral file worksurface tops.	Designed for use with 187/8" deep nominal Calibre lateral files and cabinets with Morrison and S2 overlay fronts.  Actual dimensions are listed in inches	Nominal Dimensi 30x18 30x36 36x18 36x36 42x18 42x36 60x18 60x36 72x18 72x36 84x18 84x36 90x18 90x36	Actual Dimension
				108x18 108x36	108.00 x 18.875 108.00 x 37.750

# Lateral File Worksurface Tops S2 and Morrison Front Calibre Lateral File Worksurface Tops Morrison / Calibre Style

description	d	W	h	pattern no.	list price
Morrison / Calibre Style Rectangular	18"	30"	1 1/4"	SC3018	\$131.
18"d Laminate File Tops for Morrison / S2 Front Calibre Files	18"	36"	1 1/4"	SC3618	148.
	18"	42"	1 1/4"	SC4218	158.
	18"	60"	1 1/4"	SC6018	204.
	18"	72"	1 1/4"	SC7218	233.
	18"	84"	1 1/4"	SC8418	260.
	18"	90"	1 1/4"	SC9018	267.
	18"	108"	1 1/4"	SC10818	336.
Morrison / Calibre Style Rectangular	36"	30"	1 1/4"	SC3036	154.
36"d Laminate File Tops for Morrison / S2 Front	36"	36"	1 1/4"	SC3636	182.
Calibre Files	36"	42"	1 1/4"	SC4236	194.

		~ ~	- , .		
36"d Laminate File Tops for Morrison / S2 Front	36"	36"	1 1/4"	SC3636	182.
Calibre Files	36"	42"	1 1/4"	SC4236	194.
	36"	60"	1 1/4"	SC6036	309.
	36"	72"	1 1/4"	SC7236	348.
1   1	36"	84"	1 1/4"	SC8436	388.
	36"	90"	1 1/4"	SC9036	403.
	36"	108"	1 1/4"	SC10836	501.

Order Code	Specification Information	Application Notes	Critical Di	imensions
30X18 Morrison/Calibre Style File Tops (S2 and Morrison Front Files)  Example: SC3018 SC Morrison/Calibre Edge 30 30" Wide 18 18 <sup>7</sup> / <sub>8</sub> " Deep	SC prefixed lateral file tops are designed to be attached to 18 ½" deep (nominal) Calibre lateral files and cabinets with Morrison or S2 overlay fronts. Please note that Calibre bookcases are 15" deep nominal and will not accept a Calibre lateral file laminate tops. Calibre desking surfaces are not designed to serve as lateral file worksurface tops.	Designed for use with 18 7/8" deep nominal Calibre lateral files and cabinets with Morrison and S2 overlay fronts.  Actual dimensions are listed in inches	Nominal Dimensi 30x18 30x36 36x18 36x36 42x18 42x36 60x18 60x36 72x18 72x36 84x18 84x36 90x18 90x36 108x18 108x36	Actual Dimension  30.00 x 18.875 30.00 x 37.750 36.00 x 18.875 36.00 x 37.750 42.00 x 18.875 42.00 x 37.750 60.00 x 18.875 60.00 x 37.750 72.00 x 18.875 72.00 x 37.750 84.00 x 18.875 90.00 x 37.750 90.00 x 18.875 108.00 x 18.875

# Lateral File Worksurface Tops S2 and Morrison Front Calibre Lateral File Worksurface Tops AutoStrada Style

	d	W	h	pattern no.	list price
Autostrada Style Rectangular	18"	30"	1 1/4"	SA3018	\$188.
18"d Laminate File Tops for Morrison / S2 Front	18"	36"	1 1/4"	SA3618	209.
Calibre	18"	42"	1 1/4"	SA4218	222.
Files	18"	60"	1 1/4"	SA6018	399.
	18"	72"	1 1/4"	SA7218	477.
_	18"	84"	1 1/4"	SA8418	520.
_	18"	90"	1 1/4"	SA9018	509.
	18"	108"	1 1/4"	SA10818	656.
Autotoolo Stola Pastonaulas	26"	20"	11/."	CA2026	249
Autostrada Style Rectangular 36"d Laminate File Tops for Morrison / S2 Front	36" 36"	30" 36"	1 1/4"	SA3036 SA3636	342. 377
Autostrada Style Rectangular 36″d Laminate File Tops for Morrison / S2 Front Calibre	36"	36"	1 1/4"	SA3636	377.
36"d Laminate File Tops for Morrison / S2 Front	36" 36"	36" 42"	1 1/4" 1 1/4"	SA3636 SA4236	377. 406.
36"d Laminate File Tops for Morrison / S2 Front Calibre	36" 36" 36"	36" 42" 60"	1 1/4" 1 1/4" 1 1/4"	SA3636 SA4236 SA6036	377. 406. 560.
36"d Laminate File Tops for Morrison / S2 Front Calibre	36" 36" 36" 36"	36" 42" 60" 72"	1 1/4" 1 1/4" 1 1/4" 1 1/4"	SA3636 SA4236 SA6036 SA7236	377. 406. 560. 620.
36"d Laminate File Tops for Morrison / S2 Front Calibre	36" 36" 36"	36" 42" 60"	1 1/4" 1 1/4" 1 1/4"	SA3636 SA4236 SA6036	377. 406. 560.

Order Code	Specification Information	Application Notes	Critical Di	mensions
30X18 AutoStrada Style File Tops (S2 and Morrison Front Files)  Example: SA3018  SA AutoStrada Edge 30 30" Wide 18 18 7/8" Deep	SA prefixed lateral file tops are designed to be attached to 18½" deep (nominal) Calibre lateral files and cabinets with Morrison or S2 overlay fronts. Please note that Calibre bookcases are 15″ deep nominal and will not accept a Calibre lateral file laminate tops. Calibre desking surfaces are not designed to serve as lateral file worksurface tops.	Designed for use with 18 7/8" deep nominal Calibre lateral files and cabinets with Morrison and S2 overlay fronts.  Actual dimensions are listed in inches	Nominal Dimensi 30x18 30x36 36x18 36x36 42x18 42x36 60x18 60x36 72x18 72x36 84x18 84x36 90x18 90x36 108x18 108x36	Actual Dimension  30.00 x 18.875 30.00 x 37.750 36.00 x 18.875 36.00 x 37.750 42.00 x 18.875 42.00 x 37.750 60.00 x 18.875 60.00 x 18.875 72.00 x 18.875 72.00 x 37.750 84.00 x 18.875 72.00 x 37.750 84.00 x 18.875 90.00 x 37.750 18.875 90.00 x 37.750 108.00 x 18.875

description	W	d	pattern no.	P1	P2	Р3
13.5" Add-on (Non-locking) Actual Height 14 1/8"	30"	18"	C2S1330E	\$397.	\$436.	\$457.
	36"	18"	C2S1336E	403.	443.	465.
	42"	18"	C2S1342E	410.	451.	474.



shown with lock option

15" Add-on (Non-locking) Actual Height 163/8"	30"	18"	C2S1530E	431.	474.	497.
	36"	18"	C2S1536E	436.	480.	504.
	42"	18"	C2S1542E	445.	489.	513.



shown with lock option

27" Add-on (Non-locking) Actual Height 283/8"	30"	18"	C2S2730E	532.	585.	614.
	36"	18"	C2S2736E	565.	622.	653.
	40//	10"	00007405	501	(50	(00



shown with lock option

#### **Order Code**

#### 13.5" Add-on Unit Example: **C2S1330E-115** С Calibre 2 Generation S Add-on unit 13 13" High 30 30" Wide E Knoll Lock 115 Medium Grey (P1 paint pricing)

#### **Specification Information**

P1= painted finishes

P2= painted finishes

P3= painted finishes

Customer's own non-metallic paint finishes available at P1 pricing. This excludes metallic paints and white paints. (see color policy page 14).

Add-on module shelves are black. To match shelves to case color, add "P" suffix to the pattern number and \$50 to list price.

#### **Application Notes**

Units may be specified with locks only as a "Built to Spec" option. To add a lock substitute the suffix "E" with a "C" and add \$36 to the list.

Units cannot be stacked in multiples.

Units come with double cupboard doors and one shelf for 27'' and 30'' units. Add-on units are 18'' deep.

Add-on units cannot be used in conjunction with Morrison or Calibre Lateral Files with S2 Fronts.

Actual heights of add-on's,  $14^7/8''$ ,  $16^3/8''$ ,  $28^3/8''$  and  $31^3/8''$ .

description	W	d	pattern no.	P1	P2	P3
30" Add-on (Non-locking) Actual Height 313/8"	30"	18"	C2S3030E	\$565.	\$622.	\$653.
	36"	18"	C2S3036E	599.	658.	692.
	42"	18"	C2S3042E	625.	687.	722.



shown with lock option

Order Code				
13.5" Add-on Unit				
Example:	C2S1330E-115			
С	Calibre			
2	Generation			
S	Add-on unit			
13	13" High			
30	30" Wide			
E	Knoll Lock			
115	Medium Grey (P1 paint			
	pricing)			

#### **Specification Information**

P1= painted finishes

P2= painted finishes

P3= painted finishes

Customer's own non-metallic paint finishes available at P1 pricing. This excludes metallic paints and white paints. (see color policy page 14).

Add-on module shelves are black. To match shelves to case color, add "P" suffix to the pattern number and \$50 to list price.

#### **Application Notes**

Units may be specified with locks only as a "Built to Spec" option. To add a lock substitute the suffix "E" with a "C" and add \$36 to the list.

Units cannot be stacked in multiples.

Units come with double cupboard doors and one shelf for 27" and 30" units. Add-on units are 18" deep.

Add-on units cannot be used in conjunction with Morrison or Calibre Lateral Files with S2 Fronts.

Actual heights of add-on's,  $14^7 / \epsilon''$ ,  $16^9 / \epsilon''$ ,  $28^3 / \epsilon''$  and  $31^9 / \epsilon''$ .

## Calibre bookcases Calibre Bookcases

description	W	h	pattern no.	P1	P2	P3
39" high bookcase	30"	39"	C2B3930	\$628.	\$691.	\$725.
	36"	39"	C2B3936	644.	710.	746.



51" high bookcase	30"	51"	C2B5130	698.	768.	806.
	36"	51"	C2B5136	727.	801.	840.



63" high bookcase	30"	63"	C2B6330	754.	831.	873.
	36"	63"	C2B6336	814.	896.	940.



Example:	C2B3930-115
C	Calibre

**Order Code** 

C	Calibre
2	Generation
В	Bookcase
39	39" High Case
30	30" Wide Case
115	Medium Grey (P1 paint
	pricing)

#### **Specification Information**

P1= painted finishes

P2= painted finishes

P3= painted finishes

Customer's own non-metallic paint finishes available at P1 pricing. This excludes metallic paints and white paints. (see color policy page 14).

#### **Application Notes**

For Equity base height option, replace the "C" prefix with an "E". Add a \$25 upcharge for the Equity base height option.

Shelves are painted the case color and are adjustable on 1'' increments. On all units, one shelf area is intended for storage of items 10'' or less in height.

Three high bookcases provide two rows of binder storage and one smaller opening.

#### Calibre bookcases are 15" deep.

Four high bookcases provide three rows of binder storage and one smaller opening.

Five high bookcases provide four rows of binder storage and one smaller opening.

#### Planning Built-to-Spec Calibre Lateral Files

#### Planning Built-to-Spec Files

Calibre built-to-spec files allow thousands of drawer, shelf and door configurations using a variety of 1.5", 3", 6", 7.5", 10.5", 12", 13.5" and 15" high components.

When compiling a product number for built-to-spec files, specify individual components from the top of the case to the bottom. A letter designation has been assigned to each component.

Use the sample worksheet at right or the worksheet from the price list.

The total height of components must equal the interior height of the file case. Example: A 51" high case must contain components that equal 48" exactly.

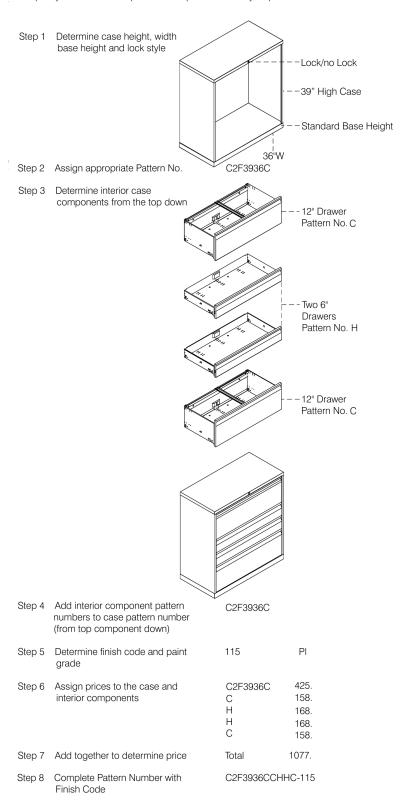
When specing files:

- No more than four 3" drawers can be used in a single case
- Posting shelves must be specified at a height of between 27" to 39"
- The largest drawers are best positioned near the base of the file
- Hybrid doors can only be specifics at the top of the case

All drawers and shelves have a 150 lb. load limit.

#### **Built-to-Spec Worksheet**

To specify Calibre built-to-spec files complete these easy steps:



Date		
Customer Name		
Project Name		
Dealer		
Customer's Purchase Order No.		

- 1. For ease of use, make a photocopy of this worksheet.
- 2. Make a small sketch of the file product you have in mind in the sketch area provided.
- 3. Find the appropriate case description from the following pages. (Your selection will be based on height, width, base, and lock option.)
  On your worksheet, record the case description, the four-digit code number, and the price.
- 4. Next, write in the components you'll use to fill your case. The component listing follows the case listing. Start at the top of your case and list each component, its code number, and price. (Be sure your total component height does not exceed the height of the file.)
- 5. Now transfer and total your figures to fill in the bottom row.
  - Build your pattern number from the column of code numbers, keeping code numbers in consecutive order.
  - Add the prices of the case and components for your total price.
  - To help in your planning and ordering, enter the finish code (from the Calibre Finish card) and the total number of units you'll need.
- 6. Follow steps 3-6 for each custom file you wish to order.

(sketch here)	Description		Order No.	Price
	Case 51"h x 42"w		C2F5142C	
	Components			
	12" rollout shelf	=	Z	
6"< 12"	Two 6" rollout dw	rs.	Н	
	9" rollout drawer	-	F	
	15" rollout drawe	15" rollout drawer		
15"				
	Pattern No.	Total Price	Finish Code	No. of Units
	C2F5142CZHHFA			
(sketch here)	Description	Order No.	Price	
	Case			
	Components			
	Pattern No.	Total Price	Finish Code	No. of Units

## Calibre Front Lateral Files- Built-to-Spec Calibre Built-to-Spec Interior Components

description	width	pattern no.	P1	P2	Р3
15" Rollout drawer with rails	30"	Α	\$269.	\$296.	\$312.
	36"	Α	296.	325.	343.
	42"	Α	308.	339.	356.
13.5" Rollout drawer with rails	30"	В	252.	276.	292.
	36"	В	280.	311.	325.
	42"	В	305.	335.	353.
12" Rollout drawer with rails	30"	С	157.	173.	182.
	36"	С	179.	197.	206.
	42"	С	187.	207.	217.
10.5" Rollout drawer with rails	30"	D	157.	173.	182.
	36"	D	179.	197.	206.
	42"	D	187.	207.	217.
9" Rollout drawer	30"	F	205.	225.	236.
	36"	F	224.	246.	259.
	42"	F	234.	258.	270.
7.5" Rollout drawer	30"	G	205.	225.	236.
	36"	G	224.	246.	259.
	42"	G	234.	258.	270.
6" Rollout drawer	30"	Н	171.	187.	197.
	36"	Н	189.	209.	219.
	42"	Н	209.	231.	242.

#### Special Planning Notes for "Built to Spec" Files

1). Posting shelves nor tie-bars are not permitted directly below cupboard doors 2). Tie-bars and posting shelves are not permitted within the upmost top location or the bottom location of a lateral file case 3). Calibre files are painted with a monochromatic color scheme. If seeking case and drawer fronts to be a different color on the same case, this is considered a special 4). Receding doors with fixed and pullout shelves are not permitted directly below cupboard doors 5). Cases are limited to either one tie-bar or one posting shelf per case 6). Individual locking drawers are not available as a "Built to Spec" option 7). Only 63" and 64.5" "Built to Spec" Hybrid are permitted

#### Specification Information

P1= painted finishes

P2= painted finishes

P3= painted finishes

Customer's own non-metallic paint finishes available at P1 pricing. This excludes metallic paints and white paints. (see color policy page 14).

#### **Application Notes**

All 10.5", 12", 13.5" and 15" drawers accommodate side-to-side filing and front-to-back filing.

File bars can be used in 10.5", 12", 13.5" and 15" drawers having side-to-side rails.

No more than four 3" drawers can be specified in any one-file case.

Posting shelves are most affective when positioned from desk-to-counter height or 27" to 39" from the floor.

Posting shelves and tie bars cannot be placed within the top 1.5" of a file. Tie bars cannot be placed directly below a posting shelf.

Interior modules must equal the overall case height less 3".

Posting shelves are not available below desk height.

Largest drawers are best positioned near the base of the file.

All drawers and shelves have a 150-pound load limit.

Fixed shelves are not adjustable.

Dividers and other accessories must be ordered separately.

Label holders are not included with files. Please see Accessories page 64.

## Calibre Front Lateral Files- Built-to-Spec Calibre Built-to-Spec Interior Components

description	width	pattern no.	P1	P2	Р3
3" Rollout drawer	30"	I	\$156.	\$172.	\$180.
	36"	I	161.	178.	186.
	42"	I	166.	183.	193.
1.5" Reference/Posting Shelf	30"	J	198.	218.	228.
C	36"	J	198.	218.	228.
	42"	J	198.	218.	228.
1.5" Filler/Tie Bar	30"	K	68.	75.	78.
	36"	K	68.	75.	78.
	42"	К	68.	75.	78.
15" Receding Door Fixed Shelf	30"	L	241.	265.	277.
C	36"	L	248.	273.	288.
	42"	L	261.	287.	300.
13.5" Receding Door Fixed Shelf	30"	M	241.	265.	277.
C	36"	М	248.	273.	288.
	42"	М	261.	287.	300.
12" Receding Door Fixed Shelf	30"	N	188.	208.	218.
C	36"	N	209.	231.	242.
	42"	N	234.	258.	273.
15" Receding Door Pullout Shelf	30"	0	307.	338.	355.
Ü	36"	0	333.	367.	385.
	42"	0	347.	382.	402.

#### Special Planning Notes for "Built to Spec" Files

1). Posting shelves nor tie-bars are not permitted directly below cupboard doors 2). Tie-bars and posting shelves are not permitted within the upmost top location or the bottom location of a lateral file case 3). Calibre files are painted with a monochromatic color scheme. If seeking case and drawer fronts to be a different color on the same case, this is considered a special 4). Receding doors with fixed and pullout shelves are not permitted directly below cupboard doors 5). Cases are limited to either one tie-bar or one posting shelf per case 6). Individual locking drawers are not available as a "Built to Spec" option 7). Only 63" and 64.5" "Built to Spec" Hybrid are permitted

#### Specification Information

P1= painted finishes

P2= painted finishes

P3= painted finishes

Customer's own non-metallic paint finishes available at P1 pricing. This excludes metallic paints and white paints. (see color policy page 14).

#### **Application Notes**

All 10.5", 12", 13.5" and 15" drawers accommodate side-to-side filing and front-to-back filing.

File bars can be used in 10.5", 12", 13.5" and 15" drawers having side-to-side rails.

No more than four 3" drawers can be specified in any one-file case.

Posting shelves are most affective when positioned from desk-to-counter height or 27" to 39" from the floor.

Posting shelves and tie bars cannot be placed within the top 1.5" of a file. Tie bars cannot be placed directly below a posting shelf.

Interior modules must equal the overall case height less 3".

Posting shelves are not available below desk height.

Largest drawers are best positioned near the base of the file.

All drawers and shelves have a 150-pound load limit.

Fixed shelves are not adjustable.

Dividers and other accessories must be ordered separately.

Label holders are not included with files. Please see Accessories page 64

## Calibre Front Lateral Files- Built-to-Spec Calibre Built-to-Spec Interior Components

description	width	pattern no.	P1	P2	Р3
13.5" Receding Door Pullout Shelf	30"	Р	\$301.	\$332.	\$348.
	36"	Р	328.	360.	379.
	42"	Р	343.	377.	396.
12" Receding Door Pullout Shelf	30"	Z	235.	259.	271.
12 Receding Boot Fundationed	36"	Z	245.	270.	285.
	42"	Z	271.	298.	314.
25.5" Hybrid unit doors with 2 shelves (one fixed,	30"	S	379.	416.	437.
one adjustable)	36"	S	450.	495.	520.
24" Hybrid unit doors with (2) shelf (one fixed	30"	R	379.	416.	437.
and one adjustable)	36"	R	450.	495.	520.
36" Hybrid unit doors with (two adjustable and	30"	Т	406.	447.	469.
one fixed)	36"	T	477.	524.	550.
37.5" Hybrid unit doors with (two adjustable and one fixed)	30"	U U	406. 477.	447. 524.	469. 550.
,		<u> </u>	711.	524.	550.

#### Special Planning Notes for "Built to Spec" Files

1). Posting shelves nor tie-bars are not permitted directly below cupboard doors 2). Tie-bars and posting shelves are not permitted within the upmost top location or the bottom location of a lateral file case 3). Calibre files are painted with a monochromatic color scheme. If seeking case and drawer fronts to be a different color on the same case, this is considered a special 4). Receding doors with fixed and pullout shelves are not permitted directly below cupboard doors 5). Cases are limited to either one tie-bar or one posting shelf per case 6). Individual locking drawers are not available as a "Built to Spec" option 7). Only 63" and 64.5" "Built to Spec" Hybrid are permitted

#### **Specification Information**

P1= painted finishes

P2= painted finishes

P3= painted finishes

Customer's own non-metallic paint finishes available at P1 pricing. This excludes metallic paints and white paints. (see color policy page 14).

#### **Application Notes**

All 10.5", 12", 13.5" and 15" drawers accommodate side-to-side filing and front-to-back filing.

File bars can be used in 10.5", 12", 13.5" and 15" drawers having side-to-side rails.

No more than four 3" drawers can be specified in any one-file case.

Posting shelves are most affective when positioned from desk-to-counter height or 27" to 39" from the floor.

Posting shelves and tie bars cannot be placed within the top 1.5" of a file. Tie bars cannot be placed directly below a posting shelf.

Interior modules must equal the overall case height less 3".

Posting shelves are not available below desk height.

Largest drawers are best positioned near the base of the file.

All drawers and shelves have a 150-pound load limit.

Fixed shelves are not adjustable.

Dividers and other accessories must be ordered separately.

Label holders are not included with files. Please see Accessories page 64.

# Calibre Front Lateral Files- Built-to-Spec Built-to-Spec Calibre Cases

description	W	h	lock	pattern no.	P1	P2	Р3
27" High Case with Lock	30"	27"	Y	C2F2730C	\$360.	\$397.	\$415.
	36"	27"	Y	C2F2736C	401.	439.	462.
	42"	27"	Y	C2F2742C	443.	487.	513.
34.5" High Case with Lock	30"	34.5"	Y	C2F3430C	435.	478.	502.
	36"	34.5"	Y	C2F3436C	473.	521.	546.
	42"	34.5"	Y	C2F3442C	531.	584.	613.
39" High Case with Lock	30"	39"	Y	C2F3930C	445.	489.	513.
S	36"	39"	Y	C2F3936C	480.	529.	556.
	42"	39"	Y	C2F3942C	543.	597.	628.
45" High Case with Lock	30"	45"	Y	C2F4530C	492.	541.	567.
8	36"	45"	Y	C2F4536C	542.	596.	626.
	42"	45"	Y	C2F4542C	578.	635.	668.
51" High Case with Lock	30"	51"	Y	C2F5130C	497.	546.	573.
	36"	51"	Y	C2F5136C	555.	610.	640.
	42"	51"	Y	C2F5142C	622.	683.	718.
54" High Case with Lock	30"	54"	Y	C2F5430C	514.	566.	594.
	36"	54"	Y	C2F5436C	565.	622.	653.
	42"	54"	Y	C2F5442C	629.	693.	727.
55.5" High Case with Lock	30"	55.5"	Y	C2F5530C	520.	571.	600.
	36"	55.5"	Y	C2F5536C	570.	628.	658.
	42"	55.5"	Y	C2F5542C	637.	700.	735.

Order	Code

Example:	C2F2730C-115
С	Calibre
2	Generation
F	File
27	Height
30	Width
С	Knoll Lock
115	Medium Grey (P1 paint
	pricing)

#### **Specification Information**

P1= painted finishes

P2= painted finishes

P3= painted finishes

Customers own non-metallic paint finishes available at P1 pricing. This excludes metallic paints and white paints. (see color policy page 14)

For Equity base height option replace the "C" prefix with an "E" example E2F2730C-115. Add a \$25 upcharge for Equity base height option. Equity base option is available in 27", 39", 51" and 63" high cases only.

For cases without locks substitute the last "C" with an "E" and deduct \$36 from the list price. Example, C2F2730E-Y2.

#### **Application Notes**

Multiple freestanding files or cabinets (not attached to walls or worksurfaces) should be ganged for security. Single freestanding files (two and three-high) should be weighted with a counterweight (see Accessories, page 64).

Locks are keyed randomly, unless otherwise specified (see Keys page 175)

Lock cores, keys, change keys are ordered separately (Refer to Calibre Accessories on page 64)

Interior modules must equal the overall case height less 3".

# Calibre Front Lateral Files- Built-to-Spec Built-to-Spec Calibre Cases

description	W	h	lock	pattern no.	P1	P2	Р3
58.5" High Case with Lock	30"	58.5"	Y	C2F5830C	\$526.	\$580.	\$608.
	36"	58.5"	Y	C2F5836C	583.	641.	673.
	42"	58.5"	Y	C2F5842C	648.	712.	748.
63" High Case with Lock	30"	63"	Y	C2F6330C	548.	603.	633.
	36"	63"	Y	C2F6336C	604.	666.	699.
	42"	63"	Y	C2F6342C	651.	717.	751.
64.5" High Case with Lock	30"	64.5"	Y	C2F6430C	555.	610.	640.
	36"	64.5"	Y	C2F6436C	611.	672.	705.
	42"	64.5"	Y	C2F6442C	671.	737.	774.

Example:	C2F2730C-115
С	Calibre
2	Generation
F	File
27	Height
30	Width
С	Knoll Lock
115	Medium Grev (P1 paint

pricing)

**Order Code** 

#### **Specification Information**

P1= painted finishes

P2= painted finishes

P3= painted finishes

Customers own non-metallic paint finishes available at P1 pricing. This excludes metallic paints and white paints. (see color policy page 14)

For Equity base height option replace the "C" prefix with an "E" example E2F2730C-115. Add a \$25 upcharge for Equity base height option. Equity base option is available in 27", 39", 51" and 63" high cases only.

For cases without locks substitute the last "C" with an "E" and deduct \$36 from the list price. Example, C2F2730E-Y2.

#### **Application Notes**

Multiple freestanding files or cabinets (not attached to walls or worksurfaces) should be ganged for security. Single freestanding files (two and three-high) should be weighted with a counterweight (see Accessories, page 64).

Locks are keyed randomly, unless otherwise specified (see Keys page 175)

Lock cores, keys, change keys are ordered separately (Refer to Calibre Accessories on page 64)

Interior modules must equal the overall case height less 3".

h	W	pattern no.	list price	P1	P2	Р3
		5ZNNL →	\$35.			
		5ZNNF →	37.			
	30"	5Z4NB + <del>)</del>	14.			
	36"	5Z6NB +	14.			
	42"	5Z8NB + <del>)</del>	14.			
		5Z4NN →	17.			
	30"	5Z4NG	95.			
	36"	5Z6NG	95.			
	42"	5Z8NG	95.			
		5ZNNE +	19.			
	h	30" 36" 42" 30" 36"	5ZNNL +)  5ZNNF +)  5ZNNF +)  30"	5ZNNL → \$35.  5ZNNF → 37.  30" 5Z4NB → 14. 36" 5Z6NB → 14. 42" 5Z8NB → 14.  5Z4NN → 17.  5Z4NN → 17.  30" 5Z4NG 95. 36" 5Z6NG 95. 42" 5Z8NG 95.	5ZNNL → \$35.  5ZNNF → 37.  30" 5Z4NB → 14.  36" 5Z6NB → 14.  42" 5Z8NB → 14.  5Z4NN → 17.  5Z4NN → 17.  5Z4NN → 5Z6NG 95.  36" 5Z6NG 95.  42" 5Z8NG 95.	5ZNNL → \$35.  5ZNNF → 37.  30" 5Z4NB → 14.  36" 5Z6NB → 14.  42" 5Z8NB → 14.  17.  5Z4NN → 17.  30" 5Z4NG 95.  36" 5Z6NG 95.  42" 5Z8NG 95.



Products indicated with a + are available on KnollNow.

#### Label Holders

Label holders are designed for standard Calibre fronts, and are not compatible with Morrison fronts. Labels are included.

Hanging Rails

Hanging rails for front-to-back and side-to-side are provided standard. Order two hanging rails and front-to-back hanging rails as needed to convert a component.

Ganging Hardware Kit Multiple freestanding files or cabinets should be ganged for security. Hardware and instructions are supplied with each file or cabinet.

Media Bar (T-Bar)

Will accommodate most retail brand tape reels and/or Wrightline  ${}^{TM}$ type EDP printout hanging devices. For use only in 15" fixed shelf components. Media Bars are painted in Black.

Counterweight Kit

Single freestanding files (two and three-high) should be weighted with a counterweight. Specify according to case width.

Lateral file top intended for use with Calibre front files only.

Adjustable Dividers Adjustable dividers are sized for use in 10.5",12", 13.5" and 15" components and cannot be used in 3'', 6'', 7.5'' or 9''components.

Order dividers with attachment back when converting a component. Divider assemblies are painted in Black. Hanging rails are painted in Black.

 $Adjustable \ Shelves$ Adjustable shelves are painted in Black standard. If Calibre standard P1, P2 or P3 paints are required add a "P" suffix to the pattern number and select the appropriate paint grade. Example 5ZAC2ASP

Note: File tops are designed for use with Calibre Lateral Files

description	h	W	pattern no.	list price	P1	P2	Р3
Drawer dividers (3) with attachment back for 6"	6"	30"	5Z4N6DP	\$28.			
drawer	6"	36"	5Z6N6DP	29.			
	6"	42"	5Z8N6DP	29.			



Set of three (3) drawer dividers	6"	5ZNN6DP	19.	



Counterweight kit for freestanding files and	30"	5Z4C2NM →	95.			
cabinets	36"	5Z6C2NM +	95.			
	42"	5Z8C2NM +	95.			
Adjustable cabinet shelves (package of 2)	15"	5ZAC2AS		46.	50.	52.
	18"	5ZCC2AS		46.	50.	52.
	30"	5Z4C2AS		71.	78.	82.
	36"	5Z6C2AS		71.	78.	82.
Adjustable bookcase shelves (package of 2)	30"	5Z4SS		38.	41.	43.
	36"	5Z6SS		41.	43.	46.
Coat rod with shelf (package of 1)	15"	5ZAC2NR	46.			
	18"	5ZCC2NR	46.			
	30"	5Z4C2NR	46.			
	36"	5Z6C2NR	46.			
Attachment back fixed shelf	30"	5Z4C2FS	14.			
	36"	5Z6C2FS	14.			
	42"	5Z8C2FS	14.			

#### **Application Notes**

Products indicated with a + are available on KnollNow.

Label Holders

Calibre accessories

Label holders are designed for standard Calibre fronts, and are not compatible with Morrison fronts. Labels are included.

Hanging Rails Hanging rails for front-to-back and side-to-side are provided standard. Order two hanging rails and front-to-back hanging rails as

needed to convert a component.

Ganging Hardware Kit Multiple freestanding files or cabinets should be ganged for security. Hardware and instructions are supplied with each file or cabinet.

Media Bar (T-Bar)

Will accommodate most retail brand tape reels and/or Wrightline TMtype EDP printout hanging devices. For use only in 15" fixed shelf components. Media Bars are painted in Black.

Counterweight Kit Single freestanding files (two and three-high) should be weighted with a counterweight. Specify according to case width.

Lateral file top intended for use with Calibre front files only.

Adjustable Dividers Adjustable dividers are sized for use in 10.5",12", 13.5" and 15" components and cannot be used in 3'', 6'', 7.5'' or 9''components.

Order dividers with attachment back when converting a component. Divider assemblies are painted in Black. Hanging rails are painted in Black.

 $Adjustable \ Shelves$ Adjustable shelves are painted in Black standard. If Calibre standard P1, P2 or P3 paints are required add a "P" suffix to the pattern number and select the appropriate paint grade. Example 5ZAC2ASP

Note: File tops are designed for use with Calibre Lateral Files

description	h	W	pattern no.	list price	P1	P2	Р3
Dividers (3) with attachment back		30"	5Z4NP →	\$30.			
		36"	5Z6NP + <del>)</del>	30.			
		42"	5Z8NP + <del>)</del>	30.			
Attachment back for pullout shelves		30"	5Z4NA	14.			
		36"	5Z6NA	14.			
		42"	5Z8NA	14.			

#### **Application Notes**

Products indicated with a + are available on KnollNow.

#### $Label\ Holders$

Label holders are designed for standard Calibre fronts, and are not compatible with Morrison fronts. Labels are included.

Hanging Rails

Hanging rails for front-to-back and side-to-side are provided standard. Order two hanging rails and front-to-back hanging rails as needed to convert a component.

Ganging Hardware Kit
Multiple freestanding files or
cabinets should be ganged for
security. Hardware and instructions
are supplied with each file or
cabinet.

Media Bar (T-Bar)

Will accommodate most retail brand tape reels and/or Wrightline ™type EDP printout hanging devices. For use only in 15″ fixed shelf components. Media Bars are painted in Black.

Counterweight Kit

Single freestanding files (two and three-high) should be weighted with a counterweight. Specify according to case width.

Lateral file top intended for use with Calibre front files only.

Adjustable Dividers
Adjustable dividers are sized for use in 10.5",12", 13.5" and 15" components and cannot be used in 3", 6", 7.5" or 9"components.

Calibre

Order dividers with attachment back when converting a component. Divider assemblies are painted in Black. Hanging rails are painted in Black.

Adjustable Shelves
Adjustable shelves are painted in
Black standard. If Calibre standard
P1, P2 or P3 paints are required add
a "P" suffix to the pattern number
and select the appropriate paint
grade. Example 5ZAC2ASP

Note: File tops are designed for use with Calibre Lateral Files

## Calibre Front Lateral Files with Individual Locking Drawers 27" High Calibre Front Individual Locking Files

description	W	h	pattern no.	P1	P2	Р3
27" high lateral file, 2-12" drawers with hanging	30"	27"	C2F2730WCC	\$729.	\$793.	\$833.
rails	30"	27"	C2F2730XCC	751.	817.	858.
	36"	27"	C2F2736WCC	808.	882.	925.
	36"	27"	C2F2736XCC	831.	905.	949.
	42"	27"	C2F2742WCC	871.	952.	1,000.
	42"	27"	C2F2742XCC	895	975.	1.024

Example:	C2F2730WCCC-115
С	Calibre
2	Generation
27	27" High
30	30" Wide
W	Individual Locking
С	12" Drawer with
	Hanging Rails
С	12" Drawer with
	Hanging Rails
115	Medium Grey (P1 paint
	pricing)

Specification information	
P1= painted finishes	

P2= painted finishes

P3= painted finishes

Customers own non-metallic paint finishes available at P1 pricing. This excludes metallic paints and white paints. (see color policy page 14)

For Equity base height option, replace the "C" prefix with an "E", example E2F2730WCC-115. Add a \$25 upcharge for Equity base height option. Actual case height with the Equity base is 27 ½z".

For individual locking with security separators replace the "W" with an "X"

#### **Application Notes**

Multiple freestanding files or cabinets (not attached to walls or worksurfaces) should be ganged for security. Single freestanding files (two and three-high) should be weighted with a counterweight (see Accessories, page 64).

Rails are provided for filing side-to-side and front-to-back and are adjustable for letter, A4, foolscap, JIS, legal, or EDP papers sizes

Per drawer weight capacity is 150 pounds.

See KnollKeylock program on page 175 for keying information.

#### **Critical Dimensions**

Actual Outside Case Height 26<sup>27</sup>/<sub>32</sub>"

Actual Inside Case Height 24"

Note

Drawer configurations read from top to bottom of case. Interiors noted with rails consist of front to back and side to side hanging rails. Refer to front planning pages for additional information.

Label holders are not included with files. Please see Accessories page 64.

Calibre files are 18" deep.

# Calibre Front Lateral Files with Individual Locking Drawers 39'' High Calibre Front Individual Locking Files

description	W	h	pattern no.	P1	P2	Р3
39" high lateral file, 3-12" drawers with hanging	30"	39"	C2F3930WCCC	\$1,015.	\$1,104.	\$1,159.
rails	30"	39"	C2F3930XCCC	1,049.	1,139.	1,195.
	36"	39"	C2F3936WCCC	1,114.	1,214.	1,274.
	36"	39"	C2F3936XCCC	1,150.	1,248.	1,311.
	42"	39"	C2F3942WCCC	1,205.	1,315.	1,381.
	42"	39"	C2F3942XCCC	1 240	1 351	1 419

Example:	C2F3930WCCC-115
С	Calibre
2	Generation
39	39" High
30	30" Wide
W	Individual Locking
С	12" Drawer with
	Hanging Rails
С	12" Drawer with
	Hanging Rails
115	Medium Grey (P1 paint
	pricing)

	Specification Information	Application Notes	Critical Dimensions
5	P1= painted finishes	Multiple freestanding files or	Actual Outside Case Height 38 27/32"
	P2= painted finishes	cabinets (not attached to walls or worksurfaces) should be ganged for	Actual Inside Case Height 36"
	P3= painted finishes	security. Single freestanding files (two and three-high) should be weighted with a counterweight (see	Note
	Customers own non-metallic paint finishes available at P1 pricing. This excludes metallic paints and white paints. (see color policy page 14)  For Equity base height option, replace the "C" prefix with an "E", example E2F3930WCC-115. Add a \$25 upcharge for Equity base height option. Actual case height with the Equity base is 39¹³/s²″.	Accessories, page 64).  Rails are provided for filing side-to-side and front-to-back and are adjustable for letter, A4, foolscap, JIS, legal, or EDP papers sizes.	Drawer configurations read from top to bottom of case. Interiors noted with rails consist of front to back and side to side hanging rails. Refer to front planning pages for additional information.
aint ——		Per drawer weight capacity is 150 pounds.	Label holders are not included with files. Please see Accessories page
		See KnollKeylock program on page 175 for keying information.	64 . Calibre files are 18" deep.
	For individual locking with security separators replace the "W" with an "X"		

# Calibre Front Lateral Files with Individual Locking Drawers 51'' High Calibre Front Individual Locking Files

description	W	h	pattern no.	P1	P2	P3
51" high lateral file, 4-12" drawers with hanging	30"	51"	C2F5130WCCCC	\$1,313.	\$1,428.	\$1,500.
rails	30"	51"	C2F5130XCCCC	1,360.	1,475.	1,549.
^	36"	51"	C2F5136WCCCC	1,452.	1,584.	1,663.
	36"	51"	C2F5136XCCCC	1,500.	1,630.	1,712.
	42"	51"	C2F5142WCCCC	1,599.	1,745.	1,832.
	42"	51"	C2F5142XCCCC	1 646	1 792	1.881

Example:	C2F5130WCCC-115
С	Calibre
2	Generation
51	27" High
30	30" Wide
W	Individual Locking
С	12" Drawer with
	Hanging Rails
С	12" Drawer with
	Hanging Rails
115	Medium Grey (P1 paint
	pricing)

Specification Information	Application Notes	Critical Dimensions
P1= painted finishes	Multiple freestanding files or	Actual Outside Case Height 50 <sup>27</sup> / <sub>32</sub> "
P2= painted finishes	cabinets (not attached to walls or worksurfaces) should be ganged for	Actual Inside Case Height 48"
P3= painted finishes  Customers own non-metallic paint finishes available at P1 pricing. This excludes metallic paints and white paints. (see color policy page 14)  For Equity base height option,	security. Single freestanding files (two and three-high) should be weighted with a counterweight (see Accessories, page 64).  Rails are provided for filing side-to-side and front-to-back and are adjustable for letter, A4, foolscap, JIS, legal, or EDP papers sizes.	Note  Drawer configurations read from top to bottom of case. Interiors noted with rails consist of front to back and side to side hanging rails. Refer to front planning pages for additional information.
replace the "C" prefix with an "E", example E2F5130WCC-115. Add a	Per drawer weight capacity is 150 pounds.	Label holders are not included with files. Please see Accessories page
\$25 upcharge for Equity base height option. <b>Actual case height with the Equity base is 51</b> <sup>13</sup> / <sub>32</sub> ".	See KnollKeylock program on page 175 for keying information.	64. Calibre files are 18" deep.

For individual locking with security separators replace the "W" with an "X"

## Calibre Front Lateral Files with Individual Locking Drawers 63" High Calibre Front Individual Locking Files

description	W	h	pattern no.	P1	P2	P3
63" high lateral file, 1-12" receding door pullout	30"	63"	C2F6330WZCCCC	\$1,584.	\$1,721.	\$1,807.
shelf, 4-12" drawers with hanging rails	30"	63"	C2F6330XZCCCC	1,642.	1,780.	1,869.
	36"	63"	C2F6336WZCCCC	1,743.	1,898.	1,992.
	36"	63"	C2F6336XZCCCC	1,801.	1,956.	2,053.
	42"	63"	C2F6342WZCCCC	1,925.	2,099.	2,205.
	49"	63"	C2E63/2Y7CCCC	1 083	2 157	2 263

63" high hybrid unit with 24" storage doors and 3-12" drawers with rails



30"	63"	C2H6330WRCCC	1,561.	1,704.	1,789.
30"	63"	C2H6330XRCCC	1,599.	1,740.	1,828.
36"	63"	C2H6336WRCCC	1,753.	1,914.	2,010.
36"	63"	C2H6336XRCCC	1.790.	1.950.	2.048.

63'' high hybrid unit with 36'' storage doors and 2-12'' drawers with hanging rails



	30"	63"	C2H6330WTCC	1,379.	1,507.	1,583.
Ī	30"	63"	C2H6330XTCC	1,403.	1,530.	1,607.
Ī	36"	63"	C2H6336WTCC	1,550.	1,693.	1,777.
	36"	63"	C2H6336XTCC	1,573.	1,718.	1,804.

Order Code					
C2F6330WZCCCC-115					
Calibre					
Generation					
63" High					
30" Wide					
Individual Locking					
12" Receding Door with					
Pull Out Shelf					
12" Drawer with					
Hanging Rails					
12" Drawer with					
Hanging Rails					
12" Drawer with					
Hanging Rails					
12" Drawer with					
Hanging Rails					
Medium Grey (P1 paint					
pricing)					

#### **Specification Information**

P1= painted finishes

P2= painted finishes

P3= painted finishes

Customers own non-metallic paint finishes available at P1 pricing. This excludes metallic paints and white paints. (see color policy page 14)

For Equity base height option, replace the "C" prefix with an "E", example E2F6330WZCCCC-115. Add a \$25 upcharge for Equity base height option. Actual case height with the Equity base is 63 'b2'.

For individual locking with security separators replace the "W" with an "X"

#### **Application Notes**

Multiple freestanding files or cabinets (not attached to walls or worksurfaces) should be ganged for security. Single freestanding files (two and three-high) should be weighted with a counterweight (see Accessories, page 64).

Rails are provided for filing side-to-side and front-to-back and are adjustable for letter, A4, foolscap, JIS, legal, or EDP papers

Per drawer weight capacity is 150 pounds.

See KnollKeylock program on page 175 for keying information.

#### **Critical Dimensions**

Actual Outside Case Height 62 27/32"

Actual Inside Case Height 60"

Calibre files are 18" deep

Note

Drawer configurations read from top to bottom of case. Interiors noted with rails consist of front to back and side to side hanging rails. Refer to front planning pages for additional information.

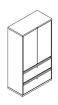
Label holders are not included with files. Please see Accessories page

# Calibre Front Lateral Files with Individual Locking Drawers 64.5" High Calibre Front Individual Locking Files

description	W	h	pattern no.	P1	P2	P3
64.5" high hybrid unit with 25.5" storage doors	30"	64.5"	C2H6430WSCCC	\$1,598.	\$1,739.	\$1,823.
and 3-12" drawers with hanging rails	30"	64.5"	C2H6430XSCCC	1,633.	1,774.	1,862.
	36"	64.5"	C2H6436WSCCC	1,789.	1,949.	2,045.
	36"	64.5"	C2H6436XSCCC	1.824.	1.985.	2.083.



 $\overline{64.5''}$  high hybrid unit with 37.5'' storage doors and 2-12'' drawers with hanging rails



30"	64.5"	C2H6430WUCC	1,414.	1,542.	1,618.
30"	64.5"	C2H6430XUCC	1,438.	1,566.	1,642.
36"	64.5"	C2H6436WUCC	1,584.	1,727.	1,813.
36"	64.5"	C2H6436XUCC	1,607.	1,752.	1,838.

Order Code		Specification Information	Application Notes	Critical Dimensions		
Example:  C 2 63 30 W S C C C 115	C2F6330WZCCCC-115 Calibre Generation 63" High 30" Wide Individual Locking 25.5" Storage Doors 12" Drawer with Hanging Rails	P1= painted finishes P2= painted finishes P3= painted finishes  Customers own non-metallic paint finishes available at P1 pricing. This excludes metallic paints and white paints. (see color policy page 14)  For individual locking with security separators replace the "W" with an "X"	Multiple freestanding files or cabinets (not attached to walls or worksurfaces) should be ganged for security. Single freestanding files (two and three-high) should be weighted with a counterweight (see Accessories, page 64).  Rails are provided for filing side-to-side and front-to-back and are adjustable for letter, A4, foolscap, JIS, legal, or EDP papers sizes.  Per drawer weight capacity is 150 pounds.  See KnollKeylock program on page 175 for keying information.	Actual Outside Case Height 64 27/32"  Actual Inside Case Height 61 1/2"  Note  Drawer configurations read from top to bottom of case. Interiors noted with rails consist of front to back and side to side hanging rails. Refer to front planning pages for additional information.  Label holders are not included with files. Please see Accessories page 64.  Calibre files are 18" deep.		

description	type	W	h	lock	pattern no.	P1	P2	P3
2-high lateral file, 2-12" drawers, truck base and	Equity height	30"	343/4"	Y	E2T2730CCC(RH/LH)	\$1,227.	\$1,350.	\$1,418.
handle	Equity height	36"	343/4"	Y	E2T2736CCC(RH/LH)	1,344.	1,478.	1,553.
	Standard height	30"	33 27/32"	Y	C2T2730CCC(RH/LH)	1,227.	1,350.	1,418.
	Standard height	36"	33 27/32"	Y	C2T2736CCC(RH/RL)	1,344.	1,478.	1,553.



2-high lateral file, with 2-6" drawers, and 1-12" drawer, truck base and handle



Equity height	30"	343/4"	Y	E2T2730CHHC(RH/LH)	1,415.	1,558.	1,636.
Equity height	36"	343/4"	Y	E2T2736CHHC(RH/LH)	1,547.	1,702.	1,788.
Standard height	30"	$33^{27}/_{32}''$	Y	C2T2730CHHC(RH/LH)	1,415.	1,558.	1,636.
Standard height	36"	33 27/32"	Y	C2T2736CHHC(RH/LH)	1,547.	1,702.	1,788.

2-high lateral file, with 2-3" drawers, 1-6" drawers, and 1-12" drawer, truck base and handle



Equity height	30"	343/4"	Y	E2T2730CIIHC(RH/LH)	1,555.	1,711.	1,797.
Equity height	36"	343/4"	Y	E2T2736CIIHC(RH/LH)	1,699.	1,868.	1,962.
Standard height	30"	$33^{27}/_{32}''$	Y	C2T2730CIIHC(RH/LH)	1,555.	1,711.	1,797.
Standard height	36"	33 27/32"	Y	C2T2736CIIHC(RH/LH)	1 699	1.868	1 962

#### **Order Code** Example: **C2T2730CCC-612** C Calibre 2 Generation Т Truck Base 27 27" High 30 30" Wide C Locking 1-12" Drawer С С 1-12" Drawer 612 Medium metallic grey

#### **Specification Information**

P1= painted finishes

P2= painted finishes

P3= painted finishes

Customers own non-metallic paint finishes available at P1 pricing. This excludes metallic paints and white paints. (see color policy page 14)

#### **Application Notes**

Rails are provided for filing side-to-side and front-to-back and are adjustable for letter, A4, foolscap, JIS, legal, or EDP papers sizes.

Calibre truck base files include base, loop handle and file. Base and handle ship separately and must be assembled. Truck bases cannot be ordered separately.

Casters are 5" diameter, with black wheel and include two swivel and

Handle is 1" diameter steel loop design, and 163%" wide, which bolts to side of file case. Handles and bases must be specified on left or right side of the file. Handle finish

Counterweights are shipped with file.

Counterweight, handle and casters are field installed.

Calibre files are 18" deep.

### Morrison Front Lateral Files 27" High Morrison Front Lateral Files

description	w	h	lock	pattern no.	P2	Р3	V1	V2	V3
27" case with 2-12" drawers with hanging rails	30"	27"		M2F2730ECC	\$979.	\$1,029.	\$1,196.	\$1,295.	\$1,402.
	30"	27"	Y	M2F2730CCC	1,019.	1,070.	1,238.	1,336.	1,443.
	36"	27"		M2F2736ECC	1,088.	1,143.	1,351.	1,461.	1,584.
	36"	27"	Y	M2F2736CCC	1,129.	1,185.	1,392.	1,501.	1,623.
	42"	27"		M2F2742ECC	1,190.	1,249.	1,477.	1,599.	1,731.
	42"	27"	Y	M2F2742CCC	1,231.	1,292.	1,518.	1,642.	1,771.

Order Cod	de	Specification Information	Application Notes	Critical Dimensions
Example: M 3 F 27 30 C		P1= painted finishes P2= painted finishes P3= painted finishes Note: Morrison and S2 front lateral files will not accept standard lateral file worksurface tops.	Multiple freestanding files or cabinets (not attached to walls or worksurfaces) should be ganged for security. Single freestanding files (two and three-high) should be weighted with a counterweight (see Accessories, page 64).  Rails are provided for filing	Critical Dimensions  Actual Outside Case Height 26 <sup>27</sup> / <sub>32</sub> "  Actual Inside Case Height 24"  Morrison files are 18 <sup>7</sup> / <sub>8</sub> " deep.  Note  Drawer configurations read from top
C C 612	12" Drawer with Hanging Rails 12" Drawer with Hanging Rails Medium Metallic Grey (P2 paint pricing)	tops.	side-to-side and front-to-back and are adjustable for letter, A4, foolscap, JIS, legal, or EDP papers sizes.  Per drawer weight capacity is 150 pounds.  See KnollKeylock program on page 175 for keying information.	to bottom of case. Interiors noted with rails consist of front to back and side to side hanging rails. Refer to front planning pages for additional information.  Label holders are not included with files. Please see Accessories page 64.
				Morrison files without locks include black Knoll-logo insert in the same position. Insert may be removed to retrofit a lock later. Morrison files will not accept add-on units.

### Morrison Front Lateral Files 39" High Morrison Front Lateral Files

description	W	h	lock	pattern no.	P2	Р3	V1	V2	V3
39" case with 3-12" drawers with hanging rails	30"	39"		M2F3930ECCC	\$1,370.	\$1,439.	\$1,692.	\$1,832.	\$1,981.
	30"	39"	Y	M2F3930CCCC	1,409.	1,479.	1,733.	1,872.	2,020.
	36"	39"		M2F3936ECCC	1,535.	1,611.	1,898.	2,052.	2,219.
	36"	39"	Y	M2F3936CCCC	1,575.	1,653.	1,938.	2,094.	2,259.
	42"	39"		M2F3942ECCC	1,683.	1,767.	2,078.	2,250.	2,433.
	42"	39"	Y	M2F3942CCCC	1,722.	1,808.	2,122.	2,288.	2,473.

Order Code		Specification Information	Application Notes	Critical Dimensions
M   Mo       3   Ge       5   F   Fil       39   39       30   30       C   Kr       C   12       Ha       C   12       Ha       612   Mo	orrison Front eneration ile  "High "Wide noll Lock "Drawer with anging Rails edium Metallic Grey paint pricing)	P1= painted finishes P2= painted finishes P3= painted finishes Note: Morrison and S2 front lateral files will not accept standard lateral file worksurface tops.	Multiple freestanding files or cabinets (not attached to walls or worksurfaces) should be ganged for security. Single freestanding files (two and three-high) should be weighted with a counterweight (see Accessories, page 64).  Rails are provided for filing side-to-side and front-to-back and are adjustable for letter, A4, foolscap, JIS, legal, or EDP papers sizes.  Per drawer weight capacity is 150 pounds.  See KnollKeylock program on page 175 for keying information.	Actual Outside Case Height 38 <sup>27</sup> /32" Actual Inside Case Height 36" Morrison files are 18 <sup>7</sup> /8" deep. Note  Drawer configurations read from top to bottom of case. Interiors noted with rails consist of front to back and side to side hanging rails. Refer to front planning pages for additional information.  Label holders are not included with files. Please see Accessories page 64.  Morrison files without locks include black Knoll-logo insert in the same position. Insert may be removed to retrofit a lock later.  Morrison files will not accept add-on units.

## Morrison Front Lateral Files 51" High Morrison Front Lateral Files

description	W	h	lock	pattern no.	P2	P3	V1	V2	V3
51" case with 4-12" drawers with hanging rails		51"		M2F5130ECCCC	\$1,785.	\$1,875.	\$2,208.	\$2,386.	\$2,579.
	30"	51"	Y	M2F5130CCCCC	1,827.	1,918.	2,248.	2,427.	2,622.
	36"	51"		M2F5136ECCCC	2,014.	2,116.	2,487.	2,688.	2,989.
	36"	51"	Y	M2F5136CCCCC	2,054.	2,157.	2,529.	2,728.	2,948.
	42"	51"		M2F5142ECCCC	2,238.	2,349.	2,760.	2,984.	3,226.
	49"	51"	v	M2EE142CCCCC	2 270	2 202	2 200	2 025	2 264

Order Code	Specification Information	Application Notes	Critical Dimensions		
Example: M2F5130CCCC M Morrison Front Generation F File 51 51" High 30 30" Wide C Knoll Lock C 12" Drawer with Hanging Rails	P2= painted finishes P3= painted finishes Note: Morrison and S2 front lateral files will not accept standard lateral file worksurface tops.	Multiple freestanding files or cabinets (not attached to walls or worksurfaces) should be ganged for security. Single freestanding files (two and three-high) should be weighted with a counterweight (see Accessories, page 64).  Rails are provided for filing side-to-side and front-to-back and are adjustable for letter, A4, foolscap, JIS, legal, or EDP papers sizes.  Per drawer weight capacity is 150 pounds.  See KnollKeylock program on page 175 for keying information.	Actual Outside Case Height 50 <sup>27</sup> / <sub>32</sub> "  Actual Inside Case Height 48"  Morrison files are 18 <sup>7</sup> / <sub>8</sub> " deep.  Note  Drawer configurations read from top to bottom of case. Interiors noted with rails consist of front to back and side to side hanging rails. Refer to front planning pages for additional information.  Label holders are not included with files. Please see Accessories page 64.  Morrison files without locks include black Knoll-logo insert in the same position. Insert may be removed to retrofit a lock later.		

## Morrison Front Cabinets 27" High Morrison Front Cabinets

description	W	h	pattern no.	P2	Р3	V1	V2	V3
27" high cabinet with, 1 adjustable shelf, with	30"	27"	M2C2730C	\$807.	\$848.	\$994.	\$1,074.	\$1,159.
doors	30"	27"	M2C2730E	769.	807.	954.	1,033.	1,118.
	36"	27"	M2C2736C	833.	875.	1,023.	1,108.	1,194.
	36"	27"	M2C2736E	794.	834.	985.	1,068.	1,157.



Order Code	Specification Information	Application Notes	Critical Dimensions		
27" High Morrison Front Cabinets Example: M2C2730C-115 M Morrison 2 Generation C Cabinet 27 27" High 30 30" Wide C Knoll Lock 115 Medium Grey (P1 paint pricing)	P1= painted finishes P2= painted finishes P3= painted finishes	Multiple freestanding files or cabinets (not attached to walls or worksurfaces) should be ganged for security. Single freestanding files (two and three-high) should be weighted with a counterweight (see Accessories page 64).  Shelves adjustable on 2½" increments.  Cabinet shelves are black.  One shelf area of each unit is intended for storage of item 10" or less in height. Height of unit matches that of corresponding file unit.  Rails are provided for filing side-to-side and front-to-back and are adjustable for letter, A4, foolscap, JIS, legal, or EDP paper sizes.  See KnollKey lock program on page 175 for keying information.	Actual Outside Case Height 26 <sup>2</sup> / <sub>32</sub> / Actual Inside Case Height 24"  Morrison cabinets are 18 <sup>7</sup> / <sub>8</sub> " deep.		

## Morrison Front Cabinets 39" High Morrison Front Cabinets

description	W	h	pattern no.	P2	Р3	V1	V2	V3
39" high cabinet with, 2 adjustable shelves, with	30"	39"	M2C3930C	\$921.	\$968.	\$1,132.	\$1,224.	\$1,321.
doors	30"	39"	M2C3930E	883.	927.	1,093.	1,184.	1,281.
	36"	39"	M2C3936C	950.	998.	1,166.	1,261.	1,361.
	36"	39"	M2C3936E	912.	957.	1,129.	1,223.	1,323.



Order Code		Specification Information	Application Notes	Critical Dimensions		
39" High	Morriosn Front Cabinets M2C3930C-115 Morrison Generation Cabinet 39" High Case 30" Wide Knoll Lock Medium Grey (P1 paint pricing)	P1= painted finishes P2= painted finishes P3= painted finishes	Multiple freestanding files or cabinets (not attached to walls or worksurfaces) should be ganged for security. Single freestanding files (two and three-high) should be weighted with a counterweight (see Accessories page 64).  Shelves adjustable on 2½" increments.  Cabinet shelves are black. To match shelves to case color, add "P" suffix to pattern number and \$50 to list price.	Critical Dimensions  Actual Outside Case Height 38 <sup>27</sup> /32" Actual Inside Case Height 36"  Morrison cabinets are 18 <sup>7</sup> / <sub>8</sub> " deep.		
			One shelf area of each unit is intended for storage of item 10" or less in height. Height of unit matches that of corresponding file unit.			
			Rails are provided for filing side-to-side and front-to-back and are adjustable for letter, A4, foolscap, JIS, legal, or EDP paper sizes.			

See Knoll Key lock program on page  $175\ {\rm for}\ {\rm keying}\ {\rm information}.$ 

## Morrison Front Cabinets 51" High Morrison Front Cabinets

description	W	h	pattern no.	P2	Р3	V1	V2	V3
51" high cabinet with, 2 adjustable shelves, with	30"	51"	M2C5130C	\$1,028.	\$1,079.	\$1,266.	\$1,366.	\$1,475.
doors	30"	51"	M2C5130E	990.	1,041.	1,227.	1,327.	1,438.
	36"	51"	M2C5136C	1,077.	1,131.	1,324.	1,431.	1,544.
	36"	51"	M2C5136E	1.037.	1.089.	1.284.	1.391.	1.506.



Order Code		Specification Information	Application Notes	Critical Dimensions
51" High Calibre           Example:         M2C           M         Morr           2         Gene           C         Cabit           51         51" I           30         30" V           C         Knol	rrison neration binet High Case Wide bil Lock dium Grey (P1 paint	P1= painted finishes P2= painted finishes P3= painted finishes	Multiple freestanding files or cabinets (not attached to walls or worksurfaces) should be ganged for security. Single freestanding files (two and three-high) should be weighted with a counterweight (see Accessories page 64).  Shelves adjustable on 2½" increments.  Cabinet shelves are black. To match shelves to case color, add "P" suffix to pattern number and \$50 to list price.  One shelf area of each unit is intended for storage of item 10" or less in height. Height of unit matches that of corresponding file unit.  Rails are provided for filing side-to-side and front-to-back and are adjustable for letter, A4, foolscap, JIS, legal, or EDP paper sizes.  See KnollKey lock program on page 175 for keying information.	Actual Outside Case Height 50 <sup>27</sup> / <sub>32</sub> " Actual Inside Case Height 48"  Morrison cabinets are 18 <sup>7</sup> / <sub>8</sub> " deep.

## Morrison Front Cabinets 63" High Morrison Front Cabinets

description	W	h	pattern no.	P2	Р3	V1	V2	V3
63" high cabinet with 3 adjustable shelves, with	30"	63"	M2C6330C	\$1,127.	\$1,183.	\$1,387.	\$1,497.	\$1,613.
doors	30"	63"	M2C6330E	1,087.	1,142.	1,348.	1,457.	1,576.
	36"	63"	M2C6336C	1,201.	1,262.	1,477.	1,598.	1,723.
	36"	63"	M2C6336E	1,162.	1,219.	1,439.	1,557.	1,684.



Order Code	Specification Information	Application Notes	Critical Dimensions
63" High Morrison Front Cabinets  Example: M2C6330C-115  M Morrison  2 Generation  C Cabinet  63 63" High Case  30 30" Wide  C Knoll Lock  115 Medium Grey (P1 paint pricing)	P1= painted finishes P2= painted finishes P3= painted finishes	Multiple freestanding files or cabinets (not attached to walls or worksurfaces) should be ganged for security. Single freestanding files (two and three-high) should be weighted with a counterweight (see Accessories page 64).  Shelves adjustable on 2½" increments.  Cabinet shelves are black. To match shelves to case color, add "P" suffix to pattern number and \$50 to list price.  One shelf area of each unit is intended for storage of item 10" or less in height. Height of unit matches that of corresponding file unit.  Rails are provided for filing side-to-side and front-to-back and are adjustable for letter, A4, foolscap, JIS, legal, or EDP paper sizes.  See KnollKey lock program on page 175 for keying information.	Actual Outside Case Height 62 <sup>27</sup> / <sub>32</sub> " Actual Inside Case Height 60"  Morrison cabinets are 18 <sup>7</sup> / <sub>8</sub> " deep.

## Morrison Front Hybrids 63" High Morrison Front Hybrid Units

description	W	h	lock	pattern no.	P2	P3	V1	V2	V3
63" high hybrid unit with 24" storage doors and	30"	63"		M2H6330ERCCC	\$2,245.	\$2,357.	\$2,807.	\$3,045.	\$3,307.
3-12" drawers with hanging rails	30"	63"	Y	M2H6330CRCCC	2,285.	2,399.	2,848.	3,086.	3,348.
	36"	63"		M2H6336ERCCC	2,445.	2,568.	3,048.	3,253.	3,582.
	36"	63"	Y	M2H6336CRCCC	2.487	2.610	3.091.	3.345.	3.624



63" high hybrid unit with 36" storage doors and 2-12" drawers with hanging rails



30"	63"		M2H6330ETCC	1.955.	2.052.	2.427.	2.627.	2.846.
- 50	05		IVIZH033UE I CC	1,955.	2,032.	2,421.	2,027.	2,040.
30"	63"	Y	M2H6330CTCC	1,997.	2,097.	2,469.	2,668.	2,886.
36"	63"		M2H6336ETCC	2,108.	2,213.	2,602.	2,814.	3,042.
36"	63"	Y	M2H6336CTCC	2,148.	2,255.	2.642.	2.854.	3,082.

## Morrison Front Wardrobes 63" High Morrison Front Wardrobe Units

description	width	height	lock	pattern no.	P2	P3	V1	V2	V3
Vertically divided wardrobe, coat rod, 3	30"	63"		M2DW6330E	\$1,829.	\$1,920.	\$2,086.	\$2,196.	\$2,317.
adjustable shelves	30"	63"	Y	M2DW6330C	1,866.	1,960.	2,126.	2,235.	2,355.
	36"	63"		M2DW6336E	1,903.	1,998.	2,179.	2,297.	2,424.
	36"	63"	Y	M2DW6336C	1,940.	2,038.	2,217.	2,336.	2,463.



Wardrobe with coat rod and shelf



	30"	63"		M2W6330E	992.	1,042.	1,250.	1,359.	1,479.
	30"	63"	Y	M2W6330C	1,030.	1,082.	1,289.	1,399.	1,518.
	36"	63"		M2W6336E	1,065.	1,118.	1,342.	1,461.	1,586.
	36"	63"	Y	M2W6336C	1,105.	1,161.	1,380.	1,501.	1,627.
-									

Order Cod	de	Specification Information	Application Notes	Critical Dimensions
Example: M 2 W 63 30 C 612	M2W6330C-612  Morrison Front Generation Wardrobe 63" High 30" Wide Knoll Lock Medium Metallic Grey (P2 paint pricing)	P1= painted finishes P2= painted finishes P3= painted finishes	Multiple freestanding files or cabinets (not attached to walls or worksurfaces) should be ganged for security. Single freestanding files (two and three-high) should be weighted with a counterweight (see Accessories, page 64).  Rails are provided for filing side-to-side and front-to-back and are adjustable for letter, A4, foolscap, JIS, legal, or EDP papers sizes.  Per drawer weight capacity is 150 pounds.  See KnollKeylock program on page 175 for keying information.	Actual Outside Case Height 62 27/32"  Actual Inside Case Height 60"  Morrison cabinets are 18 7/8" deep.  Note  Drawer configurations read from top to bottom of case. Interiors noted with rails consist of front to back and side to side hanging rails. Refer to front planning pages for additional information.  Label holders are not included with files. Please see Accessories page 64.  Morrison files without locks include black Knoll-logo insert in the same position. Insert may be removed to retrofit a lock later.

### Series 2 Front Lateral Files $27'' \ High \ Series \ 2 \ Front \ Lateral \ Files$

description	W	h	lock	pattern no.	P1	P2	Р3
27" case with 2-12" drawers with hanging rails	30"	27"		S2F2730ECC	\$635.	\$700.	\$736.
	30"	27"	Y	S2F2730CCC	675.	743.	781.
^	36"	27"		S2F2736ECC	716.	788.	829.
	36"	27"	Y	S2F2736CCC	758.	834.	878.
	42"	27"		S2F2742ECC	778.	858.	900.
	42"	27"	Y	S2F2742CCC	818.	904.	947.

Order Cod	Order Code					
Example:	S2F2730CCC-115					
S	Series 2 Front					
2	Generation					
F	Lateral File					
27	27" High					
30	30" Wide					
С	Knoll Lock					
С	12" Drawer with					
	Hanging Rails					
С	12" Drawer with					
	Hanging Rails					
115	Medium Grey (P1 paint					
	pricing)					

	Specification Information	Application Notes	Critical Dimensions
F2730CCC-115	P1= painted finishes	Multiple freestanding files or	Actual Outside Case Height 26 27/32"
ies 2 Front	P2= painted finishes	cabinets (not attached to walls or worksurfaces) should be ganged for	Actual Inside Case Height 24"
eral File	P3= painted finishes	security. Single freestanding files (two and three-high) should be	S2 files are 187/8" deep.
High Wide Dil Lock Drawer with nging Rails Drawer with	Note: Morrison and S2 front lateral files will not accept standard lateral file worksurface tops.	weighted with a counterweight (see Accessories, page 64).  Rails are provided for filing side-to-side and front-to-back and are adjustable for letter, A4, foolscap, JIS, legal, or EDP papers sizes.	Note  Drawer configurations read from top to bottom of case. Interiors noted with rails consist of front to back and side to side hanging rails. Refer to front planning pages for additional information.
nging Rails dium Grey (P1 paint eing)		Per drawer weight capacity is 150 pounds.  See KnollKey lock program on page 175 for keying information.	Label holders are not included with files. Please see Accessories page 64.  Series 2 front files without locks include black Knoll-logo insert in the same position. Insert may be removed to retrofit a lock later.

Series 2 front files cannot accept

add-on modules.

### Series 2 Front Lateral Files 39" High Series 2 Front Lateral Files

description	W	h	lock	pattern no.	P1	P2	Р3
39" case with 3-12" drawers with hanging rails	30"	39"		S2F3930ECCC	\$876.	\$964.	\$1,013.
	30"	39"	Y	S2F3930CCCC	914.	1,008.	1,059.
	36"	39"		S2F3936ECCC	975.	1,074.	1,129.
	36"	39"	Y	S2F3936CCCC	1,016.	1,121.	1,177.
	42"	39"		S2F3942ECCC	1,066.	1,175.	1,228.
	42"	39"	Y	S2F3942CCCC	1.106.	1.218.	1.280.

Order Cod	de	Specification Information	Application Notes	Critical Dimensions	
Example:	S2F3930CCCC-115	P1= painted finishes	Multiple freestanding files or	Actual Outside Case Height 38 <sup>27</sup> / <sub>32</sub> "	
S	Series 2 Front	Generation P2= painted finishes	cabinets (not attached to walls or worksurfaces) should be ganged for	Actual Inside Case Height 36"	
2	Generation		security. Single freestanding files (two and three-high) should be	C	
F	Lateral File	P3= painted finishes		S2 files are 18 <sup>7</sup> /8" deep.	
39	39" High	Note: Morrison and S2 front	weighted with a counterweight (see	Note	
30	30" Wide	lateral files will not accept standard lateral file worksurface tops.	Accessories, page 64).	Drawer configurations read from top	
С	Knoll Lock		Rails are provided for filing	to bottom of case. Interiors noted	
С	12" Drawer with		side-to-side and front-to-back and are adjustable for letter, A4,	with rails consist of front to back and side to side hanging rails. Refer	
	Hanging Rails		foolscap, JIS, legal, or EDP papers	to front planning pages for	
С	12" Drawer with		sizes.	additional information.	
	Hanging Rails		Per drawer weight capacity is 150	Label holders are not included with	
С	12" Drawer with		pounds.	files. Please see Accessories page	
	Hanging Rails		See KnollKey lock program on page	64.	
115	Medium Grey (P1 paint		175.	Series 2 front files without locks	
	pricing)			include black Knoll-logo insert in	
				the same position. Insert may be removed to retrofit a lock later.	
				Series 2 front files cannot accept add-on units.	

### Series 2 Front Lateral Files 51'' High Series 2 Front Lateral Files

**Specification Information** 

description	W	h	lock	pattern no.	P1	P2	Р3
51" case with 4-12" drawers with hanging rails	30"	51"		S2F5130ECCCC	\$1,127.	\$1,240.	\$1,304.
	30"	51"	Y	S2F5130CCCCC	1,167.	1,285.	1,352.
	36"	51"		S2F5136ECCCC	1,268.	1,397.	1,469.
	36"	51"	Y	S2F5136CCCCC	1,309.	1,443.	1,515.
	42"	51"		S2F5142ECCCC	1,415.	1,558.	1,634.
	42"	51"	Y	S2F5142CCCCC	1.455.	1.604.	1.683.

Example:	S2F5130CCCCC-115
S	Series 2 Front
2	Generation
F	Lateral File
51	51" High
30	30" Wide
C	Knoll Lock
С	12" Drawer with
	Hanging Rails
С	12" Drawer with
	Hanging Rails
С	12" Drawer with
	Hanging Rails
С	12" Drawer with
	Hanging Rails
115	Medium Grey (P1 paint
	pricing)

S2F5130CCCCC-115	P1= painted finishes	Multiple freestanding files or	Actual Outside Case Height 50 <sup>27</sup> / <sub>32</sub> "		
Series 2 Front	P2= painted finishes	cabinets (not attached to walls or worksurfaces) should be ganged for	Actual Inside Case Height 48"		
Generation	Generation	security. Single freestanding files	b		
Lateral File	P3= painted finishes	(two and three-high) should be	S2 files are 18 1/8" deep.		
51" High	Note: Morrison and S2 front	weighted with a counterweight (see	Note		
30" Wide	lateral files will not accept	Accessories, page 64).	Drawer configurations read from top		
Knoll Lock tops.	Rails are provided for filing	to bottom of case. Interiors noted			
12" Drawer with	•	side-to-side and front-to-back and are adjustable for letter, A4,	with rails consist of front to back and side to side hanging rails. Refer		
Hanging Rails	foolscap, JIS, legal, or EDP papers	to front planning pages for			
12" Drawer with	_	sizes.	additional information.		
Hanging Rails		Per drawer weight capacity is 150	Label holders are not included with		
12" Drawer with		pounds.	files. Please see Accessories page		
Hanging Rails		See KnollKey lock program on page	64.		
12" Drawer with		175.	Series 2 front files without locks		
Hanging Rails			include black Knoll-logo insert in		
Medium Grey (P1 paint			the same position. Insert may be		
pricing)			removed to retrofit a lock later.		
			Series 2 front files cannot accept add-on units.		

**Application Notes** 

**Critical Dimensions** 

### Calibre pedestal suspended pedestal - 18" deep

description	W	d	h	lock	pattern no.	P1	P2	P3
Suspended pedestal	15"	18"	19"		3A18E01	\$392.	\$412.	\$433.
01 = box/file	15"	18"	19"	Y	3A18C01	421.	442.	465.



			3.0//					
Suspended pedestal	15"	18"	19"		3A18E02	439.	462.	484.
02 = personal/personal/file	15"	18"	19"	Y	3A18C02	468.	493.	518.



Suspended pedestal	15"	18"	19"		3A18E03	422.	443.	466.
03 = box/box/box	15"	18"	19"	Y	3A18C03	450.	473.	496.



### **Order Code**

# Example: 3A18C01-612 3 Standard height A Suspended pedestal 18 18" deep C Knoll lock 1 Box/file 612 Medium metallic grey

### Specification Information

### To order, specify:

- 1. Pattern number
- 2. Pedestal lock options
- 3. Pedestal configurations
- 4. Paint finish options

### Pedestal lock options:

C Knoll lock E No lock

Pedestal configuration options:

01 = 6/12

02 =3/3/12 03 =6/6/6

See page 15 for paint finishes.

### **Application Notes**

Suspended pedestals to be used beneath 18", 24", 30", or 36" deep worksurfaces, credenzas, and return tops.

Pedestals are attached to either end of any worksurface over 30"W.

Standard depth file drawers accommodate letter-width filing front-to-back and legal width side-to-side.

File drawers include file hanging bars.

Additional pedestal accessories must be ordered separately.

Pedestals are available in painted steel only with standard Calibre fronts.

Actual dimensions are 147/8"W x 171/2"D x 19" (±1/16")H.

Calibre pedestals are not compatible with Morrison desk supports.

To specify Equity "H" series lock, change 5th position in pattern number from a "C" to an "A".

Calibre pedestals without locks include black, Knoll-logo insert in the same position. Insert may be removed to retrofit a lock later.

### Calibre pedestal suspended pedestal - 24" deep

description	W	d	h	lock	pattern no.	PI	P2	P3
Suspended pedestal	15"	24"	19"		3A24E01	\$401.	\$422.	\$443.
01 = box/file	15"	24"	19"	Y	3A24C01 + <del>)</del>	428.	451.	474.



Suspended pedestal	15"	24"	19"		3A24E02	454.	477.	501.
02 = personal/personal/file	15"	24"	19"	Y	3A24C02	481.	506.	532.



Suspended pedestal	15"	24"	19"		3A24E03	435.	457.	480.
03 = box/box/box	15"	24"	19"	Y	3A24C03	464.	487.	512.



Suspended pedestal	15"	24"	19"		3A24E04	421.	442.	465.
04 = personal/EDP	15"	24"	19"	Y	3A24C04	449.	472.	495.



# Example: 3A24C01-612 3 Standard height A Suspended pedestal 24 24" deep C Knoll lock 1 Box/file 612 Medium metallic grey

### **Specification Information**

To order, specify:

- 1. Pattern number
- 2. Pedestal lock options
- 3. Pedestal configurations
- 4. Paint finish options

Pedestal lock options:

C Knoll lock E No lock

Pedestal configuration options:

01 = 6/12

- 02 = 3/3/12
- 03 = 6/6/6
- 04 = 3/15

### See page 15 for paint finishes.

### **Application Notes**

Suspended pedestals to be used beneath 24'', 30'', or 36'' deep worksurfaces, credenzas, and return tops.

Pedestals are attached to either end of any worksurface over 30"W.

Standard depth file drawers accommodate letter-width filing front-to-back and legal width side-to-side.

File drawers include file hanging

Additional pedestal accessories must be ordered separately.

Pedestals are available in painted steel only with standard Calibre fronts, see page 42.

Actual dimensions are  $14^{7}/8''W \times 23^{1}/2''D \times 19''H(\pm^{1}/16'')$ .

Calibre pedestals are not compatible with Morrison desk supports.

### Options:

To specify Equity "H" series lock, change 5th position in pattern number from a "C" to an "A".

Calibre pedestals without locks include black, Knoll-logo insert in the same position. Insert may be removed to retrofit a lock later.

646.

### Calibre pedestal floorstanding pedestal - 18" deep

description	W	d	h	lock	pattern no.	P1	P2	Р3
Floorstanding pedestal	15"	18"	267/8"		3B18E05	\$512.	\$538.	\$565.
$05 = \frac{\text{box/box/file}}{\text{file}}$	15"	18"	267/8"	Y	3B18C05	540.	568.	596.
	15"	18"	273/4"		2B18E05	512.	538.	565.
	15"	18"	273/4"	Y	2B18C05	540.	568.	596.
Floorstanding pedestal 06 = personal/personal/box/file	15"	18"	267/8"		3B18E06	566.	594.	624.
oo = personal/personal/box/life	15"	18"	267/8"	Y	3B18C06	593.	624.	655.
	15"	18"	273/4"		2B18E06	566.	594.	624.
	15"	18"	273/4"	Y	2B18C06	593.	624.	655.
Floorstanding pedestal	15"	18"	26 <sup>7</sup> /8"		3B18E07	491.	515.	541.
07 = file/file	15"	18"	267/8"	Y	3B18C07	518.	544.	571.
	15"	18"	273/4"		2B18E07	491.	515.	541.
	15"	18"	273/4"	Y	2B18C07	518.	544.	571.
Floorstanding pedestal	15"	18"	267/8"		3B18E10	532.	585.	614.



### **Order Code**

Example:	3B18C07-612
3	Standard height
В	Floorstanding pedestal
18	18" deep
С	Knoll lock
7	File/file
612	Medium metallic grey

### Specification Information

18"

267/8"

#### To order, specify:

15"

- 1. Pattern number
- 2. Pedestal lock options
- 3. Pedestal configurations
- 4. Paint finish options

### Pedestal lock options:

C Knoll lock E No lock

Pedestal configuration options:

05 = 6/6/12

06 = 3/3/6/12

07 = 12/12

See page 15 for paint finishes.

### **Application Notes**

18" floorstanding pedestals to be used beneath 18" deep worksurfaces, credenzas, and return tops.

3B18C10

Pedestals are attached to either end of any worksurface over 30"W. Case construction allows use of pedestals as worksurface support.

Standard depth file drawers accommodate letter-width filing front-to-back and legal width side-to-side.

File drawers include file hanging bars.

Additional pedestal accessories must be ordered separately, see page 42.

615.

Pedestals are available in painted steel only with standard Calibre fronts.

Standard = 14<sup>7</sup>/8"W x 17<sup>1</sup>/2"D x 26<sup>7</sup>/8"H(±<sup>1</sup>/16")

Equity = 14<sup>7</sup>/8"W x 17<sup>1</sup>/2"D x 27<sup>3</sup>/4"H(±<sup>1</sup>/16")

Calibre pedestals are not compatible with Morrison desk supports.

### Options:

559.

For Equity height only: To specify Equity "H" series lock, change 4th position in pattern number from a "C" to an "A".

Calibre pedestals without locks include black, Knoll-logo insert in the same position. Insert may be removed to retrofit a lock later.

### Calibre pedestal floorstanding pedestal - 24" deep

description	W	d	h	lock	pattern no.	P1	P2	Р3
Floorstanding pedestal	15"	24"	267/8"		3B24E05	\$570.	\$599.	\$629.
05 = box/box/file	15"	24"	267/8"	Y	3B24C05 +	597.	628.	660.
	15"	24"	273/4"		2B24E05	570.	599.	629.
	15"	24"	273/4"	Y	2B24C05 +	597.	628.	660.
Floorstanding pedestal	15"	24"	267/8"		3B24E06	622.	653.	685.
06 = personal/personal/box/file	15"	24"	267/8"	Y	3B24C06	650.	682.	717.
	15"	24"	273/4"		2B24E06	622.	653.	685.
	15"	24"	273/4"	Y	2B24C06	650.	682.	717.

Floorstanding pedestal
07 = file/file



15"	24"	26 '/8"		3B24E07	546.	574.	603.
15"	24"	267/8"	Y	3B24C07 +	573.	603.	634.
15"	24"	273/4"		2B24E07	546.	574.	603.
15"	24"	273/4"	Y	2B24C07	573	603	634.

Floorstanding pedestal 08 = personal/box/EDP



	15"	24''	267/8"		3B24E08	622.	653.	685.
	15"	24"	267/8"	Y	3B24C08	650.	682.	717.
_	15"	24"	273/4"		2B24E08	622.	653.	685.
	15"	24"	273/4"	Y	2B24C08	650.	682.	717.

### **Order Code**

# Example: 3B24C07-612 3 Standard height B Floorstanding pedestal 24 24" deep C Knoll lock 7 File/file 612 Medium metallic grey

### **Specification Information**

To order, specify:

- 1. Pattern number
- 2. Pedestal lock options
- 3. Pedestal configurations
- 4. Paint finish options

Pedestal lock options:

C Knoll lock E No lock

Pedestal configuration options:

05 = 6/6/12

06 = 3/3/6/12

07 = 12/12

08 = 3/6/15

See page 15 for paint finishes.

### **Application Notes**

24" floorstanding pedestals to be used beneath 24" deep worksurfaces, credenzas, and return tops.

Pedestals are attached to either end of any worksurface over 30"W. Case construction allows use of pedestals as worksurface support.

Standard depth file drawers accommodate letter-width filing front-to-back and legal width side-to-side.

File drawers include file hanging bars.

Additional pedestal accessories must be ordered separately, see page 42.

Pedestals are available in painted steel only with standard Calibre fronts.

Standard =  $14\frac{7}{8}$  W x  $23\frac{1}{2}$  D x  $26\frac{7}{8}$  H( $\pm\frac{1}{16}$ )

Equity =  $14^{7}/8''W \times 23^{1}/2''D \times 27^{3}/4''H(\pm^{1}/16'')$ 

Calibre pedestals are not compatible with Morrison desk supports.

Options:

For Equity height only: To specify Equity "H" series lock, change 4th position in pattern number from a "C" to an "A".

Calibre pedestals without locks include black, Knoll-logo insert in the same position. Insert may be removed to retrofit a lock later.

### Calibre pedestal floorstanding pedestal - 24" deep

description	W	d	h	lock	pattern no.	P1	P2	Р3
Floorstanding pedestal	15"	24"	267/8"		3B24E10	\$587.	\$646.	\$678.
10 = 3/10.5/10.5	15"	24"	267/8"	Y	3B24C10	614.	675.	709.



#### **Order Code Specification Information Application Notes** Example: 3B24C07-612 24'' floorstanding pedestals to be used beneath 24'' deep To order, specify: Pedestals are available in painted steel only with standard Calibre 3 Standard height 1. Pattern number worksurfaces, credenzas, and return Pedestal lock options В Floorstanding pedestal 3. Pedestal configurations $Standard = 14^{7}/8''W \times 23^{1}/2''D \times 10^{10}$ 24 24" deep 4. Paint finish options Pedestals are attached to either end $26^{7/8}''H(\pm \frac{1}{16}'')$ С Knoll lock of any worksurface over 30"W. Case $Pedestal\ lock\ options:$ Equity = $14^{7}/8''$ W x $23^{1}/2''$ D x 7 File/file construction allows use of pedestals Knoll lock $27^{3}/4''H(\pm 1/16'')$ C as worksurface support. 612 Medium metallic grey No lock Calibre pedestals are not compatible with Morrison desk Pedestal configuration options: Standard depth file drawers 05 = 6/6/12accommodate letter-width filing supports. 06 = 3/3/6/12front-to-back and legal width 07 = 12/12side-to-side. Options: 08 = 3/6/15File drawers include file hanging For Equity height only: To specify See page 15 for paint finishes. Equity "H" series lock, change 4th position in pattern number from a Additional pedestal accessories "C" to an "A". must be ordered separately, see

page 42.

Calibre pedestals without locks include black, Knoll-logo insert in the same position. Insert may be removed to retrofit a lock later.

Pedestal accessories, see page 106.

### Calibre pedestal Options - 24" deep without back

description	W	d	h	lock	pattern no.	P1	P2	P3
Floorstanding pedestal	15"	24"	267/8"		CS2PFN24A	\$431.	\$453.	\$475.
box/box/file	15"	24"	267/8"	Y	CS2PFL24A	458.	481.	505.



Floorstanding pedestal	15"	24"	267/8"		CS2PFN24B	411.	432.	453.
file/file	15"	24"	267/8"	Y	CS2PFL24B	438.	460.	483.



### **Order Code**

#### Example: CS2PFL24A CS2 Calibre Front Р Pedestal Floorstanding Locking 24 24" Deep Box/Box/File

#### **Specification Information**

To order, specify:

- 1. Pattern number
- 2. Pedestal lock options
- Pedestal configurations (Box/Box/File and File/File
- 4. Paint finish options

 $Pedestal\ lock\ options:$ 

Knoll lock No lock

See page 15 for paint finishes.

#### **Application Notes**

24'' floorstanding pedestals to be used beneath 24'' deep worksurfaces, credenzas, and return tops. Please note that Calibre Options pedestals do not come with a back panel. Back panels must be ordered separately. Refer to pattern number DS2XPB within the Series 2 Storage price list.

Pedestals are attached to either end of any worksurface over 30"W. Case construction allows use of pedestals as worksurface support.

Standard depth file drawers accommodate letter-width filing front-to-back and legal width side-to-side.

### File drawers do not include file hanging bars.

Additional pedestal accessories must be ordered separately, see page 42.

#### **Critical Dimensions**

Pedestals are available in painted steel only with standard Calibre fronts.

Calibre pedestals are not compatible with Morrison desk supports.

Pedestal accessories, see page 106.

Dimensions under, w, dand h are actual to the nearest 1/16"

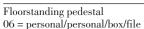
24" Deep Floorstanding Pedestal Internal Drawer Dimensions

Standard =  $14^{7}/8''W \times 23^{1}/2''D \times$ 267/8"H(±1/16")

- Box drawer height: 45/16"
- Box drawer width: 12<sup>1</sup>/16"
  Box drawer depth: 18<sup>3</sup>/8"
- File drawer height: 91/4"
- File drawer width: 121/16"
- File drawer depth: 183/8"

### Calibre pedestal floorstanding pedestal - 30" deep

description	W	d	h	lock	pattern no.	P1	P2	Р3
Floorstanding pedestal	15"	30"	267/8"		3B30E05	\$599.	\$629.	\$661.
05 = box/box/file	15"	30"	267/8"	Y	3B30C05 +>	627.	658.	692.
	15"	30"	273/4"		2B30E05	599.	629.	661.
	15"	30"	273/4"	Y	2B30C05 +	627.	658.	692.





15"	30"	267/8"		3B30E06	685.	721.	758.
15"	30"	267/8"	Y	3B30C06	714.	749.	787.
15"	30"	273/4"		2B30E06	685.	721.	758.
15"	30"	273/4"	Y	2B30C06	714.	749.	787.

Floorstanding pedestal 07 = file/file



15"	30"	267/8"		3B30E07	573.	603.	634.
15"	30"	267/8"	Y	3B30C07 +	602.	631.	663.
15"	30"	273/4"		2B30E07	573.	603.	634.
15"	30"	273/4"	Y	2B30C07 →	602.	631.	663.

Floorstanding pedestal 10 = 3/10.5/10.5



15"	30"	267/8"		3B30E10	616.	678.	711.
15"	30"	26 7/8"	Y	3B30C10	643.	707.	743.

### **Order Code**

# Example: 3B30C07-612 3 Standard height B Floorstanding pedestal 30 30" deep C Knoll lock 7 File/file 612 Medium metallic grey

### **Specification Information**

To order, specify:

- 1. Pattern number
- 2. Pedestal lock options
- 3. Pedestal configurations
- 4. Paint finish options

Pedestal lock options:

C Knoll lock
E No lock

Pedestal configuration options: 05 = 6/6/12

05 = 6/6/12 06 = 3/3/6/1207 = 12/12

See page 15 for paint finishes.

### **Application Notes**

30" floorstanding pedestals to be used beneath 30" deep worksurfaces, credenzas, and return tops.

Pedestals are attached to either end of any worksurface over 30"W. Case construction allows use of pedestals as worksurface support.

Standard depth file drawers accommodate letter-width filing front-to-back and legal width side-to-side.

File drawers include file hanging bars.

Additional pedestal accessories must be ordered separately, see page 42.

Pedestals are available in painted steel only with standard Calibre fronts

Standard = 14<sup>7</sup>/8"W x 28<sup>1</sup>/2"D x 26 7/8 "H(+-1/16")

Equity =  $14^{7}/8''W \times 28^{1}/2''D \times 27^{3}/4''H(\pm^{1}/16'')$ 

Calibre pedestals are not compatible with Morrison desk supports.

Options:

For Equity height only: To specify Equity "H" series lock, change 4th position in pattern number from a "C" to an "A".

Calibre pedestals without locks include black, Knoll-logo insert in the same position. Insert may be removed to retrofit a lock later.

## Calibre pedestal double-wide floorstanding pedestal w/lock - 19" deep

description	type	W	d	h	lock	pattern no.	PI	P2	Р3
Double-wide pedestal	Equity height	30"	19"	273/4"	Y	2DW4CC	\$647.	\$709.	\$746.
	std height	30"	19"	267/8"	Y	3DW4CC	647.	709.	746.
	std height	36"	19"	267/8"	Y	3DW6CC	709.	781.	820.
Double-wide pedestal		30"	19"	267/8"	Y	3DW4IDD	842.	926.	973.
3/10.5/10.5 drawer configuration		36"	19"	267/8"	Y	3DW6IDD	925.	1,018.	1,068.



### **Order Code**

## Example: 3DW4CC-613 3 Standard height DW Double-wide 4 30" wide C Mobile pedestal C Knoll lock 613 Silver paint finish

### **Specification Information**

To order, specify:

- 1. Pattern number
- 2. Paint finish

See page 15 for paint finishes.

### **Application Notes**

The double-wide pedestal incorporates two 12" drawers in a 30" width and is intended for below workstation applications only.

The double-wide pedestal cannot be used as a freestanding standalone item. It is designed to attach to a systems worksurface and therefore does not have a finished top or interlock mechanism to prevent both drawers from being opened simultaneously.

Includes hanging file bars for letter, legal, front-to-back and side-to-side filing.

Double-wide pedestal is nominally 19"D and will not fit under 18"D worksurfaces.

### Calibre pedestal mobile pedestal - 18" deep without handle

description	w	d	h	lock	pattern no.	P1	P2	P3
Mobile pedestal 01 = box/file	15"	18"	20 5/8"	Y	3C18(C/A)01 +	\$697.	\$731.	\$768.



Mobile pedestal	15"	18"	26 5/8"	Y	3C18(C/A)05 +	745.	782.	822.
05 = box/box/file								



Mobile pedestal	15"	18"	26 5/8"	Y	3C18(C/A)07 +	715.	750.	788.
07= file/file								



Order Co	de	Specification Information	Application Notes	
Example: 3	3C18C01-612 Standard height Mobile pedestal	To order specify: 1. Pattern number 2. Pedestal lock options	Mobile pedestals to be used beneath 24", 30" or 36" deep worksurfaces, credenzas, and return tops.	Actual dimensions are: All mobile pedestals = 14 <sup>7</sup> / <sub>8</sub> " W x 17 <sup>1</sup> / <sub>2</sub> "D
18 C 01	17 ½" deep Knoll lock box/file	Pedestal configurations     Paint finish options  Pedestal lock options: C Knoll lock	Mobile pedestals include locking casters.	Options: To specify Equity "H" series lock, change 5th position in pattern number from a "C" to an "A".
612	Medium metallic grey	Pedestal configuration options:	Mobile pedestals will not fit under machine height worksurfaces.	Pedestal accessories, see page 106.
		01 = 6/12 05 = 6/6/12 07 = 12/12	File drawers include file hanging bars.	
		See page 15 for paint finishes.	Pedestals are available in painted steel and are offered with standard Calibre fronts only.	
		C	33	

### Calibre pedestal mobile pedestal - 18" deep with handle

description	W	d	h	lock	pattern no.	P1	P2	Р3
Mobile pedestal	15"	18"	20 5/8"	Y	3C18(C/A)P01	\$753.	\$789.	\$829.
01 = box / file								



Mobile pedestal 05 = box / box / file 15" 18" 26 5/8" 3C18(C/A)P05 804. 840. 883.



Mobile pedestal 07 = file / file 3C18(C/A)P07 15" 18" 26 5/8" 773. 809. 851.



Order Cod	de	Specification Information	Application Notes	
Example:  3 C 18	3C18CP01-612 Standard height Mobile pedestal 17'/2" deep	To order specify:  1. Pattern number 2. Pedestal lock options 3. Pedestal configurations	Mobile pedestals to be used beneath 24", 30" or 36" deep worksurfaces, credenzas, and return tops.	Actual dimensions are: All mobile pedestals = 14 <sup>7</sup> / <sub>8</sub> " W x 17 <sup>1</sup> / <sub>2</sub> "D Options:
18 C P	Knoll lock with handle	4. Paint finish options  Pedestal lock options: C Knoll lock	Mobile pedestals include locking casters.	To specify Equity "H" series lock, change 5th position in pattern number from a "C" to an "A".
01 612	box/file  Medium metallic grey	Pedestal configuration options: 01 = 6/12	Mobile pedestals will not fit under machine height worksurfaces.	Pedestal accessories, see page 106
		05 = 6/6/12 $07 = 12/12$	File drawers include file hanging bars.	
		See page 15 for paint finishes.	Pedestals are available in painted steel and are offered with standard Calibre fronts only.	

## Calibre pedestal mobile pedestal - 18" deep without top and without handle (pedestal cushion ordered separately)

description	W	d	h	locks	pattern no.	P1	P2	Р3
Mobile pedestal	15"	18"	20 5/8"	Y	3O18(C/A)01	\$655.	\$691.	\$726.
01 = box / file								



Mobile pedestal	15"	18"	26 5/8"	Y	3O18(C/A)05	704.	742.	778.
05 = box / box / file								



Mobile pedestal	15"	18"	26 5/8"	Y	3O18(C/A)07	674.	709.	745.
07 = file / file								



Order Co	de	Specification Information	Application Notes	
Example: 3 O	Standard height  Mobile pedestal without top  17 ½" deep  Knoll lock	To order specify: 1. Pattern number 2. Pedestal lock options 3. Pedestal configurations 4. Paint finish options Pedestal lock options: C Knoll lock	Mobile pedestals to be used beneath 24", 30" or 36" deep worksurfaces, credenzas, and return tops.  Mobile pedestals include locking casters.	Actual dimensions are: All mobile pedestals = 14 <sup>7</sup> /8" W x 17 <sup>1</sup> /2"D  Options: To specify Equity "H" series lock, change 5th position in pattern number from a "C" to an "A".
<u>612</u>	box/file  Medium metallic grey	Pedestal configuration options: 01 = 6/12 05 = 6/6/12 07 = 12/12	Mobile pedestals will not fit under machine height worksurfaces.  File drawers include file hanging bars.	Pedestal accessories, see page 106
		See page 15 for paint finishes	Pedestals are available in painted steel and are offered with standard Calibre fronts only.	

## Calibre pedestal mobile pedestal - 18" deep without top and with handle (pedestal cushion ordered separately)

description	W	d	h	lock	pattern no.	P1	P2	Р3
Mobile pedestal	15"	18"	20 5/8"	Y	3O18(C/A)P01	\$714.	\$748.	\$786.
01 = box / file								



Mobile pedestal 15'' 18''  $26^{5}/8''$  Y 3018(C/A)P05 763. 800. 839. 05 = box/box/file



Mobile pedestal 15" 18" 265%" Y **3018(C/A)P07** 732. 769. 807. 07 = file/ file



Order Co	de	Specification Information	Application Notes			
Example:		To order specify: 1. Pattern number 2. Pedestal lock options	Mobile pedestals to be used beneath 24", 30" or 36" deep worksurfaces, credenzas, and return tops.	Actual dimensions are: All mobile pedestals = 14 <sup>7</sup> /8" W x 17 <sup>1</sup> /2"D		
18 C	top 17¹½″ deep Knoll lock	3. Pedestal configurations 4. Paint finish options Pedestal lock options: C Knoll lock	Mobile pedestals include locking casters.	Options: To specify Equity "H" series lock, change 5th position in pattern number from a "C" to an "A".		
P 01 612	with handle box/file Medium metallic grey	Pedestal configuration options: 01 = 6/12 05 = 6/6/12	Mobile pedestals will not fit under machine height worksurfaces.  File drawers include file hanging	Pedestal accessories, see page 106. All mobile pedestals = 14 <sup>7</sup> / <sub>8</sub> " W x 17 <sup>1</sup> / <sub>2</sub> "D		
		07 = 12/12 See page 15 for paint finishes.	Pedestals are available in painted steel and are offered with standard Calibre fronts only.	Options: To specify Equity "H" series lock, change 5th position in pattern number from a "C" to an "A".		

### Calibre pedestal mobile pedestal - 24" deep without handle

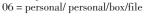
description	W	d	h	lock	pattern no.	P1	P2	P3
Mobile pedestal	15"	24"	205/8"	Y	3C24(C/A)01 +	\$774.	\$814.	\$855.
01 = box/file								



910. 15" Mobile pedestal 26 5/8" 3C24(C/A)05 + 826. 866.  $05 = \frac{1}{\text{box/box/file}}$ 



965. Mobile pedestal 15" 24'' $26^{5}/8''$ Y 3C24(C/A)06 874. 918.





Mobile pedestal	15"	24"	26 5/8"	Y	3C24(C/A)07 +	792.	833.	876.
07 = file/file								



#### **Order Code Specification Information Application Notes** To order specify:

Example:	3C24C01-612
3	Standard height
С	Mobile pedestal
24	23 ½" deep
С	Knoll lock
01	box/file
612	Medium metallic grey

1. Pattern number 2. Pedestal lock options 3. Pedestal configurations 4. Paint finish options

Pedestal lock options: C Knoll lock

Pedestal configuration options: 01 = 6/12

06 = 3/3/6/1207 = 12/1208 = 3/6/15

05 = 6/6/1209 = 3/6/12 Mobile pedestals to be used beneath 24'', 30'' or 36'' deep worksurfaces, credenzas, and return tops. Mobile pedestals include locking casters.

26<sup>5</sup>/8" Mobile pedestals will not fit under machine height worksurfaces.

File drawers include file hanging

Additional pedestal accessories must be ordered separately. Pedestals are available in painted

steel and are offered with standard

 $Calibre\ fronts\ only.$ 

See page 15 for paint finishes.

Actual dimensions are:
All mobile pedestals =
14 <sup>7</sup> /8" W x 23 <sup>1</sup> /2"D
Ontioner

To specify Equity "H" series lock, change 5th position in pattern number from a "C" to an "A".

## Calibre pedestal mobile pedestal - 24" deep without handle

description	W	d	h	lock	pattern no.	P1	P2	Р3
Mobile pedestal	15"	24"	265/8"	Y	3C24(C/A)08	\$846.	\$889.	\$934.
08 = personal/box/EDP								



Mobile pedestal	15"	24"	23 5/8"	Y	3C24(C/A)09	812.	854.	896.
09 = personal/box/file								



### **Order Code**

# Example: 3C24C01-612 3 Standard height C Mobile pedestal 24 23 ½" deep C Knoll lock 01 box/file 612 Medium metallic grey

### **Specification Information**

## To order specify: 1. Pattern number 2. Pedestal lock options 3. Pedestal configurations 4. Paint finish options

Pedestal lock options: C Knoll lock

Pedestal configuration options: 01 = 6/12 05 = 6/6/1206 = 3/3/6/12

07 = 12/12 08 = 3/6/1509 = 3/6/12

See page 15 for paint finishes.

### **Application Notes**

Mobile pedestals to be used beneath 24'', 30'' or 36'' deep worksurfaces, credenzas, and return tops.

Mobile pedestals include locking casters.

 $26\ensuremath{^5}\slash \ensuremath{^{\prime\prime}}\slash$  Mobile pedestals will not fit under machine height worksurfaces.

File drawers include file hanging bars.

Additional pedestal accessories must be ordered separately.

Pedestals are available in painted steel and are offered with standard Calibre fronts only. Actual dimensions are: All mobile pedestals = 14% W x 23% D

#### Options:

To specify Equity "H" series lock, change 5th position in pattern number from a "C" to an "A".

### Calibre pedestal mobile pedestal - 24" deep with handle

description	W	d	h	lock	pattern no.	P1	P2	Р3
Mobile pedestal	15"	24"	205/8"	Y	3C24(C/A)P01	\$832.	\$871.	\$916.
01 = box / file								



Mobile pedestal 05 = box / box / file 15" 26 5/8" 3C24(C/A)P05 884. 925. 972. 24''



3C24(C/A)P06 Mobile pedestal 15" 24" 26 5/8" 932. 975. 1,024.

06 = personal / personal / box / file



Order Co	de	Specification Information	Application Notes				
Example: 3	3C24CP01-612 Standard height Mobile pedestal	To order specify:  1. Pattern number  2. Pedestal lock options	Mobile pedestals to be used beneath 24", 30" or 36" deep worksurfaces, credenzas, and return tops.	Actual dimensions are: All mobile pedestals = 14 <sup>7</sup> /8" W x 23 ½"D			
24 C P	23½" deep Knoll lock with handle	3. Pedestal configurations 4. Paint finish options Pedestal lock options: C Knoll lock	Mobile pedestals include locking casters.	Options: To specify Equity "H" series lock, change 5th position in pattern number from a "C" to an "A".			
<u>612</u>	Medium metallic grey	Pedestal configuration options: 01 = 6/12 05 = 6/6/12 06 = 3/3/6/12 07 = 12/12 08 = 3/6/15 09 = 3/6/12	265/8" Mobile pedestals will not fit under machine height worksurfaces.  File drawers include file hanging bars.  Additional pedestal accessories must be ordered separately.	Pedestal accessories, see page 106.			
		See page 15 for paint finishes.	Pedestals are available in painted steel and are offered with standard Calibre fronts only.				
			99				

### Calibre pedestal mobile pedestal - 24" deep with handle

description	W	d	h	lock	pattern no.	P1	P2	Р3
Mobile pedestal	15"	24"	20 5/8"	Y	3C24(C/A)P07	\$852.	\$891.	\$936.



Mobile pedestal 08 = personal / box / EDP 15" 26 5/8" 3C24(C/A)P08 905. 947. 995. 24''

15" 24" 23 5/8" 3C24(C/A)P09 870. 911. 956. Mobile pedestal Y

09 = personal / box / file

8	

de	Specification Information	Application Notes		
3C24CP01-612 Standard height	To order specify:  1. Pattern number 2. Pedestal lock ontions	Mobile pedestals to be used beneath 24", 30" or 36" deep worksurfaces, credenzas, and return tops.	Actual dimensions are: All mobile pedestals = 14 <sup>7</sup> /8" W x 23 <sup>1</sup> /2"D	
Mobile pedestal 23 ½" deep  Knoll lock with handle	3. Pedestal configurations 4. Paint finish options Pedestal lock options: C Knoll lock	Mobile pedestals include locking casters.	Options: To specify Equity "H" series lock, change 5th position in pattern number from a "C" to an "A".	
box/file  Medium metallic grey	Pedestal configuration options: 01 = 6/12 05 = 6/6/12 06 = 3/3/6/12 07 = 12/12 08 = 3/6/15 09 = 3/6/12	26 %" Mobile pedestals will not fit under machine height worksurfaces.  File drawers include file hanging bars.  Additional pedestal accessories must be ordered separately.	Pedestal accessories, see page 106.	
	See page 15 for paint finishes.	Pedestals are available in painted steel and are offered with standard Calibre fronts only.		
	3C24CP01-612 Standard height Mobile pedestal 23 1/2" deep Knoll lock with handle box/file	3C24CP01-612Standard height1. Pattern numberMobile pedestal2. Pedestal lock options $23 \frac{1}{2}$ deep3. Pedestal configurationsKnoll lock4. Paint finish optionswith handlePedestal lock options:box/fileC Knoll lockMedium metallic greyPedestal configuration options: $01 = 6/12$ $05 = 6/6/12$ $06 = 3/3/6/12$ $07 = 12/12$ $08 = 3/6/15$ $09 = 3/6/12$	3C24CP01-612To order specify:Mobile pedestals to be used beneath $24''$ , $30''$ or $36''$ deep worksurfaces, credenzas, and return tops.Mobile pedestal1. Pattern number 2. Pedestal lock options 3. Pedestal configurations 4. Paint finish optionsMobile pedestals include locking casters.Knoll lockPedestal lock options: C Knoll lockMobile pedestals include locking casters.Medium metallic greyPedestal lock options: C Knoll lock $26\%$ Mobile pedestals will not fit under machine height worksurfaces.Pedestal configuration options: $01 = 6/12$ $05 = 6/6/12$ $06 = 3/3/6/12$ $07 = 12/12$ $08 = 3/6/15$ $09 = 3/6/12$ File drawers include file hanging bars.File drawers include file hanging bars.Additional pedestal accessories must be ordered separately.See page 15 for paint finishes.Pedestals are available in painted steel and are offered with standard	

## Calibre pedestal mobile pedestal - 24" deep without top (pedestal cushion ordered separately)

description	W	d	h	lock	pattern no.	P1	P2	Р3
Mobile pedestal	15"	24"	20 5/8"	Y	3O24(C/A)01	\$733.	\$773.	\$811.



Mobile pedestal 15'' 24''  $26^{5}/8''$  Y 3024(C/A)05 785. 827. 867. 05 = box / box / file



Mobile pedestal 15'' 24''  $26^{5}k''$  Y 3024(C/A)06 832. 878. 921. 06 = personal / personal / box / file



Order Cod	de	Specification Information	Application Notes			
3 Standard height O Mobile pedestal without	To order specify: 1. Pattern number 2. Pedestal lock options 3. Pedestal configurations	Mobile pedestals to be used beneath 24", 30" or 36" deep worksurfaces, credenzas, and return tops.  Actual dimensions are: All mobile pedestals = 14 1/8" W x 23 1/2"D				
24 C	top 23½" deep Knoll lock	4. Paint finish options Pedestal lock options: C Knoll lock	Mobile pedestals include locking casters.	Options: To specify Equity "H" series lock, change 5th position in pattern number from a "C" to an "A".		
<u>612</u>	box/file  Medium metallic grey	Pedestal configuration options: 01 = 6/12 05 = 6/6/12 06 = 3/3/6/12 07 = 12/12 08 = 3/6/15 09 = 3/6/12	26 <sup>5</sup> /s" Mobile pedestals will not fit under machine height worksurfaces. File drawers include file hanging bars. Additional pedestal accessories must be ordered separately.	ces.		
		See page 15 for paint finishes.	Pedestals are available in painted steel and are offered with standard Calibre fronts only.			
		10	01			

### Calibre pedestal mobile pedestal - 24" deep without top (pedestal cushion ordered separately)

description				lock	pattern no.	1.1		10
Mobile pedestal	15"	24"	265/8"	Y	3O24(C/A)07	\$751.	\$792.	\$832.



Mobile pedestal 08 = personal / box / EDP 15" 3O24(C/A)08 850. 891. 24''26 5/8" 806.



15" 24" 265/8" 3O24(C/A)09 Mobile pedestal Y 772. 812. 854. 09 = personal / box / file

Order Cod	de	Specification Information	Application Notes	
Example:         3O24C01-612           3         Standard height           O         Mobile pedestal without top           24         23 ½" deep           C         Knoll lock           01         box/file           612         Medium metallic grey	To order specify: 1. Pattern number 2. Pedestal lock options	Mobile pedestals to be used beneath 24", 30" or 36" deep worksurfaces, credenzas, and return tops.	Actual dimensions are: All mobile pedestals = 14 ½" W x 23 ½"D	
	3. Pedestal configurations 4. Paint finish options Pedestal lock options: C Knoll lock	Mobile pedestals include locking casters.	Options: To specify Equity "H" series lock, change 5th position in pattern number from a "C" to an "A".	
	****	Pedestal configuration options: 01 = 6/12 05 = 6/6/12 06 = 3/3/6/12 07 = 12/12 08 = 3/6/15	265/8" Mobile pedestals will not fit under machine height worksurfaces.  File drawers include file hanging bars.  Additional pedestal accessories	Pedestal accessories, see page 106
		09 = 3/6/12 See page 15 for paint finishes.	must be ordered separately.  Pedestals are available in painted steel and are offered with standard Calibre fronts only.	

## Calibre pedestal mobile pedestal - 24" deep without top and with handle (pedestal cushion ordered separately)

description	W	d	h	lock	pattern no.	P1	P2	Р3
Mobile pedestal	15"	24"	20 5/8"	Y	3O24(C/A)P01	\$791.	\$831.	\$873.



Mobile pedestal 15" 24" 26 %" Y **3024(C/A)P05** 842. 885. 929. 05 = box / box / file



Mobile pedestal 15" 24" 26 %" Y **3024(C/A)P06** 890. 935. 980. 06 = personal / personal / box / file



Order Code		Code Specification Information		Application Notes			
Example: 3	3 Standard height 1. Pε O Mobile pedestal without 2. Pe 1. Pe 2. Pe 3. Pe	To order specify:  1. Pattern number  2. Pedestal lock options  3. Pedestal configurations	Mobile pedestals to be used beneath 24", 30" or 36" deep worksurfaces, credenzas, and return tops.	Actual dimensions are: All mobile pedestals = 14\%" W x 23\\2"D Options:			
24 C	23 ½" deep Knoll lock	4. Paint finish options  Pedestal lock options: C Knoll lock	Mobile pedestals include locking casters.	To specify Equity "H" series lock, change 5th position in pattern number from a "C" to an "A".			
P 01 612	with handle box/file  Pedestal configuration 01 = 6/12 05 = 6/6/12 06 = 3/3/6/12 07 = 12/12 08 = 3/6/15	05 = 6/6/12 06 = 3/3/6/12 07 = 12/12	265/8" Mobile pedestals will not fit under machine height worksurfaces.  File drawers include file hanging bars.  Additional pedestal accessories must be ordered separately.	Pedestal accessories, see page 106.			
		See page 15 for paint finishes.	Pedestals are available in painted steel and are offered with standard Calibre fronts only.				

## Calibre pedestal mobile pedestal - 24" deep without top and with handle (pedestal cushion ordered separately)

description	W	d	h	lock	pattern no.	P1	P2	Р3
Mobile pedestal	15"	24"	205/8"	Y	3O24(C/A)P07	\$810.	\$852.	\$894.
07 = file / file								



Mobile pedestal 15'' 24''  $26^{5}/8''$  Y 3024(C/A)P08 863. 907. 951. 08 = personal / box / EDP



Mobile pedestal 15" 24" 265/8" Y **3024(C/A)P09** 830. 870. 914. 09 = personal / box / file

8

Order Cod	Code Specification Information		Application Notes				
Example: 3024CP01-612  3 Standard height  O Mobile pedestal without top  24 23 ½" deep	To order specify: 1. Pattern number 2. Pedestal lock options 3. Pedestal configurations 4. Paint finish options	Mobile pedestals to be used beneath 24", 30" or 36" deep worksurfaces, credenzas, and return tops.  Mobile pedestals include locking	Actual dimensions are: All mobile pedestals = 14 %" W x 23 ½"D Options: To specify Equity "H" series lock,				
C P	Knoll lock with handle	Pedestal lock options: C Knoll lock	casters.	change 5th position in pattern number from a "C" to an "A".			
01 box/file 612 Medium metallic grey	Pedestal configuration options: $01 = 6/12$	26 <sup>5</sup> /8" Mobile pedestals will not fit under machine height worksurfaces.	Pedestal accessories, see page 100				
	05 = 6/6/12 $06 = 3/3/6/12$ $07 = 12/12$ $08 = 3/6/15$ $09 = 3/6/12$	06 = 3/3/6/12	File drawers include file hanging bars.				
		Additional pedestal accessories must be ordered separately.					
		See page 15 for paint finishes.	Pedestals are available in painted steel and are offered with standard Calibre fronts only.				

### Calibre pedestal mobile conference pedestal - 24" deep

description	w	d	h	lock	pattern no.	P1	P2	Р3
Mobile conference pedestal 05 = box/box/file	18"	24"	271/2"	Y	3D24(C/A)05	\$1,084.	\$1,124.	\$1,180.
Mobile conference pedestal 06 = personal/personal/box/file	18"	24"	271/2"	Y	3D24(C/A)06	1,130.	1,174.	1,233.
Mobile conference pedestal 07 = file/file	18"	24"	271/2"	Y	3D24(C/A)07	1,053.	1,091.	1,146.
Mobile conference pedestal 08 = personal/box/EDP	18"	24"	241/2"	Y	3D24(C/A)08	1,104.	1,148.	1,205.
Mobile conference pedestal 09 = personal/box/file	18"	24"	201/2"	Y	3D24(C/A)09	1,072.	1,112.	1,167.

### Order Code

Example:	3D24C07-613 M12
3D	Conference pedestal
24	24" deep
С	Knoll lock
07	file/file
613	Silver paint
M12	Yellow laminate

#### **Specification Information**

To order, specify:

- 1. Pattern number
- 2. Paint finish
- 3. Laminate finish

Laminate finishes:

Conference pedestal is available in the standard laminates as listed on page 7 plus the additional Interaction laminates as listed below.

LN Black
M2 Light Grey
M12 Yellow
M15 Blue
M33 Red
M42 Soft Grey
Edge:
Top edge is black.

#### **Application Notes**

Conference pedestal is a 24'' deep mobile pedestal with a folding %'' thick laminate top. Two wings fold up to create a small oval meeting table, and fold down so the pedestal can be rolled beneath worksurfaces when not in use.

Overall width with worksurface up is 36". With worksurface folded it is 18" wide.

To specify Equity "H" series lock, change 5th position in pattern number from a "C" to an "A".

See the KnollKey lock program as listed on page 175 for additional keying information.

Conference pedestal leadtime is 8 weeks.

## $\begin{array}{c} \text{Calibre pedestal} \\ accessories \end{array}$

description	type	pattern no.	list price
File support		CD1-FS	\$24.
Pencil tray		CD1-PT	28.
Drawer divider, box		CD1-BD	24.
Drawer divider, file		CD1-FD	24.
Stationery inserts, four trays, for box drawer		CD1-ST	123.
	B		
Base fascia	Equity height	СРКРЕ	21.
	Morrison height	СРКР	21.

Order Code				
Example:	CPKP-613			
С	Calibre			
P	Pedestal			
K	Kick			
P	Plate			
613	Silver paint finish			

Application Notes		
File support bars come in a set of two.		
Pencil tray accommodates personal and box drawer sizes.		
Dimensions listed are actual ( $\pm \frac{1}{16}$ ").		
Stationery inserts (four trays, for box drawer).		
All accessories are finished in black.		
The base fascia should be specified when pedestals are to be used near Calibre Files. The fascia extends the base forward to match the drawer front. Specify paint finish.		

### Calibre pedestals

### Floorstanding pedestals with individual drawer locks - 18", 24" and 30" deep

description	W	d	h	Security Separator	pattern no.	P1	P2	Р3
Floorstanding pedestal	15"	18"	267/8"		3B18W05	\$652.	\$677.	\$710.
05 = box/box/file	15"	18"	267/8"	Y	3B18X05	687.	712.	748.
	15"	18"	273/4"		2B18W05	652.	677.	710.
	15"	18"	273/4"	Y	2B18X05	687.	712.	748.
	15"	24"	267/8"		3B24W05	709.	739.	776.
	15"	24"	267/8"	Y	3B24X05	745.	774.	812.
	15"	24"	273/4"		2B24W05	709.	739.	776.
	15"	24"	273/4"	Y	2B24X05	745.	774.	812.
	15"	30"	267/8"		3B30W05	739.	770.	808.
	15"	30"	267/8"	Y	3B30X05	774.	805.	845.
	15"	30"	273/4"		2B30W05	739.	770.	808.
	15"	30"	273/4"	Y	2B30X05	774.	805.	845.
Floorstanding pedestal	15"	18"	267/8"		3B18W07	584.	610.	640.
07 = file/file	15"	18"	267/8"	Y	3B18X07	618.	645.	677.
	15"	18"	273/4"		2B18W07	584.	610.	640.
	15"	18"	273/4"	Y	2B18X07	618.	645.	677.
	15"	24"	267/8"		3B24W07	646.	673.	706.
	15"	24"	267/8"	Y	3B24X07	669.	697.	731.
	15"	24"	273/4"		2B24W07	646.	673.	706.
	15"	24"	273/4"	Y	2B24X07	669.	697.	731.
	15"	30"	267/8"		3B30W07	668.	697.	731.
	15"	30"	267/8"	Y	3B30X07	702.	731.	768.
	15"	30"	273/4"		2B30W07	668.	697.	731.
	15"	30"	273/4"	Y	2B30X07	702.	731.	768.

### **Order Code**

Example:	3B18W07-612
3	Standard height
В	Floorstanding pedestal
18	18" deep
W	Individual locking
	drawers
7	File/file
612	Medium metallic grey

### **Specification Information**

To order, specify:

- 1. Pattern number
- 2. Pedestal configurations3. Paint finish options

Pedestal configuration options: 05 = 6/6/1207 = 12/12

#### **Application Notes**

 $18^{\prime\prime}$  floorstanding pedestals to be used beneath  $18^{\prime\prime}$  deep worksurfaces, credenzas, and return

Pedestals are attached to either end of any worksurface over 30"W. Case construction allows use of pedestals as worksurface support.

Standard depth file drawers accommodate letter-width filing front-to-back and legal width side-to-side.

File drawers include file hanging bars.

All locks on individually locking components must be specified as key-alike using the KnollKey lock program as listed on page 175.

Additional pedestal accessories must be ordered separately. See page 106.

Actual dimensions are:

Standard =  $14^{7}/8''W \times 17^{1}/2''D \times$ 267/8"H(±1/16")

Equity =  $14^{7}/8''$ W x  $17^{1}/2''$ D x  $27^{3}/4''H(\pm 1/16'')$ 

Calibre pedestals are not compatible with Morrison desk supports.

Options:

## Calibre pedestal Mobile pedestal with individual locks - 18" and 24" deep without handle

description	W	d	h	Security separator	pattern no.	P1	P2	Р3
Mobile pedestal	15"	18"	20 5/8"		3C18W01	\$762.	\$797.	\$836.
01 = box/file	15"	18"	205/8"	Y	3C18X01	785.	819.	860.
	15"	24"	205/8"		3C24W01	839.	880.	923.
	15"	24"	205/8"	Y	3C24X01	862.	903.	947.
Mobile pedestal	15"	18"	265/8"		3C18W05	857.	894.	940.
05 = box/box/file	15"	18"	265/8"	Y	3C18X05	891.	929.	975.
	15"	24"	265/8"		3C24W05	937.	978.	1,027.
	15"	24"	265/8"	Y	3C24X05	972.	1,014.	1,065.
Mobile pedestal	15"	30"	265/8"		3C18W07	780.	816.	857.
07 = file/file	15"	30"	265/8"		3C24W07	858.	898.	944.
	15"	30"	265/8"	Y	3C18X07	804.	839.	882.
	15"	30"	265/8"	Y	3C24X07	882.	922.	969.

0	rdei	Co	de

## Example: 3C24W05-613 3 Standard height C Mobile pedestal 24 23½" deep W Individual locks 05 Box/box/file 613 Silver paint finish

### **Specification Information**

To order, specify:

- 1. Pattern number
- 2. Pedestal configurations
- 3. Paint finish options

 $Pedestal\ lock\ options:$ 

 $\begin{array}{cc} C & Knoll \ lock \\ E & No \ lock \end{array}$ 

Pedestal configuration options: 01 =6/12

05 = 6/6/12

07 = 12/12See page 15 for paint finishes.

### **Application Notes**

Mobile pedestals to be used beneath 24″, 30″, and 36″ deep worksurfaces, credenzas, and return tops

Mobile pedestals include locking

 $26\,\mbox{\%}''$  mobile pedestals will not fit under machine height worksurfaces.

File drawers include file hanging

Additional pedestal accessories must be ordered separately.

Pedestals are available in painted steel and are offered with standard Calibre fronts only. Actual dimensions are:

All mobile pedestals =  $14^{7}/8''W \times 29^{1}/2''D(\pm^{1}/16'')$ 

All locks on individually locking components must be specified as key-alike using KnollKey lock program as listed on page 175.

# Calibre pedestal Mobile pedestal with individual locks - 18" and 24" deep with handle

description	W	d	h	separator	pattern no.	P1	P2	P3
Mobile pedestal	15"	18"	20 5/8"		3C18WP01	\$819.	\$855.	\$897.
01 = box / file	15"	18"	20 5/8"	Y	3C18XP01	842.	879.	922.
	15"	24"	20 5/8"		3C24WP01	897.	937.	984.
	15"	24"	20 5/8"	Y	3C24XP01	921.	962.	1,010.





15"	24"	26 5/8"		3C24WP05	996.	1,038.	1,089.
15"	18"	26 5/8"		3C18WP05	916.	952.	1,000.
15"	18"	26 5/8"	Y	3C18XP05	916.	952.	1,000.
15"	24"	26 5/8"	Y	3C24XP05	1,031.	1,072.	1,126.





	15"	18"	26 5/8"		3C18WP07	838.	876.	919.
	15"	18"	26 5/8"	Y	3C18XP07	861.	897.	943.
	15"	24"	26 5/8"		3C24WP07	917.	957.	1,004.
_	15"	24"	265/8"	Y	3C24XP07	940.	979.	1.029.

Order Co	de	Specification Information	Application Notes
Example:	3C18WP01-612	To order specify:	Mobile pedestals to be used beneath
3	Standard height	1. Pattern number	24", 30" or 36" deep worksurfaces,
С	Mobile pedestal	2. Pedestal lock options	credenzas, and return tops.
18	17½" deep	<ul><li>3. Pedestal configurations</li><li>4. Paint finish options</li></ul>	Mark 1 . 1 . 1 . 1 . 1 . 1 . 1 . 1 . 1 . 1
W	Without separator	•	Mobile pedestals include locking casters.
P	with handle	Pedestal lock options: C Knoll lock	casters.
01	box/file	C Khon lock	Mobile pedestals will not fit under
612	Medium metallic grey	Pedestal configuration options:	machine height worksurfaces.
		01 = 6/12 05 = 6/6/12 07 = 12/12	File drawers include file hanging bars.
		See page 15 for paint finishes.	Pedestals are available in painted

Actual dimensions are: All mobile pedestals = 14 1/8" W x 17 1/2"D

 $14^{7/8}'' \text{ W x } 23^{1/2}'' \text{D}$ 

steel and are offered with standard

X units include security separator(s)

Calibre fronts only.

Pedestal accessories, see page 106.

# Calibre pedestal

# Mobile pedestal with individual locks - 18" and 24" deep without top

(pedestal cushion ordered separately)

description	W	d	h	separator	pattern no.	P1	P2	P3
Mobile pedestal	15"	18"	205/8"		3O18W01	\$721.	\$755.	\$792.
01 = box / file	15"	18"	205/8"	Y	3O18X01	744.	778.	817.
	15"	24"	205/8"		3O24W01	799.	838.	881.
	15"	24"	205/8"	Y	3O24X01	822.	861.	905.
V/35///								





15"	18"	265/8"		3O18W05	816.	854.	896.
15"	18"	265/8"	Y	3O18X05	852.	888.	933.
15"	24"	265/8"		3O24W05	896.	939.	986.
15"	24"	265/8"	Y	3O24X05	932.	973.	1.022.

Mobile pedestal 07 = file / file



15"	18"	265/8"		3O18W07	739.	775.	814.
15"	18"	265/8"	Y	3O18X07	763.	799.	838.
15"	24"	265/8"		3O24W07	817.	858.	900.
15"	24"	265/8"	Y	3O24X07	840.	882.	925.

#### **Order Code Specification Information Application Notes** Example: 3O18W01-612 To order specify: Mobile pedestals to be used beneath Actual dimensions are: All mobile pedestals = 147/8" W x 171/2"D 24", 30" or 36" deep worksurfaces, Standard height 1. Pattern number credenzas, and return tops. 2. Pedestal lock options 0 Mobile pedestal without Pedestal configurations $14^{7/8}''$ W x $23^{1/2}''$ D 4. Paint finish options Mobile pedestals include locking 18 $17^{1/2}$ " deep Pedestal accessories, see page 106. casters. Pedestal lock options: w Without separator C Knoll lock 01 box/file Mobile pedestals will not fit under 612 Medium metallic grey machine height worksurfaces. Pedestal configuration options: 01 = 6/1205 = 6/6/12File drawers include file hanging 07 = 12/12See page 15 for paint finishes. Pedestals are available in painted steel and are offered with standard Calibre fronts only. X units include security separator(s)

# Calibre pedestal

# Mobile pedestal with individual locks - 18" and 24" deep without top and with handle

(pedestal cushion ordered separately)

description	W	d	h	separator	pattern no.	P1	P2	P3
Mobile pedestal	15"	18"	20 5/8"		3O18WP01	\$778.	\$793.	\$855.
01 = box / file	15"	18"	205/8"	Y	3O18XP01	803.	837.	880.
	15"	24"	205/8"		3O24WP01	857.	896.	942.
	15"	24"	205/8"	Y	3O24XP01	881.	920.	967.
~ ~ ~ ~ ~ ~ ~ ~ ~ ~ ~ ~ ~ ~ ~ ~ ~ ~ ~								





15"	18"	26 5/8"		3O18WP05	876.	911.	956.
15"	18"	26 5/8"	Y	3O18XP05	909.	946.	994.
15"	24"	26 5/8"		3O24WP05	954.	997.	1,046.
15"	24"	265/8"	Y	3O24XP05	990.	1.032.	1.084.

Mobile pedestal 07 = file / file



15"	18"	26 5/8"		3O18WP07	798.	833.	876.
15"	18"	265/8"	Y	3O18XP07	820.	857.	899.
15"	24"	265/8"		3O24WP07	877.	917.	964.
15"	24"	265/8"	Y	3O24XP07	898.	940.	987.

Order Co	de	Specification Information	Application Notes	
Example:	3O18WP01-612	To order specify:	Mobile pedestals to be used beneath	Pedestals are available in painted
3	Standard height	1. Pattern number	24", 30" or 36" deep worksurfaces, credenzas, and return tops.	steel and are offered with standard Calibre fronts only.
0	Mobile pedestal without top	<ul><li>2. Pedestal lock options</li><li>3. Pedestal configurations</li><li>4. Paint finish options</li></ul>		Actual dimensions are:
18	17½" deep	1	Mobile pedestals include locking casters.	All mobile pedestals = $14^{7}$ /8"W x
W	Without separator	Pedestal lock options: C Knoll lock	oustors.	23 <sup>1</sup> / <sub>2</sub> "D
P	with handle		Mobile pedestals will not fit under	Options:
01	box/file	Pedestal configuration options:	machine height worksurfaces.	To appoint Fauity "H" agrica look
612	Medium metallic grey	01 = 6/12		To specify Equity "H" series lock, change 5th position in pattern
		05 = 6/6/12	File drawers include file hanging	number from a "C" to an "A".
		07 = 12/12	bars.	Pedestal accessories, see page 106.
		See page 15 for paint finishes.	Pedestals are available in painted steel and are offered with standard Calibre fronts only.	

description	type	W	d	height	lock	pattern no.	P1	P2	P3
42" High Side Access Bookcase tower with two	left hand	147/8"	23 1/2"	415/16"	Y	CT3SBLH4215FFL	\$849.	\$934.	\$980.
file drawers (right hand shown)	right hand	147/8"	231/2"	41 5/16"	Y	CT3SBRH4215FFL	849.	934.	980.



42" High Side Access Bookcase tower with two box and one file drawer (right hand shown)

left hand	147/8"	23 1/2"	415/16"	Y	CT3SBLH4215BBFL	903.	994.	1,043.
right hand	147/s"	231/2"	41 5/16"	Y	CT3SBRH4215BBFI	903	994	1.043



50" High Single Door tower with two file drawers (right hand shown)

left hand	$14^{7}/8''$	$23^{1}/_{2}''$	485/16"	Y	CT3SLH5015FFL	937.	1,031.	1,082.
right hand	147/8"	23 1/2"	485/16"	Y	CT3SRH5015FFL	937.	1,031.	1,082.



#### **Order Code**

#### Example: CT3SBLH4215BBFL-111 CT3 Calibre Storage Tower SB Side Acess Bookcase LH Left Hand Access 42 42" High 15 15" Wide В Box Drawer В Box Drawer F File Drawer L Locking 111 Black paint finish

Calibre Storage Towers are available with a seamless steel top option. To specify this option, place a "X" after the "L" within the pattern number and add \$100.00 list to the unit price.

#### **Specification Information**

For non-locking towers, deduct \$60 from the list price for single door and double door units or \$75 list for units with wardobe. Substitute the "L" suffix with a "N" within the pattern number to designate a non-locking unit, example (CT3SLH5015BBFN)

"M" drawer consisting of a box drawer body with a file drawer head are available by substituting any two "B" or any one "F" character within the pattern number, example (CT3SLH5015MFN). Multiple "M" drawers may be specified providing they equal the total modules available.

A 6" drawer, behind a cupboard door is available by adding the numeral 1 to the end of the pattern number, example (CT3SLH6415BBFFL1) Note: 6" drawers behind doors are not available within the wardrobe portion of towers. Drawers behind doors can be specified with fronts painted in one of six accent colors. If an accent color is not selected the fronts will be painted black. Accent colors include, (MEY) Memo Yellow, (MRG) Marine Grey, (SFG) Seafoam Green, (REG) Robbins Egg Blue, (SSP) Sunset Pink and (KRD) Knoll Red.

# **Application Notes**

Hanging rails and other accessories are not included and must be ordered separately. Hanging rails are included with 24" and 30" wide lateral drawers only. (See Tower Accessories for pricing and order entry information)

Half depth adjustable shelves and coat hooks may be ordered separately allowing the cupboard area of 15", 24" and 30" wide towers to support binders as well as shorter coats. (See Tower Accessories for pricing and order entry information)

Single door towers: Include (2) locks

Double door towers: Include (2) locks

Wardrobe towers: Include (3) locks

15" wide Side Access Bookase and Display towers: Include (1) lock

24" wide Side Access Bookcase and Display towers: Include (2) locks

# **Critical Dimensions**

Dimensions under  $\boldsymbol{w},\,\boldsymbol{d}$  and  $\boldsymbol{h}$  are actual to the nearest  $^{1}\!\!/_{16}{''}$ 

 $42^{\prime\prime},\,50^{\prime\prime}$  and  $64^{\prime\prime}$  Tower Internal Dimensions

- Box and M drawer height: 45/16"
- Box and M drawer width: 121/16"
- Box and M drawer depth: 183/8"
- File drawer height: 91/4"
- File drawer width: 12 1/16"
- File drawer depth: 183/8"

**Note:** All towers are configured from the top down with standard combinations of box and file drawers.

# 15" Wide Storage Towers

description	type	W	d	height	lock	pattern no.	P1	P2	Р3
50" High Single Door tower with two box and one	left hand	147/8"	23 1/2"	485/16"	Y	CT3SLH5015BBFL	\$1,050.	\$1,156.	\$1,213.
file drawer (right hand shown)	right hand	147/8"	23 1/2"	485/16"	Y	CT3SRH5015BBFL	1,050.	1,156.	1,213.



50" High Single Door tower with two box and two file drawers (right hand shown)

left hand	$14^{7/8}''$	$23^{1}/2''$	485/16"	Y	CT3SLH5015BBFFL	1,160.	1,276.	1,339.
right hand	147/8"	231/2"	485/16"	Y	CT3SRH5015BBFFL	1,160.	1,276.	1,339.



 $50^{\prime\prime}$  High Single Door tower with three file drawers (right hand shown)

left hand	14 78	23 72"	48 716	Y	CT3SLH5015FFFL	1,029.	1,132.	1,189.
right hand	147/8"	23 1/2"	485/16"	Y	CT3SRH5015FFFL	1,029.	1,132.	1,189.



#### **Order Code**

#### Example: CT3SBLH4215BBFL-111 CT3 Calibre Storage Tower SB Side Acess Bookcase LH Left Hand Access 42 42" High 15 15" Wide В Box Drawer В Box Drawer F File Drawer L Locking 111 Black paint finish

Calibre Storage Towers are available with a seamless steel top option. To specify this option, place a "X" after the "L" within the pattern number and add \$100.00 list to the unit price.

# **Specification Information**

For non-locking towers, deduct \$60 from the list price for single door and double door units or \$75 list for units with wardobe. Substitute the "L" suffix with a "N" within the pattern number to designate a non-locking unit, example (CT3SLH5015BBFN)

"M" drawer consisting of a box drawer body with a file drawer head are available by substituting any two "B" or any one "F" character within the pattern number, example (CT3SLH5015MFN). Multiple "M" drawers may be specified providing they equal the total modules available.

A 6" drawer, behind a cupboard door is available by adding the numeral 1 to the end of the pattern number, example (CT3SLH6415BBFFL1) Note: 6" drawers behind doors are not available within the wardrobe portion of towers. Drawers behind doors can be specified with fronts painted in one of six accent colors. If an accent color is not selected the fronts will be painted black. Accent colors include, (MEY) Memo Yellow, (MRG) Marine Grey, (SFG) Seafoam Green, (REG) Robbins Egg Blue, (SSP) Sunset Pink and (KRD) Knoll Red.

# **Application Notes**

Hanging rails and other accessories are not included and must be ordered separately. Hanging rails are included with 24" and 30" wide lateral drawers only. (See Tower Accessories for pricing and order entry information)

Half depth adjustable shelves and coat hooks may be ordered separately allowing the cupboard area of 15", 24" and 30" wide towers to support binders as well as shorter coats. (See Tower Accessories for pricing and order entry information)

Single door towers: Include (2) locks

Double door towers: Include (2) locks

Wardrobe towers: Include (3) locks

15" wide Side Access Bookase and Display towers: Include (1) lock

24" wide Side Access Bookcase and Display towers: Include (2) locks

# **Critical Dimensions**

Dimensions under w, d and h are actual to the nearest 1/16"

42", 50" and 64" Tower Internal Dimensions

- Box and M drawer height: 45/16"
- Box and M drawer width: 121/16"
- Box and M drawer depth: 183/8"
- File drawer height: 91/4'
- File drawer width: 121/16"
- File drawer depth: 183/8"

Note: All towers are configured from the top down with standard combinations of box and file drawers.

description	type	W	d	height	lock	pattern no.	P1	P2	P3
50" High Side Access Bookcase tower with two	left hand	14 7/8"	231/2"	485/16"	Y	CT3SBLH5015BBFL	\$910.	\$1,000.	\$1,050.
box and one file drawer (right hand shown)	right hand	147/8"	231/2"	485/16"	Y	CT3SBRH5015BBFL	910.	1,000.	1,050.



50" High Side Access Bookcase tower with two	left hand	147/8"	231/2"	485/16"	Y	CT3SBLH5015FFL	888.	977.	1,026.
file drawers (right hand shown)	right hand	147/8"	231/2"	485/16"	Y	CT3SBRH5015FFL	888.	977.	1.026.



64" High, Single Door tower with two file drawers (right hand shown)

left hand	$14^{7}/8''$	$23^{1}/2''$	635/16"	Y	CT3SLH6415FFL	985.	1,083.	1,137.
right hand	147/8"	231/2"	635/16"	Y	CT3SRH6415FFL	985.	1,083.	1,137.



#### **Order Code**

#### Example: CT3SBLH4215BBFL-111 CT3 Calibre Storage Tower SB Side Acess Bookcase LH Left Hand Access 42 42" High 15 15" Wide В Box Drawer В Box Drawer F File Drawer L Locking 111 Black paint finish

Calibre Storage Towers are available with a seamless steel top option. To specify this option, place a "X" after the "L" within the pattern number and add \$100.00 list to the unit price.

#### **Specification Information**

For non-locking towers, deduct \$60 from the list price for single door and double door units or \$75 list for units with wardobe. Substitute the "L" suffix with a "N" within the pattern number to designate a non-locking unit, example (CT3SLH5015BBFN)

"M" drawer consisting of a box drawer body with a file drawer head are available by substituting any two "B" or any one "F" character within the pattern number, example (CT3SLH5015MFN). Multiple "M" drawers may be specified providing they equal the total modules available.

A 6" drawer, behind a cupboard door is available by adding the numeral 1 to the end of the pattern number, example (CT3SLH6415BBFFL1) Note: 6" drawers behind doors are not available within the wardrobe portion of towers. Drawers behind doors can be specified with fronts painted in one of six accent colors. If an accent color is not selected the fronts will be painted black. Accent colors include, (MEY) Memo Yellow, (MRG) Marine Grey, (SFG) Seafoam Green, (REG) Robbins Egg Blue, (SSP) Sunset Pink and (KRD) Knoll Red.

# **Application Notes**

Hanging rails and other accessories are not included and must be ordered separately. Hanging rails are included with 24" and 30" wide lateral drawers only. (See Tower Accessories for pricing and order entry information)

Half depth adjustable shelves and coat hooks may be ordered separately allowing the cupboard area of 15", 24" and 30" wide towers to support binders as well as shorter coats. (See Tower Accessories for pricing and order entry information)

Single door towers: Include (2) locks

Double door towers: Include (2) locks

Wardrobe towers: Include (3) locks

15" wide Side Access Bookase and Display towers: Include (1) lock

24" wide Side Access Bookcase and Display towers: Include (2) locks

# **Critical Dimensions**

Dimensions under w, d and h are actual to the nearest 1/16"

42", 50" and 64" Tower Internal Dimensions

- Box and M drawer height: 45/16"
- Box and M drawer width: 121/16'
- Box and M drawer depth: 183/8"
- File drawer height: 91/4'
- File drawer width: 121/16"
- File drawer depth: 183/8"

Note: All towers are configured from the top down with standard combinations of box and file drawers.

#### P2 Р3 description d height lock type pattern no. left hand $14^{7}/8''$ 231/2" 635/16 \$1,101. \$1,211. \$1,272. 64" High, Single Door tower with two box and one CT3SLH6415BBFL file drawer (right hand shown) 147/8 231/2 635/16" Y CT3SRH6415BBFL 1,101. 1,211. right hand 1,272.



64" High, Single Door tower with two box and two file drawers (right hand shown)

left hand	$14^{7/8}''$	$23^{1}/2''$	635/16"	Y	CT3SLH6415BBFFL	1,197.	1,317.	1,383.
right hand	147/8"	231/2"	635/16"	Y	CT3SRH6415BBFFL	1,197.	1,317.	1,383.



64" High, Single Door tower with three file drawers (right hand shown)

left hand	14 '/8"	23 1/2"	63 1/16"	Y	CT3SLH6415FFFL	1,107.	1,217.	1,278.
right hand	147/8"	231/2"	635/16"	Y	CT3SRH6415FFFL	1,107.	1,217.	1,278.



#### **Order Code**

# Example: CT3SBLH4215BBFL-

	111
СТЗ	Calibre Storage Tower
SB	Side Acess Bookcase
LH	Left Hand Access
42	42" High
15	15" Wide
В	Box Drawer
В	Box Drawer
F	File Drawer
L	Locking
111	Black paint finish

Calibre Storage Towers are available with a seamless steel top option. To specify this option, place a "X" after the "L" within the pattern number and add \$100.00 list to the unit price.

# Specification Information

15" Wide Storage Towers

For non-locking towers, deduct \$60 from the list price for single door and double door units or \$75 list for units with wardobe. Substitute the "L" suffix with a "N" within the pattern number to designate a non-locking unit, example (CT3SLH5015BBFN)

"M" drawer consisting of a box drawer body with a file drawer head are available by substituting any two "B" or any one "F" character within the pattern number, example (CT3SLH5015MFN). Multiple "M" drawers may be specified providing they equal the total modules available.

A 6" drawer, behind a cupboard door is available by adding the numeral 1 to the end of the pattern number, example (CT3SLH6415BBFFL1) Note: 6" drawers behind doors are not available within the wardrobe portion of towers. Drawers behind doors can be specified with fronts painted in one of six accent colors. If an accent color is not selected the fronts will be painted black. Accent colors include, (MEY) Memo Yellow, (MRG) Marine Grey, (SFG) Seafoam Green, (REG) Robbins Egg Blue, (SSP) Sunset Pink and (KRD) Knoll Red.

# **Application Notes**

Hanging rails and other accessories are not included and must be ordered separately. Hanging rails are included with 24" and 30" wide lateral drawers only. (See Tower Accessories for pricing and order entry information)

Half depth adjustable shelves and coat hooks may be ordered separately allowing the cupboard area of 15", 24" and 30" wide towers to support binders as well as shorter coats. (See Tower Accessories for pricing and order entry information)

Single door towers: Include (2) locks

Double door towers: Include (2) locks

Wardrobe towers: Include (3) locks

15" wide Side Access Bookase and Display towers: Include (1) lock

24" wide Side Access Bookcase and Display towers: Include (2) locks

# **Critical Dimensions**

Dimensions under  $\boldsymbol{w},\,\boldsymbol{d}$  and  $\boldsymbol{h}$  are actual to the nearest  $^{1}\!\!/_{16}{''}$ 

 $42^{\prime\prime},\,50^{\prime\prime}$  and  $64^{\prime\prime}$  Tower Internal Dimensions

- Box and M drawer height: 45/16"
- Box and M drawer width: 12<sup>1</sup>/16"
- Box and M drawer depth: 183/8"
- File drawer height: 9<sup>1</sup>/<sub>4</sub>"
- File drawer width: 12 1/16"
- File drawer depth: 183/8"

**Note:** All towers are configured from the top down with standard combinations of box and file drawers.

description	type	W	d	height	lock	pattern no.	P1	P2	P3
64" High, Single Door tower with four file drawers	right hand	147/8"	23 1/2"	63 5/16"	Y	CT3SLH6415FFFFL	\$1,212.	\$1,332.	\$1,400.
(right hand shown)	right hand	147/8"	231/2"	635/16"	Y	CT3SRH6415FFFFL	1,212.	1,332.	1,400.



64" High Side Access Bookcase tower with two box and one file drawer (right hand shown)

left hand	147/8"	231/2"	635/16"	Y	CT3SBLH6415BBFL	982.	1,081.	1,134.
mi mla a la casa d	1.47/2"	22 1/2"	625/2"	V	CT2CDDUC44EDDEI	ഥവ	1.001	1 194



64" High Side Access Bookcase tower with two file drawers (right hand shown)

left hand	$14^{7}/8''$	$23^{1}/2''$	635/16"	Y	CT3SBLH6415FFL	919.	1,012.	1,062.
right hand	147/8"	231/2"	635/16"	Y	CT3SBRH6415FFL	919.	1,012.	1,062.



#### **Order Code**

#### Example: CT3SBLH4215BBFL-111 CT3 Calibre Storage Tower SB Side Acess Bookcase LH Left Hand Access 42 42" High 15 15" Wide В Box Drawer В Box Drawer F File Drawer L Locking 111 Black paint finish

Calibre Storage Towers are available with a seamless steel top option. To specify this option, place a "X" after the "L" within the pattern number and add \$100.00 list to the unit price.

#### **Specification Information**

For non-locking towers, deduct \$60 from the list price for single door and double door units or \$75 list for units with wardobe. Substitute the "L" suffix with a "N" within the pattern number to designate a non-locking unit, example (CT3SLH5015BBFN)

"M" drawer consisting of a box drawer body with a file drawer head are available by substituting any two "B" or any one "F" character within the pattern number, example (CT3SLH5015MFN). Multiple "M" drawers may be specified providing they equal the total modules available.

A 6" drawer, behind a cupboard door is available by adding the numeral 1 to the end of the pattern number, example (CT3SLH6415BBFFL1) Note: 6" drawers behind doors are not available within the wardrobe portion of towers. Drawers behind doors can be specified with fronts painted in one of six accent colors. If an accent color is not selected the fronts will be painted black. Accent colors include, (MEY) Memo Yellow, (MRG) Marine Grey, (SFG) Seafoam Green, (REG) Robbins Egg Blue, (SSP) Sunset Pink and (KRD) Knoll Red.

# **Application Notes**

Hanging rails and other accessories are not included and must be ordered separately. Hanging rails are included with 24" and 30" wide lateral drawers only. (See Tower Accessories for pricing and order entry information)

Half depth adjustable shelves and coat hooks may be ordered separately allowing the cupboard area of 15", 24" and 30" wide towers to support binders as well as shorter coats. (See Tower Accessories for pricing and order entry information)

Single door towers: Include (2) locks

Double door towers: Include (2) locks

Wardrobe towers: Include (3) locks

15" wide Side Access Bookase and Display towers: Include (1) lock

24" wide Side Access Bookcase and Display towers: Include (2) locks

# **Critical Dimensions**

Dimensions under  $\boldsymbol{w},\,\boldsymbol{d}$  and  $\boldsymbol{h}$  are actual to the nearest  $^{1}\!\!/_{16}{''}$ 

 $42^{\prime\prime},\,50^{\prime\prime}$  and  $64^{\prime\prime}$  Tower Internal Dimensions

- Box and M drawer height: 45/16"
- Box and M drawer width: 12<sup>1</sup>/16"
- Box and M drawer depth: 183/8"
- File drawer height: 9<sup>1</sup>/<sub>4</sub>/<sub>4</sub>
- File drawer width: 12 1/16"
- File drawer depth: 18<sup>3</sup>/8"

**Note:** All towers are configured from the top down with standard combinations of box and file drawers.

description	type	W	d	height	lock	pattern no.	P1	P2	Р3
64" High Side Access Display tower with two box	left hand	147/8"	231/2"	63 5/16"	Y	CT3BDLH6415BBFL	\$994.	\$1,093.	\$1,147.
and one file drawer (right hand shown)	right hand	147/8"	231/2"	63 5/16"	Y	CT3BDRH6415BBFL	994.	1.093.	1.147.



64" High Side Access Display tower with two file drawers (right hand shown)

left hand	$14^{7/8}''$	$23^{1}/2''$	63 5/16"	Y	CT3BDLH6415FFL	932.	1,025.	1,076.
right hand	$14^{7/8}''$	231/2"	63 5/16"	Y	CT3BDRH6415FFL	932.	1,025.	1,076.



#### **Order Code**

#### Example: CT3SBLH4215BBFL-111 CT3 Calibre Storage Tower SB Side Acess Bookcase LH Left Hand Access 42 42" High 15 15" Wide В Box Drawer В Box Drawer F File Drawer L Locking 111 Black paint finish

Calibre Storage Towers are available with a seamless steel top option. To specify this option, place a "X" after the "L" within the pattern number and add \$100.00 list to the unit price.

# **Specification Information**

For non-locking towers, deduct \$60 from the list price for single door and double door units or \$75 list for units with wardobe. Substitute the "L" suffix with a "N" within the pattern number to designate a non-locking unit, example (CT3SLH5015BBFN)

"M" drawer consisting of a box drawer body with a file drawer head are available by substituting any two "B" or any one "F" character within the pattern number, example (CT3SLH5015MFN). Multiple "M" drawers may be specified providing they equal the total modules available.

A 6" drawer, behind a cupboard door is available by adding the numeral 1 to the end of the pattern number, example (CT3SLH6415BBFFL1) Note: 6" drawers behind doors are not available within the wardrobe portion of towers. Drawers behind doors can be specified with fronts painted in one of six accent colors. If an accent color is not selected the fronts will be painted black. Accent colors include, (MEY) Memo Yellow, (MRG) Marine Grey, (SFG) Seafoam Green, (REG) Robbins Egg Blue, (SSP) Sunset Pink and (KRD) Knoll Red.

# Application Notes

Hanging rails and other accessories are not included and must be ordered separately. Hanging rails are included with 24" and 30" wide lateral drawers only. (See Tower Accessories for pricing and order entry information)

Half depth adjustable shelves and coat hooks may be ordered separately allowing the cupboard area of 15", 24" and 30" wide towers to support binders as well as shorter coats. (See Tower Accessories for pricing and order entry information)

Single door towers: Include (2) locks

Double door towers: Include (2) locks

Wardrobe towers: Include (3) locks

15" wide Side Access Bookase and Display towers: Include (1) lock

24" wide Side Access Bookcase and Display towers: Include (2) locks

# **Critical Dimensions**

Dimensions under  $\boldsymbol{w},\,\boldsymbol{d}$  and  $\boldsymbol{h}$  are actual to the nearest  $^{1}\!\!/_{16}{''}$ 

 $42^{\prime\prime},\,50^{\prime\prime}$  and  $64^{\prime\prime}$  Tower Internal Dimensions

- Box and M drawer height: 45/16"
- Box and M drawer width: 121/16"
- Box and M drawer depth: 183/8"
- File drawer height: 91/4"
- File drawer width: 12 1/16"
- File drawer depth: 183/8"

**Note:** All towers are configured from the top down with standard combinations of box and file drawers.

description	type	W	d	h	lock	pattern no.	P1	P2	P3
50" High Single Door with wide drawer (right	left hand	23 7/8"	231/2"	485/16"	Y	CT3SLH5024WL	\$945.	\$1,039.	\$1,091.
hand shown)	right hand	23 7/8"	231/2"	485/16"	Y	CT3SRH5024WL	945.	1,039.	1,091.



50" High Single Door with two wide drawers	left hand	23 7/8"	231/2"	485/16"	Y	CT3SLH5024WWL	1,134.	1,247.	1,310.
(right hand shown)	right hand	237/8"	231/2"	485/16"	Y	CT3SRH5024WWL	1.134.	1.247.	1.310.



50" High, Double Door tower with one wide 23 1/2" 48 5/16" Y CT3D5024WL 1,101. 1,211. 1,272.



#### **Order Code**

#### Example: CT3SBLH6424BBFL-111 CT3 Calibre Storage Tower SB Side Acess Bookcase LH Left Hand Access 64 64" High 24 24" Wide В Box Drawer В Box Drawer F File Drawer L Locking 111 Black paint finish

Calibre Storage Towers are available with a seamless steel top option. To specify this option, place a "X" after the "L" within the pattern number and add \$100.00 list to the unit price.

#### **Specification Information**

For non-locking towers, deduct \$60 from the list price for single door and double door units or \$75 list for units with wardobe. Substitute the "L" suffix with a "N" within the pattern number to designate a non-locking unit, example (CT3SLH6424BBFN)

"M" drawer consisting of a box drawer body with a file drawer head are available by substituting any two "B" or any one "F" character within the pattern number, example (CT3SLH6424MFN). Multiple "M" drawers may be specified providing they equal the total modules available.

A 6" drawer, behind a cupboard door is available by adding the numeral 1 to the end of the pattern number, example (CT3SLH6424BBFFL1).Note: 6" drawers behind doors are not available within the wardrobe portion of towers. Drawers behind doors can be specified with fronts painted in one of 6 accent colors. If an accent color is not selected the fronts will be painted black. Accent colors include, (MEY) Memo Yellow, (MRG) Marine Grey, (SFG) Seafoam Green, (REG) Robbins Egg Blue, (SSP) Sunset Pink and (KRD) Knoll Red.

# **Application Notes**

Hanging rails and other accessories are not included and must be ordered separately. Hanging rails are included with 24" and 30" wide lateral drawers only. (See Tower Accessories for pricing and order entry information)

Half depth adjustable shelves and coat hooks may be ordered separately allowing the cupboard area of 15", 24" and 30" wide towers to support binders as well as shorter coats. (See Tower Accessories for pricing and order entry information)

Single door towers: Include (2) locks

Double door towers: Include (2) locks

Wardrobe towers: Include (3) locks

15" wide Side Access Bookase and Display towers: Include (1) lock

24" wide Side Access Bookcase and Display towers: Include (2) locks

# **Critical Dimensions**

Dimensions under  $\boldsymbol{w},\,\boldsymbol{d}$  and  $\boldsymbol{h}$  are actual to the nearest  $^{1}\!\!/_{16}{''}$ 

24'' Wide 50'' and 64'' Tower Internal Dimensions

- Box and M drawer height: 45/16"
- Box and M drawer width: 12<sup>1</sup>/16"
- Box and M drawer depth: 18<sup>3</sup>/<sub>8</sub>"
- File drawer height: 9<sup>1</sup>/<sub>4</sub>"
- File drawer width: 12 1/16"
- File drawer depth: 18<sup>3</sup>/8"
- Wide drawer height: 9%16"
   Wide drawer width: 203/4"
- Wide drawer width: 20<sup>3</sup>/<sub>4</sub>"
- Wide drawer depth: 22<sup>7</sup>/8"

**Note:** All towers are configured from the top down with standard combinations of box and file

description	type	W	d	h	lock	pattern no.	P1	P2	P3
50" High, Double Door tower with two wide		237/8"	231/2"	485/16"	Y	CT3D5024WWL	\$1,263.	\$1,389.	\$1,459.
drawers									



50" High, tower with two file drawers and door and wardrobe (left hand shown)

left hand	237/8"	$23^{1}/_{2}''$	485/16"	Y	CT3WSLH5024FFL	1,158.	1,274.	1,337.
right hand	237/8"	231/2"	485/16"	Y	CT3WSRH5024FFI	1 158	1.274.	1 337



50" High, tower with two box and one file drawer and door and wardrobe (left hand shown)

left hand	23 7/8"	$23^{1/2''}$	48 1/16"	Y	CT3WSLH5024BBFL	1,267.	1,393.	1,463.
right hand	237/8"	231/2"	485/16"	Y	CT3WSRH5024BBFL	1,267.	1,393.	1,463.



# Order Code

#### Example: CT3SBLH6424BBFL-111 CT3 Calibre Storage Tower SB Side Acess Bookcase LH Left Hand Access 64 64" High 24 24" Wide В Box Drawer В Box Drawer F File Drawer L Locking 111 Black paint finish

Calibre Storage Towers are available with a seamless steel top option. To specify this option, place a "X" after the "L" within the pattern number and add \$100.00 list to the unit price.

# Specification Information

For non-locking towers, deduct \$60 from the list price for single door and double door units or \$75 list for units with wardobe. Substitute the "L" suffix with a "N" within the pattern number to designate a non-locking unit, example (CT3SLH6424BBFN)

"M" drawer consisting of a box drawer body with a file drawer head are available by substituting any two "B" or any one "F" character within the pattern number, example (CT3SLH6424MFN). Multiple "M" drawers may be specified providing they equal the total modules available.

A 6" drawer, behind a cupboard door is available by adding the numeral 1 to the end of the pattern number, example (CT3SLH6424BBFFL1).Note: 6" drawers behind doors are not available within the wardrobe portion of towers. Drawers behind doors can be specified with fronts painted in one of 6 accent colors. If an accent color is not selected the fronts will be painted black. Accent colors include, (MEY) Memo Yellow, (MRG) Marine Grey, (SFG) Seafoam Green, (REG) Robbins Egg Blue, (SSP) Sunset Pink and (KRD) Knoll Red.

# **Application Notes**

Hanging rails and other accessories are not included and must be ordered separately. Hanging rails are included with 24" and 30" wide lateral drawers only. (See Tower Accessories for pricing and order entry information)

Half depth adjustable shelves and coat hooks may be ordered separately allowing the cupboard area of 15", 24" and 30" wide towers to support binders as well as shorter coats. (See Tower Accessories for pricing and order entry information)

Single door towers: Include (2) locks

Double door towers: Include (2) locks

Wardrobe towers: Include (3) locks

15" wide Side Access Bookase and Display towers: Include (1) lock

24" wide Side Access Bookcase and Display towers: Include (2) locks

# **Critical Dimensions**

Dimensions under  $\mathbf{w}$ ,  $\mathbf{d}$  and  $\mathbf{h}$  are actual to the nearest  $^1\!/_16''$ 

24'' Wide 50'' and 64'' Tower Internal Dimensions

- Box and M drawer height: 45/16"
- Box and M drawer width: 12<sup>1</sup>/16"
- Box and M drawer depth: 183/8"
- File drawer height: 91/4"
- File drawer width: 12 1/16"
- File drawer depth: 18<sup>3</sup>/<sub>8</sub>"
- Wide drawer height: 9%16"
- Wide drawer width: 20<sup>3</sup>/<sub>4</sub>"
- Wide drawer depth: 22<sup>7</sup>/8"

**Note:** All towers are configured from the top down with standard combinations of box and file drawers.

description	type	W	d	h	lock	pattern no.	P1	P2	P3
50" High, tower with one box and two file drawers	left hand	23 7/8"	231/2"	485/16"	Y	CT3WSLH5024BFFL	\$1,283.	\$1,412.	\$1,484.
and door and wardrobe (left hand shown)	right hand	23 7/8"	231/2"	485/16"	Y	CT3WSRH5024BFFL	1,283.	1,412.	1,484.



50" High, tower with three file drawers and door and wardrobe (left hand shown)

left hand	$23^{7}/8''$	$23^{1}/2''$	485/16"	Y	CT3WSLH5024FFFL	1,293.	1,422.	1,493.
right hand	23 7/8"	231/2"	485/16"	Y	CT3WSRH5024FFFL	1,293.	1,422.	1,493.



50" High, tower with two box and two file drawers and door and wardrobe (left hand shown)

left hand	23 1/8"	$23^{1}/2''$	485/16"	Y	CT3WSLH5024BBFFL	1,421.	1,562.	1,641.
right hand	237/8"	231/2"	485/16"	Y	CT3WSRH5024BBFFL	1,421.	1,562.	1,641.



#### **Order Code**

CT3

SB

LH

64

24

В

В

F

L

111

Example: CT3SBLH6424BBFL-

64" High

24" Wide

Box Drawer

Box Drawer

File Drawer

Calibre Storage Towers are available

with a seamless steel top option. To

specify this option, place a "X" after

the "L" within the pattern number

and add \$100.00 list to the unit

Black paint finish

Locking

Calibre Storage Tower

Side Acess Bookcase

Left Hand Access

111

# Specification Information

non-locking unit, example

(CT3SLH6424BBFN)

available.

# For non-locking towers, deduct \$60 from the list price for single door and double door units or \$75 list for units with wardobe. Substitute the "L" suffix with a "N" within the pattern number to designate a

"M" drawer consisting of a box drawer body with a file drawer head are available by substituting any two "B" or any one "F" character within the pattern number, example (CT3SLH6424MFN). Multiple "M" drawers may be specified providing they equal the total modules

A 6" drawer, behind a cupboard door is available by adding the numeral 1 to the end of the pattern number, example (CT3SLH6424BBFFL1).Note: 6" drawers behind doors are not available within the wardrobe portion of towers. Drawers behind doors can be specified with fronts painted in one of 6 accent colors. If an accent color is not selected the fronts will be painted black. Accent colors include, (MEY) Memo Yellow, (MRG) Marine Grey, (SFG) Seafoam Green, (REG) Robbins Egg Blue, (SSP) Sunset Pink and (KRD) Knoll Red.

# Application Notes

Hanging rails and other accessories are not included and must be ordered separately. Hanging rails are included with 24" and 30" wide lateral drawers only. (See Tower Accessories for pricing and order entry information)

Half depth adjustable shelves and coat hooks may be ordered separately allowing the cupboard area of 15", 24" and 30" wide towers to support binders as well as shorter coats. (See Tower Accessories for pricing and order entry information)

Single door towers: Include (2) locks

Double door towers: Include (2) locks

Wardrobe towers: Include (3) locks

15" wide Side Access Bookase and Display towers: Include (1) lock

24" wide Side Access Bookcase and Display towers: Include (2) locks

# **Critical Dimensions**

Dimensions under  $\boldsymbol{w}, \, \boldsymbol{d}$  and  $\boldsymbol{h}$  are actual to the nearest  $^1\!/_16''$ 

24'' Wide 50'' and 64'' Tower Internal Dimensions

- Box and M drawer height: 45/16"
- Box and M drawer width: 121/16"
- Box and M drawer depth: 183/8"
- File drawer height: 91/4"
- File drawer width: 12 1/16"
- File drawer depth: 18<sup>3</sup>/8"
- Wide drawer height: 9%16"
  Wide drawer width: 203/4"
- Wide drawer width: 20<sup>3</sup>/<sub>4</sub>"
- Wide drawer depth: 22 7/8"

**Note:** All towers are configured from the top down with standard combinations of box and file drawers.

description	type	W	d	h	lock	pattern no.	P1	P2	Р3
50" High, Side Access Bookcase with two file	left hand	23 7/8"	231/2"	485/16"	Y	CT3WSBLH5024FFL	\$1,231.	\$1,355.	\$1,422.
drawers with wardrobe (left hand shown)	right hand	237/8"	231/2"	485/16"	Y	CT3WSBRH5024FFL	1.231.	1.355.	1.422.



50" High, Side Access Bookcase with two box	left ha
and one file drawer with wardrobe (left hand	right l
chown)	

left hand	23 7/8"	231/2"	485/16"	Y	CT3WSBLH5024BBFL	1,295.	1,424.	1,495.
right hand	23 7/8"	231/2"	485/16"	Y	CT3WSBRH5024BBFL	1,295.	1,424.	1,495.



64" High Single Door with wide drawer (right hand shown)

left hand	$23^{7}/8''$	$23^{1}/2''$	63 5/16"	Y	CT3SLH6424WL	997.	1,097.	1,152.
right hand	23 7/8"	$23^{1}/2''$	63 5/16"	Y	CT3SRH6424WL	997.	1,097.	1,152.



## Order Code

#### Example: CT3SBLH6424BBFL-111 CT3 Calibre Storage Tower SB Side Acess Bookcase LH Left Hand Access 64 64" High 24 24" Wide В Box Drawer В Box Drawer F File Drawer L Locking 111 Black paint finish

Calibre Storage Towers are available with a seamless steel top option. To specify this option, place a "X" after the "L" within the pattern number and add \$100.00 list to the unit price.

# **Specification Information**

For non-locking towers, deduct \$60 from the list price for single door and double door units or \$75 list for units with wardobe. Substitute the "L" suffix with a "N" within the pattern number to designate a non-locking unit, example (CT3SLH6424BBFN)

"M" drawer consisting of a box drawer body with a file drawer head are available by substituting any two "B" or any one "F" character within the pattern number, example (CT3SLH6424MFN). Multiple "M" drawers may be specified providing they equal the total modules available.

A 6" drawer, behind a cupboard door is available by adding the numeral 1 to the end of the pattern number, example (CT3SLH6424BBFFL1).Note: 6" drawers behind doors are not available within the wardrobe portion of towers. Drawers behind doors can be specified with fronts painted in one of 6 accent colors. If an accent color is not selected the fronts will be painted black. Accent colors include, (MEY) Memo Yellow, (MRG) Marine Grey, (SFG) Seafoam Green, (REG) Robbins Egg Blue, (SSP) Sunset Pink and (KRD) Knoll Red.

# **Application Notes**

Hanging rails and other accessories are not included and must be ordered separately. Hanging rails are included with 24" and 30" wide lateral drawers only. (See Tower Accessories for pricing and order entry information)

Half depth adjustable shelves and coat hooks may be ordered separately allowing the cupboard area of 15", 24" and 30" wide towers to support binders as well as shorter coats. (See Tower Accessories for pricing and order entry information)

Single door towers: Include (2) locks

Double door towers: Include (2) locks

Wardrobe towers: Include (3) locks

15" wide Side Access Bookase and Display towers: Include (1) lock

24" wide Side Access Bookcase and Display towers: Include (2) locks

# **Critical Dimensions**

Dimensions under  $\boldsymbol{w},\,\boldsymbol{d}$  and  $\boldsymbol{h}$  are actual to the nearest  $^{1}\!\!/_{16}{''}$ 

24'' Wide 50'' and 64'' Tower Internal Dimensions

- Box and M drawer height: 45/16"
- Box and M drawer width: 121/16"
- Box and M drawer depth: 183/8"
- File drawer height: 91/4"
- File drawer width: 12 1/16"
- File drawer depth: 183/8"
- Wide drawer height: 9%16"
  Wide drawer width: 203/4"
- Wide drawer width: 20<sup>3</sup>/<sub>4</sub>"
- Wide drawer depth: 22<sup>7</sup>/8"

**Note:** All towers are configured from the top down with standard combinations of box and file drawers.

description	type	W	d	h	lock	pattern no.	P1	P2	P3
64" High Single Door with two wide drawers	left hand	23 7/8"	231/2"	635/16"	Y	CT3SLH6424WWL	\$1,191.	\$1,310.	\$1,376.
(right hand shown)	right hand	23 7/8"	231/2"	635/16"	Y	CT3SRH6424WWL	1,191.	1,310.	1,376.



64" High, Double Door tower with one wide 23 7/8" 231/2" 635/16" CT3D6424WL 1,145. 1.259. 1,323.



CT3D6424WWL 1,494. 23 7/8' 231/2 635/16 1,358. 1,569. 64" High, Double Door tower with two wide drawers



## **Order Code**

#### Example: CT3SBLH6424BBFL-111 CT3 Calibre Storage Tower SB Side Acess Bookcase LH Left Hand Access 64 64" High 24 24" Wide В Box Drawer В Box Drawer F File Drawer L Locking 111 Black paint finish

Calibre Storage Towers are available with a seamless steel top option. To specify this option, place a "X" after the "L" within the pattern number and add \$100.00 list to the unit

#### **Specification Information**

For non-locking towers, deduct \$60 from the list price for single door and double door units or \$75 list for units with wardobe. Substitute the "L" suffix with a "N" within the pattern number to designate a non-locking unit, example (CT3SLH6424BBFN)

"M" drawer consisting of a box drawer body with a file drawer head are available by substituting any two "B" or any one "F" character within the pattern number, example (CT3SLH6424MFN). Multiple "M" drawers may be specified providing they equal the total modules available.

A 6" drawer, behind a cupboard door is available by adding the numeral 1 to the end of the pattern number, example (CT3SLH6424BBFFL1).Note: 6" drawers behind doors are not available within the wardrobe portion of towers. Drawers behind doors can be specified with fronts painted in one of 6 accent colors. If an accent color is not selected the fronts will be painted black. Accent colors include, (MEY) Memo Yellow, (MRG) Marine Grey, (SFG) Seafoam Green, (REG) Robbins Egg Blue, (SSP) Sunset Pink and (KRD) Knoll Red.

# **Application Notes**

Hanging rails and other accessories are not included and must be ordered separately. Hanging rails are included with 24" and 30" wide lateral drawers only. (See Tower Accessories for pricing and order entry information)

Half depth adjustable shelves and coat hooks may be ordered separately allowing the cupboard area of 15", 24" and 30" wide towers to support binders as well as shorter coats. (See Tower Accessories for pricing and order entry information)

Single door towers: Include (2) locks

Double door towers: Include (2) locks

Wardrobe towers: Include (3) locks

15" wide Side Access Bookase and Display towers: Include (1) lock

24" wide Side Access Bookcase and Display towers: Include (2) locks

# **Critical Dimensions**

Dimensions under w, d and h are actual to the nearest 1/16"

24'' Wide 50'' and 64'' Tower Internal Dimensions

- Box and M drawer height: 45/16"
- Box and M drawer width: 121/16'
- Box and M drawer depth: 183/8'
- File drawer height: 91/4'
- File drawer width: 121/16"
- File drawer depth: 183/8"
- Wide drawer height: 9%16"
- Wide drawer width: 20<sup>3</sup>/<sub>4</sub>"
- Wide drawer depth: 227/8"

Note: All towers are configured from the top down with standard combinations of box and file

description	type	W	d	h	lock	pattern no.	P1	P2	P3
64" High, tower with two file drawers and door	left hand	23 7/8"	231/2"	63 5/16"	Y	CT3WSLH6424FFL	\$1,225.	\$1,348.	\$1,414.
and wardrobe (left hand shown)	right hand	237/8"	231/2"	63 5/16"	Y	CT3WSRH6424FFL	1,225.	1,348.	1,414.



 $64^{\prime\prime}$  High, tower with two box and one file drawer and door and wardrobe (left hand shown)

left hand	237/8''	$23^{1}/2''$	63 5/16"	Y	CT3WSLH6424BBFL	1,337.	1,471.	1,544.
right hand	237/8"	231/2"	635/16"	Y	CT3WSRH6424BBFL	1,337.	1,471.	1,544.



#### **Order Code**

#### Example: CT3SBLH6424BBFL-111 CT3 Calibre Storage Tower SB Side Acess Bookcase LH Left Hand Access 64 64" High 24 24" Wide В Box Drawer В Box Drawer F File Drawer L Locking 111 Black paint finish

Calibre Storage Towers are available with a seamless steel top option. To specify this option, place a "X" after the "L" within the pattern number and add \$100.00 list to the unit

# **Specification Information**

For non-locking towers, deduct \$60 from the list price for single door and double door units or \$75 list for units with wardobe. Substitute the "L" suffix with a "N" within the pattern number to designate a non-locking unit, example (CT3SLH6424BBFN)

"M" drawer consisting of a box drawer body with a file drawer head are available by substituting any two "B" or any one "F" character within the pattern number, example (CT3SLH6424MFN). Multiple "M" drawers may be specified providing they equal the total modules available.

A 6" drawer, behind a cupboard door is available by adding the numeral 1 to the end of the pattern number, example (CT3SLH6424BBFFL1).Note: 6" drawers behind doors are not available within the wardrobe portion of towers. Drawers behind doors can be specified with fronts painted in one of 6 accent colors. If an accent color is not selected the fronts will be painted black. Accent colors include, (MEY) Memo Yellow, (MRG) Marine Grey, (SFG) Seafoam Green, (REG) Robbins Egg Blue, (SSP) Sunset Pink and (KRD) Knoll Red.

# **Application Notes**

Hanging rails and other accessories are not included and must be ordered separately. Hanging rails are included with 24" and 30" wide lateral drawers only. (See Tower Accessories for pricing and order entry information)

Half depth adjustable shelves and coat hooks may be ordered separately allowing the cupboard area of 15", 24" and 30" wide towers to support binders as well as shorter coats. (See Tower Accessories for pricing and order entry information)

Single door towers: Include (2) locks

Double door towers: Include (2) locks

Wardrobe towers: Include (3) locks

15" wide Side Access Bookase and Display towers: Include (1) lock

24" wide Side Access Bookcase and Display towers: Include (2) locks

# **Critical Dimensions**

Dimensions under w, d and h are actual to the nearest 1/16"

24'' Wide 50'' and 64'' Tower Internal Dimensions

- Box and M drawer height: 45/16"
- Box and M drawer width: 121/16"
- Box and M drawer depth: 183/8"
- File drawer height: 91/4' File drawer width: 121/16"
- File drawer depth: 183/8"
- Wide drawer height: 9%16"
- Wide drawer width: 203/4"
- Wide drawer depth: 227/8"

Note: All towers are configured from the top down with standard combinations of box and file

description	type	w	d	h	lock	pattern no.	P1	P2	Р3
64" High, tower with one box and two file drawers	left hand	237/8"	23 1/2"	635/16"	Y	CT3WSLH6424BFFL	\$1,359.	\$1,495.	\$1,570.
and door and wardrobe (left hand shown)	right hand	237/8"	231/2"	635/16"	Y	CT3WSRH6424BFFL	1.359.	1.495.	1.570.



64" High, tower with three file drawers and door and wardrobe (left hand shown)

left hand	237/8"	231/2"	635/16"	Y	CT3WSLH6424FFFL	1,354.	1,489.	1,562.
right hand	237/8"	231/2"	635/16"	Y	CT3WSRH6424FFFL	1,354.	1,489.	1,562.



#### Order Code

#### Example: CT3SBLH6424BBFL-111 CT3 Calibre Storage Tower SB Side Acess Bookcase LH Left Hand Access 64 64" High 24 24" Wide В Box Drawer В Box Drawer F File Drawer L Locking 111 Black paint finish

Calibre Storage Towers are available with a seamless steel top option. To specify this option, place a "X" after the "L" within the pattern number and add \$100.00 list to the unit price.

# Specification Information

For non-locking towers, deduct \$60 from the list price for single door and double door units or \$75 list for units with wardobe. Substitute the "L" suffix with a "N" within the pattern number to designate a non-locking unit, example (CT3SLH6424BBFN)

"M" drawer consisting of a box drawer body with a file drawer head are available by substituting any two "B" or any one "F" character within the pattern number, example (CT3SLH6424MFN). Multiple "M" drawers may be specified providing they equal the total modules available.

A 6" drawer, behind a cupboard door is available by adding the numeral 1 to the end of the pattern number, example (CT3SLH6424BBFFL1).Note: 6" drawers behind doors are not available within the wardrobe portion of towers. Drawers behind doors can be specified with fronts painted in one of 6 accent colors. If an accent color is not selected the fronts will be painted black. Accent colors include, (MEY) Memo Yellow, (MRG) Marine Grey, (SFG) Seafoam Green, (REG) Robbins Egg Blue, (SSP) Sunset Pink and (KRD) Knoll Red.

# **Application Notes**

Hanging rails and other accessories are not included and must be ordered separately. Hanging rails are included with 24" and 30" wide lateral drawers only. (See Tower Accessories for pricing and order entry information)

Half depth adjustable shelves and coat hooks may be ordered separately allowing the cupboard area of 15", 24" and 30" wide towers to support binders as well as shorter coats. (See Tower Accessories for pricing and order entry information)

Single door towers: Include (2) locks

Double door towers: Include (2) locks

Wardrobe towers: Include (3) locks

15" wide Side Access Bookase and Display towers: Include (1) lock

24" wide Side Access Bookcase and Display towers: Include (2) locks

# **Critical Dimensions**

Dimensions under  $\boldsymbol{w},\,\boldsymbol{d}$  and  $\boldsymbol{h}$  are actual to the nearest  $^{1}\!\!/_{16}{''}$ 

24'' Wide 50'' and 64'' Tower Internal Dimensions

- Box and M drawer height: 45/16"
- Box and M drawer width: 121/16"
- Box and M drawer depth: 183/8"
- File drawer height: 91/4"
- File drawer width: 12 1/16"
- File drawer depth: 18<sup>3</sup>/8"
- Wide drawer height: 9%16"
   Wide drawer width: 203/4"
- Wide drawer width: 20<sup>3</sup>/<sub>4</sub>"
- Wide drawer depth: 22<sup>7</sup>/8"

**Note:** All towers are configured from the top down with standard combinations of box and file drawers

description	type	W	d	h	lock	pattern no.	P1	P2	Р3
64" High, tower with two box and two file drawers	left hand	23 7/8"	23 1/2"	63 5/16"	Y	CT3WSLH6424BBFFL	\$1,482.	\$1,631.	\$1,711.
and door and wardrobe (left hand shown)	right hand	23 7/8"	23 1/2"	635/16"	Y	CT3WSRH6424BBFFL	1.482.	1.631.	1.711.



64" High, tower with four file drawers and door and wardrobe (left hand shown)

left hand	23 1/8"	23 1/2"	635/16"	Y	CT3WSLH6424FFFFL	1,498.	1,649.	1,732.
right hand	23 7/8"	231/2"	635/16"	Y	CT3WSRH6424FFFFL	1,498.	1,649.	1,732.



#### **Order Code**

#### Example: CT3SBLH6424BBFL-111 CT3 Calibre Storage Tower SB Side Acess Bookcase LH Left Hand Access 64 64" High 24 24" Wide В Box Drawer В Box Drawer F File Drawer L Locking 111 Black paint finish

Calibre Storage Towers are available with a seamless steel top option. To specify this option, place a "X" after the "L" within the pattern number and add \$100.00 list to the unit

# **Specification Information**

For non-locking towers, deduct \$60 from the list price for single door and double door units or \$75 list for units with wardobe. Substitute the "L" suffix with a "N" within the pattern number to designate a non-locking unit, example (CT3SLH6424BBFN)

"M" drawer consisting of a box drawer body with a file drawer head are available by substituting any two "B" or any one "F" character within the pattern number, example (CT3SLH6424MFN). Multiple "M" drawers may be specified providing they equal the total modules available.

A 6" drawer, behind a cupboard door is available by adding the numeral 1 to the end of the pattern number, example (CT3SLH6424BBFFL1).Note: 6" drawers behind doors are not available within the wardrobe portion of towers. Drawers behind doors can be specified with fronts painted in one of 6 accent colors. If an accent color is not selected the fronts will be painted black. Accent colors include, (MEY) Memo Yellow, (MRG) Marine Grey, (SFG) Seafoam Green, (REG) Robbins Egg Blue, (SSP) Sunset Pink and (KRD) Knoll Red.

# **Application Notes**

Hanging rails and other accessories are not included and must be ordered separately. Hanging rails are included with 24" and 30" wide lateral drawers only. (See Tower Accessories for pricing and order entry information)

Half depth adjustable shelves and coat hooks may be ordered separately allowing the cupboard area of 15", 24" and 30" wide towers to support binders as well as shorter coats. (See Tower Accessories for pricing and order entry information)

Single door towers: Include (2) locks

Double door towers: Include (2) locks

Wardrobe towers: Include (3) locks

15" wide Side Access Bookase and Display towers: Include (1) lock

24" wide Side Access Bookcase and Display towers: Include (2) locks

# **Critical Dimensions**

Dimensions under w, d and h are actual to the nearest 1/16"

24'' Wide 50'' and 64'' Tower Internal Dimensions

- Box and M drawer height: 45/16"
- Box and M drawer width: 121/16"
- Box and M drawer depth: 183/8"
- File drawer height: 91/4' File drawer width: 121/16"
- File drawer depth: 183/8"
- Wide drawer height: 9%16"
- Wide drawer width: 203/4"
- Wide drawer depth: 227/8"

Note: All towers are configured from the top down with standard combinations of box and file

description	type	W	d	h	lock	pattern no.	P1	P2	Р3
64" High, Side Access Bookcase with two file	left hand	237/8"	231/2"	63 5/16"	Y	CT3WSBLH6424FFL	\$1,311.	\$1,442.	\$1,515.
drawers with wardrobe (left hand shown)	right hand	237/8"	231/2"	635/16"	Y	CT3WSBRH6424FFL	1,311.	1,442.	1,515.



64" High, Side Access Bookcase with two box and one file drawer with wardrobe (left hand shown)

left hand	237/8"	$23^{1}/2''$	635/16"	Y	CT3WSBLH6424BBFL	1,375.	1,512.	1,587.
right hand	237/8"	231/2"	635/16"	Y	CT3WSBRH6424BBFL	1,375.	1,512.	1,587.



64" High Display tower with two file drawers and wardrobe (left hand shown)

lett hand	23 78"	23 1/2"	63 1/16"	Y	CT3WBDLH6424FFL	1,326.	1,459.	1,531.
right hand	237/8"	$23^{1}/2''$	635/16"	Y	CT3WBDRH6424FFL	1,326.	1,459.	1,531.



# Order Code

#### Example: CT3SBLH6424BBFL-111 CT3 Calibre Storage Tower SB Side Acess Bookcase LH Left Hand Access 64 64" High 24 24" Wide В Box Drawer В Box Drawer F File Drawer L Locking 111 Black paint finish

Calibre Storage Towers are available with a seamless steel top option. To specify this option, place a "X" after the "L" within the pattern number and add \$100.00 list to the unit price.

#### **Specification Information**

For non-locking towers, deduct \$60 from the list price for single door and double door units or \$75 list for units with wardobe. Substitute the "L" suffix with a "N" within the pattern number to designate a non-locking unit, example (CT3SLH6424BBFN)

"M" drawer consisting of a box drawer body with a file drawer head are available by substituting any two "B" or any one "F" character within the pattern number, example (CT3SLH6424MFN). Multiple "M" drawers may be specified providing they equal the total modules available.

A 6" drawer, behind a cupboard door is available by adding the numeral 1 to the end of the pattern number, example (CT3SLH6424BBFFL1).Note: 6" drawers behind doors are not available within the wardrobe portion of towers. Drawers behind doors can be specified with fronts painted in one of 6 accent colors. If an accent color is not selected the fronts will be painted black. Accent colors include, (MEY) Memo Yellow, (MRG) Marine Grey, (SFG) Seafoam Green, (REG) Robbins Egg Blue, (SSP) Sunset Pink and (KRD) Knoll Red.

# **Application Notes**

Hanging rails and other accessories are not included and must be ordered separately. Hanging rails are included with 24" and 30" wide lateral drawers only. (See Tower Accessories for pricing and order entry information)

Half depth adjustable shelves and coat hooks may be ordered separately allowing the cupboard area of 15", 24" and 30" wide towers to support binders as well as shorter coats. (See Tower Accessories for pricing and order entry information)

Single door towers: Include (2) locks

Double door towers: Include (2) locks

Wardrobe towers: Include (3) locks

15" wide Side Access Bookase and Display towers: Include (1) lock

24" wide Side Access Bookcase and Display towers: Include (2) locks

# **Critical Dimensions**

Dimensions under  $\boldsymbol{w},\,\boldsymbol{d}$  and  $\boldsymbol{h}$  are actual to the nearest  $^{1}\!\!/_{16}{''}$ 

24'' Wide 50'' and 64'' Tower Internal Dimensions

- Box and M drawer height: 45/16"
- Box and M drawer width: 121/16"
- Box and M drawer depth: 18<sup>3</sup>/8"
- File drawer height: 9<sup>1</sup>/<sub>4</sub>"
- File drawer width: 12 1/16"
- File drawer depth: 18<sup>3</sup>/8"
- Wide drawer height: 9%16"
- Wide drawer width: 20<sup>3</sup>/<sub>4</sub>"
- Wide drawer depth: 22<sup>7</sup>/8"

**Note:** All towers are configured from the top down with standard combinations of box and file

description	type	W	d	h	lock	pattern no.	P1	P2	Р3
64" High Display tower with two box and one file	left hand	23 7/8"	231/2"	635/16"	Y	CT3WBDLH6424BBFL	\$1,387.	\$1,525.	\$1,602.
drawer and wardrobe (left hand shown)	right hand	237/8"	231/2"	635/16"	Y	CT3WBDRH6424BBFL	1,387.	1,525.	1,602.



## Order Code

#### Example: CT3SBLH6424BBFL-111 CT3 Calibre Storage Tower SB Side Acess Bookcase LH Left Hand Access 64 64" High 24 24" Wide В Box Drawer В Box Drawer F File Drawer L Locking 111 Black paint finish

Calibre Storage Towers are available with a seamless steel top option. To specify this option, place a "X" after the "L" within the pattern number and add \$100.00 list to the unit price.

# Specification Information

For non-locking towers, deduct \$60 from the list price for single door and double door units or \$75 list for units with wardobe. Substitute the "L" suffix with a "N" within the pattern number to designate a non-locking unit, example (CT3SLH6424BBFN)

"M" drawer consisting of a box drawer body with a file drawer head are available by substituting any two "B" or any one "F" character within the pattern number, example (CT3SLH6424MFN). Multiple "M" drawers may be specified providing they equal the total modules available.

A 6" drawer, behind a cupboard door is available by adding the numeral 1 to the end of the pattern number, example (CT3SLH6424BBFFL1).Note: 6" drawers behind doors are not available within the wardrobe portion of towers. Drawers behind doors can be specified with fronts painted in one of 6 accent colors. If an accent color is not selected the fronts will be painted black. Accent colors include, (MEY) Memo Yellow, (MRG) Marine Grey, (SFG) Seafoam Green, (REG) Robbins Egg Blue, (SSP) Sunset Pink and (KRD) Knoll Red.

# **Application Notes**

Hanging rails and other accessories are not included and must be ordered separately. Hanging rails are included with 24" and 30" wide lateral drawers only. (See Tower Accessories for pricing and order entry information)

Half depth adjustable shelves and coat hooks may be ordered separately allowing the cupboard area of 15", 24" and 30" wide towers to support binders as well as shorter coats. (See Tower Accessories for pricing and order entry information)

Single door towers: Include (2) locks

Double door towers: Include (2) locks

Wardrobe towers: Include (3) locks

15" wide Side Access Bookase and Display towers: Include (1) lock

24" wide Side Access Bookcase and Display towers: Include (2) locks

# **Critical Dimensions**

Dimensions under  $\boldsymbol{w},\,\boldsymbol{d}$  and  $\boldsymbol{h}$  are actual to the nearest  $^{1}\!\!/_{16}{''}$ 

24" Wide 50" and 64" Tower Internal Dimensions

- Box and M drawer height: 45/16"
- Box and M drawer width: 12 1/16"
- Box and M drawer depth: 183/8"
- File drawer height: 91/4"
- File drawer width: 12 1/16"
- File drawer depth: 183/8"
- Wide drawer height: 9%16"
- Wide drawer width: 20<sup>3</sup>/<sub>4</sub>"
- Wide drawer depth: 227/8"
- **Note:** All towers are configured from the top down with standard combinations of box and file

rawers.

description	type	W	d	h	pattern no.	P1	P2	P3
50" High, Double Door tower with one wide		297/8"	231/2"	485/16"	CT3D5030WL	\$1,214.	\$1,336.	\$1,403.



drawer

50" High, Double Door tower with two wide 297/8" 231/2" 485/16" **CT3D5030WWL** 1,452. 1,598. 1,677.



50" High, tower with two file drawers and door 297/8" 231/2" 485/16" CT3WSLH5030FFL 1,259. 1,323. left hand 1,145. right hand and wardrobe (left hand shown) 297/8" 231/2" 485/16" 1,145. 1,259. CT3WSRH5030FFL 1,323.



## Order Code

#### Example: CT3WSLH5030BBFL-111 CT3 Calibre Storage Tower ws Wardobe and Single Door LH Left Hand Access 50 50" High 30" Wide 30 В Box Drawer В Box Drawer F File Drawer Locking 111 Black paint finish

Calibre Storage Towers are available with a seamless steel top option. To specify this option, place a "X" after the "L" within the pattern number and add \$100.00 list to the unit price.

#### **Specification Information**

For non-locking towers, deduct \$60 from the list price for single door and double door units or \$75 list for units with wardobe. Substitute the "L" suffix with a "N" within the pattern number to designate a non-locking unit, example (CT3WSLH5030BBFN)

"M" drawer consisting of a box drawer body with a file drawer head are available by substituting any two "B" or any one "F" character within the pattern number, example (CT3WSLH5030MFN). Multiple "M" drawers may be specified providing they equal the total modules available.

A 6" drawer, behind a cupboard door is available by adding the numeral 1 to the end of the pattern number, example (CT3SLH6424BBFFL1).Note: 6" drawers behind doors are not available within the wardrobe portion of towers. Drawers behind doors can be specified with fronts painted in one of 6 accent colors. If an accent color is not selected the fronts will be painted black. Accent colors include, (MEY) Memo Yellow, (MRG) Marine Grey, (SFG) Seafoam Green, (REG) Robbins Egg Blue, (SSP) Sunset Pink and (KRD) Knoll Red.

# **Application Notes**

Hanging rails and other accessories are not included and must be ordered separately. Hanging rails are included with 24" and 30" wide lateral drawers only. (See Tower Accessories for pricing and order entry information)

Half depth adjustable shelves and coat hooks may be ordered separately allowing the cupboard area of 15", 24" and 30" wide towers to support binders as well as shorter coats. (See Tower Accessories for pricing and order entry information)

Single door towers: Include (2) locks

Double door towers: Include (2) locks

Wardrobe towers: Include (3) locks

15" wide Side Access Bookase and Display towers: Include (1) lock

24" wide Side Access Bookcase and Display towers: Include (2) locks

# **Critical Dimensions**

Dimensions under  $\boldsymbol{w},\,\boldsymbol{d}$  and  $\boldsymbol{h}$  are actual to the nearest  $^{1}\!\!/_{16}{''}$ 

24'' Wide 50'' and 64'' Tower Internal Dimensions

- Box and M drawer height: 45/16"
- Box and M drawer width: 12<sup>1</sup>/16"
- Box and M drawer depth: 183/8"
- File drawer height: 9<sup>1</sup>/<sub>4</sub>"
- File drawer width: 12 1/16"
- File drawer depth: 183/8"
- Wide drawer height: 9%16"
- Wide drawer width: 20<sup>3</sup>/<sub>4</sub>"
- Wide drawer depth: 22<sup>7</sup>/8"

**Note:** All towers are configured from the top down with standard combinations of box and file drawers

description	type	w	d	h	pattern no.	P1	P2	Р3
50" High, tower with two box and one file drawer	left hand	297/8"	231/2"	485/16"	CT3WSLH5030BBFL	\$1,246.	\$1,372.	\$1,439.
and door and wardrobe (left hand shown)	right hand	297/8"	231/2"	485/16"	CT3WSRH5030BBFL	1.246.	1.372	1.439.



50" High, tower with one box and two file drawers	left hand	297/8"	231/2"	485/16"	CT3WSLH5030BFFL	1,256.	1,381.	1,451.
and door and wardrobe (left hand shown)	right hand	297/8"	231/2"	485/16"	CT3WSRH5030BFFL	1,256.	1,381.	1,451.
50" High, tower with two box and two file drawers and door and wardrobe (left hand shown)	left hand	297/8"	231/2"	485/16"	CT3WSLH5030BBFFL	1,363.	1,500.	1,575.



#### **Order Code**

#### Example: CT3WSLH5030BBFL-111 CT3 Calibre Storage Tower ws Wardobe and Single Door LH Left Hand Access 50 50" High 30" Wide 30 В Box Drawer В Box Drawer F File Drawer Locking 111 Black paint finish

Calibre Storage Towers are available with a seamless steel top option. To specify this option, place a "X" after the "L" within the pattern number and add \$100.00 list to the unit price.

# **Specification Information**

30" Wide Storage Towers

For non-locking towers, deduct \$60 from the list price for single door and double door units or \$75 list for units with wardobe. Substitute the "L" suffix with a "N" within the pattern number to designate a non-locking unit, example (CT3WSLH5030BBFN)

"M" drawer consisting of a box drawer body with a file drawer head are available by substituting any two "B" or any one "F" character within the pattern number, example (CT3WSLH5030MFN). Multiple "M" drawers may be specified providing they equal the total modules available.

A 6" drawer, behind a cupboard door is available by adding the numeral 1 to the end of the pattern number, example (CT3SLH6424BBFFL1).Note: 6" drawers behind doors are not available within the wardrobe portion of towers. Drawers behind doors can be specified with fronts painted in one of 6 accent colors. If an accent color is not selected the fronts will be painted black. Accent colors include, **(MEY)** Memo Yellow, (MRG) Marine Grey, (SFG) Seafoam Green, (REG) Robbins Egg Blue, (SSP) Sunset Pink and (KRD) Knoll Red.

# **Application Notes**

Hanging rails and other accessories are not included and must be ordered separately. Hanging rails are included with 24" and 30" wide lateral drawers only. (See Tower Accessories for pricing and order entry information)

Half depth adjustable shelves and coat hooks may be ordered separately allowing the cupboard area of 15", 24" and 30" wide towers to support binders as well as shorter coats. (See Tower Accessories for pricing and order entry information)

Single door towers: Include (2) locks

Double door towers: Include (2) locks

Wardrobe towers: Include (3) locks

15" wide Side Access Bookase and Display towers: Include (1) lock

24" wide Side Access Bookcase and Display towers: Include (2) locks

# **Critical Dimensions**

Dimensions under w, d and h are actual to the nearest 1/16"

24'' Wide 50'' and 64'' Tower Internal Dimensions

- Box and M drawer height: 45/16"
- Box and M drawer width: 121/16"
- Box and M drawer depth:  $18^{3}/8''$
- File drawer height: 91/4' File drawer width: 121/16"
- File drawer depth: 183/8"
- Wide drawer height: 9%16"
- Wide drawer width: 20<sup>3</sup>/<sub>4</sub>"
- Wide drawer depth: 227/8"

Note: All towers are configured from the top down with standard combinations of box and file

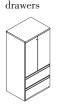
description	type	W	d	h	pattern no.	P1	P2	Р3
50" High, tower with three file drawers and door	left hand	297/8"	23 1/2"	48 5/16"	CT3WSLH5030FFFL	\$1,256.	\$1,381.	\$1,451.
and wardrobe (left hand shown)	right hand	297/8"	231/2"	485/16"	CT3WSRH5030FFFL	1,256.	1,381.	1,451.



64" High, Double Door tower with one wide  $29\frac{7}{8}$ "  $23\frac{1}{2}$ "  $63\frac{5}{16}$ " **CT3D6430WL** 1,274. 1,402. 1,471.



64" High, Double Door tower with two wide 29"/8" 23 1/2" 63 5/16" **CT3D6430WWL** 1,526. 1,680. 1,764.



#### **Order Code**

#### Example: CT3WSLH5030BBFL-111 CT3 Calibre Storage Tower ws Wardobe and Single Door LH Left Hand Access 50 50" High 30" Wide 30 В Box Drawer В Box Drawer F File Drawer Locking 111 Black paint finish

Calibre Storage Towers are available with a seamless steel top option. To specify this option, place a "X" after the "L" within the pattern number and add \$100.00 list to the unit price.

#### **Specification Information**

For non-locking towers, deduct \$60 from the list price for single door and double door units or \$75 list for units with wardobe. Substitute the "L" suffix with a "N" within the pattern number to designate a non-locking unit, example (CT3WSLH5030BBFN)

"M" drawer consisting of a box drawer body with a file drawer head are available by substituting any two "B" or any one "F" character within the pattern number, example (CT3WSLH5030MFN). Multiple "M" drawers may be specified providing they equal the total modules available.

A 6" drawer, behind a cupboard door is available by adding the numeral 1 to the end of the pattern number, example (CT3SLH6424BBFFL1).Note: 6" drawers behind doors are not available within the wardrobe portion of towers. Drawers behind doors can be specified with fronts painted in one of 6 accent colors. If an accent color is not selected the fronts will be painted black. Accent colors include, **(MEY)** Memo Yellow, (MRG) Marine Grey, (SFG) Seafoam Green, (REG) Robbins Egg Blue, (SSP) Sunset Pink and (KRD) Knoll Red.

# **Application Notes**

Hanging rails and other accessories are not included and must be ordered separately. Hanging rails are included with 24" and 30" wide lateral drawers only. (See Tower Accessories for pricing and order entry information)

Half depth adjustable shelves and coat hooks may be ordered separately allowing the cupboard area of 15", 24" and 30" wide towers to support binders as well as shorter coats. (See Tower Accessories for pricing and order entry information)

Single door towers: Include (2) locks

Double door towers: Include (2) locks

Wardrobe towers: Include (3) locks

15" wide Side Access Bookase and Display towers: Include (1) lock

24" wide Side Access Bookcase and Display towers: Include (2) locks

# **Critical Dimensions**

Dimensions under  $\boldsymbol{w},\,\boldsymbol{d}$  and  $\boldsymbol{h}$  are actual to the nearest  $^{1}\!\!/_{16}{''}$ 

24'' Wide 50'' and 64'' Tower Internal Dimensions

- Box and M drawer height: 45/16"
- Box and M drawer width: 121/16"
- Box and M drawer depth: 183/8"
- File drawer height: 91/4"
- File drawer width: 12 1/16"
- File drawer depth: 18<sup>3</sup>/8"
- Wide drawer height: 9%16"
- Wide drawer width: 20<sup>3</sup>/<sub>4</sub>"
- Wide drawer depth: 22<sup>7</sup>/8"

**Note:** All towers are configured from the top down with standard combinations of box and file

description	type	W	d	h	pattern no.	P1	P2	Р3
64" High, tower with two file drawers and door	left hand	297/8"	231/2"	635/16"	CT3WSLH6430FFL	\$1,225.	\$1,348.	\$1,414.
and wardrobe (left hand shown)	right hand	297/8"	23 1/2"	635/16"	CT3WSRH6430FFL	1.225.	1.348.	1.414.



64" High, tower with two box and one file drawer and door and wardrobe (left hand shown)

left hand	297/8"	$23^{1}/2''$	63 5/16"	CT3WSLH6430BBFL	1,313.	1,445.	1,518.
right hand	297/8"	231/2"	635/16"	CT3WSRH6430BBFL	1,313.	1,445.	1,518.



#### **Order Code**

#### Example: CT3WSLH5030BBFL-111 CT3 Calibre Storage Tower ws Wardobe and Single Door LH Left Hand Access 50 50" High 30" Wide 30 В Box Drawer В Box Drawer File Drawer Locking 111 Black paint finish

Calibre Storage Towers are available with a seamless steel top option. To specify this option, place a "X" after the "L" within the pattern number and add \$100.00 list to the unit price.

# **Specification Information**

30" Wide Storage Towers

For non-locking towers, deduct \$60 from the list price for single door and double door units or \$75 list for units with wardobe. Substitute the "L" suffix with a "N" within the pattern number to designate a non-locking unit, example (CT3WSLH5030BBFN)

"M" drawer consisting of a box drawer body with a file drawer head are available by substituting any two "B" or any one "F" character within the pattern number, example (CT3WSLH5030MFN). Multiple "M" drawers may be specified providing they equal the total modules available.

A 6" drawer, behind a cupboard door is available by adding the numeral 1 to the end of the pattern number, example (CT3SLH6424BBFFL1).Note: 6" drawers behind doors are not available within the wardrobe portion of towers. Drawers behind doors can be specified with fronts painted in one of 6 accent colors. If an accent color is not selected the fronts will be painted black. Accent colors include, **(MEY)** Memo Yellow, (MRG) Marine Grey, (SFG) Seafoam Green, (REG) Robbins Egg Blue, (SSP) Sunset Pink and (KRD) Knoll Red.

# **Application Notes**

Hanging rails and other accessories are not included and must be ordered separately. Hanging rails are included with 24" and 30" wide lateral drawers only. (See Tower Accessories for pricing and order entry information)

Half depth adjustable shelves and coat hooks may be ordered separately allowing the cupboard area of 15", 24" and 30" wide towers to support binders as well as shorter coats. (See Tower Accessories for pricing and order entry information)

Single door towers: Include (2) locks

Double door towers: Include (2) locks

Wardrobe towers: Include (3) locks

15" wide Side Access Bookase and Display towers: Include (1) lock

24" wide Side Access Bookcase and Display towers: Include (2) locks

# **Critical Dimensions**

Dimensions under w, d and h are actual to the nearest 1/16"

24'' Wide 50'' and 64'' Tower Internal Dimensions

- Box and M drawer height: 45/16"
- Box and M drawer width: 121/16"
- Box and M drawer depth: 183/8"
- File drawer height: 91/4' File drawer width: 121/16"
- File drawer depth: 183/8"
- Wide drawer height: 9%16"
- Wide drawer width: 20<sup>3</sup>/<sub>4</sub>"
- Wide drawer depth: 227/8"

Note: All towers are configured from the top down with standard combinations of box and file

description	type	W	d	h	pattern no.	P1	P2	P3
64" High, tower with one box and two file drawers	left hand	297/8"	23 1/2"	635/16"	CT3WSLH6430BFFL	\$1,330.	\$1,463.	\$1,536.
and door and wardrobe (left hand shown)	right hand	297/8"	231/2"	635/16"	CT3WSRH6430BFFL	1,330.	1,463.	1,536.



64" High, tower with three file drawers and door and wardrobe (left hand shown)

left hand	297/8"	$23^{1}/2''$	63 5/16"	CT3WSLH6430FFFL	1,324.	1,457.	1,528.
right hand	297/8"	23 1/2"	635/16"	CT3WSRH6430FFFL	1,324.	1,457.	1,528



#### **Order Code**

#### Example: CT3WSLH5030BBFL-111 CT3 Calibre Storage Tower ws Wardobe and Single Door LH Left Hand Access 50 50" High 30" Wide 30 В Box Drawer В Box Drawer F File Drawer Locking 111 Black paint finish

Calibre Storage Towers are available with a seamless steel top option. To specify this option, place a "X" after the "L" within the pattern number and add \$100.00 list to the unit price.

#### **Specification Information**

For non-locking towers, deduct \$60 from the list price for single door and double door units or \$75 list for units with wardobe. Substitute the "L" suffix with a "N" within the pattern number to designate a non-locking unit, example (CT3WSLH5030BBFN)

"M" drawer consisting of a box drawer body with a file drawer head are available by substituting any two "B" or any one "F" character within the pattern number, example (CT3WSLH5030MFN). Multiple "M" drawers may be specified providing they equal the total modules available.

A 6" drawer, behind a cupboard door is available by adding the numeral 1 to the end of the pattern number, example (CT3SLH6424BBFFL1).Note: 6" drawers behind doors are not available within the wardrobe portion of towers. Drawers behind doors can be specified with fronts painted in one of 6 accent colors. If an accent color is not selected the fronts will be painted black. Accent colors include, (MEY) Memo Yellow, (MRG) Marine Grey, (SFG) Seafoam Green, (REG) Robbins Egg Blue, (SSP) Sunset Pink and (KRD) Knoll Red.

# **Application Notes**

Hanging rails and other accessories are not included and must be ordered separately. Hanging rails are included with 24" and 30" wide lateral drawers only. (See Tower Accessories for pricing and order entry information)

Half depth adjustable shelves and coat hooks may be ordered separately allowing the cupboard area of 15", 24" and 30" wide towers to support binders as well as shorter coats. (See Tower Accessories for pricing and order entry information)

Single door towers: Include (2) locks

Double door towers: Include (2) locks

Wardrobe towers: Include (3) locks

15" wide Side Access Bookase and Display towers: Include (1) lock

24" wide Side Access Bookcase and Display towers: Include (2) locks

# **Critical Dimensions**

Dimensions under  $\boldsymbol{w},\,\boldsymbol{d}$  and  $\boldsymbol{h}$  are actual to the nearest  $^{1}\!\!/_{16}{''}$ 

24'' Wide 50'' and 64'' Tower Internal Dimensions

- Box and M drawer height: 4<sup>5</sup>/16"
- Box and M drawer width: 12<sup>1</sup>/16"
- Box and M drawer depth: 183/8"
- File drawer height: 91/4"
- File drawer width: 12 1/16"
- File drawer depth: 18<sup>3</sup>/8"
- Wide drawer height: 9%16"
- Wide drawer width: 20<sup>3</sup>/<sub>4</sub>"
- Wide drawer depth: 22<sup>7</sup>/8"

**Note:** All towers are configured from the top down with standard combinations of box and file drawers.

description	type	W	d	h	pattern no.	P1	P2	P3
64" High, tower with two box and two file drawers	left hand	297/8"	231/2"	635/16"	CT3WSLH6430BBFFL	\$1,436.	\$1,579.	\$1,658.
and door and wardrobe (left hand shown)	right hand	297/8"	231/2"	635/16"	CT3WSRH6430BBFFL	1,436.	1.579.	1.658.



64" High, tower with four file drawers and door and wardrobe (left hand shown)

left hand	297/8"	$23^{1}/2''$	63 5/16"	CT3WSLH6430FFFFL	1,452.	1,598.	1,677.
right hand	297/8"	231/2"	63 5/16"	CT3WSRH6430FFFFL	1,452.	1,598.	1,677.



#### **Order Code**

#### Example: CT3WSLH5030BBFL-111 CT3 Calibre Storage Tower ws Wardobe and Single Door LH Left Hand Access 50 50" High 30" Wide 30 В Box Drawer В Box Drawer F File Drawer Locking 111 Black paint finish

Calibre Storage Towers are available with a seamless steel top option. To specify this option, place a "X" after the "L" within the pattern number and add \$100.00 list to the unit price.

# **Specification Information**

For non-locking towers, deduct \$60 from the list price for single door and double door units or \$75 list for units with wardobe. Substitute the "L" suffix with a "N" within the pattern number to designate a non-locking unit, example (CT3WSLH5030BBFN)

"M" drawer consisting of a box drawer body with a file drawer head are available by substituting any two "B" or any one "F" character within the pattern number, example (CT3WSLH5030MFN). Multiple "M" drawers may be specified providing they equal the total modules available.

A 6" drawer, behind a cupboard door is available by adding the numeral 1 to the end of the pattern number, example (CT3SLH6424BBFFL1).Note: 6" drawers behind doors are not available within the wardrobe portion of towers. Drawers behind doors can be specified with fronts painted in one of 6 accent colors. If an accent color is not selected the fronts will be painted black. Accent colors include, (MEY) Memo Yellow, (MRG) Marine Grey, (SFG) Seafoam Green, (REG) Robbins Egg Blue, (SSP) Sunset Pink and (KRD) Knoll Red.

# **Application Notes**

Hanging rails and other accessories are not included and must be ordered separately. Hanging rails are included with 24" and 30" wide lateral drawers only. (See Tower Accessories for pricing and order entry information)

Half depth adjustable shelves and coat hooks may be ordered separately allowing the cupboard area of 15", 24" and 30" wide towers to support binders as well as shorter coats. (See Tower Accessories for pricing and order entry information)

Single door towers: Include (2) locks

Double door towers: Include (2) locks

Wardrobe towers: Include (3) locks

15" wide Side Access Bookase and Display towers: Include (1) lock

24" wide Side Access Bookcase and Display towers: Include (2) locks

# **Critical Dimensions**

Dimensions under w, d and h are actual to the nearest 1/16"

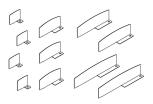
24'' Wide 50'' and 64'' Tower Internal Dimensions

- Box and M drawer height: 45/16"
- Box and M drawer width: 121/16"
- Box and M drawer depth: 183/8"
- File drawer height: 91/4' File drawer width: 121/16"
- File drawer depth: 183/8"
- Wide drawer height: 9%16"
- Wide drawer width: 20<sup>3</sup>/<sub>4</sub>"
- Wide drawer depth: 227/8"

Note: All towers are configured from the top down with standard combinations of box and file

Pedestal Drawer Divider Kit (For use in Calibratower or Calibratower or Calibratowers.)

Not intended for 3" drawers.)



File Drawer Divider Kit (For use with all Calibre/S2/Morrison front lateral file drawers with the exception of 3" high drawers) **DT3FDD** 396.

#### **Specification Information**

# DT3PDD Pedestal Drawer Dividers and DT3RTPedestal Drawer Reference Tablets are supported with a black painted finish standard. Select from 6 additional accent colors at no-charge. Accent colors are as follows: (Mey) Memo Yellow, (MRG) Marine Grey, (SFG) Seafoam Green, (REG) Robbins Egg Blue, (SSP) Sunset Pink and (KRD) Knoll Red.

Note: Only the DT3PDD, DT3FDD, DT3RT and DT3SDDdividers and Reference Tablets are available in accent colors, with the exception of tower marker boards which are supported in all accent colors with the exception of (KRD) Knoll Red.

#### **Application Notes**

The DT3PDD Pedestal Drawer Divider Kit is comprised of a series of magnetic fences that attach to the bottom of steel pedestal (Calibre and S2) pedestal drawer bodies to support space division. May also be used within S2 and Calibre Tower File and Box drawers. Each kit contains (4) 3" wide, (3) 6" wide, (2) 9" wide and (2) 12" wide dividers. Dividers are constructed from steel. DT3PDD dividers are not designed to work with 3" high lateral file or pedestal drawers.

The DT3FDD File Drawer Divider Kit is comprised of a series of magnetic fences that attach to the bottom of (Calibre/S2/Morrison Font) lateral file drawer bodies to support space division. Each kit contains (4) 3" wide, (3) 6" wide, (2) 9" wide, (2) 12" and (2) 15" dividers. Dividers are constructed from steel. DT3FDD dividers are not designed to work with 3" high lateral file or pedestal drawers.

The DT3SDD File Drawer Divider Kit is comprised of a series of magnetic fences that attach to the bottom of (Calibre/S2/Morrison Font) lateral file drawer bodies to support space division. Each kit contains (4) 3" wide, (3) 6" wide, (2) 9" wide, (2) 12" and (2) 15" dividers. Dividers are constructed from steel. DT3SDD dividers are are designed to work with 3" high lateral file or pedestal drawers.

Marker boards are intended for use within standard single door or wardobe towers with a cupboard door. Marker boards attach to the interior of cupboard doors. To determine the correct size marker board, first determine the drawer configuration of either a single door or wardrobe tower with a cupboard. Then match the configuration of drawers to the correct marker board description. (example) If you have a 50" high single door tower with (1) wide drawer, then you will specifiy a MB50W. Marker boards are finished in White, Seafoam Green, Marine Grey, Memo Yellow, Robbins Egg Blue or Sunset Pink.

Note: Worksurface Splice Plate Kits are intended for use with Side Access Bookcase and Display Towers only.

**Note:** 15" wide half depth shelves are suitable for use with 15" wide single door towers or within the wardobe portion of a 30" wide wardrobe tower.

description	type	W	d	h	pattern no.	list	P1	P2	Р3
File Drawer Divider Kit for 3" high lateral file drawers					DT3SDD	\$396.			
Pencil Tray (Calibre/Dividends/S2 pedestals and towers)					DS1PPT	31.			
Reference Tablet with Plexi Glass Cover (For use					DT3RT	92.			
with Calibre/S2 pedestals and towers)					DISKI	94.			



DT3PDD Pedestal Drawer Dividers and DT3RTPedestal Drawer Reference Tablets are supported with a black painted finish standard. Select from 6 additional accent colors at no-charge. Accent colors are as follows: (Mey) Memo Yellow, (MRG) Marine Grey, (SFG) Seafoam Green, (REG) Robbins Egg Blue, (SSP) Sunset Pink and (KRD) Knoll Red.

Note: Only the DT3PDD, DT3FDD, DT3RT and DT3SDDdividers and Reference Tablets are available in accent colors, with the exception of tower marker boards which are supported in all accent colors with the exception of (KRD) Knoll Red.

#### **Application Notes**

The DT3PDD Pedestal Drawer Divider Kit is comprised of a series of magnetic fences that attach to the bottom of steel pedestal (Calibre and S2) pedestal drawer bodies to support space division. May also be used within S2 and Calibre Tower File and Box drawers. Each kit contains (4) 3" wide, (3) 6" wide, (2) 9" wide and (2) 12" wide dividers. Dividers are constructed from steel. DT3PDD dividers are not designed to work with 3" high lateral file or pedestal drawers.

The DT3FDD File Drawer Divider Kit is comprised of a series of magnetic fences that attach to the bottom of (Calibre/S2/Morrison Font) lateral file drawer bodies to support space division. Each kit contains (4) 3" wide, (3) 6" wide, (2) 9" wide, (2) 12" and (2) 15" dividers. Dividers are constructed from steel. DT3FDD dividers are not designed to work with 3" high lateral file or pedestal drawers.

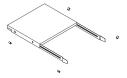
The DT3SDD File Drawer Divider Kit is comprised of a series of magnetic fences that attach to the bottom of (Calibre/S2/Morrison Font) lateral file drawer bodies to support space division. Each kit contains (4) 3" wide, (3) 6" wide, (2) 9" wide, (2) 12" and (2) 15" dividers. Dividers are constructed from steel. DT3SDD dividers are are designed to work with 3" high lateral file or pedestal drawers.

Marker boards are intended for use within standard single door or wardobe towers with a cupboard door. Marker boards attach to the interior of cupboard doors. To determine the correct size marker board, first determine the drawer configuration of either a single door or wardrobe tower with a cupboard. Then match the configuration of drawers to the correct marker board description. (example) If you have a 50" high single door tower with (1) wide drawer, then you will specifiy a MB50W. Marker boards are finished in White, Seafoam Green, Marine Grey, Memo Yellow, Robbins Egg Blue or Sunset Pink.

Note: Worksurface Splice Plate Kits are intended for use with Side Access Bookcase and Display Towers only.

Note: 15" wide half depth shelves are suitable for use with 15" wide single door towers or within the wardobe portion of a 30" wide wardrobe tower.

description	type	W	d	h	pattern no.	list	P1	P2	Р3
15" Wide Half Depth Shelf	Half Depth	15"	12"	3/4"	DT3HDS15	\$108.			



24" Wide Half Depth Shelf	Half Depth	24"	12"	3/4"	DT3HDS24	114.	
30" Wide Half Depth Shelf	Half Depth	30"	12"	3/4"	DT3HDS30	135.	

DT3PDD Pedestal Drawer Dividers and DT3RTPedestal Drawer Reference Tablets are supported with a black painted finish standard. Select from 6 additional accent colors at no-charge. Accent colors are as follows: (Mey) Memo Yellow, (MRG) Marine Grey, (SFG) Seafoam Green, (REG) Robbins Egg Blue, (SSP) Sunset Pink and (KRD) Knoll Red.

Note: Only the DT3PDD, DT3FDD, DT3RT and DT3SDDdividers and Reference Tablets are available in accent colors, with the exception of tower marker boards which are supported in all accent colors with the exception of (KRD) Knoll Red.

#### **Application Notes**

The DT3PDD Pedestal Drawer Divider Kit is comprised of a series of magnetic fences that attach to the bottom of steel pedestal (Calibre and S2) pedestal drawer bodies to support space division. May also be used within S2 and Calibre Tower File and Box drawers. Each kit contains (4) 3" wide, (3) 6" wide, (2) 9" wide and (2) 12" wide dividers. Dividers are constructed from steel. DT3PDD dividers are not designed to work with 3" high lateral file or pedestal drawers.

The DT3FDD File Drawer Divider Kit is comprised of a series of magnetic fences that attach to the bottom of (Calibre/S2/Morrison Font) lateral file drawer bodies to support space division. Each kit contains (4) 3" wide, (3) 6" wide, (2) 9" wide, (2) 12" and (2) 15" dividers. Dividers are constructed from steel. DT3FDD dividers are not designed to work with 3" high lateral file or pedestal drawers.

The DT3SDD File Drawer Divider Kit is comprised of a series of magnetic fences that attach to the bottom of (Calibre/S2/Morrison Font) lateral file drawer bodies to support space division. Each kit contains (4) 3" wide, (3) 6" wide, (2) 9" wide, (2) 12" and (2) 15" dividers. Dividers are constructed from steel. DT3SDD dividers are are designed to work with 3" high lateral file or pedestal drawers.

Marker boards are intended for use within standard single door or wardobe towers with a cupboard door. Marker boards attach to the interior of cupboard doors. To determine the correct size marker board, first determine the drawer configuration of either a single door or wardrobe tower with a cupboard. Then match the configuration of drawers to the correct marker board description. (example) If you have a 50" high single door tower with (1) wide drawer, then you will specifiy a MB50W. Marker boards are finished in White, Seafoam Green, Marine Grey, Memo Yellow, Robbins Egg Blue or Sunset Pink.

Note: Worksurface Splice Plate Kits are intended for use with Side Access Bookcase and Display Towers only.

**Note:** 15" wide half depth shelves are suitable for use with 15" wide single door towers or within the wardobe portion of a 30" wide wardrobe tower.

description	type	W	d	h	pattern no.	list	P1	P2	Р3
15" Wide Full Depth Shelf	Full Depth	15"	223/8"	1"	DT3FDS15	\$76.			
24" Wide Full Depth Shelf	Full Depth	24"	223/8"	1"	DT3FDS24	84.			
30" Wide Full Depth Shelf	Full Depth	30"	223/8"	1"	DT3FDS30	90.			

DT3PDD Pedestal Drawer Dividers and DT3RTPedestal Drawer Reference Tablets are supported with a black painted finish standard. Select from 6 additional accent colors at no-charge. Accent colors are as follows: (Mey) Memo Yellow, (MRG) Marine Grey, (SFG) Seafoam Green, (REG) Robbins Egg Blue, (SSP) Sunset Pink and (KRD) Knoll Red.

Note: Only the DT3PDD, DT3FDD, DT3RT and DT3SDDdividers and Reference Tablets are available in accent colors, with the exception of tower marker boards which are supported in all accent colors with the exception of (KRD) Knoll Red.

#### **Application Notes**

The DT3PDD Pedestal Drawer Divider Kit is comprised of a series of magnetic fences that attach to the bottom of steel pedestal (Calibre and S2) pedestal drawer bodies to support space division. May also be used within S2 and Calibre Tower File and Box drawers. Each kit contains (4) 3" wide, (3) 6" wide, (2) 9" wide and (2) 12" wide dividers. Dividers are constructed from steel. DT3PDD dividers are not designed to work with 3" high lateral file or pedestal drawers.

The DT3FDD File Drawer Divider Kit is comprised of a series of magnetic fences that attach to the bottom of (Calibre/S2/Morrison Font) lateral file drawer bodies to support space division. Each kit contains (4) 3" wide, (3) 6" wide, (2) 9" wide, (2) 12" and (2) 15" dividers. Dividers are constructed from steel. DT3FDD dividers are not designed to work with 3" high lateral file or pedestal drawers.

The DT3SDD File Drawer Divider Kit is comprised of a series of magnetic fences that attach to the bottom of (Calibre/S2/Morrison Font) lateral file drawer bodies to support space division. Each kit contains (4) 3" wide, (3) 6" wide, (2) 9" wide, (2) 12" and (2) 15" dividers. Dividers are constructed from steel. DT3SDD dividers are designed to work with 3" high lateral file or pedestal drawers.

Marker boards are intended for use within standard single door or wardobe towers with a cupboard door. Marker boards attach to the interior of cupboard doors. To determine the correct size marker board, first determine the drawer configuration of either a single door or wardrobe tower with a cupboard. Then match the configuration of drawers to the correct marker board description. (example) If you have a 50" high single door tower with (1) wide drawer, then you will specifiy a MB50W. Marker boards are finished in White, Seafoam Green, Marine Grey, Memo Yellow, Robbins Egg Blue or Sunset Pink.

Note: Worksurface Splice Plate Kits are intended for use with Side Access Bookcase and Display Towers only.

Note: 15" wide half depth shelves are suitable for use with 15" wide single door towers or within the wardobe portion of a 30" wide wardrobe tower.

description type w d h pattern no. list P1 P2 P3

Glass Shelf for Side Access Bookcase and Qty 2 shelves DT3GBCDS \$323.

Glass Shelf for Side Access Bookcase and Display Tower



Metal Shelf for Side Access Bookcase and Display Towers

Qty 2 Shelves

DT3MBCDS

177. 193.

204.



#### **Specification Information**

# DT3PDD Pedestal Drawer Dividers and DT3RTPedestal Drawer Reference Tablets are supported with a black painted finish standard. Select from 6 additional accent colors at no-charge. Accent colors are as follows: (Mey) Memo Yellow, (MRG) Marine Grey, (SFG) Seafoam Green, (REG) Robbins Egg Blue, (SSP) Sunset Pink and (KRD) Knoll Red.

Note: Only the DT3PDD, DT3FDD, DT3RT and DT3SDDdividers and Reference Tablets are available in accent colors, with the exception of tower marker boards which are supported in all accent colors with the exception of (KRD) Knoll Red.

#### **Application Notes**

The DT3PDD Pedestal Drawer Divider Kit is comprised of a series of magnetic fences that attach to the bottom of steel pedestal (Calibre and S2) pedestal drawer bodies to support space division. May also be used within S2 and Calibre Tower File and Box drawers. Each kit contains (4) 3" wide, (3) 6" wide, (2) 9" wide and (2) 12" wide dividers. Dividers are constructed from steel. DT3PDD dividers are not designed to work with 3" high lateral file or pedestal drawers.

The DT3FDD File Drawer Divider Kit is comprised of a series of magnetic fences that attach to the bottom of (Calibre/S2/Morrison Font) lateral file drawer bodies to support space division. Each kit contains (4) 3" wide, (3) 6" wide, (2) 9" wide, (2) 12" and (2) 15" dividers. Dividers are constructed from steel. DT3FDD dividers are not designed to work with 3" high lateral file or pedestal drawers.

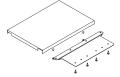
The DT3SDD File Drawer Divider Kit is comprised of a series of magnetic fences that attach to the bottom of (Calibre/S2/Morrison Font) lateral file drawer bodies to support space division. Each kit contains (4) 3" wide, (3) 6" wide, (2) 9" wide, (2) 12" and (2) 15" dividers. Dividers are constructed from steel. DT3SDD dividers are are designed to work with 3" high lateral file or pedestal drawers.

Marker boards are intended for use within standard single door or wardobe towers with a cupboard door. Marker boards attach to the interior of cupboard doors. To determine the correct size marker board, first determine the drawer configuration of either a single door or wardrobe tower with a cupboard. Then match the configuration of drawers to the correct marker board description. (example) If you have a 50" high single door tower with (1) wide drawer, then you will specifiy a MB50W. Marker boards are finished in White, Seafoam Green, Marine Grey, Memo Yellow, Robbins Egg Blue or Sunset Pink.

Note: Worksurface Splice Plate Kits are intended for use with Side Access Bookcase and Display Towers only.

**Note:** 15" wide half depth shelves are suitable for use with 15" wide single door towers or within the wardobe portion of a 30" wide wardrobe tower.

description	type	W	d	h	pattern no.	list	P1	P2	P3
Worksurface Splice Plate Kit for Display and Side					DT3WSP		\$118.	\$130.	\$136.
Access Bookcase Towers									



Marker board for 50" high single door tower with	MB50W 272.
1 wide file drawer	
Madaghanhand for 50" high single dangtanganith	MB50WW 253.
Marker board for 50" high single door tower with 2 wide file drawers	WID30VV VV 233.

DT3PDD Pedestal Drawer Dividers and DT3RTPedestal Drawer Reference Tablets are supported with a black painted finish standard. Select from 6 additional accent colors at no-charge. Accent colors are as follows: (Mey) Memo Yellow, (MRG) Marine Grey, (SFG) Seafoam Green, (REG) Robbins Egg Blue, (SSP) Sunset Pink and (KRD) Knoll Red.

Note: Only the DT3PDD, DT3FDD, DT3RT and DT3SDDdividers and Reference Tablets are available in accent colors, with the exception of tower marker boards which are supported in all accent colors with the exception of (KRD) Knoll Red.

#### **Application Notes**

The DT3PDD Pedestal Drawer Divider Kit is comprised of a series of magnetic fences that attach to the bottom of steel pedestal (Calibre and S2) pedestal drawer bodies to support space division. May also be used within S2 and Calibre Tower File and Box drawers. Each kit contains (4) 3" wide, (3) 6" wide, (2) 9" wide and (2) 12" wide dividers. Dividers are constructed from steel. DT3PDD dividers are not designed to work with 3" high lateral file or pedestal drawers.

The DT3FDD File Drawer Divider Kit is comprised of a series of magnetic fences that attach to the bottom of (Calibre/S2/Morrison Font) lateral file drawer bodies to support space division. Each kit contains (4) 3" wide, (3) 6" wide, (2) 9" wide, (2) 12" and (2) 15" dividers. Dividers are constructed from steel. DT3FDD dividers are not designed to work with 3" high lateral file or pedestal drawers.

The DT3SDD File Drawer Divider Kit is comprised of a series of magnetic fences that attach to the bottom of (Calibre/S2/Morrison Font) lateral file drawer bodies to support space division. Each kit contains (4) 3" wide, (3) 6" wide, (2) 9" wide, (2) 12" and (2) 15" dividers. Dividers are constructed from steel. DT3SDD dividers are are designed to work with 3" high lateral file or pedestal drawers.

Marker boards are intended for use within standard single door or wardobe towers with a cupboard door. Marker boards attach to the interior of cupboard doors. To determine the correct size marker board, first determine the drawer configuration of either a single door or wardrobe tower with a cupboard. Then match the configuration of drawers to the correct marker board description. (example) If you have a 50" high single door tower with (1) wide drawer, then you will specifiy a MB50W. Marker boards are finished in White, Seafoam Green, Marine Grey, Memo Yellow, Robbins Egg Blue or Sunset Pink.

**Note:** Worksurface Splice Plate Kits are intended for use with Side Access Bookcase and Display Towers only.

Note: 15" wide half depth shelves are suitable for use with 15" wide single door towers or within the wardobe portion of a 30" wide wardrobe tower.

description	type	W	d	h	pattern no.	list	P1	P2	Р3
Marker board for 50" high tower with 2 box and 1 file drawer or 2 file drawers					MB50FF	\$110.			
Marker board for $50''$ high tower with $1$ box and $2$ file drawers					MB50BFF	107.			
Marker board for 50" high tower with 3 file drawers					MB50FFF	102.			
Marker board for $64''$ high tower with 2 box and 1 file drawer or 2 file drawers					MB64FF	172.			
Marker board for 64" high tower with 1 box and 2 file drawers					MB64BFF	164.			

Knoll Red.

DT3PDD Pedestal Drawer Dividers and DT3RTPedestal Drawer Reference Tablets are supported with a black painted finish standard. Select from 6 additional accent colors at no-charge. Accent colors are as follows: (Mey) Memo Yellow, (MRG) Marine Grey, (SFG) Seafoam Green, (REG) Robbins Egg Blue, (SSP) Sunset Pink and (KRD)

Note: Only the DT3PDD, DT3FDD, DT3RT and DT3SDDdividers and Reference Tablets are available in accent colors, with the exception of tower marker boards which are supported in all accent colors with the exception of (KRD) Knoll Red.

#### **Application Notes**

The DT3PDD Pedestal Drawer Divider Kit is comprised of a series of magnetic fences that attach to the bottom of steel pedestal (Calibre and S2) pedestal drawer bodies to support space division. May also be used within S2 and Calibre Tower File and Box drawers. Each kit contains (4) 3" wide, (3) 6" wide, (2) 9" wide and (2) 12" wide dividers. Dividers are constructed from steel. DT3PDD dividers are not designed to work with 3" high lateral file or pedestal drawers.

The DT3FDD File Drawer Divider Kit is comprised of a series of magnetic fences that attach to the bottom of (Calibre/S2/Morrison Font) lateral file drawer bodies to support space division. Each kit contains (4) 3" wide, (3) 6" wide, (2) 9" wide, (2) 12" and (2) 15" dividers. Dividers are constructed from steel. DT3FDD dividers are not designed to work with 3" high lateral file or pedestal drawers.

The DT3SDD File Drawer Divider Kit is comprised of a series of magnetic fences that attach to the bottom of (Calibre/S2/Morrison Font) lateral file drawer bodies to support space division. Each kit contains (4) 3" wide, (3) 6" wide, (2) 9" wide, (2) 12" and (2) 15" dividers. Dividers are constructed from steel. DT3SDD dividers are are designed to work with 3" high lateral file or pedestal drawers.

Marker boards are intended for use within standard single door or wardobe towers with a cupboard door. Marker boards attach to the interior of cupboard doors. To determine the correct size marker board, first determine the drawer configuration of either a single door or wardrobe tower with a cupboard. Then match the configuration of drawers to the correct marker board description. (example) If you have a 50" high single door tower with (1) wide drawer, then you will specifiy a MB50W. Marker boards are finished in White, Seafoam Green, Marine Grey, Memo Yellow, Robbins Egg Blue or Sunset Pink.

Note: Worksurface Splice Plate Kits are intended for use with Side Access Bookcase and Display Towers only.

**Note:** 15" wide half depth shelves are suitable for use with 15" wide single door towers or within the wardobe portion of a 30" wide wardrobe tower.

# Calibre Tower Accessories

description	type	W	d	h	pattern no.	list	P1	P2	Р3
Marker board for 64" high tower with 3 file drawers					MB64FFF	\$155.			
Marker board for 64" high tower with 4 file					MB64FFFF	107.			
drawers									
Marker board for 64" high single door tower with 1 wide file drawer					MB64W	288.			
Marker board for 64" high single door tower with 2 wide file drawers					MB64WW	272.			

#### **Specification Information**

DT3PDD Pedestal Drawer Dividers and DT3RTPedestal Drawer Reference Tablets are supported with a black painted finish standard. Select from 6 additional accent colors at no-charge. Accent colors are as follows: (Mey) Memo Yellow, (MRG) Marine Grey, (SFG) Seafoam Green, (REG) Robbins Egg Blue, (SSP) Sunset Pink and (KRD) Knoll Red.

Note: Only the DT3PDD, DT3FDD, DT3RT and DT3SDDdividers and Reference Tablets are available in accent colors, with the exception of tower marker boards which are supported in all accent colors with the exception of (KRD) Knoll Red.

#### **Application Notes**

The DT3PDD Pedestal Drawer Divider Kit is comprised of a series of magnetic fences that attach to the bottom of steel pedestal (Calibre and S2) pedestal drawer bodies to support space division. May also be used within S2 and Calibre Tower File and Box drawers. Each kit contains (4) 3" wide, (3) 6" wide, (2) 9" wide and (2) 12" wide dividers. Dividers are constructed from steel. DT3PDD dividers are not designed to work with 3" high lateral file or pedestal drawers.

The DT3FDD File Drawer Divider Kit is comprised of a series of magnetic fences that attach to the bottom of (Calibre/S2/Morrison Font) lateral file drawer bodies to support space division. Each kit contains (4) 3" wide, (3) 6" wide, (2) 9" wide, (2) 12" and (2) 15" dividers. Dividers are constructed from steel. DT3FDD dividers are not designed to work with 3" high lateral file or pedestal drawers.

The DT3SDD File Drawer Divider Kit is comprised of a series of magnetic fences that attach to the bottom of (Calibre/S2/Morrison Font) lateral file drawer bodies to support space division. Each kit contains (4) 3" wide, (3) 6" wide, (2) 9" wide, (2) 12" and (2) 15" dividers. Dividers are constructed from steel. DT3SDD dividers are are designed to work with 3" high lateral file or pedestal drawers.

Marker boards are intended for use within standard single door or wardobe towers with a cupboard door. Marker boards attach to the interior of cupboard doors. To determine the correct size marker board, first determine the drawer configuration of either a single door or wardrobe tower with a cupboard. Then match the configuration of drawers to the correct marker board description. (example) If you have a 50" high single door tower with (1) wide drawer, then you will specifiy a MB50W. Marker boards are finished in White, Seafoam Green, Marine Grey, Memo Yellow, Robbins Egg Blue or Sunset Pink.

Note: Worksurface Splice Plate Kits are intended for use with Side Access Bookcase and Display Towers only.

**Note:** 15" wide half depth shelves are suitable for use with 15" wide single door towers or within the wardobe portion of a 30" wide wardrobe tower.

description	type	W	d	h	pattern no.	list	P1	P2	Р3
Coat bar kit for 9" wide wardrobe					DT3CB9	\$102.			
Coat Bar Kit for 15" wide single door or 15" wide wardrobe					DT3CB15	107.			
Coat Bar for 24" wide single door tower					DT3CB24	114.			
Coat Bar for 30" wide single door tower					DT3CB30	126.			

DT3PDD Pedestal Drawer Dividers and DT3RTPedestal Drawer Reference Tablets are supported with a black painted finish standard. Select from 6 additional accent colors at no-charge. Accent colors are as follows: (Mey) Memo Yellow, (MRG) Marine Grey, (SFG) Seafoam Green, (REG) Robbins Egg Blue, (SSP) Sunset Pink and (KRD) Knoll Red.

Note: Only the DT3PDD, DT3FDD, DT3RT and DT3SDDdividers and Reference Tablets are available in accent colors, with the exception of tower marker boards which are supported in all accent colors with the exception of (KRD) Knoll Red.

#### **Application Notes**

The DT3PDD Pedestal Drawer Divider Kit is comprised of a series of magnetic fences that attach to the bottom of steel pedestal (Calibre and S2) pedestal drawer bodies to support space division. May also be used within S2 and Calibre Tower File and Box drawers. Each kit contains (4) 3" wide, (3) 6" wide, (2) 9" wide and (2) 12" wide dividers. Dividers are constructed from steel. DT3PDD dividers are not designed to work with 3" high lateral file or pedestal drawers.

The DT3FDD File Drawer Divider Kit is comprised of a series of magnetic fences that attach to the bottom of (Calibre/S2/Morrison Font) lateral file drawer bodies to support space division. Each kit contains (4) 3" wide, (3) 6" wide, (2) 9" wide, (2) 12" and (2) 15" dividers. Dividers are constructed from steel. DT3FDD dividers are not designed to work with 3" high lateral file or pedestal drawers.

The DT3SDD File Drawer Divider Kit is comprised of a series of magnetic fences that attach to the bottom of (Calibre/S2/Morrison Font) lateral file drawer bodies to support space division. Each kit contains (4) 3" wide, (3) 6" wide, (2) 9" wide, (2) 12" and (2) 15" dividers. Dividers are constructed from steel. DT3SDD dividers are designed to work with 3" high lateral file or pedestal drawers.

Marker boards are intended for use within standard single door or wardobe towers with a cupboard door. Marker boards attach to the interior of cupboard doors. To determine the correct size marker board, first determine the drawer configuration of either a single door or wardrobe tower with a cupboard. Then match the configuration of drawers to the correct marker board description. (example) If you have a 50" high single door tower with (1) wide drawer, then you will specifiy a MB50W. Marker boards are finished in White, Seafoam Green, Marine Grey, Memo Yellow, Robbins Egg Blue or Sunset Pink.

Note: Worksurface Splice Plate Kits are intended for use with Side Access Bookcase and Display Towers only.

**Note:** 15" wide half depth shelves are suitable for use with 15" wide single door towers or within the wardobe portion of a 30" wide wardrobe tower.

description type w d h pattern no. list P1 P2 P3

Drop Down Coat Hook for use in towers without a DT3DCH \$69.

Drop Down Coat Hook for use in towers without a standard wardrobe



Floor Cover for 9" Wide Wardrobe	<b>DT3FM9</b> 49.
Floor Cover for 15" Wide Wardrobe	<b>DT3FM15</b> 60.

#### **Specification Information**

DT3PDD Pedestal Drawer Dividers and DT3RTPedestal Drawer Reference Tablets are supported with a black painted finish standard. Select from 6 additional accent colors at no-charge. Accent colors are as follows: (Mey) Memo Yellow, (MRG) Marine Grey, (SFG) Seafoam Green, (REG) Robbins Egg Blue, (SSP) Sunset Pink and (KRD) Knoll Red.

Note: Only the DT3PDD, DT3FDD, DT3RT and DT3SDDdividers and Reference Tablets are available in accent colors, with the exception of tower marker boards which are supported in all accent colors with the exception of (KRD) Knoll Red.

#### **Application Notes**

The DT3PDD Pedestal Drawer Divider Kit is comprised of a series of magnetic fences that attach to the bottom of steel pedestal (Calibre and S2) pedestal drawer bodies to support space division. May also be used within S2 and Calibre Tower File and Box drawers. Each kit contains (4) 3" wide, (3) 6" wide, (2) 9" wide and (2) 12" wide dividers. Dividers are constructed from steel. DT3PDD dividers are not designed to work with 3" high lateral file or pedestal drawers.

The DT3FDD File Drawer Divider Kit is comprised of a series of magnetic fences that attach to the bottom of (Calibre/S2/Morrison Font) lateral file drawer bodies to support space division. Each kit contains (4) 3" wide, (3) 6" wide, (2) 9" wide, (2) 12" and (2) 15" dividers. Dividers are constructed from steel. DT3FDD dividers are not designed to work with 3" high lateral file or pedestal drawers.

The DT3SDD File Drawer Divider Kit is comprised of a series of magnetic fences that attach to the bottom of (Calibre/S2/Morrison Font) lateral file drawer bodies to support space division. Each kit contains (4) 3" wide, (3) 6" wide, (2) 9" wide, (2) 12" and (2) 15" dividers. Dividers are constructed from steel. DT3SDD dividers are are designed to work with 3" high lateral file or pedestal drawers.

Marker boards are intended for use within standard single door or wardobe towers with a cupboard door. Marker boards attach to the interior of cupboard doors. To determine the correct size marker board, first determine the drawer configuration of either a single door or wardrobe tower with a cupboard. Then match the configuration of drawers to the correct marker board description. (example) If you have a 50" high single door tower with (1) wide drawer, then you will specifiy a MB50W. Marker boards are finished in White, Seafoam Green, Marine Grey, Memo Yellow, Robbins Egg Blue or Sunset Pink.

Note: Worksurface Splice Plate Kits are intended for use with Side Access Bookcase and Display Towers only.

**Note:** 15" wide half depth shelves are suitable for use with 15" wide single door towers or within the wardobe portion of a 30" wide wardrobe tower.

description	type	W	d	h	lock	pattern no.	P1	P2	Р3
50" High Calibre Side Access Bookcase	left hand	237/8"	231/2"	485/16"	Y	CT3WSBLH5024PDDL	\$1,306.	\$1,437.	\$1,508.
Wardrobe Tower	right hand	237/8"	231/2"	48 5/16"	Y	CT3WSBRH5024PDDL	1,306.	1,437.	1,508.
3/10.5/10.5 drawer configuration									



50" High, Calibre Wardrobe Tower 3/10.5/10.5 drawer configuration

left hand	237/8''	$23^{1}/2''$	$48^{5}/_{16}''$	Y	CT3WSLH5024PDDL	1,278.	1,406.	1,476.
right hand	237/8"	231/2"	485/16"	Y	CT3WSRH5024PDDL	1,278.	1,406.	1,476.



#### Order Code

#### Example: CT3WSLH5030BBFL-111 CT3 Calibre Storage Tower ws Wardobe and Single Door LH Left Hand Access 50 50" High 30" Wide 30 В Box Drawer В Box Drawer F File Drawer Locking 111 Black paint finish

Calibre Storage Towers are available with a seamless steel top option. To specify this option, place a "X" after the "L" within the pattern number and add \$100.00 list to the unit price.

#### **Specification Information**

For non-locking towers, deduct \$60 from the list price for single door and double door units or \$75 list for units with wardobe. Substitute the "L" suffix with a "N" within the pattern number to designate a non-locking unit, example (CT3WSLH5030BBFN)

"M" drawer consisting of a box drawer body with a file drawer head are available by substituting any two "B" or any one "F" character within the pattern number, example (CT3WSLH5030MFN). Multiple "M" drawers may be specified providing they equal the total modules available.

A 6" drawer, behind a cupboard door is available by adding the numeral 1 to the end of the pattern number, example (CT3SLH6424BBFFL1).Note: 6" drawers behind doors are not available within the wardrobe portion of towers. Drawers behind doors can be specified with fronts painted in one of 6 accent colors. If an accent color is not selected the fronts will be painted black. Accent colors include, **(MEY)** Memo Yellow, (MRG) Marine Grey, (SFG) Seafoam Green, (REG) Robbins Egg Blue, (SSP) Sunset Pink and (KRD) Knoll Red.

# **Application Notes**

Hanging rails and other accessories are not included and must be ordered separately. Hanging rails are included with 24" and 30" wide lateral drawers only. (See Tower Accessories for pricing and order entry information)

Half depth adjustable shelves and coat hooks may be ordered separately allowing the cupboard area of 15", 24" and 30" wide towers to support binders as well as shorter coats. (See Tower Accessories for pricing and order entry information)

Single door towers: Include (2) locks

Double door towers: Include (2) locks

Wardrobe towers: Include (3) locks

15" wide Side Access Bookase and Display towers: Include (1) lock

24" wide Side Access Bookcase and Display towers: Include (2) locks

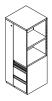
# **Critical Dimensions**

**Note:** All towers are configured from the top down with standard combinations of box and file drawers.

description	type	W	d	h	pattern no.	P1	P2	Р3
64" High, Calibre Wardrobe Tower	left hand	23 7/8"	231/2"	63 5/16"	CT3WSLH6424PDDL	\$1,447.	\$1,592.	\$1,671.
3/10.5/10.5 drawer configuration (right hand)	right hand	237/8"	231/2"	635/16"	CT3WSRH6424PDDL	1,447.	1,592.	1,671.



64" High Calibre Side Access Bookcase	left hand	237/8"	231/2"	635/16"	CT3WSBLH6424PDDL	1,386.	1,525.	1,601.
Wardrobe Tower	right hand	237/8"	$23^{1}/2''$	635/16"	CT3WSBRH6424PDDL	1,386.	1,525.	1,601.
3/10 5/10 5 drawer configuration								



#### **Order Code**

#### Example: CT3WSLH5030BBFL-111 CT3 Calibre Storage Tower ws Wardobe and Single Door LH Left Hand Access 50 50" High 30 30" Wide В Box Drawer В Box Drawer F File Drawer Locking 111 Black paint finish

Calibre Storage Towers are available with a seamless steel top option. To specify this option, place a "X" after the "L" within the pattern number and add \$100.00 list to the unit price.

#### **Specification Information**

For non-locking towers, deduct \$60 from the list price for single door and double door units or \$75 list for units with wardobe. Substitute the "L" suffix with a "N" within the pattern number to designate a non-locking unit, example (CT3WSLH5030BBFN)

"M" drawer consisting of a box drawer body with a file drawer head are available by substituting any two "B" or any one "F" character within the pattern number, example (CT3WSLH5030MFN). Multiple "M" drawers may be specified providing they equal the total modules available.

A 6" drawer, behind a cupboard door is available by adding the numeral 1 to the end of the pattern number, example (CT3SLH6424BBFFL1).Note: 6" drawers behind doors are not available within the wardrobe portion of towers. Drawers behind doors can be specified with fronts painted in one of 6 accent colors. If an accent color is not selected the fronts will be painted black. Accent colors include, **(MEY)** Memo Yellow, (MRG) Marine Grey, (SFG) Seafoam Green, (REG) Robbins Egg Blue, (SSP) Sunset Pink and (KRD) Knoll Red.

#### **Application Notes**

Hanging rails and other accessories are not included and must be ordered separately. Hanging rails are included with 24" and 30" wide lateral drawers only. (See Tower Accessories for pricing and order entry information)

Half depth adjustable shelves and coat hooks may be ordered separately allowing the cupboard area of 15", 24" and 30" wide towers to support binders as well as shorter coats. (See Tower Accessories for pricing and order entry information)

Single door towers: Include (2) locks

Double door towers: Include (2) locks

Wardrobe towers: Include (3) locks

15" wide Side Access Bookase and Display towers: Include (1) lock

24" wide Side Access Bookcase and Display towers: Include (2) locks

#### **Critical Dimensions**

**Note:** All towers are configured from the top down with standard combinations of box and file drawers.

Note: Drawer behind door list pricing is as follows: 1=\$250

description	type	W	d	h	pattern no.	P1	P2	Р3
64" High Calibre Side Access Display	left hand	23 7/8"	231/2"	635/16"	CT3WBDLH6424PDDL	\$1,397.	\$1,537.	\$1,614.
Wardrobe Tower	right hand	23 7/8"	231/2"	63 5/16"	CT3WBDRH6424PDDL	1,397.	1,537.	1,614.
3/10.5/10.5 drawer configuration								



#### Order Code

#### Example: CT3WSLH5030BBFL-111 CT3 Calibre Storage Tower ws Wardobe and Single Door LH Left Hand Access 50 50" High 30 30" Wide В Box Drawer В Box Drawer F File Drawer Locking 111 Black paint finish

Calibre Storage Towers are available with a seamless steel top option. To specify this option, place a "X" after the "L" within the pattern number and add \$100.00 list to the unit price.

#### **Specification Information**

For non-locking towers, deduct \$60 from the list price for single door and double door units or \$75 list for units with wardobe. Substitute the "L" suffix with a "N" within the pattern number to designate a non-locking unit, example (CT3WSLH5030BBFN)

"M" drawer consisting of a box drawer body with a file drawer head are available by substituting any two "B" or any one "F" character within the pattern number, example (CT3WSLH5030MFN). Multiple "M" drawers may be specified providing they equal the total modules available.

A 6" drawer, behind a cupboard door is available by adding the numeral 1 to the end of the pattern number, example (CT3SLH6424BBFFL1).Note: 6" drawers behind doors are not available within the wardrobe portion of towers. Drawers behind doors can be specified with fronts painted in one of 6 accent colors. If an accent color is not selected the fronts will be painted black. Accent colors include, (MEY) Memo Yellow, (MRG) Marine Grey, (SFG) Seafoam Green, (REG) Robbins Egg Blue, (SSP) Sunset Pink and (KRD) Knoll Red.

#### **Application Notes**

Hanging rails and other accessories are not included and must be ordered separately. Hanging rails are included with 24" and 30" wide lateral drawers only. (See Tower Accessories for pricing and order entry information)

Half depth adjustable shelves and coat hooks may be ordered separately allowing the cupboard area of 15", 24" and 30" wide towers to support binders as well as shorter coats. (See Tower Accessories for pricing and order entry information)

Single door towers: Include (2) locks

Double door towers: Include (2) locks

Wardrobe towers: Include (3) locks

15" wide Side Access Bookase and Display towers: Include (1) lock

24" wide Side Access Bookcase and Display towers: Include (2) locks

#### **Critical Dimensions**

**Note:** All towers are configured from the top down with standard combinations of box and file drawers.

Note: Drawer behind door list pricing is as follows: 1=\$250

## Calibre desk single pedestal - 24" deep

description	W	d	h	lock	pattern no.	P1	P2	P3
Single-pedestal desk	60"	24"	281/2"		CS1-6024(5)N	\$1,348.	\$1,398.	\$1,469.
	60"	24"	281/2"	Y	CS1-6024(5)L	1,372.	1,424.	1,496.
	66"	24"	281/2"		CS1-6624(5)N	1,379.	1,429.	1,501.
	66"	24"	281/2"	Y	CS1-6624(5)L +	1,403.	1,455.	1,529.
	72"	24"	281/2"		CS1-7224(5)N	1,411.	1,465.	1,538.
	72"	24"	281/2"	Y	CS1-7224(5)L +	1,438.	1,489.	1,564.

#### **Order Code**

Example:	CS1-6624(5)L-111 F
С	Calibre
S1	Single pedestal desk
66	66" wide
24	24" deep
5	Box/box/file
L	Lock
111	Paint - black
F	Laminate - pumice

#### **Specification Information**

To order, specify:

- 1. Pattern number
- 2. Pedestal options
- 3. Lock option
- 4. Paint finish
- 5. Laminate finish

The standard pedestal configuration for single pedestal desks is "5" box/box/file pedestal. For other configurations, substitute the appropriate pedestal codes and upcharges where necessary.

#### Pedestal upcharges:

#### **Application Notes**

Single pedestal desks are standard with one box/box/file pedestal matching the worksurface depth. For other drawer combinations, see Specification Information.

File drawers include hanging bars for side to side filing.

Desks will support Overdesk Units. See page 158.

See KnollKey lock program on page 175 for keying information.

#### Grommet:

Center rear grommet is standard on all preconfigured units. Finish is black, and includes cover.

#### Construction:

Worksurfaces are 1 1/4" thick, 3-ply solid construction, and are predrilled at all pedestal, end unit, and bracket locations.

## Calibre desk single pedestal - 30" deep

description	W	d	h	lock	pattern no.	P1	P2	P3
Single-pedestal desk	60"	30"	281/2"		CS1-6030(5)N	\$1,437.	\$1,489.	\$1,564.
	60"	30"	281/2"	Y	CS1-6030(5)L	1,462.	1,515.	1,591.
	66"	30"	281/2"		CS1-6630(5)N	1,472.	1,525.	1,600.
	66"	30"	281/2"	Y	CS1-6630(5)L +	1,498.	1,551.	1,629.
	72"	30"	281/2"		CS1-7230(5)N	1,507.	1,561.	1,639.
	72"	30"	281/2"	Y	CS1-7230(5)L +	1.532.	1.587.	1.666.

#### **Order Code**

Example:	CS1-7230(5)N-111 F
С	Calibre
S1	Single pedestal desk
72	72" wide
30	30" deep
5	Box/box/file
N	No lock
111	Paint - black
F	Laminate - pumice

#### Specification Information

To order, specify:

- 1. Pattern number
- 2. Pedestal options
- 3. Lock option
- 4. Paint finish
- 5. Laminate finish

The standard pedestal configuration for single pedestal desks is "5" box/box/file pedestal. For other configurations, substitute the appropriate pedestal codes and upcharges where necessary.

#### Pedestal upcharges:

 $\begin{array}{llll} \text{Order Code} & \text{Config.} & \text{Upcharge} \\ 6 & & 3/3/6/12 & \$74. \\ 7 & & 12/12 & -\$22. \\ \text{See page 16 for Calibre desk} \\ \text{finishes.} \end{array}$ 

#### **Application Notes**

Single pedestal desks are standard with one box/box/file pedestal matching the worksurface depth. For other drawer combinations, see Specification Information.

File drawers include hanging bars for side to side filing.

Desks will support Overdesk Units. See page 158.

#### Grommet:

Center rear grommet is standard on all preconfigured units. Finish is black, and includes cover.

See KnollKey lock program on page 175 for keying information.

#### Construction:

Worksurfaces are 1 1/4" thick, 3-ply solid construction, and are predrilled at all pedestal, end unit, and bracket locations.

## Calibre desk single pedestal - 36" deep

description	W	d	h	lock	pattern no.	P1	P2	P3
Single-pedestal desk	60"	36"	281/2"		CS1-6036(5)N	\$1,468.	\$1,521.	\$1,597.
	60"	36"	281/2"	Y	CS1-6036(5)L	1,496.	1,550.	1,627.
	66"	36"	281/2"		CS1-6636(5)N	1,499.	1,555.	1,632.
/。 /	66"	36"	281/2"	Y	CS1-6636(5)L	1,527.	1,583.	1,662.
	72"	36"	281/2"		CS1-7236(5)N	1,558.	1,613.	1,693.
	72"	36"	281/2"	Y	CS1-7236(5)I	1 586	1 640	1 799

#### Order Code

Example:	CS1-7236(5)N-111 F
С	Calibre
S1	Single pedestal desk
72	72" wide
36	36" deep
5	Box/box/file
N	No lock
111	Paint - black
F	Laminate - pumice

#### **Specification Information**

To order, specify:

- 1. Pattern number
- 2. Pedestal options
- 3. Lock option
- 4. Paint finish
- 5. Laminate finish

The standard pedestal configuration for single pedestal desks is "5" box/box/file pedestal. For other configurations, substitute the appropriate pedestal codes and upcharges where necessary.

#### Pedestal upcharges:

 $\begin{array}{llll} \text{Order Code} & \text{Config.} & \text{Upcharge} \\ 6 & 3/3/6/12 & \$74. \\ 7 & 12/12 & -\$22. \\ \text{See page 16 for Calibre desk} \\ \text{finishes.} \end{array}$ 

#### **Application Notes**

Single pedestal desks are standard with one box/box/file pedestal matching the worksurface depth. For other drawer combinations, see Specification Information.

File drawers include hanging bars for side to side filing.

Desks will support Overdesk Units. See page 158.

#### Grommet:

36"D desks include two 3" round black grommets with covers, located inside kneespace.

See KnollKey lock program on page 175 for keying information.

#### Construction:

Worksurfaces are 1 1/4" thick, 3-ply solid construction, and are predrilled at all pedestal, end unit, and bracket locations.

### Calibre desk $double\ pedestal$ - $24''\ deep$

description	W	d	h	lock	pattern no.	P1	P2	P3
Double-pedestal desk	60"	24"	281/2"		CD1-6024(5)(7)N	\$1,618.	\$1,683.	\$1,767.
	60"	24"	281/2"	Y	CD1-6024(5)(7)L	1,668.	1,735.	1,823.
	66"	24"	281/2"		CD1-6624(5)(7)N	1,648.	1,715.	1,801.
	66"	24''	$28^{1}/_{2}''$	Y	CD1-6624(5)(7)L +	1,699.	1,767.	1,855.
	72"	24"	281/2"		CD1-7224(5)(7)N	1,681.	1,749.	1,836.
	72"	24"	281/2"	Y	CD1-7224(5)(7)L +)	1,734.	1,801.	1,891.

#### **Order Code**

Example:	CD1-7224(5)(7)L-612 D
С	Calibre
D1	Double pedestal desk
72	72" wide
24	24" deep
5	Box/box/file
7	File/file
L	Lock
612	Paint - medium metallic
	grey
D	Laminate - Sand

#### **Specification Information**

To order, specify:

- 1. Pattern number
- 2. Pedestal options
- 3. Lock option
- 4. Paint finish
- 5. Laminate finish

The standard pedestal configuration for double pedestal desks is "5" box/box/file pedestal and "7" file/file pedestal. For other configurations, substitute the appropriate pedestal codes and upcharges where necessary.

#### Pedestal upcharges:

Order Code	Config.	Upcharge
5	6/6/12	\$ 0.
6	3/3/6/12	-\$44.
7	12/12	\$22.
8	3/6/15	-\$44.
See page 16 f	for Calibre	desk
finishes.		

#### **Application Notes**

Double pedestal desks are standard with one box/box/file pedestal and one file/file pedestal matching the worksurface depth. For other drawer combinations, see Specification Information.

File drawers include hanging bars for side to side filing.

 ${\it Desks will support Overdesk\ Units.}$ See page 158.

See KnollKey lock program on page 175 for keying information.

#### Grommet:

Center rear grommet is standard on all preconfigured units. Finish is black, and includes cover.

#### Construction:

Worksurfaces are 11/4" thick, 3-ply solid construction, and are predrilled at all pedestal, end unit, and bracket locations.

# Calibre desk double pedestal - 30'' deep

description	W	d	h	lock	pattern no.	P1	P2	P3
Double-pedestal desk	60"	30"	281/2"		CD1-6030(5)(7)N	\$1,711.	\$1,779.	\$1,868.
	60"	30"	281/2"	Y	CD1-6030(5)(7)L	1,761.	1,830.	1,921.
	66"	30"	281/2"		CD1-6630(5)(7)N	1,745.	1,813.	1,904.
	66"	30"	281/2"	Y	CD1-6630(5)(7)L +	1,796.	1,865.	1,959.
	72"	30"	281/2"		CD1-7230(5)(7)N	1,780.	1,851.	1,943.
	72"	30"	281/2"	Y	CD1-7230(5)(7)L +	1,831.	1,901.	1,995.

#### Order Code

Example:	CD1-7230(5)(7)N-612 G
С	Calibre
D1	Double pedestal desk
72	72" wide
30	30" deep
5	Box/box/file
7	File/file
N	No lock
612	Paint - medium metallic
	grey
G	Laminate - medium grey

#### **Specification Information**

To order, specify:

- 1. Pattern number
- 2. Pedestal options
- 3. Lock option
- 4. Paint finish
- 5. Laminate finish

The standard pedestal configuration for double pedestal desks is "5" box/box/file pedestal and "7" file/file pedestal. For other configurations, substitute the appropriate pedestal codes and upcharges where necessary.

#### Pedestal upcharges:

Order Code	Config.	Upcharge
5	6/6/12	\$ 0.
6	3/3/6/12	\$74.
7	12/12	-\$22.
See page 16 f	for Calibre	desk
finishes.		

#### **Application Notes**

Double pedestal desks are standard with one box/box/file pedestal and one file/file pedestal matching the worksurface depth. For other drawer combinations, see Specification Information.

File drawers include hanging bars for side to side filing.

Desks will support Overdesk Units. See page 158.

See KnollKey lock program on page 175 for keying information.

#### Grommet:

Center rear grommet is standard on all preconfigured units. Finish is black, and includes cover.

#### Construction:

Worksurfaces are 1 1/4" thick, 3-ply solid construction, and are predrilled at all pedestal, end unit, and bracket locations.

## Calibre desk double pedestal - 36" deep

description	W	d	h	lock	pattern no.	P1	P2	P3
Double-pedestal desk	60"	36"	281/2"		CD1-6036(5)(7)N	\$1,738.	\$1,806.	\$1,896.
	60"	36"	281/2"	Y	CD1-6036(5)(7)L	1,787.	1,857.	1,949.
/。	66"	36"	281/2"		CD1-6636(5)(7)N	1,769.	1,836.	1,928.
	66"	36"	281/2"	Y	CD1-6636(5)(7)L	1,821.	1,889.	1,984.
	72"	36"	281/2"		CD1-7236(5)(7)N	1,828.	1,898.	1,992.
	72"	36"	281/2"	Y	CD1-7236(5)(7)L	1,879.	1,948.	2,046.

#### **Order Code**

Example:	CD1-7236(5)(7)N-612 G
С	Calibre
D1	Double pedestal desk
72	72" wide
36	36" deep
5 7	Box/box/file
7	File/file
N	No lock
612	Paint - medium metallic
	grey
G	Laminate - medium grey

#### **Specification Information**

To order, specify:

- 1. Pattern number
- 2. Pedestal options
- 3. Lock option
- 4. Paint finish
- 5. Laminate finish

The standard pedestal configuration for double pedestal desks is "5" box/hox/file pedestal and "7" file/file pedestal. For other configurations, substitute the appropriate pedestal codes and upcharges where necessary.

#### Pedestal upcharges:

 $\begin{array}{llll} \text{Order Code} & \text{Config.} & \text{Upcharge} \\ 5 & 6/6/12 & \$ \ 0. \\ 6 & 3/3/6/12 & \$74. \\ 7 & 12/12 & -\$22. \\ \text{See page 16 for Calibre desk} \\ \text{finishes.} \end{array}$ 

#### **Application Notes**

36" deep double pedestal desks are standard with one box/box/file pedestal and one file/file pedestal. For other drawer combinations, see Specification Information.

 $36^{\prime\prime}\mathrm{D}$  desks have a  $6^{\prime\prime}$  overhang at the rear.

File drawers include hanging bars for side to side filing.

Desks will support Overdesk Units. See page 158.

See KnollKey lock program on page 175 for keying information.

#### Grommet.

36"D desks include two 3" round black grommets, located inside kneespace.

#### Construction:

Worksurfaces are 1 1/4" thick, 3-ply solid construction, and are predrilled at all pedestal, end unit, and bracket locations.

### Calibre desk return - 18" and 24" deep with end unit

description	W	d	h	pattern no.	P1	P2	P3
Returns with end unit	36"	18"	281/2"	CR1-3618	\$607.	\$624.	\$655.
	36"	24"	281/2"	CR1-3624	672.	692.	727.
	42"	18"	281/2"	CR1-4218	637.	655.	688.
	42"	24"	281/2"	CR1-4224	704.	725.	761.
	48"	18"	281/2"	CR1-4818	671.	691.	726.
	48"	24"	281/2"	CR1-4824	737.	759.	797.
	60"	18"	281/2"	CR1-6018	735.	753.	791.
	60"	24"	281/2"	CR1-6024	803	823	863

Order Co	ode	Specification Information	Application Notes		
Example: <b>CR1-4218-612 F</b>		To order, specify:	Returns include flat brackets for		
С	Calibre	1. Pattern number	attachment to desks or corner units.		
R1	Return	2. Paint finish	Construction:		
42	42" wide	3. Laminate finish	Worksurfaces are 1 1/4" thick, 3-ply		
18	18" deep	See page 9 for Calibre desk finishes.	solid construction, and are predrilled at all pedestal, end unit,		
612	Paint - medium metallic		and bracket locations.		
	grey		F 1 : 1011 1		
F	F Laminate - pumice		End units, and filler panels are painted steel.		
			Grommet: Center rear grommet is standard on all preconfigured units. Finish is black, and includes cover.		

### Calibre desk return - 18" and 24" deep with pedestal

description	W	d	h	lock	pattern no.	P1	P2	Р3
Returns with pedestal	36"	18"	281/2"		CR1-3618(7)N	\$845.	\$879.	\$922.
	36"	18"	281/2"	Y	CR1-3618(7)L	870.	904.	948.
	36"	24"	281/2"		CR1-3624(7)N	942.	976.	1,025.
	36"	24"	281/2"	Y	CR1-3624(7)L	968.	1,002.	1,053.
	42"	18"	281/2"		CR1-4218(7)N	878.	909.	953.
	42"	18"	281/2"	Y	CR1-4218(7)L	903.	935.	980.
	42"	24"	281/2"		CR1-4224(7)N	974.	1,010.	1,060.
	42"	24"	281/2"	Y	CR1-4224(7)L +)	1,000.	1,035.	1,087.
	48"	18"	281/2"		CR1-4818(7)N	910.	944.	992.
	48"	18"	281/2"	Y	CR1-4818(7)L	936.	970.	1,018.
	48"	24"	281/2"		CR1-4824(7)N	1,007.	1,043.	1,095.
	48"	24"	281/2"	Y	CR1-4824(7)L +	1,033.	1,069.	1,123.
	60"	18"	281/2"		CR1-6018(7)N	974.	1,008.	1,059.
	60"	18"	281/2"	Y	CR1-6018(7)L	1,000.	1,034.	1,086.
	60"	24"	281/2"	·	CR1-6024(7)N	1,072.	1,108.	1,164.
	60"	24"	281/2"	Y	CR1-6024(7)L	1,098.	1,133.	1,190.

#### **Order Code**

Example:	CR1-6024(7)L-612 L
С	Calibre
R1	Return
60	60" wide
24	24" deep
7	File/file
L	Lock
612	Paint - medium metallic
	grey
L	Laminate - light grey

#### **Specification Information**

To order, specify:

- 1. Pattern number
- 2. Pedestal options
- 3. Lock option
- 4. Paint finish
- 5. Laminate finish

The standard pedestal configuration for returns with pedestal is "7" file/file pedestal. For other configurations, substitute the appropriate pedestal codes and upcharges where necessary.

#### Pedestal upcharges:

Config. 6/6/12 Upcharge \$21. Order Code 6(24" only) 3/3/6/12 \$65. 8(24" only) 3/6/15 See page 16 for Calibre desk finishes.

#### **Application Notes**

Returns with pedestal are standard with one file/file pedestal. For other drawer combinations, see Specification Information.

File drawers include hanging bars for side to side filing.

Returns include flat brackets for attachment to desks or corner units.

See KnollKey lock program on page 175 for keying information.

#### Grommet:

Center rear grommet is standard on all preconfigured units. Finish is black, and includes cover.

#### Construction:

Worksurfaces are 11/4" thick, 3-ply solid construction, and are predrilled at all pedestal, end unit, and bracket locations.

# Calibre desk bridge unit for "U" configuration 18" and 24" deep

description	W	d	h	lock	pattern no.	P1	P2	Р3
Bridge units	30"	18"	281/2"		CB1-3018	\$357.	\$362.	\$381.
	30"	24"	281/2"		CB1-3024	402.	408.	428.
	36"	18"	281/2"		CB1-3618	378.	383.	403.
	36"	24"	281/2"		CB1-3624	422.	427.	449.
	42"	18"	281/2"		CB1-4218	409.	414.	435.
	42"	24	281/2"		CB1-4224 +)	454.	460.	482.
	48"	18"	281/2"		CB1-4818	442.	450.	473.
	48"	24"	281/2"		CB1-4824	487.	494.	519.

#### **Application Notes Order Code Specification Information** Example: **CB1-4218-612 F** Bridge units include flat brackets To order, specify: for attachment to desks or corner С Calibre 1. Pattern number units. 2. Paint finish B1 Bridge unit 3. Laminate finish Grommet: 42 42" wide Center rear grommet is standard on See page 16 for Calibre desk 18 18'' deep all preconfigured units. Finish is finishes. 612 Paint - medium metallic black, and includes cover. grey Construction:Laminate - pumice Worksurfaces are 11/4" thick, 3-ply solid construction, and are predrilled at all pedestal, end unit, and bracket locations.

Filler panels are painted steel.

# Calibre desk credenza - 18" and 24" deep for "U" configurations with pedestals

description	W	d	h	lock	pattern no.	P1	P2	P3
Credenzas for "U" configurations	66"	18"	281/2"		CU1-6618(7)(7)N	\$1,753.	\$1,827.	\$1,918.
	66"	18"	281/2"	Y	CU1-6618(7)(7)L	1,779.	1,853.	1,945.
	66"	24"	281/2"		CU1-6624(7)(7)N	1,928.	2,008.	2,107.
	66"	24''	281/2"	Y	CU1-6624(7)(7)L	1,953.	2,033.	2,133.
	72"	18"	$28^{1}/2''$		CU1-7218(7)(7)N	1,786.	1,861.	1,954.
	72"	18"	281/2"	Y	CU1-7218(7)(7)L	1,812.	1,888.	1,983.
	72"	24"	281/2"		CU1-7224(7)(7)N	1,962.	2,042.	2,145.
	72"	24"	281/2"	Y	CU1-7224(7)(7)L	1,987.	2,067.	2,170.

#### Order Code

Example:	CU1-6624(7)(7)L-117 G
С	Calibre
U1	U credenza
66	66" wide
24	24" deep
7	File/file
7	File/file
L	Lock
117	Paint - soft grey
G	Laminate - medium grey

#### **Specification Information**

To order, specify:

- 1. Pattern number
- 2. Pedestal options
- 3. Lock option
- 4. Paint finish
- 5. Laminate finish

The standard pedestal configuration for U Credenzas is "77", two file/file pedestals. For other configurations, substitute the appropriate pedestal codes and upcharges where necessary.

#### Pedestal upcharges:

 $\begin{array}{lll} {\rm Order\ Code} & {\rm Config.} & {\rm Upcharge} \\ 5 & 6/6/12 & \$21. \\ 6(24''\ {\rm only}) & 3/3/6/12 & \$65. \\ 8(24''\ {\rm only}) & 3/6/15 & \$65. \\ {\rm See\ page\ 16\ for\ Calibre\ desk} \\ {\rm finishes.} \end{array}$ 

#### **Application Notes**

U credenzas are standard with two file/file pedestal. For other drawer combinations, see Specification Information.

File drawers include hanging bars for side to side filing.

Desks will support Overdesk Units. See page 158.

See KnollKey lock program on page 175 for keying information.

#### Grommet:

Center rear grommet is standard on all preconfigured units. Finish is black, and includes cover.

#### Construction:

Worksurfaces are 1 1/4" thick, 3-ply solid construction, and are predrilled at all pedestal, end unit, and bracket locations.

### VDT corners, rounded end worksurfaces and brackets

description	W	d	h	pattern no.	PI	P2	P3
VDT corner unit	36"	24"	281/2"	CV1-3624	\$984.	\$1,033.	\$1,085.
	42"	24"	281/2"	CV1-4224 +	1,058.	1,112.	1,167.
	48"	24"	281/2"	CV1-4824	1,149.	1,205.	1,265.

Rounded end worksurface





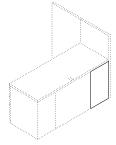
Support column	5"	_	27"	CB1-L26	143.	



T-shaped end unit 9" 30" 27 <sup>1</sup> / <sub>4</sub> " <b>CDE1-T30</b> 253. 266.
---



Desk integration bracket



15"	1 1/2"	271/4"	CB1-I18	140.	147.	155.
15"	1 1/2"	271/4"	CB1-I24	152.	159.	167.
15"	1 1/2"	271/4"	CB1-I30	158.	166.	174.

#### **Order Code**

# Example: CV1-3624-117 F C Calibre V1 VDT corner unit 36 36" width 24 24" depth 117 Soft grey paint F Pumice laminate

#### Specification Information

VDT corner unit: To order, specify:

- 1. Pattern number
- 2. Paint finish
- 3. Laminate finish

Rounded end worksurface: To order, specify:

- 1. Pattern number
- 2. Laminate finish

T-shaped end unit and desk integration bracket: To order, specify:

- 1. Pattern number
- 2. Paint color

See page 16 for Calibre desk finishes.

#### **Application Notes**

VDT corner units: Freestanding VDT corner units must have returns attached to both sides.

Rounded end worksurfaces: Calibre rounded end worksurfaces can be supported by a support column and T-shape end units or made into a desk with Calibre pedestals, end units and filler panels. Specify support components separately.

Rounded end tops with woodgrain laminate have a black 10mm T-mold edge.

Support column:

Used to support end of rounded end worksurface. Available in black only.

Desk integration bracket:
Can be used in place of a Calibre end unit when end of desk is modular with Morrison panel.
Maintains filler panel modularity while supporting desk end and allowing access to duplex receptacles in panel raceway.

### Calibre desk overdesk unit with pass through

description	W	d	h	lock	pattern no.	P1	P2	P3
Overdesk units with pass through	36"	13"	351/2"		COD2-36N	\$854.	\$896.	\$942.
	36"	13"	351/2"	Y	COD2-36L	903.	948.	996.
	42"	13"	351/2"		COD2-42N	903.	947.	995.
	42"	13"	351/2"	Y	COD2-42L	953.	1,001.	1,052.
	48"	13"	351/2"		COD2-48N	953.	1,001.	1,052.
	48"	13"	351/2"	Y	COD2-48L	1,003.	1,055.	1,107.
	60"	13"	351/2"		COD2-60N	1,003.	1,055.	1,107.
	60"	13"	351/2"	Y	COD2-60L	1,104.	1,160.	1,218.
	66"	13"	351/2"		COD2-66N	1,054.	1,107.	1,162.
Say Just of	66"	13"	351/2"	Y	COD2-66L + <del>)</del>	1,155.	1,213.	1,273.
	72"	13"	351/2"		COD2-72N	1,104.	1,160.	1,218.
	72"	13"	351/2"	Y	COD2-72L +	1,205.	1,266.	1,329.
Overhead lock retrofit kit					DSIOHL	46.		
Vertical dividers (6)					CO1-VD	127.	134.	140.



$\sim$	rdei	. ~.	- 4-
U	ruei		Jue

# Example: COD2-72L-612 C Calibre OD2 Overdesk unit 72 72" wide L Lock 612 Medium metallic grey

#### Specification Information

To order, specify:

- 1. Pattern number
- 2. Lock options
- 3. Paint finish

See page 16 for Calibre desk finishes.

#### **Application Notes**

Overdesk Units can be used over desks or credenzas alone, or a combination of desks, credenzas, returns, and corner units. Spans of greater than 72" require two units. Not for use with 36"D desks.

Overdesk units include overhead and 2 stanchions. Order privacy screens on page 160.

Overdesk units must be modular with worksurfaces.

Overall height of Overdesk Units, when mounted on Calibre Desk components, is compatible with 64" Morrison panels. Task lights are not included. See page 151.

Overdesk stanchions include a concealed vertical wire manager, and slots for Orchestra load bars.

36"-48" overdesks have a single door; 60" - 72" units have two doors.

66" Overdesk ships with one 30" and one 36" door. Either door can be placed on either side of cabinet (30" on left, 30" on right).

Construction: Stanchions and overheads are painted steel.

Calibre overdesk units ordered without locks include black lock plug in each door to allow for lock retrofit.

Two lock retrofit kits are required for each 60", 66" and 72" unit.

See KnollKey lock program on page 175 for keying information.

### Calibre desk overdesk unit with pass through and touchdown hinge mechanism

description	W	d	h	lock	pattern no.	P1	P2	P3
Overdesk units with pass through	36"	13"	351/2"		COD2-36EN	\$1,023.	\$1,066.	\$1,111.
	36"	13"	351/2"	Y	COD2-36EL	1,071.	1,118.	1,166.
	42"	13"	351/2"		COD2-42EN	1,071.	1,116.	1,165.
	42"	13"	351/2"	Y	COD2-42EL	1,124.	1,172.	1,220.
	48"	13"	351/2"		COD2-48EN	1,124.	1,172.	1,220.
	48"	13"	351/2"	Y	COD2-48EL	1,174.	1,223.	1,277.
	60"	13"	351/2"		COD2-60EN	1,342.	1,394.	1,447.
	60"	13"	351/2"	Y	COD2-60EL	1,444.	1,500.	1,558.
	66"	13"	351/2"		COD2-66EN	1,393.	1,447.	1,502.
Say Jacob	66"	13"	351/2"	Y	COD2-66EL	1,495.	1,553.	1,613.
	72"	13"	351/2"		COD2-72EN	1,444.	1,500.	1,558.
	72"	13"	351/2"	Y	COD2-72EL	1,543.	1,605.	1,667.
Overhead lock retrofit kit					DS10HL	46.		
Vertical dividers (6)					CO1-VD	127.	134.	141.



#### Order Code

# Example: COD2-72EL-612 C Calibre OD2 Overdesk unit 72 72" wide E Touchdown hinge L Lock 612 Medium metallic grey

#### Specification Information

To order, specify:

- 1. Pattern number
- 2. Lock options
- 3. Paint finish

See page 16 for Calibre desk finishes.

#### **Application Notes**

Overdesk Units can be used over desks or credenzas alone, or a combination of desks, credenzas, returns, and corner units. Spans of greater than 72" require two units. Not for use with 36"D desks.

Overdesk units include overhead and 2 stanchions. Order privacy screens on page 160.

Overdesk units must be modular with worksurfaces.

Overall height of Overdesk Units, when mounted on Calibre Desk components, is compatible with 64" Morrison panels. Task lights are not included. See page 151.

Overdesk stanchions include a concealed vertical wire manager, and slots for Orchestra load bars. 36''-48'' overdesks have a single door; 60''-72'' units have two doors.

66" Overdesk ships with one 30" and one 36" door. Either door can be placed on either side of cabinet (30" on left, 30" on right).

Construction: Stanchions and overheads are painted steel.

Calibre overdesk units ordered without locks include black lock plug in each door to allow for lock retrofit.

Two lock retrofit kits are required for each 60", 66" and 72" unit.

See KnollKey lock program on page 175 for keying information.

## Calibre desk privacy screens

description	W	h	worksurface w	pattern no.	grade 10	15	20	25	30	35	40	45
Privacy screen	18"	20"	30"	CSC3-A30	\$186.	\$193.	\$201.	\$205.	\$210.	\$215.	\$218.	\$224.
	24"	20"	36"	CSC3-A36	199.	205.	216.	219.	225.	230.	233.	239.
	30"	20"	42"	CSC3-A42	207.	212.	224.	228.	234.	239.	242.	248.
	36"	20"	48"	CSC3-A48	219.	226.	236.	241.	246.	250.	257.	264.
	42"	20"	54"	CSC3-A54	227.	234.	245.	249.	257.	262.	266.	272.
	48"	20"	60"	CSC3-A60	233.	240.	250.	257.	264.	268.	272.	278.
	54"	20"	66"	CSC3-A66 +	249.	258.	270.	275.	284.	288.	294.	300.
	60"	20"	72"	CSC3-A72 +)	261.	268.	279.	286.	294.	298.	303.	313.

#### **Order Code**

Example:	CSC3-A30
CSC3	Calibre screen
30	30" wide
T302	Smoke

#### **Specification Information**

To order privacy screens, specify:

- 1. Pattern number
- 2. Fabric selection

Fabric finish options for screen: See fabric selection on page 16.

See page 16 for Calibre desk finishes.

#### **Application Notes**

Privacy Screens:
Privacy screens can be used with overdesk units only.

Order screen width to match overall width of desk, or combination of worksurfaces.

Screens are tackable on both sides, and include a black PVC trim at the top to prevent fabric wear and soiling.

Screens include an integral wire manager that conceals cables wrapping around the rear of worksurfaces.

# alibre Desk

# Calibre desk 11/4" worksurfaces 18" deep

description	type	W	d	h	pattern no.	laminate
Straight worksurface, with grommets		30"	18"	1 1/4"	CW1-S3018-A	\$203.
		36"	18"	1 1/4"	CW1-S3618-A	216.
		42"	18"	1 1/4"	CW1-S4218-A	240.
		48"	18"	1 1/4"	CW1-S4818-A	266.
		60"	18"	1 1/4"	CW1-S6018-A	316.
·		66"	18"	1 1/4"	CW1-S6618-A	342.
		72"	18"	1 1/4"	CW1-S7218-A	366.
Straight worksurface, no grommets		30"	18"	1 1/4"	CW1-S3018-B	185.
		36"	18"	1 1/4"	CW1-S3618-B	197.
		42"	18"	1 1/4"	CW1-S4218-B	223.
		48"	18"	1 1/4"	CW1-S4818-B	247.
		60"	18"	1 1/4"	CW1-S6018-B	297.
•		66"	18"	1 1/4"	CW1-S6618-B	322.
		72"	18"	1 1/4"	CW1-S7218-B	348.
Worksurface reinforcements	For use with a 60" worksurface				CRB60	30.
worksurface removeements	For use with a 66" worksurface				CRB66	37.
	For use with a 72" worksurface				CRB72	43.

Order Code						
Example:	CW1-S3618-B G					
С	Calibre					
W1	Calibre worksurface					
	1 1/4" thick					
S	Straight					
36	36" wide					
18	18" deep					
В	No grommet					
G	Laminate - medium grey					

#### **Specification Information**

#### To order, specify:

1. Pattern number

2. Laminate finish

See page 16 for Calibre desk finishes.

#### Grommets/no grommets:

A worksurface include grommets
B worksurface does not include

grommets

#### **Application Notes**

18"D worksurfaces can be used as main worksurfaces, returns, bridge units, or credenza tops. They can be supported by end units, pedestals, or flat brackets.

#### ${\it Grommet:}$

Center rear grommet is standard on all preconfigured units. Finish is black, and includes cover.

#### Construction:

Worksurfaces are 1 1/4" thick, 3-ply solid construction, and are predrilled at all pedestal, end unit, and bracket locations.

Worksurface reinforcements are required when two end units are used to support a 60", 66", or 72" worksurface.

# Calibre desk 1½" worksurfaces 24" deep

description	type	W	d	h	pattern no.	laminate
Straight worksurface, with grommets		30"	24"	1 1/4"	CW1-S3024-A	\$239.
		36"	24"	1 1/4"	CW1-S3624-A	250.
		42"	24"	1 1/4"	CW1-S4224-A +	276.
		48"	24"	1 1/4"	CW1-S4824-A +	301.
		60"	24"	1 1/4"	CW1-S6024-A +)	352.
		66"	24"	1 1/4"	CW1-S6624-A +	378.
		72"	24"	1 1/4"	CW1-S7224-A	403.
Straight worksurface, no grommets		30"	24"	1 1/4"	CW1-S3024-B	221.
		36"	24"	1 1/4"	CW1-S3624-B	233.
		42"	24"	1 1/4"	CW1-S4224-B	259.
		48"	24"	1 1/4"	CW1-S4824-B	285.
		60"	24"	1 1/4"	CW1-S6024-B	333.
		66"	24"	1 1/4"	CW1-S6624-B	358.
		72"	24"	1 1/4"	CW1-S7224-B	384.
Worksurface reinforcements	For use with a 60" worksurface				CRB60	30.
	For use with a 66" worksurface				CRB66	37.
	For use with a 72" worksurface				CRB72	43.

Order Code		Specification Information	Application Notes		
	CW1-S3624-B D Calibre Calibre worksurface 1 '4" thick Straight 36" wide 24" deep No grommet Laminate - sand	To order, specify:  1. Pattern number 2. Laminate finish  See page 16 for Calibre desk finishes.  Grommets/no grommets:  A worksurface include grommets  B worksurface does not include grommets	24"D worksurfaces can be used as main worksurfaces, returns, bridge units, or credenza tops. They can be supported by end units, pedestals, or flat brackets.  Grommet: Center rear grommet is standard on all preconfigured units. Finish is black, and includes cover.  Construction: Worksurfaces are 1 '4" thick, 3-ply solid construction, and are predrilled at all pedestal, end unit, and bracket locations.  Worksurface reinforcements are required when two end units are used to support a 60", 66", or 72"		

# ibre Desk

# Calibre desk $1^{1/4}$ " worksurfaces 30" deep

description	type	W	d	h	pattern no.	laminate
Straight worksurface, with grommets		30"	30"	1 1/4"	CW1-S3030-A	\$264.
		36"	30"	1 1/4"	CW1-S3630-A	275.
		42"	30"	1 1/4"	CW1-S4230-A	300.
		48"	30"	1 1/4"	CW1-S4830-A +	325.
		60"	30"	1 1/4"	CW1-S6030-A +	377.
		66"	30"	1 1/4"	CW1-S6630-A +	402.
		72"	30"	1 1/4"	CW1-S7230-A +	427.
Straight worksurface, no grommets		30"	30"	1 1/4"	CW1-S3030-B	245.
		36"	30"	1 1/4"	CW1-S3630-B	258.
		42"	30"	1 1/4"	CW1-S4230-B	284.
		48"	30"	1 1/4"	CW1-S4830-B	308.
		60"	30"	1 1/4"	CW1-S6030-B	357.
		66"	30"	1 1/4"	CW1-S6630-B	383.
		72"	30"	1 1/4"	CW1-S7230-B	409.
W 1 C · C	E :1 (0) 1 f				ODDOO	20
Worksurface reinforcements	For use with a 60" worksurface				CRB60	30.
	For use with a 66" worksurface				CRB66	37.
	For use with a 72" worksurface				CRB72	43.

Example:	CW1-S3630-B G
С	Calibre
W1	Calibre worksurface 1 1/4" thick
S	Straight
36	36" wide
30	30" deep
В	No grommet
G	Laminate - medium grey

**Order Code** 

#### **Specification Information**

#### To order, specify:

- 1. Pattern number
- 2. Laminate finish

See page 16 for Calibre desk finishes.

#### Grommets/no grommets:

A worksurface include grommets
B worksurface does not

worksurface does not include grommets

#### **Application Notes**

30"D worksurfaces can be used as main worksurfaces, returns, bridge units, or credenza tops. They can be supported by end units, pedestals, or flat brackets.

#### Grommet:

Center rear grommet is standard on all preconfigured units. Finish is black, and includes cover.

#### Construction:

Worksurfaces are 1 1/4" thick, 3-ply solid construction, and are predrilled at all pedestal, end unit, and bracket locations.

Worksurface reinforcements are required when two end units are used to support a 60", 66", or 72" worksurface.

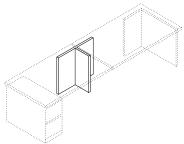
# Calibre desk 1½" worksurfaces 36" deep

description	type	w	d	h	pattern no.	laminate
Straight worksurface, with grommets		60"	36"	1 1/4"	CW1-S6036-A	\$416.
		66"	36"	1 1/4"	CW1-S6636-A	441.
·		72"	36"	1 1/4"	CW1-S7236-A	493.
Straight worksurface, no grommets		60"	36"	1 1/4"	CW1-S6036-B	400.
		66"	36"	1 1/4"	CW1-S6636-B	423.
		72"	36"	1 1/4"	CW1-S7236-B	474.
Worksurface reinforcements	For use with a 60" worksurface				CRB60	30.
	For use with a 66" worksurface				CRB66	37.
	For use with a 72" worksurface				CRB72	43.

Order Cod	de	Specification Information	Application Notes
C W1 S 72 36	CW1-S7236-A G Calibre Calibre worksurface 1 '/4" T Straight 72" wide 36" deep	To order, specify:  1. Pattern number  2. Laminate finish  See page 16 for Calibre desk finishes.  Grommets/no grommets:  A worksurface include	36"D worksurfaces can be used as main worksurfaces and can be supported by 30" end units or pedestals.  Grommet: 36"D worksurfaces feature two round grommets.  Construction:
<u>G</u>	Grommets  Laminate - medium grey	grommets B worksurface does not include grommets	Worksurfaces are 1 1/4" thick, 3-ply solid construction, and are predrilled at all pedestal, end unit, and bracket locations.  Worksurface reinforcements are required when two end units are used to support a 60", 66", or 72" worksurface.

### Calibre desk desk end unit

description	W	d	h	pattern no.	P1	P2	Р3	list price
End unit	15"	18"	271/4"	CDE1-18	\$253.	\$266.	\$278.	
	15"	24"	271/4"	CDE1-24 +)	277.	293.	307.	
	15"	30"	271/4"	CDE1-30 →	302.	318.	333.	
Intermediate end unit	30"	14"	271/4"	CDE1-I30	253.	266.	278.	



1544°					
Flat brackets for worksurface	3 1/2"	8"	_	CB1-F18	26.
	3 1/2"	14"	-	CB1-F24 + <del>)</del>	29.
	3 1/2"	20"	_	CB1-F30 +	32.
Wire management clips (10)				CB1-WC	28.



Order	Code
-------	------

#### Example: **CDE1-30 613** С Calibre DE1 End unit 30'' deep 30 613 Silver paint finish

#### **Specification Information**

To order, specify:

- 1. Pattern number
- 2. Lock options
- 3. Paint finish

See page 16 for Calibre desk finishes.

#### **Application Notes**

End units are available in 18'', 24''and 30" depths. For maximum planning flexibility, end units have an "L" design, allowing for interchangeable planning with Calibre pedestals. While only 1.5" thick at the user side, the rear of end units have the same 15" nominal dimension of pedestals.

Construction:

End units are painted steel.

Intermediate end unit: Allows free knee access when used in end-to-end worksurface spans. Replaces two standard end units and is modular with desk filler panels.

# Calibre desk filler panels

description	W	h	size	pattern no.	P1	P2	P3
Desk	18"	267/8"	48"	CF1-D48	\$132.	\$140.	\$147.
	30"	267/8"	60"	CF1-D60	149.	156.	164.
	36"	267/8"	66"	CF1-D66 +	156.	164.	172.
	42"	267/8"	72"	CF1-D72 + <del>)</del>	164.	173.	182.
Return	15"	267/8"	30"	CF1-R30	111.	116.	122.
	21"	267/8"	36"	CF1-R36	117.	125.	131.
	27"	267/8"	42"	CF1-R42 +)	126.	132.	139.
	33"	267/8"	48"	CF1-R48 +)	134.	141.	149.
	45"	267/8"	60"	CF1-R60 +)	149.	156.	164.
Bridge	30"	267/8"	30"	CF1-B30	111.	116.	122.
	36"	267/8"	36"	CF1-B36	117.	125.	131.
	42"	267/8"	42"	CF1-B42	126.	132.	139.
	48"	267/8"	48"	CF1-B48	134.	141.	149.
U-Credenza	21"	267/8"	66"	CF1-C66	117.	125.	131.
	27"	267/8"	72"	CF1-C72 +	126.	132.	139.

Order Code					
Example:	CF1-R42-612				
С	Calibre				
F1	Filler panel				
R	Return				
42	42" wide				
612	Medium metallic grev				

#### Specification Information

To order, specify:

- 1. Pattern number
- 2. Paint finish

See page 16 for Calibre desk finishes.

#### **Application Notes**

There are four versions of filler panels: desks, returns, bridges and U-credenzas. Calibre's design allows a single size of filler panel to be used for single pedestal, double pedestal, and double end panel desks of a given width.

When assembled, filler panels create a '/2" slot below the worksurface for wire management. Together with the central worksurface grommet, this allows for easy wire management without dedicating worksurfaces with right, left or center grommets.



<sup>\*</sup> Dimensions listed under W D H are actual to the nearest  $^1\!/16''$ 

Order	Code	

# Example: CL2-F26 C Calibre L2 Light F Standard task 26 26" width

#### **Specification Information**

To order, specify:

1. Pattern number

2. Paint finish All housings are black. For dimmer, add suffix (D) after the T or F in the pattern number (e.g. CL1-TD48N). Add suffix (NY) for

New York City installations.CL1-FD48- task lights with dimmer not available in New York City.

No dimmer available in city of Los Angeles.

For Chicago task lights, add CH suffix to pattern number and \$45. to list.

#### **Application Notes**

High efficiency lights include Octron \* lamp, 9' grounded cordset, batwing lens, rocker switch, and mounting hardware. Lens is tinted to distribute an average 60 foot candles over entire worksurface without glare.

Task lights include standard fluorescent warm white lamp, 9' grounded cordset, prismatic lens, rocker switch, and mounting hardware. They are to be used only with Calibre overheads.

Lights with dimmer include 3-position rocker switch.

Task lights include hardware to mount under Calibre overheads and shelves of width greater than fixture.

### Alpha-Numeric Index

pattern no. page	pattern no. pa	ge pattern no. pag	e pattern no. page
2B18C05 87		88 3C24X05 10	_
2B18C06 87	3B24C08	88 3C24X07 10	8 5Z4NB 64
2B18C07 87	3B24C10	89 3C24XP01 10	9 5Z4NG 64
2B18E05 87	3B24E05	88 3C24XP05 10	9 5Z4NN 64
2B18E06 87	3B24E06	88 3C24XP07 10	9 5Z4NP 66
2B18E07 87	3B24E07	88 3D24(C/A)05 10	5 5Z4SS 65
2B18W05 107	3B24E08	88 3D24(C/A)06 10	5 5Z6C2AS 65
2B18W07 107	3B24E10	89 3D24(C/A)07 10	5 5Z6C2FS 65
2B18X05 107	3B24W05	07 3D24(C/A)08 10	5 5Z6C2NM 65
2B18X07 107		07 3D24(C/A)09 10	5 5Z6C2NR 65
2B24C05 88		07 3DW4CC 9.	-
2B24C06 88		07 3DW4IDD 9.	-
2B24C07 88		91 <u>3DW6CC</u> 9.	
2B24C08 88		91 3DW6IDD 9	
2B24E05 88		91 3018(C/A)01 9	_
2B24E06 88		91 3018(C/A)05 9	_
2B24E07 88		91 3018(C/A)07 9	•
2B24E08 88		91 3018(C/A)P01 9	-
2B24W05 107		91 3018(C/A)P05 9	
2B24W07 107		91 3018(C/A)P07 9	
<u>2B24X05</u> 107		07 3018W01 11:	
2B24X07 107		$\frac{07}{07} = \frac{3018W05}{3018W07} = \frac{11}{11}$	
2B30C05 91		$\frac{07}{07} = \frac{3018W07}{3018WP01} = \frac{11}{11}$	
2B30C06 91		93 3018WP05 11	
2B30C07 91		93 3018WP07 11	
2B30E05 91		93 3018X01 11	
2B30E06 91		94 3018X05 11	
2B30E07 91		94 3018X07 11	
2B30W05 107		94 3018XP01 11	
2B30W07 107		08 3018XP05 11	-
2B30X05 107 2B30X07 107		08 3018XP07 11	-
2B30X07 107 2DW4CC 92		08 3024(C/A)01 10	
3A18C01 85		09 3024(C/A)05 10	
3A18C02 85		09 3024(C/A)06 10	
3A18C03 85		09 3O24(C/A)07 10	
3A18E01 85	3C18X01 1	08 3O24(C/A)08 10	
3A18E02 85	3C18X05 1	08 3O24(C/A)09 10	2 C2B5136 56
3A18E03 85	3C18X07 1	08 3O24(C/A)P01 10	3 C2B6330 56
3A24C01 86	3C18XP01 1	09 3O24(C/A)P05 10	3 C2B6336 56
3A24C02 86	3C18XP05 1	09 3O24(C/A)P06 10	3 C2C2730 41
3A24C03 86	3C18XP07 1	09 3O24(C/A)P07 10	4 C2C2730C 41
3A24C04 86	3C24(C/A)01	97 3O24(C/A)P08 10	4 C2C2730E 41
3A24E01 86	3C24(C/A)05	97 3O24(C/A)P09 10	4 C2C2736 41
3A24E02 86	3C24(C/A)06	97 3024W01 11	0 C2C2736C 41
3A24E03 86	3C24(C/A)07	97 3024W05 11	0 C2C2736E 41
3A24E04 86	3C24(C/A)08	98 <u>3024W07</u> 11	
3B18C05 87	3C24(C/A)09	98 <u>3024WP01</u> 11	-
3B18C06 87		99 <u>3024WP05</u> 11	
3B18C07 87		99 <u>3024WP07</u> 11	
3B18C10 87		99 <u>3024X01</u> 11	
3B18E05 87		00 3024X05 11	
3B18E06 87		00 3024X07 11	
3B18E07 87		00 3024XP01 11	
3B18E10 87		08 3024XP05 11	
3B18W05 107		08 3024XP07 11	<u> </u>
3B18W07 107		08 5Z4C2AS 6	
3B18X05 107		09 5Z4C2FS 6	
3B18X07 107		09 5Z4C2NM 6	
3B24C05 88		09 5Z4C2NR 6	
3B24C06 88	3C24X01 1	08 5Z4N6DP 6	5 C2C5130E 44

pattern no.	page	pattern no.	page	pattern no.	page	pattern no.	page
C2C5136	44	C2F2742XCC	67	C2F5130ECCCC	24	C2F5530EMMKCC	26
C2C5136C	44	C2F3430C	62	C2F5130EDKCCC	23	C2F5536C	62
C2C5136E	44	C2F3430CDDD	19	C2F5130ELKDDD	23	C2F5536CDDDDD	26
C2C5530	45	C2F3430EDDD	19	C2F5130EMKCDD	23	C2F5536CLKCCC	26
C2C5530C	45	C2F3436C	62	C2F5130EMMDD	24	C2F5536CMMKCC	26
C2C5530E	45	C2F3436CDDD	19	C2F5130EZZZZ	24	C2F5536EDDDDD	26
C2C5536	45	C2F3436EDDD	19	C2F5130WCCCC	69	C2F5536ELKCCC	26
C2C5536C	45	C2F3442C	62	C2F5130XCCCC	69	C2F5536EMMKCC	26
C2C5536E	45	C2F3442CDDD	19	C2F5136C	62	C2F5542C	62
C2C6330	46	C2F3442EDDD	19	C2F5136CCCCC	24	C2F5542CDDDDD	26
				-			
C2C6330C	46	C2F3930C	62	C2F5136CDKCCC	23	C2F5542CLKCCC	26
C2C6330E	46	C2F3930CCCC	20	C2F5136CLKDDD	23	C2F5542CMMKCC	26
C2C6336	46	C2F3930CLDD	20	C2F5136CMKCDD	23	C2F5542EDDDDD	26
C2C6336C	46	C2F3930CMCD	20	C2F5136CMMDD	24	C2F5542ELKCCC	26
C2C6336E	46	C2F3930CZZZ	21	C2F5136CZZZZ	24	C2F5542EMMKCC	26
C2C6430	47	C2F3930ECCC	20	C2F5136ECCCC	24	C2F5830C	63
C2C6430C	47	C2F3930ELDD	20	C2F5136EDKCCC	23	C2F5830CAAKCC	28
C2C6430E	47	C2F3930EMCD	20	C2F5136ELKDDD	23	C2F5830CCDKDDD	27
C2C6436	47	C2F3930EZZZ	21	C2F5136EMKCDD	23	C2F5830CDDDCC	28
C2C6436C	47	C2F3930WCCC	68	C2F5136EMMDD	24	C2F5830CMDDDD	27
C2C6436E	47	C2F3930XCCC	68	C2F5136EZZZZ	24	C2F5830CMKMMM	27
C2DW5530C	38	C2F3936C	62	C2F5136WCCCC	69	C2F5830EAAKCC	28
C2DW5530E	38	C2F3936CCCC	20	C2F5136XCCCC	69	C2F5830ECDKDDD	27
C2DW5536C	38	C2F3936CLDD	20	C2F5142C	62	C2F5830EDDDCC	28
C2DW5536E	38	C2F3936CMCD	20	C2F5142CCCCC	24	C2F5830EMDDDD	27
C2DW6330C	39	C2F3936CZZZ	21	C2F5142CDKCCC	23	C2F5830EMKMMM	27
C2DW6330E	39	C2F3936ECCC	20	C2F5142CLKDDD	23	C2F5836C	63
C2DW6336C	39	C2F3936ELDD	20	C2F5142CMKCDD	23	C2F5836CAAKCC	28
C2DW6336E	39	C2F3936EMCD	20	C2F5142CMMDD	24	C2F5836CCDKDDD	27
C2DW6430C	40	C2F3936EZZZ	21	C2F5142CZZZZ	24	C2F5836CDDDCC	28
C2DW6430E	40	C2F3936WCCC	68	C2F5142ECCCC	24	C2F5836CMDDDD	27
C2DW6436C	40	C2F3936XCCC	68	C2F5142EDKCCC	23	C2F5836CMKMMM	27
C2DW6436E	40	C2F3942C	62	C2F5142ELKDDD	23	C2F5836EAAKCC	28
C2F2730C	62	C2F3942CCCC	20	C2F5142EMKCDD	23	C2F5836ECDKDDD	27
C2F2730CCC	18	C2F3942CLDD	20	C2F5142EMMDD	24	C2F5836EDDDCC	28
C2F2730CIDD	17	C2F3942CMCD	20	C2F5142EZZZZ	24	C2F5836EMDDDD	27
C2F2730CMD	17	C2F3942CZZZ	21	C2F5142WCCCC	69	C2F5836EMKMMM	27
C2F2730CZZ	18	C2F3942ECCC	20	C2F5142XCCCC	69	C2F5842C	63
C2F2730ECC	18	C2F3942ELDD	20			C2F5842CAAKCC	28
	17			C2F5430C	62		27
C2F2730EIDD		C2F3942EMCD	20	C2F5430CLCCC	25	C2F5842CCDKDDD	
C2F2730EMD	17	C2F3942EZZZ	21	C2F5430CMKCCC	25	C2F5842CDDDCC	28
C2F2730EZZ	18	C2F3942WCCC	68	C2F5430CMMCC	25	C2F5842CMDDDD	27
C2F2730WCC	67	C2F3942XCCC	68	C2F5430ELCCC	25	C2F5842CMKMMM	27
C2F2730XCC	67	C2F4530C	62	C2F5430EMKCCC	25	C2F5842EAAKCC	28
C2F2736C	62	C2F4530CDDDD	22	C2F5430EMMCC	25	C2F5842ECDKDDD	27
C2F2736CCC	18	C2F4530CMKMM	22	C2F5436C	62	C2F5842EDDDCC	28
C2F2736CIDD	17	C2F4530EDDDD	22	C2F5436CLCCC	25	C2F5842EMDDDD	27
C2F2736CMD	17	C2F4530EMKMM	22	C2F5436CMKCCC	25	C2F5842EMKMMM	27
C2F2736CZZ	18	C2F4536C	62	C2F5436CMMCC	25	C2F6330C	63
C2F2736ECC	18	C2F4536CDDDD	22	C2F5436ELCCC	25	C2F6330CLAAA	30
C2F2736EIDD	17	C2F4536CMKMM	22	C2F5436EMKCCC	25	C2F6330CLLLL	31
C2F2736EMD	17	C2F4536EDDDD	22	C2F5436EMMCC	25	C2F6330CMDCCC	30
C2F2736EZZ	18	C2F4536EMKMM	22	C2F5442C	62	C2F6330CMMKDDD	31
C2F2736WCC	67	C2F4542C	62	C2F5442CLCCC	25	C2F6330CNCCCC	29
C2F2736XCC	67	C2F4542CDDDD	22	C2F5442CMKCCC	25	C2F6330CNNNNN	32
C2F2742C	62	C2F4542CMKMM	22	C2F5442CMMCC	25	C2F6330CZCCCC	29
C2F2742CCC	18	C2F4542EDDDD	22	C2F5442ELCCC	25	C2F6330CZZZZZ	32
C2F2742CIDD	17	C2F4542EMKMM	22	C2F5442EMKCCC	25	C2F6330ELAAA	30
C2F2742CMD	17	C2F5130C	62	C2F5442EMMCC	25	C2F6330ELLLL	31
C2F2742CZZ	18	C2F5130CCCCC	24	C2F5530C	62	C2F6330EMDCCC	30
C2F2742ECC	18	C2F5130CDKCCC	23	C2F5530CDDDDD	26	C2F6330EMMKDDD	31
C2F2742EIDD	17	C2F5130CLKDDD	23	C2F5530CLKCCC	26	C2F6330ENCCCC	29
C2F2742EMD	17	C2F5130CMKCDD	23	C2F5530CMMKCC	26	C2F6330ENNNNN	32
C2F2742EZZ	18	C2F5130CMMDD	24	C2F5530EDDDDD	26	C2F6330EZCCCC	29
C2F2742WCC	67	C2F5130CZZZZ	24	C2F5530ELKCCC	26	C2F6330EZZZZZ	32
			<u> </u>				

pattern no.	page	pattern no.	page	pattern no.	page	pattern no.	page
C2F6330WZCCCC	70	C2F6436EZZKZZZ	34	C2S3042E	55	CD1-7230(5)(7)L	151
C2F6330XZCCCC	70	C2F6442C	63	C2T2730CCC(RH/LH)	72	CD1-7230(5)(7)N	151
C2F6336C	63	C2F6442CLLDDD	34	C2T2730CHHC(RH/LH)	72	CD1-7236(5)(7)L	152
C2F6336CLAAA	30	C2F6442CMCCCC	33	C2T2730CIIHC(RH/LH)	72	CD1-7236(5)(7)N	152
C2F6336CLLLL	31	C2F6442CMMMDD	34	C2T2736CCC(RH/RL)	72	CD1-BD	106
C2F6336CMDCCC	30	C2F6442CNCKCCC	33	C2T2736CHHC(RH/LH)	72	CD1-FD	106
C2F6336CMMKDDD	31	C2F6442CNNKNNN	33	C2T2736CIIHC(RH/LH)	72	CD1-FS	106
	29		34	C2W5530C	38	CD1-PT	
C2F6336CNCCCC		C2F6442CZZKZZZ					106
C2F6336CNNNNN	32	C2F6442ELLDDD	34	C2W5530E	38	CD1-ST	106
C2F6336CZCCCC	29	C2F6442EMCCCC	33	C2W5536C	38	CDE1-18	165
C2F6336CZZZZZ	32	C2F6442EMMMDD	34	C2W5536E	38	CDE1-24	165
C2F6336ELAAA	30	C2F6442ENCKCCC	33	C2W6330C	39	CDE1-30	165
C2F6336ELLLL	31	C2F6442ENNKNNN	33	C2W6330E	39	CDE1-I30	165
C2F6336EMDCCC	30	C2F6442EZZKZZZ	34	C2W6336C	39	CDE1-T30	157
C2F6336EMMKDDD	31	C2H5530CVDDD	35	C2W6336E	39	CE10818	48
C2F6336ENCCCC	29	C2H5530CXDD	35	C2W6430C	40	CE10836	48
C2F6336ENNNNN	32	C2H5530EVDDD	35	C2W6430E	40	CE3018	48
C2F6336EZCCCC	29	C2H5530EXDD	35	C2W6436C	40	CE3036	48
C2F6336EZZZZZ	32	C2H5536CVDDD	35	C2W6436E	40	CE3618	48
C2F6336WZCCCC	70	C2H5536CXDD	35	CA10818	50	CE3636	48
C2F6336XZCCCC	70	C2H5536EVDDD	35	CA10836	50	CE4218	48
C2F6342C	63	C2H5536EXDD	35	CA3018	50	CE4236	48
C2F6342CLAAA	30	C2H6330CRCCC	36	CA3036	50	CE6018	48
C2F6342CLLLL	31	C2H6330CTCC	36	CA3618	50	CE6036	48
C2F6342CMDCCC	30	C2H6330ERCCC	36	CA3636	50	CE7218	48
C2F6342CMMKDDD	31	C2H6330ETCC	36	CA4218	50	CE7236	48
C2F6342CNCCCC	29	C2H6330WRCCC	70	CA4236	50	CE8418	48
		-	70			-	48
C2F6342CNNNNN	32	C2H6330WTCC		CA6018	50	CE8436	
C2F6342CZCCCC	29	C2H6330XRCCC	70	CA6036	50	CE9018	48
C2F6342CZZZZZ	32	C2H6330XTCC	70	CA7218	50	CE9036	48
C2F6342ELAAA	30	C2H6336CRCCC	36	CA7236	50	CF1-B30	166
C2F6342ELLLL	31	C2H6336CTCC	36	CA8418	50	CF1-B36	166
C2F6342EMDCCC	30	C2H6336ERCCC	36	CA8436	50	CF1-B42	166
C2F6342EMMKDDD	31	C2H6336ETCC	36	CA9018	50	CF1-B48	166
C2F6342ENCCCC	29	C2H6336WRCCC	70	CA9036	50	CF1-C66	166
C2F6342ENNNNN	32	C2H6336WTCC	70	CB1-3018	155	CF1-C72	166
C2F6342EZCCCC	29	C2H6336XRCCC	70	CB1-3024	155	CF1-D48	166
C2F6342EZZZZZ	32	C2H6336XTCC	70	CB1-3618	155	CF1-D60	166
C2F6342WZCCCC	70	C2H6430CSCCC	37	CB1-3624	155	CF1-D66	166
C2F6342XZCCCC	70	C2H6430CUCC	37	CB1-4218	155	CF1-D72	166
C2F6430C	63	C2H6430ESCCC	37	CB1-4224	155	CF1-R30	166
C2F6430CLLDDD	34	C2H6430EUCC	37	CB1-4818	155	CF1-R36	166
C2F6430CMCCCC	33	C2H6430WSCCC	71	CB1-4824	155	CF1-R42	166
C2F6430CMMMDD	34	C2H6430WUCC	71	CB1-F18	165	CF1-R48	166
C2F6430CNCKCCC	33	C2H6430XSCCC	71	CB1-F24	165	CF1-R60	166
C2F6430CNNKNNN	33	C2H6430XUCC	71	CB1-F30	165	CL1T C	167
C2F6430CZZKZZZ	34	C2H6436CSCCC	37	CB1-I18	157	CL2E20	167
C2F6430ELLDDD	34	C2H6436CUCC	37	CB1-I24	157	CL2E26	167
C2F6430EMCCCC	33	C2H6436ESCCC	37	CB1-I30	157	CL2E38	167
C2F6430EMMMDD	34	C2H6436EUCC	37	CB1-L26	157	CL2E50	167
C2F6430ENCKCCC	33	C2H6436WSCCC	71	CB1-WC	165	CL2F20	167
C2F6430ENNKNNN	33	C2H6436WUCC	71		150	CL2F26	167
C2F6430EZZKZZZ				CD1-6024(5)(7)L		CL2F38	167
	34	C2H6436XSCCC	71	CD1-6024(5)(7)N	150		
C2F6436C	63	C2H6436XUCC	71	CD1-6030(5)(7)L	151	CL2F50	167
C2F6436CLLDDD	34	C2S1330E	54	CD1-6030(5)(7)N	151	CM10818	49
C2F6436CMCCCC	33	C2S1336E	54	CD1-6036(5)(7)L	152	CM10836	49
C2F6436CMMMDD	34	C2S1342E	54	CD1-6036(5)(7)N	152	CM3018	49
C2F6436CNCKCCC	33	C2S1530E	54	CD1-6624(5)(7)L	150	CM3036	49
C2F6436CNNKNNN	33	C2S1536E	54	CD1-6624(5)(7)N	150	CM3618	49
C2F6436CZZKZZZ	34	C2S1542E	54	CD1-6630(5)(7)L	151	CM3636	49
C2F6436ELLDDD	34	C2S2730E	54	CD1-6630(5)(7)N	151	CM4218	49
C2F6436EMCCCC	33	C2S2736E	54	CD1-6636(5)(7)L	152	CM4236	49
C2F6436EMMMDD	34	C2S2742E	54	CD1-6636(5)(7)N	152	CM6018	49
C2F6436ENCKCCC	33	C2S3030E	55	CD1-7224(5)(7)L	150	CM6036	49
C2F6436ENNKNNN	33	C2S3036E	55	CD1-7224(5)(7)N	150	CM7218	49
							<u> </u>

Pattern no. CM7236	page 4
CM8418	49
CM8436	49
CM9018	49
CM9036	49
CO1-VD	158, 159
COD2-36EL	159
COD2-36EN	159
COD2-36L	158
COD2-36N	158
COD2-42EL	159
COD2-42EN	159
COD2-42L	158
COD2-42N	158
COD2-48EL COD2-48EN	159
COD2-48L	150
COD2-48N	150
COD2-60EL	150
COD2-60EN	159
COD2-60L	158
COD2-60N	156
COD2-66EL	159
COD2-66EN	159
COD2-66L	158
COD2-66N	158
COD2-72EL	159
COD2-72EN	159
COD2-72L	158
COD2-72N	158
CPKP	100
CPKPE	100
CR1-3618	153
CR1-3618(7)L	154
CR1-3618(7)N	154
CR1-3624	153
CR1-3624(7)L CR1-3624(7)N	15-
CR1-4218	15:
CR1-4218(7)L	154
CR1-4218(7)N	15-
CR1-4224	153
CR1-4224(7)L	154
CR1-4224(7)N	154
CR1-4818	153
CR1-4818(7)L	154
CR1-4818(7)N	154
CR1-4824	153
CR1-4824(7)L	154
CR1-4824(7)N	154
CR1-6018	153
CR1-6018(7)L	154
CR1-6018(7)N	154
CR1-6024	153
CR1-6024(7)L	154
CR1-6024(7)N	154
CRB60	161, 162, 163, 164
CRB66	161, 162, 163, 164
CRB72	161, 162, 163, 164
CS1-6024(5)L	14
CS1-6024(5)N CS1-6030(5)I	14
CS1-6030(5)L CS1-6030(5)N	148
CS1-6030(5)N CS1-6036(5)L	143
CS1-6036(5)N	149
221-0090(9)1/	149

pattern no.	page
CS1-6624(5)L	147
CS1-6624(5)N	147
CS1-6630(5)L	148
CS1-6630(5)N	148
CS1-6636(5)L	149
CS1-6636(5)N	149
CS1-7224(5)L	147
CS1-7224(5)N CS1-7230(5)L	148
CS1-7230(5)N	148
CS1-7236(5)L	149
CS1-7236(5)N	149
CS2PFL24A	90
CS2PFL24B	90
CS2PFN24A	90
CS2PFN24B	90
CSC3-A30	160
CSC3-A36	160
CSC3-A42	160
CSC3-A48	160
CSC3-A54 CSC3-A60	160
CSC3-A66	160
CSC3-A72	160
CT3BDLH6415BBFL	117
CT3BDLH6415FFL	117
CT3BDRH6415BBFL	117
CT3BDRH6415FFL	117
CT3D5024WL	118
CT3D5024WWL	119
CT3D5030WL	128
CT3D5030WWL	128
CT3D6424WL	122
CT3D6424WWL	122
CT3D6430WL CT3D6430WWL	130
CT3SBLH4215BBFL	112
CT3SBLH4215FFL	112
CT3SBLH5015BBFL	114
CT3SBLH5015FFL	114
CT3SBLH6415BBFL	116
CT3SBLH6415FFL	116
CT3SBRH4215BBFL	112
CT3SBRH4215FFL	112
CT3SBRH5015BBFL	114
CT3SBRH5015FFL	114
CT3SBRH6415BBFL	116
CT3SBRH6415FFL CT3SLH5015BBFFL	116
CT3SLH5015BBFL	113
CT3SLH5015FFFL	113
CT3SLH5015FFL	112
CT3SLH5024WL	118
CT3SLH5024WWL	118
CT3SLH6415BBFFL	115
CT3SLH6415BBFL	115
CT3SLH6415FFFFL	116
CT3SLH6415FFFL	115
CT3SLH6415FFL	114
CT3SLH6424WL	121
CT3SLH6424WWL	122
CT3SRH5015BBFFL	113
CT3SRH5015BBFL	113
CT3SRH5015FFFL CT3SRH5015FFL	113
C. COLUMN	112

pattern no. CT3SRH5024WL	page
CT3SRH5024WL	118
CT3SRH6415BBFFL	115
CT3SRH6415BBFL	115
CT3SRH6415FFFFL	116
CT3SRH6415FFFL	115
CT3SRH6415FFL	114
CT3SRH6424WL	121
CT3SRH6424WWL	122
CT3WBDLH6424BBFL	127
CT3WBDLH6424FFL	126
CT3WBDLH6424PDDL	146
CT3WBDRH6424BBFL	127
CT3WBDRH6424FFL	126
CT3WBDRH6424PDDL CT3WSBLH5024BBFL	121
CT3WSBLH5024FFL	121
CT3WSBLH5024PDDL	144
CT3WSBLH6424BBFL	126
CT3WSBLH6424FFL	126
CT3WSBLH6424PDDL	145
CT3WSBRH5024BBFL	121
CT3WSBRH5024FFL	121
CT3WSBRH5024PDDL	144
CT3WSBRH6424BBFL	126
CT3WSBRH6424FFL	126
CT3WSBRH6424PDDL	145
CT3WSLH5024BBFFL	120
CT3WSLH5024BBFL	119
CT3WSLH5024BFFL	120
CT3WSLH5024FFFL CT3WSLH5024FFL	120
CT3WSLH5024PDDL	144
CT3WSLH5030BBFFL	129
CT3WSLH5030BBFL	129
CT3WSLH5030BFFL	129
CT3WSLH5030FFFL	130
CT3WSLH5030FFL	128
CT3WSLH6424BBFFL	125
CT3WSLH6424BBFL	123
CT3WSLH6424BFFL	124
CT3WSLH6424FFFFL	125
CT3WSLH6424FFFL	124
CT3WSLH6424FFL	123
CT3WSLH6424PDDL	145
CT3WSLH6430BBFFL	133
CT3WSLH6430BBFL CT3WSLH6430BFFL	131
CT3WSLH6430FFFFL	133
CT3WSLH6430FFFL	132
CT3WSLH6430FFL	131
CT3WSRH5024BBFFL	120
CT3WSRH5024BBFL	119
CT3WSRH5024BFFL	120
CT3WSRH5024FFFL	120
CT3WSRH5024FFL	119
CT3WSRH5024PDDL	144
CT3WSRH5030BBFFL	129
CT3WSRH5030BBFL	129
CT3WSRH5030BFFL	129
CT3WSRH5030FFFL	130
CT3WSRH5030FFL	128
CT3WSRH6424BBFFL	125
CT3WSRH6424BBFL	123
CT3WSRH6424BFFL	124

pattern no.	page
CT3WSRH6424FFFFL	125
CT3WSRH6424FFFL	124
CT3WSRH6424FFL	123
CT3WSRH6424PDDL	145
CT3WSRH6430BBFFL	133
CT3WSRH6430BBFL	131
CT3WSRH6430BFFL	132
CT3WSRH6430FFFFL	133
CT3WSRH6430FFFL	132
CT3WSRH6430FFL CU1-6618(7)(7)L	131
CU1-6618(7)(7)N	156
CU1-6624(7)(7)L	156
CU1-6624(7)(7)N	156
CU1-7218(7)(7)L	156
CU1-7218(7)(7)N	156
CU1-7224(7)(7)L	156
CU1-7224(7)(7)N	156
CV1-3624	157
CV1-4224	157
CV1-4824	157
CW1-R6330B	157
CW1-R7530B CW1-S3018-A	157 161
CW1-S3018-A CW1-S3018-B	161
CW1-S3024-A	162
CW1-S3024-B	162
CW1-S3030-A	163
CW1-S3030-B	163
CW1-S3618-A	161
CW1-S3618-B	161
CW1-S3624-A	162
CW1-S3624-B	162
CW1-S3630-A	163
CW1-S3630-B	163
CW1-S4218-A CW1-S4218-B	161
CW1-S4224-A	162
CW1-S4224-B	162
CW1-S4230-A	163
CW1-S4230-B	163
CW1-S4818-A	161
CW1-S4818-B	161
CW1-S4824-A	162
CW1-S4824-B	162
CW1-S4830-A	163
CW1-S4830-B	163
CW1-S6018-A	161
CW1-S6018-B	161
CW1-S6024-A CW1-S6024-B	162
CW1-S6030-A	163
CW1-S6030-B	163
CW1-S6036-A	164
CW1-S6036-B	164
CW1-S6618-A	161
CW1-S6618-B	161
CW1-S6624-A	162
CW1-S6624-B	162
CW1-S6630-A	163
CW1-S6630-B	163
CW1-S6636-A	164
CW1-S6636-B CW1-S7218-A	164
CW1-S7218-A CW1-S7218-B	161
51 0.1210 B	101

pattern no.	page
CW1-S7224-A	162
CW1-S7224-B CW1-S7230-A	162
CW1-S7230-B	163
CW1-S7236-A	164
CW1-S7236-B	164
D	59
DS10HL	159
DS1PPT	135
DSIOHL	158
DT3CB15	142
DT3CB24	142
DT3CB30	142
DT3CB9	142
DT3DCH DT3FDD	148
DT3FDS15	134
DT3FDS24	137
DT3FDS30	137
DT3FM15	143
DT3FM9	148
DT3GBCDS	138
DT3HDS15	136
DT3HDS24	136
DT3HDS30	136
DT3MBCDS	138
DT3PDD	134
DT3RT	135
DT3SDD DT3W/CD	135
DT3WSP	139
E2T2730CCC(RH/LH) E2T2730CHHC(RH/LH)	72
E2T2730CIIHC(RH/LH)	72
E2T2736CCC(RH/LH)	72
E2T2736CHHC(RH/LH)	72
E2T2736CIIHC(RH/LH)	72
F	59
G	59
H	59
I	60
<u>J</u>	60
K	60
L	60
M M2C2720C	60
M2C2730C M2C2730E	76
M2C2736C	76
M2C2736E	76
M2C3930C	77
M2C3930E	77
M2C3936C	77
M2C3936E	77
M2C5130C	78
M2C5130E	78
M2C5136C	78
M2C5136E	78
M2C6330C	79
M2C6330E	79
M2C6336C	79
M2C6336E	79
M2DW6330C M2DW6330E	81
M2DW6330E M2DW6336C	81
M2DW6336E	81
M2F2730CCC	78
mai 2100000	10

pattern no.	page
M2F2730ECC	73
M2F2736CCC	73
M2F2736ECC	73
M2F2742CCC M2F2742ECC	73
M2F3930CCCC	74
M2F3930ECCC	74
M2F3936CCCC	74
M2F3936ECCC	74
M2F3942CCCC	74
M2F3942ECCC	74
M2F5130CCCCC	75
M2F5130ECCCC	75
M2F5136CCCCC	75
M2F5136ECCCC	75
M2F5142CCCCC	75
M2F5142ECCCC	75
M2H6330CRCCC M2H6330CTCC	80
M2H6330ERCCC	80
M2H6330ETCC	80
M2H6336CRCCC	80
M2H6336CTCC	80
M2H6336ERCCC	80
M2H6336ETCC	80
M2W6330C	81
M2W6330E	81
M2W6336C	81
M2W6336E	81
MB50BFF	140
MB50FF	140
MB50FFF	140
MB50W	139
MB50WW MB64BFF	139
MB64FF	140
MB64FFF	141
MB64FFFF	141
MB64W	141
MB64WW	141
N	60
0	60
<u>P</u>	61
R	61
<u>S</u>	61
S2F2730CCC	82
S2F2730ECC	82
S2F2736CCC S2F2736ECC	82
S2F2742CCC	82
S2F2742ECC	82
S2F3930CCCC	83
S2F3930ECCC	83
S2F3936CCCC	83
S2F3936ECCC	83
S2F3942CCCC	83
S2F3942ECCC	83
S2F5130CCCCC	84
S2F5130ECCCC	84
S2F5136CCCCC	84
S2F5136ECCCC	84
S2F5142CCCCC	84
S2F5142ECCCC	84
SA10818	53
SA10836	53

pattern no.	page
SA3018	53
SA3036	53
SA3618	53
SA3636	53
SA4218	53
SA4236	53
SA6018	53
SA6036	53
SA7218	53
SA7236	53
SA8418	53
SA8436	53
SA9018	53
SA9036	53
SC10818	52
SC10836	52
SC3018	52
SC3036	52
SC3618	52
SC3636	52
SC4218	52
SC4236	52
SC6018	52
SC6036	52
SC7218	52
SC7236	52
SC8418	52
SC8436	52
SC9018	52
SC9036	52
SD10818	51
SD10836	51
SD3018	51
SD3036	51
SD3618	51
SD3636	51
SD4218	51
SD4236	51
SD6018	51
SD6036	51
SD7218	51
SD7236	51
SD8418	51
SD8436	51
SD9018	51
SD9036	51
T	61
U	61
Z	61
-	

### Terms & Conditions of Sales

This Selling Policy supercedes all previous selling policies. Prices, discounts and product offerings are subject to change without notice.

Sales by Knoll, Inc. or Knoll North America Corp. ("Seller") of Knoll Product Lines (hereinafter "Products") within the United States and Canada are made only on the terms which are contained in this Selling Policy. Seller hereby gives notice of its objection to any different or additional terms and conditions. This sale is expressly conditional upon Purchaser's assent to the terms and conditions set forth below. Additional terms and conditions may apply to KnollStudio and KnollTextiles orders. These terms and conditions may be modified or supplemented only by a written document signed by an authorized representative of Seller. These terms and conditions supercede any prior and/or contemporaneous agreements or correspondence between Purchaser and Seller. Written quotations expire thirty (30) days from the date of issuance and can be withdrawn by written notice anytime during that period. Where Purchaser and Seller have entered into the Knoll Electronic Terms and Conditions, all orders, acknowledgements, invoices and other business communications placed or transmitted in accordance with the Knoll Electronic Terms and Conditions shall be deemed to be in writing and signed and shall be valid for all purposes as if they were originated and maintained in documentary form.

### Ordering Information Order Confirmation Pricing Policies

All orders must be in writing. The product pattern number(s) contained on Seller's order acknowledgement shall be the final expression of the order.

A purchase order is not binding on Seller until Purchaser has received Seller's order confirmation or acknowledgment.

List prices are subject to change without notice.

List prices shall be those prices in effect on the date of receipt of a complete purchase order unless shipment is requested more than ninety (90) days after order entry in which case prices in effect on the date of shipment apply. List prices include specified freight costs. Unless specified in writing by Seller, no other charges are included in Seller's list prices.

**Taxes** 

All sales, use, excise and other taxes applicable to the sale of the Products shall be paid by Purchaser. If Purchaser claims an exemption from any tax, Purchaser shall submit to Seller the appropriate exemption certificates.

Terms of Payment

Payment for one hundred percent (100%) of the net order amount is due within thirty (30) days of the date of invoice, which is issued upon shipment. In case of any discrepancies, such as shortages, and Seller is notified in writing within ten (10) days of receipt of Product, only that portion may be deducted and the balance paid. For orders greater than \$100,000 net, a one-third (1/3) deposit is due at the time of order placement, with the remainder due within thirty (30) days of the date of invoice.

KnollStudio orders less than \$2,000 require payment for one hundred percent (100%) of the net order amount (including any applicable sales tax and charges for inside delivery, special packaging, etc.), due at time of order placement. For KnollStudio orders greater than \$2,000, a one-half (50%) deposit is due at time of order placement with the remainder (including any applicable sales tax and charges for inside delivery, special packaging, etc.) due prior to shipment.

If, in the judgment of Seller, Purchaser's financial condition does not justify the terms of the payment, Seller may require full or partial payment in advance.

Past due accounts shall be charged one and one-half percent (1.5%) per month, or the highest rate permitted by law, whichever is less, and will be added to the outstanding balance. In the event Purchaser defaults on payment, Purchaser shall be liable for all collection costs, including reasonable attorney's fees and costs.

### Changes and Cancellation

Purchase orders may not be changed or cancelled, in whole or in part, without prior written consent of Seller. Changes may effect delivery dates. Expenses incurred because of changes shall be charged to Purchaser. In the event of cancellations, Purchaser will be liable for reasonable cancellation charges established by Seller. Orders for special Product, orders including "COM" (hereinafter defined) material and orders pursuant to expedited delivery programs, may not be canceled.

Freight Prepaid

programs, may not be canceled.

Freight is prepaid and included in the price of all Products, except KnollTextiles, within the 48 contiguous United States and Canada, excluding the Yukon, Northwest Territories, Nunavut and Newfoundland. Packing is tested for rigorous motion and transportation but is not guaranteed to protect furniture from conditions over which the Seller has no control. If special packaging is required for any reason, please consult with your sales representative or dealer. Seller shall select the method of shipment and routing. All shipments shall be tailgate deliveries. Freight for all KnollTextiles orders is prepaid and added to the invoice.

#### **Delivery/Freight Charges**

Shipments outside the contiguous 48 United States and Canada shall be shipped F.O.B. Origin.

For shipments outside the contiguous United States and Canada, Purchaser is responsible for the cost of freight from point of embarkation, including any handling and transportation charges incidental to loading at the point of departure and unloading at the final destination.

Conditions beyond the control of Seller, including weather, available facilities and traffic conditions, may affect exact time of delivery. Seller shall not be responsible for specific carrier delivery date or time unless it has made a specific delivery commitment, in writing.

Nonstandard methods of shipment and/or additional services are available upon request. Purchaser will be billed for the differential cost of any special services in excess of standard surface carrier freight costs. Premium charges, at Purchaser's request, will be added for airfreight, exclusive use of vehicle and extra, export or special packaging. Accessorial charges will be added for inside delivery, extra labor, reconsignment and redelivery. Partial shipments may be made and invoiced by Seller.

#### Claims

All shipments for all Knoll Products within the contiguous United States and Canada are F.O.B. Origin. Risk of loss passes to Purchaser at time of delivery to carrier. Purchaser shall inspect all Products upon receipt and notify Seller within ten (10) working days after receipt of any damage or defects which are, or should be, apparent from an inspection of the Product and its packaging. Failure of Purchaser to make a claim against carrier or notify Seller during the ten (10) working day period shall constitute acceptance of the Products and waiver of any apparent defects, errors or shortages. Seller will agree to repair or replace Product damaged in shipment if Purchaser has notified Seller of freight damage within ten (10) working days after receipt and assigns its rights against the carrier.

#### Seller's Security Interest

Until Seller receives the full payment for the Product, Seller shall have a security interest in the Product. Purchaser agrees to perform all acts, including but not limited to the execution and filing of documentation, which may be necessary to perfect and assure the security interest of Seller.

#### Returns

The return of Products without a written authorization by Seller shall not be accepted. To receive authorization for Product return, please call Customer Service. All Products that are returned pursuant to a valid authorization shall be subject to a twenty-five percent (25%) of list restocking charge. Products not currently offered for sale by Seller (including COM) shall not be authorized for return. All returned Products must be unused, in original condition and in the original Seller packing cartons. No refund or credit shall be given for damaged Products.

#### Held Orders/Storage

If Purchaser requests that an order be held or delayed, prices and terms and conditions in effect at the time of shipment shall apply. If Purchaser requests a delay after the time when Seller can defer production, Purchaser will be invoiced for the Product, payable in accordance with standard terms, when the order is ready for shipment. Seller may transfer the Product to storage, in which case all expenses incurred in connection with storage, including demurrage, preparation for storage, storage charges and handling shall be payable by Purchaser upon submission of invoices by Seller. Risk of loss to the Product shall pass to the Purchaser upon delivery of the Product into storage.

Customer's Own Material A Purchaser who requests a fabric or other surface material not standard to Seller's line of Products ("COM") must submit samples of the requested material to Seller prior to entry of a purchaser order. Seller shall determine if the material is suitable to its manufacturing processes and meets any requirements of Underwriters Laboratories. If the COM is acceptable, Seller will then establish a price for using the COM or the Product in question. For a description of the procedures for submitting samples and testing, contact customer resources or your sales representative. Seller shall have no responsibility for the appearance, condition, performance, durability, colorfastness or any other physical attribute of the COM. Purchaser shall indemnify and hold Seller harmless for any damages, injuries or losses arising out of or related to use of the COM on the Product.

#### Warrantv

Seller warrants to the original Purchaser only that the Products Seller manufactures and sells to Purchaser are free of defects in workmanship and materials, during the applicable warranty period set forth below.

Should any failure to conform with this limited warranty appear to a Product listed below during the applicable warranty period from the date of shipment, Seller shall, upon prompt written notice, repair or replace, at its option and costs, the affected part or parts.

Product and Period of Warranty

Lifetime: AutoStrada, Calibre, Crinion Open Table, Currents, Dividends, Equity, Morrison, Reff laminate and other non-wood components (except cascade edge worksurfaces, operational parts, controls, electrical, special or custom products, see below)

10 Years: AutoStrada, Crinion Open Table and Reff wood components, wood casegoods, Interaction tables (except height adjustment mechanisms for Counterforce, crank-adjustable, and split-top tables and worksurfaces, see below), Reuter overheads, Reuter vertical storage, Bulldog, Chadwick, Essentials Work Chairs, Life, RPM and Sapper seating structural and operational parts, controls, casters, pneumatic cylinders, seat and back mesh (except seating upholstery, finishes and labor, see below)

5 Years: Operational parts, controls, electrical (except light ballasts and bulbs, see below), cascade edge worksurfaces, special or custom product, wood veneer products, A3, Currents handcrank, Interaction Counterforce, Interaction crank-adjustable, and split-top mechanisms, KnollStudio, KnollExtra adjustable keyboard supports, VDT carousel, monitor platform, equipment storage drawers and all universal storage drawers, Open Up, Visor and SoHo seating structural and operational parts, controls, pneumatic cylinders (except seating upholstery, finishes and labor, see below)

- 3 Years: Upholstery, finishes and labor to repair the following chairs: Bulldog, Chadwick, Life, Open Up, Parachute, RPM, Sapper and SoHo.
- 2 Years: All other KnollExtra product

1 Year: Light ballasts and bulbs and Equity fiberglass panels, seating upholstered armpads and soft armpads, Visor finishes and labor to repair. This warranty does not apply to:

- Damage caused by a carrier other than the Seller.
- Normal wear and tear or acts or omissions of parties other than Seller (including user modification).
- · COM or other third party materials applied to Products.
- Products not installed by or under the auspices of a certified dealer of Seller.
- Dramatic temperature variations or exposure to unusual conditions.
- Except as specifically noted above, textiles and upholstery supplied by KnollTextiles (consult current KnollTextiles price list for applicable warranty).
- Labor to repair or replace Essential Work Chairs affected part or parts.

Natural variations occurring in wood, marble, and leather shall not be considered defects, and the Seller does not guarantee the colorfastness or matching of the colors, grains or textures, or surface hardness of such materials. The Seller also does not guarantee the colorfastness of fiberglass panel surfaces. THE EXPRESS WARRANTIES CONTAINED HEREIN ARE IN LIEU OF ALL OTHER WARRANTIES, EXPRESS OR IMPLIED, INCLUDING ANY WARRANTIES OF MERCHANTABILITY AND FITNESS FOR PARTICULAR PURPOSE AND ALL OTHER WARRANTIES ARISING FROM COURSE OF DEALING OR USAGE OF TRADE.

The remedies provided above are the Purchaser's sole remedies for any failure of Seller to comply with its obligations regarding the workmanship of its Products. Correction of any nonconformity in the manner and for the period of time provided shall constitute complete fulfillment of all liabilities of Seller, with respect to or arising out of the Product furnished hereunder.

#### Delay/Force Majeure

Seller shall not be liable for failure to perform or for delay in performance due to fire, flood, strike or other labor difficulty, act of God, act of any governmental authority or of the Purchaser, riot, embargo, fuel or energy shortage, wrecks or delay in transportation, inability to obtain necessary labor, materials or manufacturing facilities from usual sources or failure of suppliers to meet their contractual obligations, or due to any cause beyond its reasonable control. If any such event occurs, Seller may extend delivery dates by a period of time necessary to overcome the effect of such delay, allocate available Product or cancel any purchase order.

#### Compliance with Law

PURCHASER IS SOLELY RESPONSIBLE FOR COMPLIANCE WITH ALL APPLICABLE FEDERAL, STATE AND LOCAL LAWS, ORDINANCES, REGULATIONS, RULES AND STANDARDS RELATING TO THE INSTALLATION, MAINTENANCE, USE AND OPERATION OF THE PRODUCTS.

Subject to the following provisions, Seller shall, at its own expense, defend or, at its option, settle any claim, suit or proceeding brought against the Purchaser, and/or its vendees, mediate and immediate, so far as based on an allegation that any Product or any part thereof furnished hereunder constitutes a direct or a contributory infringement of any claim of any patent of the United States or Canada. This obligation shall be effective only if Purchaser shall have made all payments then due hereunder and if Seller is notified promptly in writing and given authority, information and assistance for the defense of said claim, suit or proceeding. Seller shall pay all damages and costs awarded in such suit or proceedings so defended.

The foregoing indemnity does not apply to the following:

- Products supplied according to a design other than that of Seller, and which is required by the Purchaser.
- Combination of the Product with another product not furnished hereunder unless Seller is a contributory infringer.
- Any settlements of a suit or proceeding made without Seller's written consent.

#### Limitations of Liability

SELLER, ITS CONTRACTORS, AUTHORIZED DEALERS AND SUBCONTRACTORS OR SUPPLIERS OF ANY TIER SHALL NOT BE LIABLE TO PURCHASER FOR ANY SPECIAL, INDIRECT, INCIDENTAL OR CONSEQUENTIAL DAMAGES ARISING FROM A BREACH OF THIS AGREEMENT.

Purchaser's remedies set forth herein are exclusive and the liability of Seller with respect to the breach of this agreement or any contract entered into between the parties pursuant hereto shall not exceed the price of the Product or part on which such liability is based.

### KnollKey Lock Program General Information

Following is the KnollKey lock policy, applicable to all products.

#### Key-alike

For the convenience of the user, furniture may be keyed alike at no charge. Write "Key-alike" in the description of your purchase order for any pedestal, overhead, file or other item you wish to have keyed alike.

Using the key-alike instructions, order cores and keys as line items on your purchase order. Do NOT submit a key-alike form. The Knoll East Greenville Lock Center will select key numbers from the standard range of K 001 - K 250. Key numbers will not be repeated unless over 250 sets are ordered. Lock cores keyed-alike will ship separately from the product, ready for field installation.

There is no charge for key-alike orders if placed with the furniture order.

IF THE KEY-ALIKE ORDER IS NOT PLACED AT LEAST TWO WEEKS PRIOR TO THE FURNITURE SHIP DATE, A \$50 HANDLING CHARGE AND AIR FREIGHT CHARGES WILL APPLY.

If product is ordered and shipped random-keyed, additional lock cores for key-alike are billable.

#### Random-Keying

To specify product keyed-random, write "key-random" in the product description. Random-keyed product is shipped with the lock core factory installed. A shrouded key is included. Random means no effort has been made to match key numbers, or to make them different.

#### Keys

A Knoll shrouded key is shipped with every lock core. 250 Key numbers are available. For numbers above 250, contact Custom Product Development. Additional keys and key blanks are available. See service parts for more information.

#### Master Keying

Knoll locks can be controlled by means of a master key. There is no additional per-lock charge for master keying. A letter of approval from the client must accompany orders for master keys.

#### **Installing Lock Cores**

Lock cores can be installed or removed in the field by using a change key. Cores must be in the unlocked position to be removed. See service parts for change key pattern number and pricing.

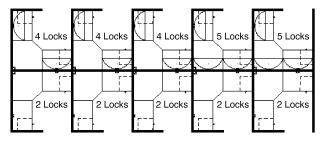
#### Lock Distribution

All orders for key-alike lock cores/keys are packaged and shipped from the East Greenville Lock Center, regardless of where the pedestals, overhead, or other units are produced. KnollNow and random keyed product will have cores factory-installed.

#### How to Specify Key-Alike

Following is an example of how to specify key-alike for a cluster of 10 workstations.

**Step 1** - Using the project floorplan, count the number of locks in each workstation.



**Step 2** - Count the number of workstations with the same quantity of locks. Group together the workstations with a like number of locks.

- 5 workstations with 2 locks per station
- 3 workstations with 4 locks per station
- 2 workstations with 5 locks per station

**Step 3** - For the first group (5 sets of 2 locks), enter the number of workstations in the quantity column.

Qty	Pattern #	Description	Unit List	Ext. List
5				

**Step 4** - Then enter the pattern number "KSPEC\_\_" and add a suffix for the number of locks for that group (i.e., for 2 locks per station, add the suffix "2"). Up to 30 lock cores are available in a set (i.e., KSPEC 30).

Qty	Pattern #	Description	Unit List	Ext. List
5	KSPEC 2	Set of 2 cores/keys	N / C	N / C

**Step 5** - Repeat for other groups.

Qty	Pattern #	Description	Unit List	Ext. List
5	KSPEC 2	Set of 2 cores/keys	N / C	N / C
3	KSPEC 4	Set of 4 cores/keys	N / C	N / C
2	KSPEC 5	Set of 5 cores/keys	N / C	N / C

Your Key instructions are complete.

Knoll will select key numbers for each set from 250 available numbers. Additional key numbers are available through Custom Product Development. For additions to existing installations, specify desired key numbers in the description.

#### **Service Parts**

Pattern #	Description	List Price
KKEY	Shrouded Key Specify key number desired	\$5
KBLANK	Shrouded Key Blank	\$5
KSPECB	Retrofit Universal Core/Key Specify key number desired	\$18
KCHANGE	Change Key	\$5
KMASTER*	Master Key	\$5

<sup>\*</sup>Note: A letter of approval on company letterhead from the client must accompany all orders for master keys.

### General Ordering Information

#### The Products

This guide encompasses all standard products for this product group.

#### Sizes

Dimensions listed in this guide are indicated as:

H = height

W = width

D = depth

Dia. = diameter

Rad. = radius

#### **Pricing**

All prices shown are list.

#### **How to Order**

Select pattern numbers and quantities required for your complete installation. Product questions can be addressed in the specific sections of this guide or by contacting your sales representative or customer resource representative at 1-800-343-5665.

Next, select options (if required), along with colors and finishes appropriate to each product. Reference the Finishes and Fabrics pages for color designations.

On large installations, an item's "designated area" can be specified to assist in product organization and handling.

To expedite complete / correct entry of your order, be certain all pattern numbers, quantities, colors and area identifications are completely specified. Also, include complete purchase order numbers, bill-to and ship-to addresses, a contact name and specific factory shipping dates required.

#### Mail all orders to:

Knoll, Inc. 1235 Water Street P.O. Box 157

East Greenville, PA 18041 Attention: Order Entry

Once your order is entered at Knoll, an acknowledgment will be mailed to you. You will be advised of your scheduled shipping date within five days of the original acknowledgment. If it is necessary to revise your order, please contact your customer resource representative.

### Sustainability Statement

Sustainable design is a key component of Knoll's environmental focus. Our commitment to social responsibility and a healthy environment has prompted us to further articulate our longstanding environmental programs and, with encouragement and support from our colleagues in the industry, we have re-energized our focus on such "green" initiatives as life cycle analysis and LEED<sup>TM</sup> certification. Knoll is proud to have contributed to projects that have received LEED certification from the U.S. Green Building Council.

For the latest information on Knoll products that help our customers achieve LEED certification, log on to knoll.com, click on "About Knoll" and then "Environmental Focus."