### Table of Contents

Introduction	Knoll and Sustainable Design	2
Series 2 Storage Overview	Series 2 Pedestals	3
	Series 2 Overhead Storage	4
	Series 2 Storage Towers	8
Series 2 Storage Finish Selections	Series 2 Storage Finish Selections	9
	Legacy Finishes	10
Series 2 Steel Front Storage	Pedestals Steel Front	11
	Overhead Storage Steel Front with Dividends Mounting Brackets	14
	Overhead Storage Steel Front with Reff Mounting Brackets	17
	Storage Towers Steel Front	19
Series 2 Veneer Front Storage	Pedestals Veneer Front - Template Pull	56
	Storage Towers Veneer Front - Template Pull	59
	Pedestals Veneer Front - Reff S Pull	76
	Overhead Storage Veneer Front with Dividends Mounting Brackets	79
	Overhead Storage Veneer Front with Reff Mounting Brackets	82
	Bookshelves with Reff Mounting Brackets	84
	Storage Towers Veneer Front - Reff S Pull	85
Series 2 Morrison Front Storage	Pedestals Morrison Front	122
	Overhead Storage Steel Front with Morrison Mounting Brackets	125
	Bookshelves with Morrison Mounting Brackets	127
	Storage Towers Morrison Front	128
Series 2 Currents Front Storage	Pedestals Currents Front	160
	Storage Towers Currents Front	163
Accessories	Pedestals Accessories	197
	Overhead Storage Accessories	199
	Storage Tower Accessories	201
Alpha-Numeric Index		207
Selling Policy		211
KnollKey Lock Program		213
General Ordering Information		214

### Knoll and Sustainable Design

Each year Knoll sets key initiatives in our journey to sustainability. We are members of a global consortium on energy, have adopted a scientific, metrics-based approach to sustainable product design, and maintain a leadership position in establishing universal, verifiable, sustainability standards for our industry.

Knoll promotes independent third-party certification because it provides the most impartial and trustworthy foundation for industry-wide environmental compliance. Certification by established and respected third parties ensures that all manufacturers are held to the same high standards and that customers can trust a company's declaration about the environmental benefits of its products. Knoll third-party partners include: the International Standards Organization (ISO); Forest Stewardship Council (FSC®); Rainforest Alliance; GREENGUARD® Environmental Institute; and Chicago Climate Exchange (CCX®).

In addition, Knoll is aligned with the U.S. Green Building Council and can help companies, healthcare organizations and educational institutions achieve Leadership in Energy and Environmental Design (LEED®) workplace certification.

### 1. Global Climate Change

- Knoll is a sponsor of the Clinton Global Initiative, which brings together a community of global leaders to devise and implement solutions to some of the world's most pressing challenges, including environmental change.
- Knoll is a member of the Chicago Climate Exchange, which promotes greenhouse gas reduction through the trading of credits earned for reducing emissions.
- Knoll has a comprehensive Energy Management Program to increase energy efficiency in products and processes.

### 2. Life Cycle Assessment (LCA) Tool

- Life Cycle Assessment is a science-based measurement of a product's environmental impacts throughout its life cycle, from raw materials sourcing through manufacture, shipping, use and re-use or end-of-life. LCA enables cradle-to-cradle implementation of sustainable practices.
- Knoll has partnered with The Green Standard.org to develop an affordable, universal ISO-compliant computer-based LCA tool that can be used by the entire contract furniture industry and is partnering on the development of an Environmental Product Declaration System (EPDs) for Knoll products. EPDs are verified documents containing LCA results and additional environmental performance information about a product.

### 3. Setting Industry Standards

- Knoll partners with MTS (The Institue for Market Transformation to Sustainability) to develop the SMaRT<sup>©</sup> Consensus Sustainable Products Standards, a set of consensus-based sustainable product standards based on the LEED<sup>®</sup> model, for all building products, fabric, apparel, flooring and carpet. MTS, the developer of SMaRT<sup>©</sup>, is an accredited American National Standards Institute (ANSI) standard developer.
- Knoll has established FSC® (Forest Stewardship Council) certified wood as the standard for general office open plan office systems, casegoods and tables.
- Knoll also participates in an ongoing BIFMA (Business and Institutional Furniture Manufacturers Association) initiative to establish level <sup>TM</sup> sustainability standards for the contract furniture industry.
- Our goal is to encourage all manufacturers in the contract furniture industry and related industries to adopt standards that will lead to sustainable products and practices.

For more information about Knoll and sustainable design, visit knoll.com/environment.

### Series 2 Floorstanding Pedestals

Series 2 floorstanding pedestals are used to support worksurfaces in both panel wrapped and freestanding applications. No cantilevers or other supports are required at the end of the worksurface supported by a pedestal.

Two drawer configurations are available: box/box/file and file/ file. Pedestals are available with or without locks.

The Series 2, 24" deep pedestal come standard without a back. In panel applications or in freestanding desking applications where the desk is against the wall, a back is not necessary.

In desking applications where the back of the case is exposed, an optional back case is used to conceal the pedestals contents.

The 18" and 30" deep Series 2 pedestals include a back with each case.

Available Sizes (Nominal)

Depths: 18", 24" and 30" Width: 15" Height: 267/8"

### Series 2 Doublewide Pedestals

The doublewide pedestal incorporates two 12" high drawers in a 30" or 36" width (183/4" depth) and is intended for below worksurface applications only. The doublewide's design allows for side-to-side letter or legal filing and front-to-back letter filing.

### Doublewide pedestals cannot be used with 18" deep worksurfaces.

Available Sizes: (Nominal)

Depth: 18<sup>3</sup>/4" Width: 30" and 36" Height: 267/8"

#### File drawer (doublewide pedestal)

- Internal height: 93/4"
- Internal width: 263/4" and 323/4"
- Internal depth: 15<sup>3</sup>/4"

### Construction

- Pedestal specifications:
- Outer wrapper: 20-gauge steel Drawer front: 20-gauge steel (double wide front: 18-gauge)
- Pedestal back: 20-gauge
- <sup>7</sup>/<sub>8</sub> extension ball bearing
- Full extension ball bearing
- Leveling glides: 3/8" diameter steel stem with 11/2" of height adjustment (double wide ped: <sup>5</sup>/16" diameter steel stem with a 1 %16" of height adjustment

#### Locks

•

Series 2 pedestals can be ordered with or without locks. Note, Individual locking drawers are not available.

Locks are randomly keyed unless otherwise specified. Other keying options include keyed alike or keyed with lock cores K001-K250. All locks are factory-installed and have a black finish.

#### 24" Deep Cases Internal Drawer Dimensions Box drawer

### • Internal height: 4<sup>5</sup>/16"

- Internal width: 12<sup>1</sup>/16" Internal depths: 183/8"
- File drawer
- Internal height: 91/4"
- Internal width: 12<sup>1</sup>/16"
- Internal depths: 18<sup>3</sup>/8"

#### Pedestal Accessories

All Series 2 pedestal accessories including the hanging file channel must be specified separately. See page 197 for accessories.

#### Mobile Pedestals

Series 2 mobile pedestals provide moveable storage within a workstation and tuck beneath a worksurface when not in use. Available drawer configurations are box/file, box/box/file and file/file.

Note: Series 2 pedestals, should not be mixed with standard, Dividends, Morrison, Reff or Currents pedestals.

Mobile pedestals roll on four corner-mounted swivel casters and one bottom drawer-mounted caster for stability when the lower drawer is in the open position. The front corner casters are locking.



Mobile pedestals may be specified with an optional handle allowing easy mobility.

Keyed alike ordered separate, shipped separate.

All mobile steel pedestals include 13-gauge finished tops. A back is included with all Series 2 mobile pedestals.

Pedestals may be specified without the top for attachment of a pedestal cushion. Pedestal cushion may be ordered through the Knoll Currents product line.

#### Series 2 Pedestals with Veneer **Drawer Fronts**

Series 2 pedestals may be specified with veneer fronts on floorstanding, mobile and doublewide pedestals.



### Series 2 Overhead Storage Panel-Mounted Cabinets - Specifications

### Overhead Cabinets and Book Shelves

Cabinets mount to the integral vertical channels on the systems specific panels to provide overhead storage within workstations.

Overhead cabinets consist of a top, shelf, end panels, overhead door with or without lock and required assembly screws. 24" to 48" wide cabinets have single doors while cabinets 54", 60", 66" and 72" wide have double doors. 54" wide overhead cabinets will ship with one 24" and one 30" door. 66" wide overhead cabinets will ship with one 30" and one 36" door. 54" and 66" overhead doors may be removed and reversed.

Overheads must match the width of single or multiple panels and cannot be mounted off-module.

All cabinets are shipped knocked-down.

### Available Sizes (Nominal)

- Height: Cabinet 15"
- Depth: 14<sup>1</sup>/8"
- Widths: 24", 30", 36", 42", 48", 54" 60", 66" and 72"

Cabinet and shelf specifications:


- Horizontal top and shelf: 18-gauge (24" to 48" wide), 16-gauge (60" to 72" wide) painted roll-formed steel
- Overhead door: 20-gauge painted roll-formed steel
- Overhead door end trim: Color injected, molded plastic
- End panels: 16-gauge painted steel with integral mounting hooks
- Overhead door suspension: Steel ball bearing

#### Interior Dimensions

The interior dimensions of overhead cabinets and shelves are:

- Depth: 12"
- Usable interior height: 12<sup>5</sup>/8"
  Width: <sup>1</sup>/8" shorter than the
- exterior width

Front View, Interior Height



### **Cabinet Door Clearance**

Cabinet doors open over the tops of cabinets. Required clearance is 16<sup>1</sup>/4" total height (height of cabinet plus top clearance required).

### Touchdown Overhead Cabinets

Touchdown overhead cabinets are equipped with hydraulic assist cylinders that allow the overhead cabinet front to gently fall to a closed position.

Touchdown mechanisms may be retrofitted in the field to any Series 2 overhead cabinet excluding Veneer fronts.

### Task Lights

All cabinets and shelves will accept standard Dividends task lights. For information, please see accessories section for task lights. Task lights must be ordered separately.

### Locks

Locks are standard on overhead cabinets and keyed randomly unless otherwise specified. Other keying options include keyed alike or keyed with lock cores K001-K250. All locks are factory-installed and are black finish. Cabinets can also be specified without locks if required. When locks are not specified a plug is located in the lock position. Optional lock retrofit kits are available for field installation at a later date if required. See page 213 for additional keying information.

#### Panel Upmount Overhead Cabinets used on Dividends panels

Upmount cabinets mount to 50" high panels to provide overhead storage within workstations as an alternative to overheads panel-mounted on 64" high panels. Upmount cabinets have full finished backs and require upmount brackets for mounting.

When installed on 50" high Dividends panels, upmount cabinets match up to the overall 64" height of panel-mounted overhead cabinets and freestanding overdesks to provide a consistent height within the facility.

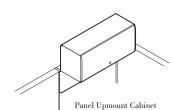
Overhead cabinets consist of a top, shelf, end panels, enclosed back, overhead door with or without lock and required assembly screws. 30'' to 48'' wide cabinets have single doors while cabinets 54'', 60'', 66'' and 72'' wide have double doors. 54'' wide overhead cabinets will ship with one 24'' and one 30'' door. 66'' wide overhead cabinets will ship with one 30'' and one 36'' door. 54'' and 66'' overhead doors may be removed and reversed.

Upmount cabinets are shipped knocked-down.

Upmount overheads must match the width of single or multiple panels and cannot be mounted off module.

### Available Sizes (Nominal)

- Height: 15"
- Depth: 13 1/2"
- Widths: 30", 36", 42", 48", 54" 60", 66" and 72"



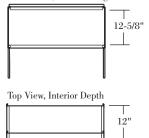
### Series 2 Upmount cabinet specification:

- Horizontal top and shelf: 18-gauge (30" to 48" wide), 16-gauge (60" to 72" wide) painted roll-formed steel
- Overhead door: 20-gauge painted roll-formed steel
- Overhead door suspension: Steel
- ball-bearingOverhead door end trim: Color
- injected, molded plasticEnd panels: 16-gauge painted
- steel with integral mounting hooks
- Upmount brackets: 14-gauge steel

### Interior Dimensions

- Upmount cabinet interiors measure:
- Depth 12"
- Usable interior height: 12<sup>5</sup>/8"
  Width: <sup>1</sup>/8" shorter than the
- exterior width.

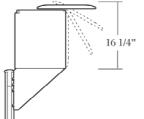
### Front View, Interior Height



### Cabinet Door Clearance

Cabinet doors open over the tops of cabinets. Required clearance is: 16<sup>1</sup>/4" total height (height of cabinet plus top clearance required).

Side View, Door Clearance

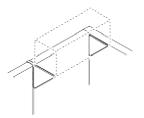


### **Available Sizes**

- Height: 15"
- Depth: 13<sup>1</sup>/<sub>2</sub>"
- Widths: 30", 36", 42", 48"

#### **Upmount Brackets**

Cabinet upmount brackets are required for upmount applications. Upmount brackets are ordered separately in pairs.



### "Touchdown" Overhead Cabinets

Touchdown Overhead cabinets are equipped with hydraulic assist cylinders that allows the overhead cabinet front to gently fall to a closed position.

Retrofit mechanisms may be field added to any Series 2 overhead cabinet with the exception of Veneer front cabinets.

#### Locks

Locks are standard on overhead cabinets and keyed randomly unless otherwise specified. Other keying options include keyed alike or keyed with lock cores K001-K250. All locks are factory-installed and are black finish. Cabinets can also be specified without locks if required. When locks are not specified a plug is located in the lock position. Optional lock retrofit kits are available for field-installation at a later date if required. See page 213 for additional keying information.

#### Task Lights

All upmount cabinets will accept task lights. For information, please see accessories section for task lights. Task lights must be ordered separately.

### Series 2 Overhead Storage Panel-Mounted Bookshelves - Specifications



#### **Overhead Book Shelves**

Book shelves mount to the integral vertical channels on panels to provide overhead storage within workstations.

Book shelves include a shelf, end panels, open back and required assembly screws.

Shelves must match the width of single or multiple panels and cannot be mounted off-module.

All book shelves are shipped knocked-down.


### Available Sizes (Nominal)

- Height: shelf 8"
- Depth: 14<sup>1</sup>/<sub>8</sub>"
  Widths: 24", 30", 36", 42", 48", 54" 60", 66" and 72"

#### **Shelf Specifications**

- · Horizontal shelf:
- 18-gauge (24" to 48" wide), 16-gauge (60" to 72" wide) painted roll-formed steel • End panels: 16-gauge painted
- steel with integral mounting hooks

Гор	View,	Interior	Depth



### Available Sizes (Nominal)

- Height: 8"
- Depth: 12"
- Widths: 36", 42", and 48"

#### **Task Lights Bookshelves**

All shelves will accept standard Dividends task lights. For information, please see accessories section. Task lights must be ordered separately.

### Series 2 Overhead Storage Task Lights - Specifications

### Task Lights

Dividends task lights are available in standard and electronic ballast models. Task lights must be ordered separately from overhead cabinets and overdesk units.

All task lights include mounting hardware for attachment to overhead cabinets and shelves, upmount cabinets and freestanding overdesks.

Task light housings are painted dark grey.

### Task Light Mounting Positions

Task lights have adjustable mounting brackets that lock into integral channels in the underside of the cabinet's lower shelf. The spring steel adjustable mounting brackets flex to install without requiring tools and allow the light to be positioned at any position side-to-side and front-to-back.

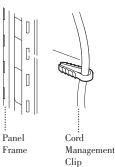
#### **Cordset Wire Management**

The cordset exits out of the center back of the task light housing. This allows the cordset to be positioned either to the right or left of the task light to access the closest available duplex.

7

### **Cord Management Clips**

Cord management clips attach to the integral slotted channels on panel frames to manage task light cordsets. Clips are <sup>3</sup>/<sup>8</sup>'' high black molded plastic construction. Additional cord management clips can be ordered separately.



**New York City Applications** 

Task lights are approved for New York City installations.

#### **City of Chicago Applications**

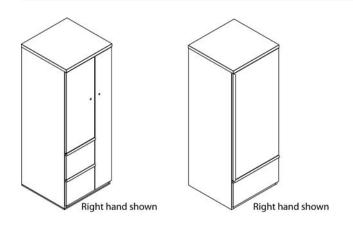
City of Chicago task lights have a 9' power cord with a resettable circuit breaker built into the plug. To specify City of Chicago task lights, add a "CH" suffix to the end of the pattern number.

### Specifications

#### Task Lights

Specify task light one size or less than the overall cabinet or overdesk width. Task lights are dark grey finish.

### Series 2 Storage Towers Series 2 Storage Towers - Specifications



#### Series 2 Storage Tower

Series 2 freestanding storage towers are stand-alone storage units that provide vertical storage.

### Available Sizes (Nominal)

Depth: 24" Width: 15", 24", 30" Height: 42", 50" and 64"

#### Constructions

Series 2 storage towers match the aesthetic of the Series 2 pedestal and double wide pedestal. Storage Tower specifications:

- Outer wrapper: 20-gauge steel
- Door front: 20-gauge steel
- Drawer front: 20-gauge steel
- Storage tower cap: 20-gauge steel
- Tower base: 18-gauge steelBox drawer suspension: Full ball
- bearing slides
- Leveling glides: 3/8" diameter steel stem with 1" of height adjustment
- Vertical supports: 18-gauge steel

#### Locks

Storage towers can be ordered with or without lock. When specified without locks plugs, a lock plug is included. An optional lock retrofit kit is available for field installation of locks at a later date.

Locks are keyed randomly unless otherwise specified. Other options include keyed alike or keyed with lock cores K001-K250. All locks are factory installed and have a black finish

- Single door towers: Include (2)
- locks (except full-height door)Double door towers: Include (2) locks
- Wardrobe towers: Include (3) locks
- 15" wide Side Access Bookcase and Display towers: Include (1) lock
- 24" wide Side Access Bookcase and Display towers: Include (2) locks

See page 213 for additional keying information.

### Storage Tower Accessories

Hanging file bars for front to back and side-to-side filing for the lateral file are included with the storage tower. Please see accessories section for optional drawer accessories. **Note:** When a tower is specified with a wardrobe, the handedness of the case is determined by the location of the wardrobe.

For single door units without a wardrobe, the handedness of the case is determined by the hinge side of the door.

For side access bookcase and display towers without wardrobes, the handedness is determined by the orientation of the Bookcase.

**Note:** Worksurfaces may be connected to side access bookcase and display towers only. This may be accomplished by using the worksurface splice kit pattern DT3WSP. Remember to specify a finish color.

#### Shelves

All Series 2 towers are shipped with (1) user adjustable shelf, with the exception of 64" tall Side Access Bookcase and Display towers which ship with (2).

### Series 2 Storage Finish Selections

### Knoll Color Program

**Core Paint Finishes** Specify Core finishes for all new customers

### P1 Paint Finishes

111	Jet Black
	(was 27 Matte Black)
112	Brown
113	Dark Grey (was Y3)
114	Folkstone Grey
115	Medium Grey
116	SandStone
117	Soft Grey (was E)

P1 Textu	red Paint Finishes
111T	Textured Jet Black
112T	Textured Brown
113T	Textured Dark Grey
114T	Textured Folkstone Grey
115T	Textured Medium Grey
116T	Textured SandStone
117T	Textured Soft Grey

P2 Paint I	Finishes
611	Beige Mist Metallic
612	Medium Metallic Grey
	(was J)
P2 Texture	ed Paint Finishes
611T	Textured Beige Mist
	Metallic
612T	Textured Medium
	Metallic Grey
P3 Paint I	Finishes
118	Bright White
613	Silver (was 3)
P3 Texture	ed Paint Finishes
118T	Textured Bright White

#### Color

All inside and outside case surfaces are painted in the same specified paint color.

Interior components and accessories are painted black. \* **Note**, Series 2 pedestal accessories including hanging file bars must be ordered separately.

**Note:** For veneer front storage, specifiers must select a paint finish for the case as well as choosing a veneer selection for the front.

### Custom Color Policy

For all colors outside the standard palettes for Series 2 storage as defined within this price list, Knoll will custom match to your specification according to the following requirements.

The request for custom paint color must be accompanied by a purchase order and by a master color match applied to metal, having dimensions of at least 3" X 5". Knoll will evaluate the sample to determine application feasibility. Upon approval for application, Knoll will forward two factory samples with an assigned Knoll color name and code for customer approval. One of the approved samples must be signed and returned to Knoll before an order may be placed.

Upon receiving customer approval, Knoll will enter the order.

Custom colors will be processed at a P2 list price for standard non-metallic finishes or at a P3 list price for metallic or white finishes.

Extended lead-times may apply to custom paint match selections. Please consult your Customer Service Representative for current lead-time information.

For further assistance with ordering or specification of Series 2 storage products, consult your Knoll sales representative.

### Veneer Finishes

### Wood Finishes

Veneer Name	Finish Code	Veneer Grade
Black Oak	(Y851)	Techwood V1
Blond Maple	(Y821)	Techwood V1
Light Cherry	(Y831)	Techwood V1
Natural (formally "T")	(Y811)	Techwood V1
Wenge	(Y341)	Techwood V1
Medium Walnut	(Y323)	Techwood V1
Cherry	(Y319)	Techwood V1
Medium Teak	(Y342)	Techwood V1
Dark Grey Oak	(Y343)	Techwood V1
Dark Mahogany	(Y326)	Techwood V1
Light Oak	(Y327)	Techwood V1
Espresso	(Y344)	Techwood V1
Maple	(Y316)	Techwood V1
Medium Oak	(Y329)	Techwood V1
Bronze Cherry	(V312)	Natural V2
Maple	(V316)	Natural V2
Light Walnut	(V411)	Natural V2
Peacock Green Walnut	(V415)	Natural V2
Old English Walnut	(V417)	Natural V2
Smoked Walnut	(V418)	Natural V2
Straight Anigre	(V439)	Natural V2
Light Fawn Cherry	(V433)	Natural V2
Medium Brown Cherry	(V436)	Natural V2
Chalk Oak	(V421)	Natural V2
Light Oak	(V423)	Natural V2
Amber Oak	(V425)	Natural V2
Brown Oak	(V427)	Natural V2
		_

Note: All V2 Oaks are quarter cut. All other V2 finishes are flat cut.

### Legacy Finishes

### Legacy Paint Finishes

Specify Legacy Finishes to match existing product only. Legacy finishes are not available for new customers

<i>P1 Pain</i>	t Finishes
Y1	Pewter
P2 Pain	t Finishes
W	Light Tan Metallic

WLight Tan MetallicHBeige Metallic

Knoll Legacy Finish Selections Series 2 Veneer Front Storage Finish Colors

P1 Pain	t Finishes
LD	Charcoal Grey
LC	Oyster Grey
LE	Willow Grey

### P2 Paint Finishes

2 U

V W

Н

- Metallic Flint Light Metallic Grey Dark Metallic Grey
- Dark Metallic Grey Light Tan Metallic
- Beige Metallic

### Knoll Legacy Finish Selections Series 2 Morrison Front Storage Finish Colors

P1 Paint Finishes

N2	Flint	1
NW	Light Tan	I
NH	Beige	I
P2 Pain	t Finishes	I
2	Metallic Flint	i
U	Light Metallic Grey	4
W	Light Metallic Tan	1
Н	Metallic Beige	1
V	Dark Metallic Grey	]
Do D I		1
P3 Pain	t Finishes	
В	White	i

Knoll Legacy Finish Selections Series 2 Currents Front Storage Finish Colors

P1 Paint	Finishes
N2	Flint
NW	Light Tan
NH	Beige
P2 Paint	Finishes
2	Metallic Flint
U	Light Metallic Grey
W	Light Metallic Tan
Н	Metallic Beige
V	Dark Metallic Grey
P3 Paint	Finishes
В	White

### Pedestals Steel Front Floorstanding Pedestals

description	W	d	h	lock	pattern no.	P1	P2	P3
Floorstanding Pedestal with two box and one file	147/8″	171/4″	267/8″	Y	DS2PFL18A	\$548.	\$631.	\$658.
drawer with lock	147/8″	23 <sup>1</sup> /4″	267/8"	Y	DS2PFL24A	470.	541.	564.
	147/8"	291/4"	267/8"	Y	DS2PFL30A	633.	728.	763.
Floorstanding Pedestal with two file drawers with lock	14 %"	171/4″	267/8"	Y	DS2PFL18B	527.	607.	633.
	147/8″	23 <sup>1</sup> /4″	267/8"	Y	DS2PFL24B	445.	513.	534.
	147/8″	291/4"	267/8"	Y	DS2PFL30B	606.	695.	725.
Series 2 Floorstanding Pedestal Case Back	147/8″	N/A	267/8"	N/A	DS2XPB	81.	91.	94.

ſ		
	10	

Order Co	de	Specification Information	Application Notes	Critical Dimensions		
Example:		Deduct \$15 from the list price for	Hanging rails and other accessories	Dimensions under, <b>w</b> , <b>d</b> and <b>h</b> are		
DS2	Series 2 Steel Front	non-locking units. Substitute the "L" with a "N" within the pattern	are not included and must be ordered separately. <i>(See pedestal</i>	actual to the nearest 1/16"		
PF	Pedestal Floorstanding	number to designate a non-locking	accessories page (122), for pricing	24" Deep Floorstanding Pedestal		
L	Locking	unit, example (DS2PFN18A).	and ordering information )	Internal Drawer Dimensions		
24	Depth	Note:	Add a "Y" to the end of the pattern	• Box drawer height: $4^{5/16''}$		
Α	Box/Box/File	24" deep floorstanding pedestals do	number to specify a front color that	<ul> <li>Box drawer width: 12 <sup>1</sup>/16"</li> <li>Box drawer depth: 18 <sup>3</sup>/8"</li> </ul>		
117	Soft Grey paint finish	not include a back panel. Back panels must be ordered separately. 18" and 30" floorstanding pedestals have backs standard.	is different than the case color. P3 pricing automatically applies for all colors when utilizing this option.	<ul> <li>File drawer depth: 10 %</li> <li>File drawer width: 12 1/16"</li> <li>File drawer depth: 18 %</li> </ul>		

### Pedestals Steel Front Mobile Pedestals

description	W	d	h	lock	pattern no.	P1	P2	P3
Mobile Pedestal with one box and one file drawer	147/8″	16³/4″	20 5/8"	Y	DS2PML18F	\$805.	\$927.	\$967.
	147/8"	223/4"	205/8"	Y	DS2PML24F	577.	663.	691.
Mobile Pedestal with two box and one file drawer	147/8″	16³/4″	263/8"	Y	DS2PML18A	906.	1,041.	1,086.
	147/8"	223/4"	263/8"	Y	DS2PML24A	643.	741.	773.

Mobile Pedestal with two file drawers	147/8″	16³/4″	26³/8″	Y	DS2PML18B	878.	1,011.	1,054.
$\sim$	147/8"	$22^{3}/4''$	26³/8″	Y	DS2PML24B	643.	741.	773.
$\langle \rangle$								



Order Cod	de	Specification Information	Application Notes	Critical Dimensions		
Example:	DS2PML24A-117	Add \$50 list for Mobile Handle.	Hanging rails and other accessories	Dimensions under, <b>w, d</b> and <b>h</b> are		
DS2	Series 2 Steel Front	Add a " <b>P</b> " between the " <b>L</b> " lock	are not included and must be	actual to the nearest 1/16"		
PM	Pedestal Mobile	code and the case size to designate the handle option, <i>example</i>	ordered separately. (See pedestal accessories page (197), for pricing	24" Deep Floorstanding Pedestal		
L	Locking	(DS2PMLP24A)	and ordering information)	Internal Drawer Dimensions		
24	Depth	Deduct \$35 list for units without a	Add a "Y" to the end of the pattern	• Box drawer height: 4 <sup>5</sup> /16"		
A	Box/Box/File	top. Add an <b>"O</b> " in place of the <b>"M</b> "	number to specify a front color that is different than the case color. P3	<ul> <li>Box drawer width: 12<sup>1</sup>/16"</li> <li>Box drawer depth: 18<sup>3</sup>/8"</li> <li>File drawer height: 9<sup>1</sup>/4"</li> </ul>		
117	Soft Grey paint finish	in the pattern number to designate				
		the no-top option, <i>example</i> (DS2POL18A)	pricing automatically applies for all colors when utilizing this option.	<ul> <li>File drawer width: 12 1/16"</li> <li>File drawer depth: 18 3/8"</li> </ul>		

### **Pedestals Steel Front** Double Wide Pedestals

description	W	d	h	lock	pattern no.	P1	P2	P3
Doublewide Pedestal with two file drawers	30″	18³/4″	26 7/8"	Y	DS2DW30L	\$832.	\$957.	\$998.
	36″	18³/4″	26 7/8"	Y	DS2DW36L	879.	1,012.	1,055.

e
ອັ
a
5
÷.
05
Ħ
5
_ <u>2</u>
ш.
ð
æ
ž
S
2
6
ries
e)

Example:	DS2DW30L-117
DS2	Series 2 Steel Front
DW	Doublewide Pedestal
30	30″ wide
L	Locking
117	Soft Grey paint finish

**Specification Information** Deduct \$20 from the list price for non-locking units. Substitute the "L" suffix with an "**N**" within the pattern number to designate a non-locking unit, *example* (DS2DW36L).

### **Application Notes**

Doublewide pedestals are not intended for freestanding use and intended for freestanding use and must be secured beneath a panel supported worksurface. (See Calibre lateral files price list for two drawer files that can be used for freestanding applications)

Add a "Y" to the end of the pattern number to specify a front color that is different than the case color. P3 pricing automatically applies for all colors when utilizing this option.

#### **Critical Dimensions**

Dimensions under,  $\boldsymbol{w},\boldsymbol{d}$  and  $\boldsymbol{h}$  are actual to the nearest 1/16".

Doublewide Pedestal Internal Drawer Dimensions

- Lateral drawer height: 9<sup>3</sup>/<sub>4</sub>"
  Lateral drawer width: 26<sup>3</sup>/<sub>4</sub>" and
- $32^{3/24''}$
- Lateral drawer depth: 15<sup>3</sup>/4"

### Overhead Storage Steel Front with Dividends Mounting Brackets Panel Mount Overhead Storage

description	W	d	h	lock	pattern no.	P1	P2	P3
Panel mount overhead cabinet with lock	23 7/8"	141/8"	15"	Y	DS2PM24L	\$450.	\$519.	\$542.
$\sim$	297/8"	141/8″	15"	Y	DS2PM30L	450.	519.	542.
	35 7/8"	141/8″	15"	Y	DS2PM36L	490.	564.	587.
	41 7/8"	141/8″	15"	Y	DS2PM42L	535.	614.	639.
	47 7/8"	141/8″	15"	Y	DS2PM48L	587.	675.	705.
$\downarrow$	53 7/8"	141/8″	15"	Y	DS2PM54L	698.	803.	839.
	597/8″	141/8″	15"	Y	DS2PM60L	698.	803.	839.
	65 7/8″	141/8″	15"	Y	DS2PM66L	778.	895.	933.
	71 7/8″	14 1/8"	15"	Y	DS2PM72L	778.	895.	933.

DS2 Series 2 Steel Front DS2 Neurot Overhead Munt Overhead Number of the series 2 Steel Front C suffix with an "N" within the series of th	Order Code		Specification Information	Application Notes	Critical Dimensions		
2424" wideLLocking117Soft Grey paint finish24" through 48" wide units have a single door. 54" through 66" wide units have off-set double doors. 72" wide units have two doors. Units with two doors have two locks.24" through 48" wide units have a single door. 54" through 66" wide units have two doors. Units with two doors have two locks.24" through 48" wide units have a single door. 54" through 66" wide units have two doors. Units with two doors have two locks.24" through 48" wide units have a single door. 54" through 66" wide units have two doors. Units 	DS2 PM 24 L	Series 2 Steel Front Panel Mount Overhead 24" wide Locking	non-locking units. Substitute the "L" suffix with an "N" within the pattern number to designate a non-locking unit, <i>example</i> (DS2PM24N). Units with two doors, deduct \$40 from the list. 24" through 48" wide units have a single door. 54" through 66" wide units have off-set double doors. 72" wide units have two doors. Units	<ul> <li>wall mounted using the Dividends Overhead Wall-mount Bracket. (See S2 overhead accessories)</li> <li>Touch Down kits are intended for use with steel door fronts only. (See S2 overhead accessories for Touch-down kits for overheads)</li> <li>Add \$157 list for Touch Down mechanism. Touch Down requires adding an "E" to the pattern number as indicated DS2PM24EL. For units with two doors add \$314 to the list.</li> <li>Add a "Y" to the end of the pattern number to specify a front color that is different than the case color. P3 pricing automatically applies for all</li> </ul>	Dimensions under, <b>w, d</b> and <b>h</b> are actual to the nearest <sup>1</sup> /16".		

### Overhead Storage Steel Front with Dividends Mounting Brackets Up-Mount Overhead Storage

h

15''

lock

Y

v

pattern no.

DS2UM30L

Dealimaci

P2

\$705.

700

P1

\$613.

620

P3

\$735.

760. 784. 797. 1,072. 1,072. 1,121. 1,121.

78.

	35 '/8"	14 78	15	Ŷ	DS20M36L	632.	728.
	41 7/8"	141/8″	15"	Y	DS2UM42L	654.	750.
	47 7/8"	141/8″	15"	Y	DS2UM48L	665.	765.
	53 7/8″	141/8″	15''	Y	DS2UM54L	895.	1,028.
	59 7/8"	141/8″	15''	Y	DS2UM60L	895.	1,028.
v	65 7/8″	141/8″	15''	Y	DS2UM66L	934.	1,074.
	71 %"	141/8"	15"	Υ	DS2UM72L	934.	1,074.
Series 2 Steel Front Up-Mount Bracket	7/8″	12³/16″	11³/4″	N/A	DB1U18	67.	73.
(Dividends)							

 $\mathbf{d}$ 

141/8"

1 4 1/-//

w

297/8"

2 77.11

Example:	DS2UM30L-117
DS2	Series 2 Steel Front
UM	Up-Mount Overhead
30	30" wide

Locking

Soft Grey paint finish

**Order Code** 

L

117

description

Up-mount overhead cabinet with back and lock

**Specification Information** Deduct \$20 from the list price for non-locking units. Substitute the "L" suffix with an "N" within the pattern number to designate a non-locking unit, *example* (DS2UM30N). Units with two doors, deduct \$40 from the list.

 $24^{\prime\prime}$  through  $48^{\prime\prime}$  wide units have a single door. 54" through 66" wide units have off-set double doors. 72" wide units have two doors. Units with two doors have two locks.

Up-mount overhead cabinets include an enclosed back.

Up-mount brackets are required and must be ordered separately.

Touch Down kits are intended for use with steel door fronts only. (See S2 overhead accessories for Touch-down kits for overheads)

**Application Notes** 

Add \$157 list for Touch Down mechanism. Touch Down requires adding an "E" to the pattern number as indicated DS2UM30EL. For units with two doors add \$314 to the list.

Add a "Y" to the end of the pattern number to specify a front color that is different than the case color. P3 pricing automatically applies for all colors when utilizing this option.

Dimensions under, w, d and h are actual to the nearest 1/16".

### Overhead Storage Steel Front with Dividends Mounting Brackets Stanchion Mount Overhead Storage

Series 2 Storage

description	W	d	h	lock	pattern no.	P1	P2	P3
Stanchion mount overhead cabinet with back and	357/8″	141/8″	15″	Y	DS2OD36L	\$1,009.	\$1,160.	\$1,212.
lock	41 7/8"	141/8"	15"	Y	DS2OD42L	1,029.	1,183.	1,235.
	47 %"	141/8"	15''	Y	DS2OD48L	1,043.	1,198.	1,249.
	53 %	141/8"	15"	Y	DS2OD54L	1,270.	1,460.	1,526.
	597/8″	141/8"	15"	Y	DS2OD60L	1,270.	1,460.	1,526.
	657/8″	141/8"	15''	Y	DS2OD66L	1,310.	1,508.	1,572.
	71 7/8″	141/8"	15''	Y	DS2OD72L	1,310.	1,508.	1,572.

Order Co	de	Specification Information	Application Notes	Critical Dimensions
Example: DS2 OD 36 L 117	DS2OD36L-117 Series 2 Steel Front Stanchion Mount Overhead 36" wide Locking Soft Grey paint finish	Deduct \$20 from the list price for non-locking units. Substitute the "L" suffix with an "N" within the pattern number to designate a non-locking unit, <i>example</i> (DS2OD36N). Units with two doors, deduct \$40 from the list. 36" through 48" wide units have a single door. 54" through 66" units have off-set double doors. 72" wide units have two doors. Units with two doors have two locks. Stanchion mount overhead storage cabinets include an enclosed back.	Touch Down kits are intended for use with steel door fronts only. (See S2 overhead accessories for Touch-down kits for overheads) Add \$157 list for Touch Down mechanism. Touch Down requires adding an "E" to the pattern number as indicated DS20D36EL. For units with two doors add \$314 to the list. Add a "Y" to the end of the pattern number to specify a front color that is different than the case color. P3 pricing automatically applies for all colors when utilizing this option.	Dimensions under, <b>w</b> , <b>d</b> and <b>h</b> are actual to the nearest <sup>1</sup> /16".

Series 2 Steel Front Storage

### Overhead Storage Steel Front with Reff Mounting Brackets Panel Mount Overhead Storage

description	W	d	h	lock	pattern no.	P1	P2	P3
Panel mount overhead cabinet with lock	23 7/8"	141/8″	15''	Y	RS2PM24L	\$513.	\$538.	\$565.
	297/8″	141/8″	15"	Y	RS2PM30L	513.	538.	565.
	35 7/8″	141/8"	15"	Y	RS2PM36L	524.	552.	579.
	41 7/8"	141/8″	15"	Y	RS2PM42L	538.	566.	594.
	47 %"	141/8″	15"	Y	RS2PM48L	558.	585.	614.
	53 7/8"	141/8″	15"	Y	RS2PM54L	766.	804.	844.
$\checkmark$	597/8″	141/8"	15"	Y	RS2PM60L	766.	804.	844.
	65 7/8″	141/8"	15"	Y	RS2PM66L	791.	830.	874.
	71 %"	141/8"	15"	Y	RS2PM72L	791.	830.	874.

Order Co	de	Specification Information	Application Notes	Critical Dimensions		
Example: <b>RS2</b>	RS2PM24L-113 Series 2 Steel Front	Deduct \$20 from the list price for non-locking units. Substitute the	Touch Down kits are intended for use with steel door fronts only. <i>(See</i>	Dimensions under, <b>w, d</b> and <b>h</b> are actual to the nearest <sup>1</sup> /16".		
1.52	(Reff)	<b>"L"</b> suffix with an <b>"N"</b> within the	S2 overhead accessories for			
PM	Panel Mount Overhead	Deduct \$20 from the list price for non-locking units. Substitute the 'L' suffix with an " <b>N</b> " within the battern number to designate a non-locking unit, example RS2PM24L). Units with two doors, deduct \$40 from the list. 24" through 48" wide units have a single door. 54" through 66" wide units have off-set double doors. 72" the vide units have two doors. Units	Touch-down kits for overheads)			
24	24" wide	(RS2PM24L). Units with two doors,	Add \$157 list for Touch Down mechanism. Touch Down requires			
L	Locking	deduct \$40 from the list.	adding and "E" to the pattern			
113	Dark Grey	24" through 48" wide units have a single door. 54" through 66" wide units have off-set double doors. 72" wide units have two doors. Units with two doors have two locks.	number as indicated RS2PM30 <b>E</b> L. For units with two doors add \$314 to the list.			

17

Note: this product features a steel front with Reff components mounting features.

### Overhead Storage Steel Front with Reff Mounting Brackets *Up-Mount Overhead Storage*

description	W	d	h	lock	pattern no.	P1	P2	P3
Up-mount overhead cabinet with back and lock	23 7/8"	141/8"	15"	Y	RS2UM24L	\$640.	\$674.	\$707.
·	297/8"	141/8"	15"	Y	RS2UM30L	640.	674.	707.
	35 7/8"	141/8"	15"	Y	RS2UM36L	662.	695.	730.
	41 7/8″	141/8"	15"	Y	RS2UM42L	682.	717.	750.
	47 1/8"	141/8"	15"	Y	RS2UM48L	694.	729.	766.
	53 7/8"	141/8"	15"	Y	RS2UM54L	935.	982.	1,030.
V	59 <sup>7</sup> /8″	141/8"	15"	Y	RS2UM60L	935.	982.	1,030.
	65 %	141/8"	15"	Y	RS2UM66L	972.	1,021.	1,073.
	71 7/8″	141/8"	15"	Y	RS2UM72L	972.	1,021.	1,073.
Series 2 Veneer Front Up-mount Overhead Bracket (Reff)	12 <sup>3</sup> /16"	<sup>7</sup> /8″	11³/4″		RB1U18	282.	297.	311.



Order Cod	de	Specification Information	Application Notes	Critical Dimensions
Example: <b>RS2UM30L-113</b> Deduct \$20 from the list price for	Touch Down kits are intended for	Dimensions under <b>w</b> , <b>d</b> and <b>h</b> ar		
RS2	Series 2 Steel Front (Reff)	"L" suffix with an "N" within the	use with steel door fronts only. (See S2 overhead accessories for Touch Down kits for overheads)	actual to the nearest ¼".
UM	Up-Mount Overhead	non-locking unit, example	5	
30	30" Wide	(RS2UM30N). Units with two doors,	Add \$157 list for Touch Down	
L	Locking	non-locking units. Substitute the us "L" suffix with an "N" within the S2 pattern number to designate a Da non-locking unit, example (RS2UM30N). Units with two doors, deduct \$40 from the list. 24" through 48" wide units have a single door. 54" through 66" wide units have off-set double doors. 72" th	mechanism. Touch Down requires adding and " <b>E</b> " to the pattern	
113	Dark Grey	single door. 54" through 66" wide	number as indicated RS2UM30 <b>E</b> L. For units with two doors add \$314 to the list.	

Up-mount brackets are required and must be ordered separately.

description	type	W	d	h	lock	pattern no.	P1	P2	P3
42" High Side Access Bookcase tower with two	left hand	147/8″	$23^{1}/2''$	41 5/16"	Y	DT3SBLH4215BBFL	\$1,422.	\$1,635.	\$1,706.
box and one file drawer (right hand shown)	right hand	147/8″	$23^{1/2''}$	415/16"	Y	DT3SBRH4215BBFL	1,422.	1,635.	1,706.
42" High Side Access Bookcase tower with two	left hand	14 7/8'''	23 <sup>1</sup> /2"	41 5/16"	Y	DT3SBLH4215FFL	1,356.	1,561.	1,628.
file drawers (right hand shown)	right hand	14 %"	$23^{1/2''}$	41 5/16"	Υ	DT3SBRH4215FFL	1,356.	1,561.	1,628.
50" High Single Door tower with two box and one	left hand	147/8″	23 <sup>1</sup> /2"	485/16"	Y	DT3SLH5015BBFL	1,667.	1,917.	2,000.
file drawer (right hand shown)	right hand	147/8″	$23^{1}/2''$	485/16″	Y	DT3SRH5015BBFL	1,667.	1,917.	2,000.



O	rd	٥r	C	od	Þ

Example:	DT3SBLH5715BBFL- 117
DT3	Series 2 Steel Front
SB	Side Access Bookcase
LH	Left Hand Access
57	57" High
15	15" Wide
В	Box Drawer
В	Box Drawer
F	File Drawer
L	Locking
117	Soft Grey paint finish

### **Specification Information**

For non-locking towers, deduct \$60 from the list price for single door and double door units or \$75 list for wardrobe units. Subtitute the "**L**" suffix with an "**N**"within the pattern number to designate a non-locking unit, example (DT3SLH5015BBF**N**) "M" drawers consisting of a box drawer body with a file drawer head are available by substituting any two "B" or any one "F" character within the pattern number, example (DT3SLH5015**M**FN). Multiple "M" drawers may be specified providing they equal the total modules available.

A 6" drawer, behind a cupboard door is available by adding the numeral 1 to the end of the pattern number, example

(DT3SLH6415BBFL1)Note: 6" drawers behind doors are not available within the wardrobe portion of towers. Drawers behind doors can be specified with fronts painted in one of 6 accent colors. If an accent color is not selected the fronts will be painted black. Accent colors include, (MEY) Memo Yellow, (MRG) Marine Grey, (SFG)Seafoam Green, (REG) Robbins Egg Blue, (SSP) Sunset Pink and (KRD) Knoll Red.

Note: Drawer behind door list pricing is as follows: 1= \$250

Application Notes Hanging rails and other accessories are not included and must be ordered separately. Hanging rails are included with 24" and 30" wide lateral drawers only. (See Tower Accessories for pricing and order entry information)

Half depth adjustable shelves and coat hooks may be ordered separately allowing the cupboard area of the 15", 24" and 30" wide towers to support binders as well as shorter coats. (See Tower Accessories for pricing and order entry information)Note: Series 2 Steel front doors are standard without a handle. Handles may be ordered for cupboard doors as a special.

Single door towers: Include (2) locks

Double door towers: Include (2) locks

Wardrobe towers: Include (3) locks

 $15^{\prime\prime}$  wide Side Access Bookcase and Display towers: Include (1) lock

24" wide Side Access Bookcase and Display towers: Include (2) locks

### Dimensions under, **w**, **d** and **h** are actual to the nearest <sup>1</sup>/<sub>16</sub>" 42", 50", 57" and 64" Tower Internal

**Critical Dimensions** 

Dimensions

- Box and M drawer height: 4<sup>5</sup>/16"
- Box and M drawer width: 12<sup>1</sup>/16"
- Box and M drawer depth: 18<sup>3</sup>/8"
- File drawer height: 9<sup>1</sup>/4"
- File drawer width: 12<sup>1</sup>/16"
- File drawer depth: 18<sup>3</sup>/8"

**Note:** All towers are configured from the top down with standard combinations of box and file drawers.

description	type	W	d	h	lock	pattern no.	P1	P2	P3
50″ High Single Door tower with two file drawers	left hand	14 %"	$23^{1/2''}$	485/16″	Y	DT3SLH5015FFL	\$1,503.	\$1,729.	\$1,803.
(right hand shown)	right hand	147/8″	$23^{1/2''}$	485/16"	Y	DT3SRH5015FFL	1,503.	1,729.	1,803.
50" High Single Door tower with two box and two	left hand	$14^{7}/8''$	$23^{1}/2''$	485/16"	Y	DT3SLH5015BBFFL	1,824.	2,097.	2,190.
file drawers (right hand shown)	right hand	147/8″	$23^{1/2''}$	485/16"	Y	DT3SRH5015BBFFL	1,824.	2,097.	2,190.

50" High Single Door tower with three file	left hand	147/8″	$23^{1}/2''$	485/16″	Y	DT3SLH5015FFFL	1,687.	1,939.	2,024.
drawers (right hand shown)	right hand	14 %"	$23^{1}/2''$	485/16"	Y	DT3SRH5015FFFL	1,687.	1,939.	2,024.
~									



unit, example (DT3SLH5015BBFN)

Order Co	de		Application Notes	Critical Dimensions
Example:	DT3SBLH5715BBFL- 117	<b>"M"</b> drawers consisting of a box drawer body with a file drawer head	Hanging rails and other accessories are not included and must be	Dimensions under, <b>w</b> , <b>d</b> and <b>h</b> are actual to the nearest <sup>1</sup> /16"
DT3 SB	Series 2 Steel Front Side Access Bookcase	are available by substituting any two "B" or any one "F" character within	ordered separately. Hanging rails are included with 24" and 30" wide	42", 50", 57" and 64" Tower Internal Dimensions
LH 57	Left Hand Access	the pattern number, example (DT3SLH5015 <b>M</b> FN). Multiple "M" drawers may be specified providing	lateral drawers only. (See Tower Accessories for pricing and order entry information)	<ul> <li>Box and M drawer height: 4<sup>5</sup>/16"</li> <li>Box and M drawer width: 12<sup>1</sup>/16"</li> </ul>
15	57" High 15" Wide	they equal the total modules available.	Half depth adjustable shelves and coat hooks may be ordered	<ul> <li>Box and M drawer depth: 18<sup>3</sup>/<sub>8</sub>"</li> <li>File drawer height: 9<sup>1</sup>/<sub>4</sub>"</li> </ul>
B B	Box Drawer Box Drawer	A 6" drawer, behind a cupboard door is available by adding the	separately allowing the cupboard area of the 15", 24" and 30" wide	<ul> <li>File drawer width: 12<sup>1</sup>/16"</li> <li>File drawer depth: 18<sup>3</sup>/8"</li> </ul>
F L	File Drawer Locking	numeral 1 to the end of the pattern number, example (DT3SLH6415BBFL <b>1)Note:</b> 6"	towers to support binders as well as shorter coats. (See Tower Accessories for pricing and order entry	<b>Note:</b> All towers are configured from the top down with standard combinations of box and file
117	Soft Grey paint finish	drawers behind doors are not available within the wardrobe	information)Note: Series 2 Steel front doors are standard without a handle.	drawers.
Specifica	tion Information	portion of towers. Drawers behind doors can be specified with fronts	Handles may be ordered for cupboard doors as a special.	
	ocking towers, deduct \$60 ist price for single door	painted in one of 6 accent colors. If an accent color is not selected the	Single door towers: Include (2) locks	
	e door units or \$75 list for units. Subtitute the " <b>L</b> "	fronts will be painted black. Accent colors include, <b>(MEY)</b> Memo Yellow, <b>(MRG)</b> Marine Grey, <b>(SFG)</b> Seafoam	Double door towers: Include (2) locks	
number to	a an " <b>N</b> " within the pattern designate a non-locking	Green, ( <b>REG</b> ) Robbins Egg Blue, ( <b>SSP</b> ) Sunset Pink and ( <b>KRD</b> ) Knoll	Wardrobe towers: Include (3) locks	

15" wide Side Access Bookcase and Display towers: Include (1) lock

24" wide Side Access Bookcase and Display towers: Include (2) locks

### Note: Drawer behind door list pricing is as follows: 1= \$250

Red.

description	type	w	d	h	lock	pattern no.	P1	P2	P3
50" High Side Access Bookcase tower with two	left hand	147/8″	$23^{1/2''}$	485/16″	Y	DT3SBLH5015BBFL	\$1,500.	\$1,723.	\$1,799.
box and one file drawer (right hand shown)	right hand	14 %"	$23^{1/2''}$	485/16"	Y	DT3SBRH5015BBFL	1,500.	1,723.	1,799.
50" High Side Access Bookcase tower with two	left hand	147/8″	23 <sup>1</sup> /2"	485/16"	Y	DT3SBLH5015FFL	1,422.	1,635.	1,706.
file drawers (right hand shown)	right hand	147/8″	$23^{1}/2''$	485/16"	Y	DT3SBRH5015FFL	1,422.	1,635.	1,706.
57" High Single Door tower with two file drawers	left hand	14 %"	$23^{1/2''}$	56³/16″	Y	DT3SLH5715FFL	1,542.	1,775.	1,849.
(right hand shown)	right hand	147/8″	231/2"	56³/16″	Y	DT3SRH5715FFL	1,542.	1,775.	1,849.

Order Cod
-----------

Example:	DT3SBLH5715BBFL- 117
DT3	Series 2 Steel Front
SB	Side Access Bookcase
LH	Left Hand Access
57	57″ High
15	15" Wide
В	Box Drawer
В	Box Drawer
F	File Drawer
L	Locking
117	Soft Grey paint finish

### **Specification Information**

For non-locking towers, deduct \$60 from the list price for single door and double door units or \$75 list for wardrobe units. Subtitute the "L" suffix with an "**N**"within the pattern number to designate a non-locking unit, example (DT3SLH5015BBF**N**) "M" drawers consisting of a box drawer body with a file drawer head are available by substituting any two "B" or any one "F" character within the pattern number, example (DT3SLH5015MFN). Multiple "M" drawers may be specified providing they equal the total modules available.

A 6" drawer, behind a cupboard door is available by adding the numeral 1 to the end of the pattern number, example

(DT3SLH6415BBFL1)Note: 6" drawers behind doors are not available within the wardrobe portion of towers. Drawers behind doors can be specified with fronts painted in one of 6 accent colors. If an accent color is not selected the fronts will be painted black. Accent colors include, (MEY) Memo Yellow, (MRG) Marine Grey, (SFG)Seafoam Green, (REG) Robbins Egg Blue, (SSP) Sunset Pink and (KRD) Knoll Red.

Note: Drawer behind door list pricing is as follows: 1= \$250

Application Notes Hanging rails and other accessories are not included and must be ordered separately. Hanging rails are included with 24" and 30" wide lateral drawers only. (See Tower Accessories for pricing and order entry information)

Half depth adjustable shelves and coat hooks may be ordered separately allowing the cupboard area of the 15", 24" and 30" wide towers to support binders as well as shorter coats. (See Tower Accessories for pricing and order entry information)Note: Series 2 Steel front doors are standard without a handle. Handles may be ordered for cupboard doors as a special.

Single door towers: Include (2) locks

Double door towers: Include (2) locks

Wardrobe towers: Include (3) locks

 $15^{\prime\prime}$  wide Side Access Bookcase and Display towers: Include (1) lock

24" wide Side Access Bookcase and Display towers: Include (2) locks

## Dimensions under, w, d and h are actual to the nearest $\frac{1}{16''}$

**Critical Dimensions** 

 $42^{\prime\prime},\,50^{\prime\prime},\,57^{\prime\prime}$  and  $64^{\prime\prime}$  Tower Internal Dimensions

- Box and M drawer height: 4<sup>5</sup>/16"
- Box and M drawer width: 12<sup>1</sup>/16"
- Box and M drawer depth: 18<sup>3</sup>/8"
- File drawer height: 9<sup>1</sup>/4"
- File drawer width: 12<sup>1</sup>/16"
- File drawer depth: 18<sup>3</sup>/8"

**Note:** All towers are configured from the top down with standard combinations of box and file drawers.

description	type	W	d	h	lock	pattern no.	P1	P2	P3
57" High Single Door tower with two box and one	left hand	147/8″	23 <sup>1</sup> /2"	56³/16″	Y	DT3SLH5715BBFL	\$1,706.	\$1,961.	\$2,046.
file drawer (right hand shown)	right hand	147/8″	$23^{1/2''}$	56³/16″	Y	DT3SRH5715BBFL	1,706.	1,961.	2,046.
57" High Single Door tower with three file	left hand	147/8″	231/2"	56³/16″	Y	DT3SLH5715FFFL	1,725.	1,983.	2,067.
drawers (right hand shown)	right hand	147/8″	$23^{1/2''}$	56³/16″	Y	DT3SRH5715FFFL	1,725.	1,983.	2,067.
57" High Side Access Bookcase tower with two	left hand	147/8″	23 <sup>1</sup> /2"	56³/16″	Y	DT3SBLH5715FFL	1,542.	1,775.	1,849.
file drawers (right hand shown)	right hand	147/8″	$23^{1}/2''$	56³/16″	Y	DT3SBRH5715FFL	1,542.	1,775.	1,849.

Order C	Code
---------	------

Example:	DT3SBLH5715BBFL- 117
DT3	Series 2 Steel Front
SB	Side Access Bookcase
LH	Left Hand Access
57	57" High
15	15" Wide
В	Box Drawer
В	Box Drawer
F	File Drawer
L	Locking
117	Soft Grey paint finish

### **Specification Information**

For non-locking towers, deduct \$60 from the list price for single door and double door units or \$75 list for wardrobe units. Subtitute the "L" suffix with an "**N**"within the pattern number to designate a non-locking unit, example (DT3SLH5015BBF**N**) "M" drawers consisting of a box drawer body with a file drawer head are available by substituting any two "B" or any one "F" character within the pattern number, example (DT3SLH5015MFN). Multiple "M" drawers may be specified providing they equal the total modules available.

A 6" drawer, behind a cupboard door is available by adding the numeral 1 to the end of the pattern number, example

(DT3SLH6415BBFL1)Note: 6" drawers behind doors are not available within the wardrobe portion of towers. Drawers behind doors can be specified with fronts painted in one of 6 accent colors. If an accent color is not selected the fronts will be painted black. Accent colors include, (MEY) Memo Yellow, (MRG) Marine Grey, (SFG)Seafoam Green, (REG) Robbins Egg Blue, (SSP) Sunset Pink and (KRD) Knoll Red.

Note: Drawer behind door list pricing is as follows: 1= \$250

Hanging rails and other accessories are not included and must be ordered separately. Hanging rails are included with 24" and 30" wide lateral drawers only. (See Tower Accessories for pricing and order entry information)

**Application Notes** 

Half depth adjustable shelves and coat hooks may be ordered separately allowing the cupboard area of the 15", 24" and 30" wide towers to support binders as well as shorter coats. (See Tower Accessories for pricing and order entry information)Note: Series 2 Steel front doors are standard without a handle. Handles may be ordered for cupboard doors as a special.

Single door towers: Include (2) locks

Double door towers: Include (2) locks

Wardrobe towers: Include (3) locks

15" wide Side Access Bookcase and Display towers: Include (1) lock

24" wide Side Access Bookcase and Display towers: Include (2) locks

## Dimensions under, **w**, **d** and **h** are actual to the nearest <sup>1</sup>/16"

**Critical Dimensions** 

 $42^{\prime\prime},\,50^{\prime\prime},\,57^{\prime\prime}$  and  $64^{\prime\prime}$  Tower Internal Dimensions

- Box and M drawer height: 45/16"
- Box and M drawer width: 121/16"
- Box and M drawer depth: 183/8"
- File drawer height: 9<sup>1</sup>/4"
- File drawer width: 121/16"
- File drawer depth: 18<sup>3</sup>/8"

**Note:** All towers are configured from the top down with standard combinations of box and file drawers.

description	type	w	d	h	lock	pattern no.	P1	P2	P3
57" High Side Access Bookcase tower with two	left hand	147/8″	23 ½″	56³/16″	Y	DT3SBLH5715BBFL	\$1,706.	\$1,961.	\$2,046.
box and one file drawer (right hand shown)	right hand	147/8″	$23^{1/2''}$	56³/16″	Y	DT3SBRH5715BBFL	1,706.	1,961.	2,046.
64" High Single Door tower with two box and one	left hand	147/8″	23 1/2"	63 <sup>5</sup> /16″	Y	DT3SLH6415BBFL	1,745.	2,007.	2,093.
file drawer (right hand shown)	right hand	147/8″	$23^{1/2''}$	63 5/16"	Y	DT3SRH6415BBFL	1,745.	2,007.	2,093.
64" High Single Door tower with two file drawers	left hand	147/8″	$23^{1/2''}$	63 5/16"	Y	DT3SLH6415FFL	1,582.	1,820.	1,899.
(right hand shown)	right hand	$14^{7}/8''$	$23^{1/2''}$	63 5/16"	Y	DT3SRH6415FFL	1,582.	1,820.	1,899.



Order Co	de		Application Notes	Critical Dimensions
Example:	DT3SBLH5715BBFL- 117	" <b>M</b> " drawers consisting of a box drawer body with a file drawer head	Hanging rails and other accessories are not included and must be	Dimensions under, <b>w</b> , <b>d</b> and <b>h</b> are actual to the nearest <sup>1</sup> /16"
DT3	Series 2 Steel Front	are available by substituting any two	ordered separately. Hanging rails	42", 50", 57" and 64" Tower Internal
SB	Side Access Bookcase	"B" or any one "F" character within the pattern number, example	are included with 24" and 30" wide lateral drawers only. <i>(See Tower</i>	Dimensions
LH	Left Hand Access	(DT3SLH5015MFN). Multiple "M"	Accessories for pricing and order	• Box and M drawer height: 4 <sup>5</sup> /16"
57	57" High	drawers may be specified providing	entry information)	• Box and M drawer width: 12 <sup>1</sup> /16"
15	15" Wide	they equal the total modules available.	Half depth adjustable shelves and	<ul> <li>Box and M drawer depth: 18<sup>3</sup>/8"</li> <li>File drawer height: 9<sup>1</sup>/4"</li> </ul>
В	Box Drawer		coat hooks may be ordered	• File drawer width: 12 1/16"
В	Box Drawer	A 6" drawer, behind a cupboard door is available by adding the	separately allowing the cupboard area of the 15", 24" and 30" wide	• File drawer depth: 18 <sup>3</sup> /8"
F	File Drawer	numeral 1 to the end of the pattern	towers to support binders as well as	Note: All towers are configured
L	Locking	number, example	shorter coats. (See Tower Accessories	from the top down with standard
117	Soft Grey paint finish	(DT3SLH6415BBFL1)Note: 6" drawers behind doors are not	for pricing and order entry information)Note: Series 2 Steel front	combinations of box and file drawers.
Specifica	tion Information	available within the wardrobe portion of towers. Drawers behind doors can be specified with fronts	doors are standard without a handle. Handles may be ordered for cupboard doors as a special.	ulaweis.
	ocking towers, deduct \$60 ist price for single door	painted in one of 6 accent colors. If an accent color is not selected the	Single door towers: Include (2) locks	
and doubl wardrobe	e door units or \$75 list for units. Subtitute the " <b>L</b> "	fronts will be painted black. Accent colors include, <b>(MEY)</b> Memo Yellow, <b>(MRG)</b> Marine Grey, <b>(SFG)</b> Seafoam	Double door towers: Include (2) locks	
	an " <b>N</b> "within the pattern designate a non-locking	Green, <b>(REG)</b> Robbins Egg Blue, <b>(SSP)</b> Sunset Pink and <b>(KRD)</b> Knoll	Wardrobe towers: Include (3) locks	
	ple (DT3SLH5015BBF <b>N</b> )	Red.	15" wide Side Access Bookcase and Display towers: Include (1) look	

Note: Drawer behind door list pricing is as follows: 1= \$250

 $15^{\prime\prime}$  wide Side Access Bookcase and Display towers: Include (1) lock

 $24^{\prime\prime}$  wide Side Access Bookcase and Display towers: Include (2) locks

description	type	W	d	h	lock	pattern no.	P1	P2	P3
64" High Single Door tower with two box and two	left hand	147/8″	$23^{1}/2''$	63 <sup>5</sup> /16"	Y	DT3SLH6415BBFFL	\$1,887.	\$2,170.	\$2,265.
file drawers (right hand shown)	right hand	147/8″	$23^{1/2''}$	63 5/16"	Y	DT3SRH6415BBFFL	1,887.	2,170.	2,265.
64" High Single Door tower with three file	left hand	147/8″	$23^{1/2''}$	63 5/16"	Y	DT3SLH6415FFFL	1,761.	2,026.	2,115.
drawers (right hand shown)	right hand	147/8″	$23^{1}/2''$	635/16"	Y	DT3SRH6415FFFL	1,761.	2,026.	2,115.
64" High Single Door tower with four file drawers	left hand	147/8″	$23^{1/2''}$	63 <sup>5</sup> /16"	Y	DT3SLH6415FFFFL	1,916.	2,203.	2,300.
(right hand shown)	right hand	147/8″	$23^{1/2''}$	63 <sup>5</sup> /16"	Y	DT3SRH6415FFFFL	1,916.	2,203.	2,300.



Order Co	de		Application Notes	<b>Critical Dimensions</b>
Example:	DT3SBLH5715BBFL- 117	"M" drawers consisting of a box drawer body with a file drawer head	Hanging rails and other accessories are not included and must be	Dimensions under, <b>w</b> , <b>o</b> actual to the nearest <sup>1</sup> /10
DT3	Series 2 Steel Front	are available by substituting any two "B" or any one "F" character within	ordered separately. Hanging rails are included with 24" and 30" wide	42", 50", 57" and 64" T
SB	Side Access Bookcase	the pattern number, example	lateral drawers only. <i>(See Tower</i>	Dimensions
LH	Left Hand Access	(DT3SLH5015MFN). Multiple "M"	Accessories for pricing and order	Box and M drawer h
57	57" High	drawers may be specified providing they equal the total modules	entry information)	<ul> <li>Box and M drawer w</li> <li>Box and M drawer d</li> </ul>
15	15" Wide	available.	Half depth adjustable shelves and	<ul> <li>File drawer height: 9</li> </ul>
В	Box Drawer		coat hooks may be ordered	• File drawer width: 1
В	Box Drawer	A 6" drawer, behind a cupboard door is available by adding the	separately allowing the cupboard area of the 15″, 24″ and 30″ wide	• File drawer depth: 1
F	File Drawer	numeral 1 to the end of the pattern	towers to support binders as well as	Note: All towers are co
L	Locking	number, example	shorter coats. (See Tower Accessories	from the top down with
117	Soft Grey paint finish	(DT3SLH6415BBFL1)Note: 6" drawers behind doors are not	for pricing and order entry information)Note: Series 2 Steel front	combinations of box an drawers.
Specification Information		available within the wardrobe portion of towers. Drawers behind doors can be specified with fronts	doors are standard without a handle. Handles may be ordered for cupboard doors as a special.	diamoro.
	ocking towers, deduct \$60	painted in one of 6 accent colors. If an accent color is not selected the	Single door towers: Include (2) locks	
and doubl wardrobe	ist price for single door e door units or \$75 list for units. Subtitute the " <b>L</b> "	fronts will be painted black. Accent colors include, <b>(MEY)</b> Memo Yellow, <b>(MRG)</b> Marine Grey, <b>(SFG)</b> Seafoam	Double door towers: Include (2) locks	
number to	an an " <b>N</b> " within the pattern designate a non-locking	Green, <b>(REG)</b> Robbins Egg Blue, <b>(SSP)</b> Sunset Pink and <b>(KRD)</b> Knoll	Wardrobe towers: Include (3) locks	
	DTOCI HEALEDDEN)	Pad	ID WIGE SIDE Access Bookcase and	

and double door units or \$75 list for wardrobe units. Subtitute the "L" suffix with an " ${\bf N}$  "within the pattern number to designate a non-locking unit, example (DT3SLH5015BBFN) Red.

> Note: Drawer behind door list pricing is as follows: 1= \$250

15" wide Side Access Bookcase and Display towers: Include (1) lock

24" wide Side Access Bookcase and Display towers: Include (2) locks

### sions under, **w, d** and **h** are to the nearest 1/16"

)", 57" and 64" Tower Internal sions

- and M drawer height: 45/16"
- and M drawer width: 121/16"
- and M drawer depth: 18<sup>3</sup>/8" drawer height: 9<sup>1</sup>/4"

- drawer width: 12<sup>1</sup>/16" drawer depth: 18<sup>3</sup>/8"

All towers are configured e top down with standard nations of box and file s.

1,807.

1,571.

1,885.

description	type	W	d	h	lock	pattern no.	P1	P2	P3
64" High Side Access Bookcase tower with two	left hand	$14^{7}/8''$	23 <sup>1</sup> /2"	635/16"	Y	DT3SBLH6415BBFL	\$1,551.	\$1,785.	\$1,861.
box and one file drawer (right hand shown)	right hand	147/8″	$23^{1/2''}$	635/16"	Υ	DT3SBRH6415BBFL	1,551.	1,785.	1,861.
64" High Side Access Bookcase tower with two	left hand	147/8″	23 <sup>1</sup> /2"	63 5/16"	Y	DT3SBLH6415FFL	1,476.	1,696.	1,768.
file drawers (right hand shown)	right hand	15''	$23^{1/2''}$	635/16"	Υ	DT3SBRH6415FFL	1,476.	1,696.	1,768.
64" High Side Access Display tower with two box	left hand	147/8″	231/2"	63 <sup>5</sup> /16"	Y	DT3BDLH6415BBFL	1,571.	1,807.	1,885.

 $23^{1/2}$ 

14 %

right hand

$\sim$	Ø
	$\nabla$

Note: Display towers are open to access on two sides, i.e., the front and one side.

Y

635/16"

DT3BDRH6415BBFL

### **Order Code**

Example:	DT3SBLH5715BBFL- 117
DT3	Series 2 Steel Front
SB	Side Access Bookcase
LH	Left Hand Access
57	57″ High
15	15" Wide
В	Box Drawer
В	Box Drawer
F	File Drawer
L	Locking
117	Soft Grey paint finish

and one file drawer (right hand shown)

### **Specification Information**

For non-locking towers, deduct \$60 from the list price for single door and double door units or \$75 list for wardrobe units. Subtitute the "L" suffix with an "N" within the pattern number to designate a non-locking unit, example (DT3SLH5015BBFN) " $\ensuremath{\mathsf{M}}\xspace$  " drawers consisting of a box drawer body with a file drawer head are available by substituting any two "B" or any one "F" character within the pattern number, example (DT3SLH5015MFN). Multiple "M" drawers may be specified providing they equal the total modules available.

A 6" drawer, behind a cupboard door is available by adding the numeral 1 to the end of the pattern number, example

(DT3SLH6415BBFL1)Note: 6" drawers behind doors are not available within the wardrobe portion of towers. Drawers behind doors can be specified with fronts painted in one of 6 accent colors. If an accent color is not selected the fronts will be painted black. Accent colors include, (MEY) Memo Yellow, (MRG) Marine Grey, (SFG)Seafoam Green, (REG) Robbins Egg Blue, (SSP) Sunset Pink and (KRD) Knoll Red.

Note: Drawer behind door list pricing is as follows: 1= \$250

**Application Notes** Hanging rails and other accessories are not included and must be ordered separately. Hanging rails are included with 24" and 30" wide lateral drawers only. (See Tower Accessories for pricing and order entry information)

Half depth adjustable shelves and coat hooks may be ordered separately allowing the cupboard area of the 15", 24" and 30" wide towers to support binders as well as shorter coats. (See Tower Accessories for pricing and order entry information)Note: Series 2 Steel front doors are standard without a handle. Handles may be ordered for cupboard doors as a special.

Single door towers: Include (2) locks

Double door towers: Include (2)locks

Wardrobe towers: Include (3) locks

15" wide Side Access Bookcase and Display towers: Include (1) lock

24" wide Side Access Bookcase and Display towers: Include (2) locks

### Dimensions under, w, d and h are actual to the nearest 1/16"

**Critical Dimensions** 

42", 50", 57" and 64" Tower Internal Dimensions

- Box and M drawer height: 45/16" •
- Box and M drawer width: 121/16"
- Box and M drawer depth: 183/8"
- File drawer height: 9<sup>1</sup>/4"
- File drawer width: 121/16" File drawer depth: 18<sup>3</sup>/8"
- Note: All towers are configured from the top down with standard combinations of box and file drawers.

description	type	W	d	h	lock	pattern no.	P1	P2	P3
64" High Side Access Display tower with two file	left hand	147/8″	$23^{1}/2''$	635/16"	Υ	DT3BDLH6415FFL	\$1,494.	\$1,719.	\$1,792.
drawers (right hand shown)	right hand	147/8″	$23^{1}/2''$	635/16"	Y	DT3BDRH6415FFL	1,494.	1,719.	1,792.

Note: Display towers are open to access on two sides, i.e., the front and one side.

P

### Order Code

Example:	DT3SBLH5715BBFL- 117
DT3	Series 2 Steel Front
SB	Side Access Bookcase
LH	Left Hand Access
57	57″ High
15	15" Wide
В	Box Drawer
В	Box Drawer
F	File Drawer
L	Locking
117	Soft Grey paint finish

### **Specification Information**

For non-locking towers, deduct \$60 from the list price for single door and double door units or \$75 list for wardrobe units. Subtitute the "L" suffix with an "N"within the pattern number to designate a non-locking unit, example (DT3SLH5015BBFN) "M" drawers consisting of a box drawer body with a file drawer head are available by substituting any two "B" or any one "F" character within the pattern number, example (DT3SLH5015MFN). Multiple "M" drawers may be specified providing they equal the total modules available.

A 6" drawer, behind a cupboard door is available by adding the numeral 1 to the end of the pattern number, example

(DT3SLH6415BBFL1)Note: 6" drawers behind doors are not available within the wardrobe portion of towers. Drawers behind doors can be specified with fronts painted in one of 6 accent colors. If an accent color is not selected the fronts will be painted black. Accent colors include, (MEY) Memo Yellow, (MRG) Marine Grey, (SFG)Seafoam Green, (REG) Robbins Egg Blue, (SSP) Sunset Pink and (KRD) Knoll Red.

Note: Drawer behind door list pricing is as follows: 1= \$250

Hanging rails and other accessories are not included and must be ordered separately. Hanging rails are included with 24" and 30" wide lateral drawers only. (See Tower Accessories for pricing and order entry information)

**Application Notes** 

Half depth adjustable shelves and coat hooks may be ordered separately allowing the cupboard area of the 15", 24" and 30" wide towers to support binders as well as shorter coats. (See Tower Accessories for pricing and order entry information)Note: Series 2 Steel front doors are standard without a handle. Handles may be ordered for cupboard doors as a special.

Single door towers: Include (2) locks

Double door towers: Include (2) locks

Wardrobe towers: Include (3) locks

15" wide Side Access Bookcase and Display towers: Include (1) lock

24" wide Side Access Bookcase and Display towers: Include (2) locks

## Dimensions under, $\bm{w}, \bm{d}$ and $\bm{h}$ are actual to the nearest ${}^1\!/{16}''$

**Critical Dimensions** 

 $42^{\prime\prime},\,50^{\prime\prime},\,57^{\prime\prime}$  and  $64^{\prime\prime}$  Tower Internal Dimensions

- Box and M drawer height: 45/16"
- Box and M drawer width: 121/16"
- Box and M drawer depth: 18<sup>3</sup>/<sub>8</sub>"
- File drawer height: 9<sup>1</sup>/4"
- File drawer width: 12<sup>1</sup>/16"
- File drawer depth: 18<sup>3</sup>/8"

**Note:** All towers are configured from the top down with standard combinations of box and file drawers.

description	type	w	d	h	lock	pattern no.	P1	P2	P3
42" High Side Access Bookcase with two box and	left hand	23 7/8"	$23^{1/2''}$	41 5/16"	Υ	DT3WSBLH4224BBFL	\$2,059.	\$2,368.	\$2,472.
one file drawer with wardrobe (left hand shown)	right hand	23 7/8"	$23^{1/2''}$	41 5/16"	Υ	DT3WSBRH4224BBFL	2,059.	2,368.	2,472.
42" High Side Access Bookcase with two file	left hand	23 %	$23^{1}/2''$	41 5/16"	Y	DT3WSBLH4224FFL	1,979.	2,277.	2,376.
drawers with wardrobe (left hand shown)	right hand	23 %"	$23^{1}/2''$	41 5/16"	Y	DT3WSBRH4224FFL	1,979.	2,277.	2,376.

50" High Single Door tower with wide drawer (left	left hand	237/8"	$23^{1/2''}$	485/16"	Y	DT3SLH5024WL	1,414.	1,626.	1,698.
hand shown)	right hand	237/8"	$23^{1}/_{2}''$	485/16"	Y	DT3SRH5024WL	1,414.	1,626.	1,698.
$\sim$									

#### Order Code

Example:	DT3SBLH5724BBFL- 117
DT3	Series 2 Steel Front
SB	Side Access Bookcase
LH	Left Hand Access
57	57" High
24	24" Wide
В	Box Drawer
В	Box Drawer
F	File Drawer
L	Locking
117	Soft Grey paint finish

### **Specification Information**

For non-locking towers, deduct \$60 from the list price for single door and double door units or \$75 list for units with wardrobe. Subtitute the "L" suffix with an "N" within the pattern number to designate a non-locking unit, example (DT3SLH6424BBFN) "M" drawers consisting of a box drawer body with a file drawer head are available by substituting any two "B" or any one "F" character within the pattern number, example (DT3SLH6424MFN). Multiple "M" drawers may be specified providing they equal the total modules available.

A 6" drawer, behind a cupboard door is available by adding the numeral 1 to the end of the pattern number, example (DT3SLH6424BBFL1)

Note: 6" drawer behind doors are not available within the wardrobe portion of towers. Drawers behind doors can be specified with fronts painted in one of 6 accent colors. If an accent color is not selected the fronts will be painted black. Accent colors include, (MEY) Memo Yellow, (MRG) Marine Grey, (SFG) Seafoam Green, (REG) Robbins Egg Blue, (SSP) Sunset Pink and (KRD) Knoll Red. Hanging rails and other accessories are not included and must be ordered separately. Hanging rails are included with 24" and 30" wide lateral drawers only. (See Tower Accessories for pricing and order entry information)

**Application Notes** 

Half depth adjustable shelves and coat hooks may be ordered separately allowing the cupboard and wardrobe area of the 15", 24" and 30" wide towers to support binders as well as shorter coats. (See Tower Accessories for pricing and order entry information)

Single door towers: Include (2) locks

Double door towers: Include (2)

Wardrobe towers: Include (3) locks

 $15^{\prime\prime}$  wide Side Access Bookcase and Display towers: Include (1) lock

24" wide Side Access Bookcase and Display towers: Include (2) locks Dimensions under, **w**, **d** and **h** are actual to the nearest  $\frac{1}{16''}$ 

**Critical Dimensions** 

50", 57" and 64" Tower Internal Dimensions

- Box and M drawer height: 45/16"
- Box and M drawer width: 12<sup>1</sup>/16"
- Box and M drawer depth: 183/8"
- File drawer height: 9<sup>1</sup>/4"
- File drawer width: 12<sup>1</sup>/16"
- File drawer depth: 18<sup>3</sup>/<sub>8</sub>"
  Wide drawer height: 9<sup>9</sup>/<sub>16</sub>"
- Wide drawer neight: 9716
  Wide drawer width: 20<sup>3</sup>/4"
- Wide drawer depth: 22<sup>7</sup>/8"

**Note:** All towers are configured from the top down with standard combinations of box and file drawers.

### Note: Drawer behind door list pricing is as follows:; 1= \$250

Note: Series 2 Steel front doors are standard without a handle. Handles may be ordered for cupboard doors as a special.

27

locks

type	W	d	h	lock	pattern no.	P1	P2	P3
left hand	23 7/8"	$23^{1}/2''$	485/16"	Y	DT3SLH5024WWL	\$1,647.	\$1,897.	\$1,979.
right hand	23 %	$23^{1/2''}$	485/16"	Y	DT3SRH5024WWL	1,647.	1,897.	1,979.
	23 7/8"	$23^{1/2''}$	485/16"	Y	DT3D5024WL	1,743.	2,004.	2,091.
by adding a	" <b>G</b> " betwee	en the 4th a	and 5th cha	racter of	the pattern number, exam	ple (DT3D <b>G</b> 6	6424WL). Ad	
	left hand right hand 24" and 30" by adding a	left hand         23 %"           right hand         23 %"           23 ½"         23 ½"           24" and 30" wide doub         by adding a "G" between	left hand $23\frac{7}{8}"$ $23\frac{1}{2}"$ right hand $23\frac{7}{8}"$ $23\frac{1}{2}"$ 23\frac{7}{8}" $23\frac{1}{2}"$ 23 <sup>7</sup> /8" $23\frac{1}{2}"$ 24" and 30" wide double door call by adding a " <b>G</b> " between the 4th at the formula of the second	left hand $23^{7}/8''$ $23^{1}/2''$ $48^{5}/16''$ right hand $23^{7}/8''$ $23^{1}/2''$ $48^{5}/16''$ 23^{7}/8'' $23^{1}/2''$ $48^{5}/16''$ 24" and 30" wide double door cabinets may by adding a "G" between the 4th and 5th cha	$\begin{array}{c c c c c c c c c c c c c c c c c c c $	Image: Image in the image. The image is a set of the image in the image.	Image: Image in the image. The image is a state in the image in the image. The image is a state in the image in the image. The image is a state in the image in the image in the image in the image in the image. The image is a state in the image in the image. The image is a state in the image in the image. The image is a state in the image in the image. The image is a state in the image int	left hand         23 <sup>7</sup> /8"         23 <sup>1</sup> /2"         48 <sup>3</sup> /16"         Y         DT3SLH5024WWL         \$1,647.         \$1,897.           right hand         23 <sup>7</sup> /8"         23 <sup>1</sup> /2"         48 <sup>5</sup> /16"         Y         DT3SRH5024WWL         1,647.         1,897.

50″ High Double Door tower with two wide	23	3 <sup>7</sup> /8" 23 <sup>1</sup>	<sup>1</sup> 2" 48 <sup>5</sup> /16"	Y	DT3D5024WWL	2,001.	2,302.	2,402.	
drawers	24" and 30" wide	double doo	cabinets may	, he orde	red with a grommet option l	ocated in the	back of the c	250	
$\sim$	24" and 30" wide double door cabinets may be ordered with a grommet option located in the back of the case by adding a " <b>G</b> " between the 4th and 5th character of the pattern number, example (DT3D <b>G</b> 6424WL). Add								
	\$100 list for this	option. Note	. by adding a	" <b>G</b> " optio	on, the cabinet will also rece	eive AV hinge	d doors.		

#### Order Code

Example:	DT3SBLH5724BBFL- 117
DT3	Series 2 Steel Front
SB	Side Access Bookcase
LH	Left Hand Access
57	57" High
24	24" Wide
В	Box Drawer
В	Box Drawer
F	File Drawer
L	Locking
117	Soft Grey paint finish

### **Specification Information**

For non-locking towers, deduct \$60 from the list price for single door and double door units or \$75 list for units with wardrobe. Subtitute the "L" suffix with an "N" within the pattern number to designate a non-locking unit, example (DT3SLH6424BBFN)

"M" drawers consisting of a box drawer body with a file drawer head are available by substituting any two "B" or any one "F" character within the pattern number, example (DT3SLH6424MFN). Multiple "M" drawers may be specified providing they equal the total modules available.

A 6" drawer, behind a cupboard door is available by adding the numeral 1 to the end of the pattern number, example (DT3SLH6424BBFL1)

Note: 6" drawer behind doors are not available within the wardrobe portion of towers. Drawers behind doors can be specified with fronts painted in one of 6 accent colors. If an accent color is not selected the fronts will be painted black. Accent colors include, (MEY) Memo Yellow, (MRG) Marine Grey, (SFG) Seafoam Green, (REG) Robbins Egg Blue, (SSP) Sunset Pink and (KRD) Knoll Red.

Hanging rails and other accessories are not included and must be ordered separately. Hanging rails are included with 24" and 30" wide lateral drawers only. (See Tower Accessories for pricing and order entry information)

**Application Notes** 

Half depth adjustable shelves and coat hooks may be ordered separately allowing the cupboard and wardrobe area of the 15", 24" and 30" wide towers to support binders as well as shorter coats. (See Tower Accessories for pricing and order entry information)

Single door towers: Include (2) locks

Double door towers: Include (2)

Wardrobe towers: Include (3) locks

15" wide Side Access Bookcase and Display towers: Include (1) lock

24" wide Side Access Bookcase and Display towers: Include (2) locks

Dimensions under, w, d and h are actual to the nearest 1/16"

**Critical Dimensions** 

50", 57" and 64" Tower Internal Dimensions

- Box and M drawer height: 45/16"
- Box and M drawer width: 121/16"
- Box and M drawer depth: 183/8" •
- File drawer height: 9<sup>1</sup>/4'
- File drawer width: 121/16"
- File drawer depth: 183/8" •
- Wide drawer height: 9%16" Wide drawer width: 20<sup>3</sup>/4"
- Wide drawer depth: 22<sup>7</sup>/8"

Note: All towers are configured from the top down with standard combinations of box and file drawers.

#### Note: Drawer behind door list pricing is as follows:; 1= \$250

Note: Series 2 Steel front doors are standard without a handle. Handles may be ordered for cupboard doors as a special.

locks

description	type	W	d	h	lock	pattern no.	P1	P2	P3
50" High tower with two box and one file drawer	left hand	237/8"	$23^{1/2''}$	485/16"	Y	DT3WSLH5024BBFL	\$1,892.	\$2,176.	\$2,270.
and door and wardrobe (left hand shown)	right hand	237/8"	$23^{1/2''}$	485/16"	Υ	DT3WSRH5024BBFL	1,892.	2,176.	2,270.
50" High tower with two file drawers and door	left hand	237/8″	231/2"	485/16"	Y	DT3WSLH5024FFL	1,700.	1,954.	2,040.
and wardrobe (left hand shown)	right hand	237/8″	$23^{1/2''}$	485/16″	Y	DT3WSRH5024FFL	1,700.	1,954.	2,040.
50" High tower with one box and two file drawers	left hand	237/8"	$23^{1/2''}$	485/16"	Y	DT3WSLH5024BFFL	1,979.	2,276.	2,375.
and door and wardrobe (left hand shown)	right hand	237/8"	$23^{1/2''}$	485/16"	Y	DT3WSRH5024BFFL	1,979.	2,276.	2,375.



Order	Code

Example:	DT3SBLH5724BBFL- 117
DT3	Series 2 Steel Front
SB	Side Access Bookcase
LH	Left Hand Access
57	57″ High
24	24" Wide
В	Box Drawer
В	Box Drawer
F	File Drawer
L	Locking
117	Soft Grey paint finish

### **Specification Information**

For non-locking towers, deduct \$60 from the list price for single door and double door units or \$75 list for units with wardrobe. Subtitute the "L" suffix with an "N" within the pattern number to designate a non-locking unit, example (DT3SLH6424BBFN) "M" drawers consisting of a box drawer body with a file drawer head are available by substituting any two "B" or any one "F" character within the pattern number, example (DT3SLH6424MFN). Multiple "M" drawers may be specified providing they equal the total modules available.

A 6" drawer, behind a cupboard door is available by adding the numeral 1 to the end of the pattern number, example (DT3SLH6424BBFL1)

Note: 6" drawer behind doors are not available within the wardrobe portion of towers. Drawers behind doors can be specified with fronts painted in one of 6 accent colors. If an accent color is not selected the fronts will be painted black. Accent colors include, (MEY) Memo Yellow, (MRG) Marine Grey, (SFG) Seafoam Green, (REG) Robbins Egg Blue, (SSP) Sunset Pink and (KRD) Knoll Red.

#### Hanging rails and other accessories are not included and must be ordered separately. Hanging rails are included with 24" and 30" wide lateral drawers only. (See Tower Accessories for pricing and order entry information)

**Application Notes** 

Half depth adjustable shelves and coat hooks may be ordered separately allowing the cupboard and wardrobe area of the 15", 24" and 30" wide towers to support binders as well as shorter coats. (See Tower Accessories for pricing and order entry information)

Single door towers: Include (2) locks

Double door towers: Include (2)

Wardrobe towers: Include (3) locks

15" wide Side Access Bookcase and Display towers: Include (1) lock

24" wide Side Access Bookcase and Display towers: Include (2) locks Dimensions under, **w**, **d** and **h** are actual to the nearest  $\frac{1}{16''}$ 

**Critical Dimensions** 

50", 57" and 64" Tower Internal Dimensions

- Box and M drawer height: 4<sup>5</sup>/16"
- Box and M drawer width: 12<sup>1</sup>/16"
- Box and M drawer depth: 183/8"
- File drawer height: 9<sup>1</sup>/4″
- File drawer width: 12<sup>1</sup>/16"
- File drawer depth: 18<sup>3</sup>/8"
- Wide drawer height: 9%16"
- Wide drawer width: 20<sup>3</sup>/4"
- Wide drawer depth: 22<sup>7</sup>/8"

**Note:** All towers are configured from the top down with standard combinations of box and file drawers.

### Note: Drawer behind door list pricing is as follows:; 1= \$250

Note: Series 2 Steel front doors are standard without a handle. Handles may be ordered for cupboard doors as a special.

locks

description	type	W	d	h	lock	pattern no.	P1	P2	P3
50″ High tower with three file drawers and door	left hand	23 7/8"	$23^{1}/2''$	485/16"	Y	DT3WSLH5024FFFL	\$1,991.	\$2,288.	\$2,387.
and wardrobe (left hand shown)	right hand	237/8"	$23^{1}/2''$	485/16"	Y	DT3WSRH5024FFFL	1,991.	2,288.	2,387.
50" High tower with two box and two file drawers	left hand	237/8"	$23^{1/2''}$	485/16"	Y	DT3WSLH5024BBFFL	2,173.	2,499.	2,607.
and door and wardrobe (left hand shown)	right hand	237/8"	$23^{1/2''}$	485/16″	Y	DT3WSRH5024BBFFL	2,173.	2,499.	2,607.

50" High Side Access Bookcase with two box and	left hand	237/8"	$23^{1}/2''$	485/16″	Y	DT3WSBLH5024BBFL	2,069.	2,380.	2,485.
one file drawer with wardrobe (left hand shown)	right hand	237/8"	$23^{1/2''}$	485/16″	Y	DT3WSBRH5024BBFL	2,069.	2,380.	2,485.



### Order Code

Example:	DT3SBLH5724BBFL- 117
DT3	Series 2 Steel Front
SB	Side Access Bookcase
LH	Left Hand Access
57	57" High
24	24" Wide
В	Box Drawer
В	Box Drawer
F	File Drawer
L	Locking
117	Soft Grey paint finish

### **Specification Information**

For non-locking towers, deduct \$60 from the list price for single door and double door units or \$75 list for units with wardrobe. Subtitute the "L" suffix with an "N" within the pattern number to designate a non-locking unit, example (DT3SLH6424BBFN) "M" drawers consisting of a box drawer body with a file drawer head are available by substituting any two "B" or any one "F" character within the pattern number, example (DT3SLH6424MFN). Multiple "M" drawers may be specified providing they equal the total modules available.

A 6" drawer, behind a cupboard door is available by adding the numeral 1 to the end of the pattern number, example (DT3SLH6424BBFL1)

Note: 6" drawer behind doors are not available within the wardrobe portion of towers. Drawers behind doors can be specified with fronts painted in one of 6 accent colors. If an accent color is not selected the fronts will be painted black. Accent colors include, (MEY) Memo Yellow, (MRG) Marine Grey, (SFG) Seafoam Green, (REG) Robbins Egg Blue, (SSP) Sunset Pink and (KRD) Knoll Red. Hanging rails and other accessories are not included and must be ordered separately. Hanging rails are included with 24" and 30" wide lateral drawers only. (See Tower Accessories for pricing and order entry information)

**Application Notes** 

Half depth adjustable shelves and coat hooks may be ordered separately allowing the cupboard and wardrobe area of the 15", 24" and 30" wide towers to support binders as well as shorter coats. (See Tower Accessories for pricing and order entry information)

Single door towers: Include (2) locks

Double door towers: Include (2)

Wardrobe towers: Include (3) locks

 $15^{\prime\prime}$  wide Side Access Bookcase and Display towers: Include (1) lock

24" wide Side Access Bookcase and Display towers: Include (2) locks Dimensions under,  $\boldsymbol{w},\boldsymbol{d}$  and  $\boldsymbol{h}$  are actual to the nearest 1/16''

**Critical Dimensions** 

 $50^{\prime\prime},\,57^{\prime\prime}$  and  $64^{\prime\prime}$  Tower Internal Dimensions

- Box and M drawer height: 45/16"
- Box and M drawer width: 12<sup>1</sup>/16"
- Box and M drawer depth: 183/8"
- File drawer height: 9<sup>1</sup>/4″
- File drawer width: 12<sup>1</sup>/16"
- File drawer depth: 18<sup>3</sup>/8"
- Wide drawer height: 9%16"
- Wide drawer width: 20<sup>3</sup>/4"
- Wide drawer depth: 22<sup>7</sup>/8"

**Note:** All towers are configured from the top down with standard combinations of box and file drawers.

### Note: Drawer behind door list pricing is as follows:; 1= \$250

Note: Series 2 Steel front doors are standard without a handle. Handles may be ordered for cupboard doors as a special.

locks

description	type	W	d	h	lock	pattern no.	P1	P2	P3
50″ High Side Access Bookcase with two file	left hand	237/8"	23 <sup>1</sup> /2"	485/16"	Y	DT3WSBLH5024FFL	\$1,991.	\$2,288.	\$2,387.
drawers with wardrobe (left hand shown)	right hand	23 7/8"	$23^{1/2''}$	485/16"	Υ	DT3WSBRH5024FFL	1,991.	2,288.	2,387.
57" High tower with two file drawers and door	left hand	237/8″	23 <sup>1</sup> /2″	56³/16″	Y	DT3WSLH5724FFL	1,754.	2,018.	2,105.
and wardrobe (left hand shown)	right hand	$23^{7}/8''$	$23^{1/2''}$	56³/16"	Y	DT3WSRH5724FFL	1,754.	2,018.	2,105.
57" High tower with three file drawers and door	left hand	237/8″	$23^{1/2''}$	56 <sup>3</sup> /16"	Y	DT3WSLH5724FFFL	2,038.	2,344.	2,444.
and wardrobe (left hand shown)	right hand	23 7/8"	$23^{1/2''}$	56³/16″	Υ	DT3WSRH5724FFFL	2,038.	2,344.	2,444.
<u> </u>									



### Order Code

Example:	DT3SBLH5724BBFL- 117
DT3	Series 2 Steel Front
SB	Side Access Bookcase
LH	Left Hand Access
57	57″ High
24	24" Wide
В	Box Drawer
В	Box Drawer
F	File Drawer
L	Locking
117	Soft Grey paint finish

### **Specification Information**

For non-locking towers, deduct \$60 from the list price for single door and double door units or \$75 list for units with wardrobe. Subtitute the "L" suffix with an "N" within the pattern number to designate a non-locking unit, example (DT3SLH6424BBFN)

"M" drawers consisting of a box drawer body with a file drawer head are available by substituting any two "B" or any one "F" character within the pattern number, example (DT3SLH6424MFN). Multiple "M" drawers may be specified providing they equal the total modules available.

A 6" drawer, behind a cupboard door is available by adding the numeral 1 to the end of the pattern number, example (DT3SLH6424BBFL1)

Note: 6" drawer behind doors are not available within the wardrobe portion of towers. Drawers behind doors can be specified with fronts painted in one of 6 accent colors. If an accent color is not selected the fronts will be painted black. Accent colors include, (MEY) Memo Yellow, (MRG) Marine Grey, (SFG) Seafoam Green, (**REG**) Robbins Egg Blue, (**SSP**) Sunset Pink and (**KRD**) Knoll Red.

Hanging rails and other accessories are not included and must be ordered separately. Hanging rails are included with 24" and 30" wide lateral drawers only. (See Tower Accessories for pricing and order entry information)

**Application Notes** 

Half depth adjustable shelves and coat hooks may be ordered separately allowing the cupboard and wardrobe area of the 15", 24' and 30" wide towers to support binders as well as shorter coats. (See Tower Accessories for pricing and order entry information)

Single door towers: Include (2) locks

Double door towers: Include (2)

Wardrobe towers: Include (3) locks

15" wide Side Access Bookcase and Display towers: Include (1) lock

24" wide Side Access Bookcase and Display towers: Include (2) locks

Dimensions under, w, d and h are actual to the nearest 1/16"

**Critical Dimensions** 

50", 57" and 64" Tower Internal Dimensions

- Box and M drawer height: 45/16"
- Box and M drawer width: 121/16"
- Box and M drawer depth: 183/8" •
- File drawer height: 9<sup>1</sup>/4'
- File drawer width: 121/16"
- File drawer depth: 183/8" •
- Wide drawer height: 9%16"
- Wide drawer width: 20<sup>3</sup>/4" Wide drawer depth: 22<sup>7</sup>/8"
- Note: All towers are configured

from the top down with standard combinations of box and file drawers.

#### Note: Drawer behind door list pricing is as follows:; 1= \$250

Note: Series 2 Steel front doors are standard without a handle. Handles may be ordered for cupboard doors as a special.

locks

description	type	W	d	h	lock	pattern no.	P1	P2	P3
57″ High tower with one box and two file drawers	left hand	237/8"	$23^{1}/2''$	56³/16″	Y	DT3WSLH5724BFFL	\$2,067.	\$2,378.	\$2,480.
and door and wardrobe (left hand shown)	right hand	237/8"	$23^{1}/2''$	56³/16″	Υ	DT3WSRH5724BFFL	2,067.	2,378.	2,480.
57" High tower with two box and one file drawer	left hand	237/8"	$23^{1/2''}$	56³/16″	Y	DT3WSLH5724BBFL	1,960.	2,254.	2,352.
and door and wardrobe (left hand shown)	right hand	237/8"	$23^{1/2''}$	56 <sup>3</sup> /16"	Υ	DT3WSRH5724BBFL	1,960.	2,254.	2,352.

57" High tower with two box and two file drawers	left hand	237/8"	$23^{1/2''}$	56³/16″	Y	DT3WSLH5724BBFFL	2,220.	2,552.	2,661.
and door and wardrobe (left hand shown)	right hand	237/8"	$23^{1/2''}$	56³/16″	Y	DT3WSRH5724BBFFL	2,220.	2,552.	2,661.



Code

Example:	DT3SBLH5724BBFL- 117
DT3	Series 2 Steel Front
SB	Side Access Bookcase
LH	Left Hand Access
57	57″ High
24	24" Wide
В	Box Drawer
В	Box Drawer
F	File Drawer
L	Locking
117	Soft Grey paint finish

### **Specification Information**

For non-locking towers, deduct \$60 from the list price for single door and double door units or \$75 list for units with wardrobe. Subtitute the "L" suffix with an "N" within the pattern number to designate a non-locking unit, example (DT3SLH6424BBFN) "M" drawers consisting of a box drawer body with a file drawer head are available by substituting any two "B" or any one "F" character within the pattern number, example (DT3SLH6424MFN). Multiple "M" drawers may be specified providing they equal the total modules available.

A 6" drawer, behind a cupboard door is available by adding the numeral 1 to the end of the pattern number, example (DT3SLH6424BBFL1)

Note: 6" drawer behind doors are not available within the wardrobe portion of towers. Drawers behind doors can be specified with fronts painted in one of 6 accent colors. If an accent color is not selected the fronts will be painted black. Accent colors include, (MEY) Memo Yellow, (MRG) Marine Grey, (SFG) Seafoam Green, (REG) Robbins Egg Blue, (SSP) Sunset Pink and (KRD) Knoll Red. Hanging rails and other accessories are not included and must be ordered separately. Hanging rails are included with 24" and 30" wide lateral drawers only. (See Tower Accessories for pricing and order entry information)

**Application Notes** 

Half depth adjustable shelves and coat hooks may be ordered separately allowing the cupboard and wardrobe area of the 15", 24" and 30" wide towers to support binders as well as shorter coats. (See Tower Accessories for pricing and order entry information)

Single door towers: Include (2) locks

Double door towers: Include (2)

Wardrobe towers: Include (3) locks

15" wide Side Access Bookcase and Display towers: Include (1) lock

24" wide Side Access Bookcase and Display towers: Include (2) locks Dimensions under,  $\bm{w}, \bm{d}$  and  $\bm{h}$  are actual to the nearest  $^1\!/\!16''$ 

**Critical Dimensions** 

 $50^{\prime\prime},\,57^{\prime\prime}$  and  $64^{\prime\prime}$  Tower Internal Dimensions

- Box and M drawer height: 45/16"
- Box and M drawer width: 12<sup>1</sup>/16"
- Box and M drawer depth: 183/8"
- File drawer height: 9<sup>1</sup>/4″
- File drawer width: 12<sup>1</sup>/16"
- File drawer depth: 18<sup>3</sup>/8"
- Wide drawer height: 9%16"
- Wide drawer width: 20<sup>3</sup>/4"
- Wide drawer depth: 22<sup>7</sup>/8"

**Note:** All towers are configured from the top down with standard combinations of box and file drawers.

### Note: Drawer behind door list pricing is as follows:; 1= \$250

Note: Series 2 Steel front doors are standard without a handle. Handles may be ordered for cupboard doors as a special.

locks

description	type	W	d	h	lock	pattern no.	P1	P2	P3
57" High Side Access Bookcase with two file	left hand	237/8"	$23^{1/2''}$	56 <sup>3</sup> /16"	Y	DT3WSBLH5724FFL	\$2,074.	\$2,385.	\$2,488.
drawers with wardrobe (left hand shown)	right hand	23 7/8"	$23^{1/2''}$	56³/16″	Y	DT3WSBRH5724FFL	2,074.	2,385.	2,488.
57" High Side Access Bookcase with two box and	left hand	237/8″	23 <sup>1</sup> /2″	56 <sup>3</sup> /16"	Y	DT3WSBLH5724BBFL	2,151.	2,473.	2,581.
one file drawer with wardrobe (left hand shown)	right hand	23 %"	$23^{1/2''}$	56 <sup>3</sup> /16"	Y	DT3WSBRH5724BBFL	2,151.	2,473.	2,581.
57" High Single Door tower with wide drawer (left	left hand	237/8″	231/2"	56 <sup>3</sup> /16"	Y	DT3SLH5724WL	1,460.	1,680.	1,752.

23 %

right hand

 $23^{1}/2''$ 

563/16"

Y

DT3SRH5724WL

1,460.

1,680.

1,752.

K	$\geq$

hand shown)

Order Co	de		Application Notes	Critical Dimensions
Example:	DT3SBLH5724BBFL- 117	<b>"M"</b> drawers consisting of a box drawer body with a file drawer head	Hanging rails and other accessories are not included and must be	Dimensions under, w, d and h are actual to the nearest $\frac{1}{16''}$
DT3	Series 2 Steel Front	are available by substituting any two "B" or any one "F" character within	ordered separately. Hanging rails are included with 24″ and 30″ wide	50", 57" and 64" Tower Internal
SB	Side Access Bookcase	the pattern number, example	lateral drawers only. (See Tower	Dimensions
LH	Left Hand Access	(DT3SLH6424MFN). Multiple "M"	Accessories for pricing and order	• Box and M drawer height: 4 <sup>5</sup> /16"
57	57″ High	drawers may be specified providing	entry information)	• Box and M drawer width: 12 <sup>1</sup> /16"
24	24" Wide	they equal the total modules available.	Half depth adjustable shelves and	<ul> <li>Box and M drawer depth: 18<sup>3</sup>/8"</li> <li>File drawer height: 9<sup>1</sup>/4"</li> </ul>
В	Box Drawer		coat hooks may be ordered	• File drawer width: 12 <sup>1</sup> /16"
В	Box Drawer	A 6" drawer, behind a cupboard door is available by adding the	separately allowing the cupboard and wardrobe area of the 15", 24"	• File drawer depth: 18 <sup>3</sup> /8"
F	File Drawer	numeral 1 to the end of the pattern	and 30" wide towers to support	<ul> <li>Wide drawer height: 9%16"</li> <li>Wide drawer width: 203/4"</li> </ul>
L	Locking	number, example	binders as well as shorter coats. (See	• Wide drawer depth: 22 <sup>7</sup> /8"
117	Soft Grey paint finish	(DT3SLH6424BBFL1)	Tower Accessories for pricing and order entry information)	<b>Note:</b> All towers are configured
Specification Information no po		<b>Note:</b> 6" drawer behind doors are not available within the wardrobe portion of towers. Drawers behind doors can be specified with fronts	Single door towers: Include (2) locks Double door towers: Include (2)	from the top down with standard combinations of box and file drawers.
For non-lo	ocking towers, deduct \$60	painted in one of 6 accent colors. If	locks	Note: Drawer behind door list

#### Note: Drawer behind door list pricing is as follows:; 1= \$250

Note: Series 2 Steel front doors are standard without a handle. Handles may be ordered for cupboard doors as a special.

Example:	DT3SBLH5724BBFL-
	117
DT3	Series 2 Steel Front
SB	Side Access Bookcase
LH	Left Hand Access
57	57" High
24	24" Wide
В	Box Drawer
В	Box Drawer
F	File Drawer
L	Locking
117	Soft Grey paint finish

For non-locking towers, deduct \$60 from the list price for single door and double door units or \$75 list for units with wardrobe. Subtitute the "L" suffix with an "N" within the pattern number to designate a non-locking unit, example (DT3SLH6424BBFN)

painted in one of 6 accent colors. If an accent color is not selected the fronts will be painted black. Accent (MRG) Marine Grey, (SFG) Seafoam Green, (REG) Robbins Egg Blue, (SSP) Sunset Pink and (KRD) Knoll Red.

Wardrobe towers: Include (3) locks

15" wide Side Access Bookcase and Display towers: Include (1) lock

24" wide Side Access Bookcase and Display towers: Include (2) locks

description	type	W	d	h	lock	pattern no.	P1	P2	P3
57″ High Single Door tower with two wide	left hand	23 7/8"	$23^{1/2''}$	56³/16″	Y	DT3SLH5724WWL	\$1,710.	\$1,967.	\$2,051.
drawers (left hand shown)	right hand	237/8"	$23^{1}/2''$	56³/16″	Y	DT3SRH5724WWL	1,710.	1,967.	2,051.
57" High Double Door tower with one wide		237/8"	$23^{1/2''}$	56³/16″	Y	DT3D5724WL	1,779.	2,045.	2,133.
drawer									
57" High Double Door tower with two wide drawers		237/8"	$23^{1/2''}$	56³/16″	Y	DT3D5724WWL	2,097.	2,412.	2,516.

<b>^</b>	-		Cada	
U	гa	er	Code	

Example:	DT3SBLH5724BBFL- 117
DT3	Series 2 Steel Front
SB	Side Access Bookcase
LH	Left Hand Access
57	57" High
24	24" Wide
В	Box Drawer
В	Box Drawer
F	File Drawer
L	Locking
117	Soft Grey paint finish

### **Specification Information**

For non-locking towers, deduct \$60 from the list price for single door and double door units or \$75 list for units with wardrobe. Subtitute the "L" suffix with an "N" within the pattern number to designate a non-locking unit, example (DT3SLH6424BBFN)

"M" drawers consisting of a box drawer body with a file drawer head are available by substituting any two "B" or any one "F" character within the pattern number, example (DT3SLH6424MFN). Multiple "M" drawers may be specified providing they equal the total modules available.

A 6" drawer, behind a cupboard door is available by adding the numeral 1 to the end of the pattern number, example (DT3SLH6424BBFL1)

Note: 6" drawer behind doors are not available within the wardrobe portion of towers. Drawers behind doors can be specified with fronts painted in one of 6 accent colors. If an accent color is not selected the fronts will be painted black. Accent colors include, (MEY) Memo Yellow, (MRG) Marine Grey, (SFG) Seafoam Green, (**REG**) Robbins Egg Blue, (**SSP**) Sunset Pink and (**KRD**) Knoll Red.

Hanging rails and other accessories are not included and must be ordered separately. Hanging rails are included with 24" and 30" wide lateral drawers only. (See Tower Accessories for pricing and order entry information)

**Application Notes** 

Half depth adjustable shelves and coat hooks may be ordered separately allowing the cupboard and wardrobe area of the 15", 24' and 30" wide towers to support binders as well as shorter coats. (See Tower Accessories for pricing and order entry information)

Single door towers: Include (2) locks

Double door towers: Include (2)

Wardrobe towers: Include (3) locks

15" wide Side Access Bookcase and Display towers: Include (1) lock

24" wide Side Access Bookcase and Display towers: Include (2) locks

Dimensions under, w, d and h are actual to the nearest 1/16"

**Critical Dimensions** 

50", 57" and 64" Tower Internal Dimensions

- Box and M drawer height: 45/16"
- Box and M drawer width: 121/16"
- Box and M drawer depth: 183/8" •
- File drawer height: 9<sup>1</sup>/4'
- File drawer width: 121/16"
- File drawer depth: 183/8"
- Wide drawer height: 9%16" •
- Wide drawer width: 20<sup>3</sup>/4" Wide drawer depth: 22<sup>7</sup>/8"

Note: All towers are configured from the top down with standard combinations of box and file drawers.

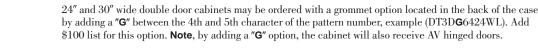
#### Note: Drawer behind door list pricing is as follows:; 1= \$250

Note: Series 2 Steel front doors are standard without a handle. Handles may be ordered for cupboard doors as a special.

locks

description	type	W	d	h	lock	pattern no.	P1	P2	P3
64" High Single Door tower with wide drawer (left	left hand	237/8"	$23^{1}/2''$	63 5/16"	Y	DT3SLH6424WL	\$1,481.	\$1,703.	\$1,778.
hand shown)	right hand	23 %	$23^{1}/2''$	63 5/16"	Y	DT3SRH6424WL	1,481.	1,703.	1,778.
64" High Single Door tower with two wide	left hand	237/8"	$23^{1/2''}$	63 5/16"	Y	DT3SLH6424WWL	1,719.	1,976.	2,061.
drawers (left hand shown)	right hand	237/8"	$23^{1}/2''$	63 5/16"	Y	DT3SRH6424WWL	1,719.	1,976.	2,061.

64" High Double Door tower with one	e wide
drawer	



231/2

23 1/8'

63 5/16"

Y

DT3D6424WL

### Order Code

Example:	DT3SBLH5724BBFL- 117
DT3	Series 2 Steel Front
SB	Side Access Bookcase
LH	Left Hand Access
57	57" High
24	24" Wide
В	Box Drawer
В	Box Drawer
F	File Drawer
L	Locking
117	Soft Grey paint finish

### **Specification Information**

For non-locking towers, deduct \$60 from the list price for single door and double door units or \$75 list for units with wardrobe. Subtitute the "L" suffix with an "N" within the pattern number to designate a non-locking unit, example (DT3SLH6424BBFN) "M" drawers consisting of a box drawer body with a file drawer head are available by substituting any two "B" or any one "F" character within the pattern number, example (DT3SLH6424MFN). Multiple "M" drawers may be specified providing they equal the total modules available.

A 6" drawer, behind a cupboard door is available by adding the numeral 1 to the end of the pattern number, example (DT3SLH6424BBFL**1**)

**Note:** 6" drawer behind doors are not available within the wardrobe portion of towers. Drawers behind doors can be specified with fronts painted in one of 6 accent colors. If an accent color is not selected the fronts will be painted black. Accent colors include, (**MEY**) Memo Yellow, (**MRG**) Marine Grey, (**SFG**) Seafoam Green, (**REG**) Robbins Egg Blue, (**SSP**) Sunset Pink and (**KRD**) Knoll Red.

#### Hanging rails and other accessories are not included and must be ordered separately. Hanging rails are included with 24" and 30" wide lateral drawers only. (See Tower Accessories for pricing and order entry information)

**Application Notes** 

Half depth adjustable shelves and coat hooks may be ordered separately allowing the cupboard and wardrobe area of the 15", 24" and 30" wide towers to support binders as well as shorter coats. (See Tower Accessories for pricing and order entry information)

Single door towers: Include (2) locks

Double door towers: Include (2)

Wardrobe towers: Include (3) locks

15" wide Side Access Bookcase and Display towers: Include (1) lock

24" wide Side Access Bookcase and Display towers: Include (2) locks Dimensions under, **w**, **d** and **h** are

**Critical Dimensions** 

1,813.

2,086.

2,177.

actual to the nearest 1/16"

 $50^{\prime\prime},\,57^{\prime\prime}$  and  $64^{\prime\prime}$  Tower Internal Dimensions

- Box and M drawer height: 4<sup>5</sup>/16"
- Box and M drawer width: 12<sup>1</sup>/16"
- Box and M drawer depth: 183/8"
- File drawer height: 9<sup>1</sup>/4″
- File drawer width: 12<sup>1</sup>/16"
- File drawer depth: 18<sup>3</sup>/<sub>8</sub>"
- Wide drawer height: 9%16"
- Wide drawer width: 20<sup>3</sup>/4"
- Wide drawer depth: 22<sup>7</sup>/8"

**Note:** All towers are configured from the top down with standard combinations of box and file drawers.

### Note: Drawer behind door list pricing is as follows:; 1= \$250

Note: Series 2 Steel front doors are standard without a handle. Handles may be ordered for cupboard doors as a special.

locks

description	type	w	d	h	lock	pattern no.	P1	P2	P3
64" High Double Door tower with two wide		23 7/8"	$23^{1}/2''$	63 5/16"	Y	DT3D6424WWL	\$2,150.	\$2,472.	\$2,580.
drawers	24" and 20"	wide deu	hla daan c	abinata m	ar ha ar	daved with a mommat ant	ion located in	the back of	the ease



24" and 30" wide double door cabinets may be ordered with a grommet option located in the back of the case by adding a "G" between the 4th and 5th character of the pattern number, example (DT3DG6424WL). Add \$100 list for this option. Note, by adding a "G" option, the cabinet will also receive AV hinged doors.

64" High tower with two box and one file drawer	left hand	23 7/8"	$23^{1/2''}$	635/16"	Y	DT3WSLH6424BBFL	1,974.	2,270.	2,368.
and door and wardrobe (left hand shown)	right hand	23 7/8"	$23^{1/2''}$	635/16"	Y	DT3WSRH6424BBFL	1,974.	2,270.	2,368.



### Order Code

Example:	DT3SBLH5724BBFL- 117
DT3	Series 2 Steel Front
SB	Side Access Bookcase
LH	Left Hand Access
57	57″ High
24	24" Wide
В	Box Drawer
В	Box Drawer
F	File Drawer
L	Locking
117	Soft Grey paint finish

#### **Specification Information**

For non-locking towers, deduct \$60 from the list price for single door and double door units or \$75 list for units with wardrobe. Subtitute the "L" suffix with an "N" within the pattern number to designate a non-locking unit, example (DT3SLH6424BBFN) "M" drawers consisting of a box drawer body with a file drawer head are available by substituting any two "B" or any one "F" character within the pattern number, example (DT3SLH6424MFN). Multiple "M" drawers may be specified providing they equal the total modules available.

A 6" drawer, behind a cupboard door is available by adding the numeral 1 to the end of the pattern number, example (DT3SLH6424BBFL1)

Note: 6" drawer behind doors are not available within the wardrobe portion of towers. Drawers behind doors can be specified with fronts painted in one of 6 accent colors. If an accent color is not selected the fronts will be painted black. Accent colors include, (MEY) Memo Yellow, (MRG) Marine Grey, (SFG) Seafoam Green, (REG) Robbins Egg Blue, (SSP) Sunset Pink and (KRD) Knoll Red.

### **Application Notes**

Hanging rails and other accessories are not included and must be ordered separately. Hanging rails are included with 24" and 30" wide lateral drawers only. (See Tower Accessories for pricing and order entry information)

Half depth adjustable shelves and coat hooks may be ordered separately allowing the cupboard and wardrobe area of the 15", 24" and 30" wide towers to support binders as well as shorter coats. (See Tower Accessories for pricing and order entry information)

Single door towers: Include (2) locks

Double door towers: Include (2)

Wardrobe towers: Include (3) locks

15" wide Side Access Bookcase and Display towers: Include (1) lock

24" wide Side Access Bookcase and Display towers: Include (2) locks Dimensions under, **w**, **d** and **h** are actual to the nearest  $\frac{1}{16''}$ 

**Critical Dimensions** 

 $50^{\prime\prime},\,57^{\prime\prime}$  and  $64^{\prime\prime}$  Tower Internal Dimensions

- Box and M drawer height: 4<sup>5</sup>/16"
- Box and M drawer width: 12<sup>1</sup>/16"
- Box and M drawer depth: 18<sup>3</sup>/8"
- File drawer height: 9<sup>1</sup>/4″
- File drawer width: 12<sup>1</sup>/16"
- File drawer depth: 183/8"
- Wide drawer height: 9%16"
- Wide drawer width: 20<sup>3</sup>/4"
- Wide drawer depth: 227/8"

**Note:** All towers are configured from the top down with standard combinations of box and file drawers.

### Note: Drawer behind door list pricing is as follows:; 1= \$250

Note: Series 2 Steel front doors are standard without a handle. Handles may be ordered for cupboard doors as a special.

locks

description	type	W	d	h	lock	pattern no.	P1	P2	P3
64" High tower with two file drawers and door	left hand	23 7/8"	$23^{1/2''}$	63 5/16"	Y	DT3WSLH6424FFL	\$1,760.	\$2,025.	\$2,114.
and wardrobe (left hand shown)	right hand	237/8"	$23^{1}/2''$	63 5/16"	Y	DT3WSRH6424FFL	1,760.	2,025.	2,114.
64" High tower with one box and two file drawers	left hand	237/8"	$23^{1/2''}$	63 5/16"	Y	DT3WSLH6424BFFL	2,097.	2,412.	2,518.
and door and wardrobe (left hand shown)	right hand	237/8″	$23^{1/2''}$	63 5/16"	Y	DT3WSRH6424BFFL	2,097.	2,412.	2,518.
$\sim$									



# Order Code

Example:	DT3SBLH5724BBFL- 117
DT3	Series 2 Steel Front
SB	Side Access Bookcase
LH	Left Hand Access
57	57″ High
24	24" Wide
В	Box Drawer
В	Box Drawer
F	File Drawer
L	Locking
117	Soft Grey paint finish

# **Specification Information**

For non-locking towers, deduct \$60 from the list price for single door and double door units or \$75 list for units with wardrobe. Subtitute the "L" suffix with an "N" within the pattern number to designate a non-locking unit, example (DT3SLH6424BBFN) "M" drawers consisting of a box drawer body with a file drawer head are available by substituting any two "B" or any one "F" character within the pattern number, example (DT3SLH6424MFN). Multiple "M" drawers may be specified providing they equal the total modules available.

A 6" drawer, behind a cupboard door is available by adding the numeral 1 to the end of the pattern number, example (DT3SLH6424BBFL1)

Note: 6" drawer behind doors are not available within the wardrobe portion of towers. Drawers behind doors can be specified with fronts painted in one of 6 accent colors. If an accent color is not selected the fronts will be painted black. Accent colors include, (MEY) Memo Yellow, (MRG) Marine Grey, (SFG) Seafoam Green, (REG) Robbins Egg Blue, (SSP) Sunset Pink and (KRD) Knoll Red.

# **Application Notes**

Hanging rails and other accessories are not included and must be ordered separately. Hanging rails are included with 24" and 30" wide lateral drawers only. (See Tower Accessories for pricing and order entry information)

Half depth adjustable shelves and coat hooks may be ordered separately allowing the cupboard and wardrobe area of the 15", 24" and 30" wide towers to support binders as well as shorter coats. (See Tower Accessories for pricing and order entry information)

Single door towers: Include (2) locks

Double door towers: Include (2)

Wardrobe towers: Include (3) locks

15" wide Side Access Bookcase and Display towers: Include (1) lock

24" wide Side Access Bookcase and Display towers: Include (2) locks Dimensions under, **w**, **d** and **h** are

**Critical Dimensions** 

actual to the nearest 1/16"

 $50^{\prime\prime},\,57^{\prime\prime}$  and  $64^{\prime\prime}$  Tower Internal Dimensions

- Box and M drawer height: 4<sup>5</sup>/16"
- Box and M drawer width: 12<sup>1</sup>/16"
- Box and M drawer depth: 183/8"
- File drawer height: 9<sup>1</sup>/4"
- File drawer width: 12<sup>1</sup>/16"
- File drawer depth: 18<sup>3</sup>/8"
- Wide drawer height: 9%16"
- Wide drawer width: 20<sup>3</sup>/4"
- Wide drawer depth: 22<sup>7</sup>/8"

**Note:** All towers are configured from the top down with standard combinations of box and file drawers.

# Note: Drawer behind door list pricing is as follows:; 1= \$250

Note: Series 2 Steel front doors are standard without a handle. Handles may be ordered for cupboard doors as a special.

locks

37

description	type	W	d	h	lock	pattern no.	P1	P2	P3
64" High tower with three file drawers and door and wardrobe (left hand shown)	left hand	237/8"	23 1/2"	63 <sup>5</sup> /16″	Y	DT3WSLH6424FFFL	\$2,087.	\$2,399.	\$2,503.
	_ right hand	237/8"	23 1/2"	63 <sup>5</sup> /16"	Y	DT3WSRH6424FFFL	2,087.	2,399.	2,503.

64" High tower with two box and two file drawers	left hand	237/8"	$23^{1/2''}$	63 5/16"	Y	DT3WSLH6424BBFFL	2,267.	2,606.	2,718.
and door and wardrobe (left hand shown)	right hand	237/8"	$23^{1/2''}$	63 5/16"	Υ	DT3WSRH6424BBFFL	2,267.	2,606.	2,718.



# Order Code

Example:	DT3SBLH5724BBFL- 117
DT3	Series 2 Steel Front
SB	Side Access Bookcase
LH	Left Hand Access
57	57″ High
24	24" Wide
В	Box Drawer
В	Box Drawer
F	File Drawer
L	Locking
117	Soft Grey paint finish

# **Specification Information**

For non-locking towers, deduct \$60 from the list price for single door and double door units or \$75 list for units with wardrobe. Subtitute the "L" suffix with an "N" within the pattern number to designate a non-locking unit, example (DT3SLH6424BBFN) "M" drawers consisting of a box drawer body with a file drawer head are available by substituting any two "B" or any one "F" character within the pattern number, example (DT3SLH6424MFN). Multiple "M" drawers may be specified providing they equal the total modules available.

A 6" drawer, behind a cupboard door is available by adding the numeral 1 to the end of the pattern number, example (DT3SLH6424BBFL1)

Note: 6" drawer behind doors are not available within the wardrobe portion of towers. Drawers behind doors can be specified with fronts painted in one of 6 accent colors. If an accent color is not selected the fronts will be painted black. Accent colors include, (MEY) Memo Yellow, (MRG) Marine Grey, (SFG) Seafoam Green, (REG) Robbins Egg Blue, (SSP) Sunset Pink and (KRD) Knoll Red.

# **Application Notes**

Hanging rails and other accessories are not included and must be ordered separately. Hanging rails are included with 24" and 30" wide lateral drawers only. (See Tower Accessories for pricing and order entry information)

Half depth adjustable shelves and coat hooks may be ordered separately allowing the cupboard and wardrobe area of the 15", 24" and 30" wide towers to support binders as well as shorter coats. (See Tower Accessories for pricing and order entry information)

Single door towers: Include (2) locks

Double door towers: Include (2)

Wardrobe towers: Include (3) locks

15" wide Side Access Bookcase and Display towers: Include (1) lock

24" wide Side Access Bookcase and Display towers: Include (2) locks Dimensions under, **w**, **d** and **h** are actual to the nearest  $\frac{1}{16''}$ 

**Critical Dimensions** 

50", 57" and 64" Tower Internal Dimensions

- Box and M drawer height: 4<sup>5</sup>/16"
- Box and M drawer width: 12<sup>1</sup>/16"
- Box and M drawer depth: 18<sup>3</sup>/8"
- File drawer height: 9<sup>1</sup>/4"
- File drawer width: 12<sup>1</sup>/16"
- File drawer depth: 18<sup>3</sup>/8"
- Wide drawer height: 9%16"
- Wide drawer width: 20<sup>3</sup>/4"
- Wide drawer depth: 22<sup>7</sup>/8"

**Note:** All towers are configured from the top down with standard combinations of box and file drawers.

# Note: Drawer behind door list pricing is as follows:; 1= \$250

Note: Series 2 Steel front doors are standard without a handle. Handles may be ordered for cupboard doors as a special.

locks

right hand

237/8"

description	type	W	d	h	lock	pattern no.	P1	P2	P3
64" High tower with four file drawers and door	left hand	237/8"	$23^{1}/2''$	63 <sup>5</sup> /16"	Υ	DT3WSLH6424FFFFL	\$2,298.	\$2,641.	\$2,754.
and wardrobe (left hand shown)	right hand	237/8"	$23^{1/2''}$	63 5/16"	Y	DT3WSRH6424FFFFL	2,298.	2,641.	2,754.
64" High Side Access Bookcase with two box and	left hand	237/8"	$23^{1/2''}$	63 5/16"	Y	DT3WSBLH6424BBFL	2,197.	2,526.	2,636.

 $23'/_{2}''$ 

63 5/16"

Y

DT3WSBRH6424BBFL

$\bigwedge$	λ
	7
2000	
~	/

one file drawer with wardrobe (left hand shown)

# Order Code

Example:	DT3SBLH5724BBFL- 117
DT3	Series 2 Steel Front
SB	Side Access Bookcase
LH	Left Hand Access
57	57" High
24	24" Wide
В	Box Drawer
В	Box Drawer
F	File Drawer
L	Locking
117	Soft Grey paint finish

# **Specification Information**

For non-locking towers, deduct \$60 from the list price for single door and double door units or \$75 list for units with wardrobe. Subtitute the "L" suffix with an "N" within the pattern number to designate a non-locking unit, example (DT3SLH6424BBFN) "M" drawers consisting of a box drawer body with a file drawer head are available by substituting any two "B" or any one "F" character within the pattern number, example (DT3SLH6424MFN). Multiple "M" drawers may be specified providing they equal the total modules available.

A 6" drawer, behind a cupboard door is available by adding the numeral 1 to the end of the pattern number, example (DT3SLH6424BBFL1)

Note: 6" drawer behind doors are not available within the wardrobe portion of towers. Drawers behind doors can be specified with fronts painted in one of 6 accent colors. If an accent color is not selected the fronts will be painted black. Accent colors include, (MEY) Memo Yellow, (MRG) Marine Grey, (SFG) Seafoam Green, (REG) Robbins Egg Blue, (SSP) Sunset Pink and (KRD) Knoll Red.

# Application Notes

Hanging rails and other accessories are not included and must be ordered separately. Hanging rails are included with 24" and 30" wide lateral drawers only. (See Tower Accessories for pricing and order entry information)

Half depth adjustable shelves and coat hooks may be ordered separately allowing the cupboard and wardrobe area of the 15", 24" and 30" wide towers to support binders as well as shorter coats. (See Tower Accessories for pricing and order entry information)

Single door towers: Include (2) locks

Double door towers: Include (2)

Wardrobe towers: Include (3) locks

 $15^{\prime\prime}$  wide Side Access Bookcase and Display towers: Include (1) lock

24" wide Side Access Bookcase and Display towers: Include (2) locks Critical Dimensions Dimensions under, w, d and h are

2,197.

2,526.

2,636.

actual to the nearest 1/16"

 $50^{\prime\prime},\,57^{\prime\prime}$  and  $64^{\prime\prime}$  Tower Internal Dimensions

- Box and M drawer height: 4<sup>5</sup>/16"
- Box and M drawer width: 12<sup>1</sup>/16"
- Box and M drawer depth: 183/8"
- File drawer height: 9<sup>1</sup>/4"
- File drawer width: 12<sup>1</sup>/16"
- File drawer depth: 18<sup>3</sup>/8"
- Wide drawer height: 9%16"
- Wide drawer width: 20<sup>3</sup>/4"
- Wide drawer depth: 22<sup>7</sup>/8"

**Note:** All towers are configured from the top down with standard combinations of box and file drawers.

# Note: Drawer behind door list pricing is as follows:; 1= \$250

Note: Series 2 Steel front doors are standard without a handle. Handles may be ordered for cupboard doors as a special.

locks

description	type	W	d	h	lock	pattern no.	P1	P2	P3
64" High Side Access Bookcase with two file	left hand	23 7/8"	23 <sup>1</sup> /2"	635/16"	Y	DT3WSBLH6424FFL	\$2,121.	\$2,440.	\$2,547.
drawers with wardrobe (left hand shown)	right hand	23 %"	$23^{1/2''}$	63 <sup>5</sup> /16"	Y	DT3WSBRH6424FFL	2,121.	2,440.	2,547.
64" High Display tower with two box and one file	left hand	23 7/8"	$23^{1/2''}$	63 <sup>5</sup> /16"	Y	DT3WBDLH6424BBFL	2,219.	2,552.	2,661.
drawer and wardrobe (left hand shown)	right hand	23 %"	$23^{1/2''}$	635/16"	Y	DT3WBDRH6424BBFL	2,219.	2,552.	2,661.

64" High Display tower with two file drawers and	left hand	23 7/8"	$23^{1/2''}$	63 5/16"	Y	DT3WBDLH6424FFL	2,140.	2,463.	2,569.
wardrobe (left hand shown)	right hand	23 %"	$23^{1/2''}$	63 5/16"	Y	DT3WBDRH6424FFL	2,140.	2,463.	2,569.



Order	Code

Example:	DT3SBLH5724BBFL- 117
DT3	Series 2 Steel Front
SB	Side Access Bookcase
LH	Left Hand Access
57	57" High
24	24" Wide
В	Box Drawer
В	Box Drawer
F	File Drawer
L	Locking
117	Soft Grey paint finish

# **Specification Information**

For non-locking towers, deduct \$60 from the list price for single door and double door units or \$75 list for units with wardrobe. Subtitute the "L" suffix with an "N" within the pattern number to designate a non-locking unit, example (DT3SLH6424BBFN) "M" drawers consisting of a box drawer body with a file drawer head are available by substituting any two "B" or any one "F" character within the pattern number, example (DT3SLH6424MFN). Multiple "M" drawers may be specified providing they equal the total modules available.

A 6" drawer, behind a cupboard door is available by adding the numeral 1 to the end of the pattern number, example (DT3SLH6424BBFL1)

Note: 6" drawer behind doors are not available within the wardrobe portion of towers. Drawers behind doors can be specified with fronts painted in one of 6 accent colors. If an accent color is not selected the fronts will be painted black. Accent colors include, (MEY) Memo Yellow, (MRG) Marine Grey, (SFG) Seafoam Green, (REG) Robbins Egg Blue, (SSP) Sunset Pink and (KRD) Knoll Red. Hanging rails and other accessories are not included and must be ordered separately. Hanging rails are included with 24" and 30" wide lateral drawers only. (See Tower Accessories for pricing and order entry information)

**Application Notes** 

Half depth adjustable shelves and coat hooks may be ordered separately allowing the cupboard and wardrobe area of the 15", 24" and 30" wide towers to support binders as well as shorter coats. (See Tower Accessories for pricing and order entry information)

Single door towers: Include (2) locks

Double door towers: Include (2)

Wardrobe towers: Include (3) locks

15" wide Side Access Bookcase and Display towers: Include (1) lock

24" wide Side Access Bookcase and Display towers: Include (2) locks Dimensions under,  $\bm{w}, \bm{d}$  and  $\bm{h}$  are actual to the nearest  $^1\!/\!16''$ 

**Critical Dimensions** 

50", 57" and 64" Tower Internal Dimensions

- Box and M drawer height: 45/16"
- Box and M drawer width: 12<sup>1</sup>/16"
- Box and M drawer depth: 183/8"
- File drawer height: 9¹/4″
- File drawer width: 12 1/16"
- File drawer depth: 183/8"
- Wide drawer height: 9%16"
- Wide drawer width: 20<sup>3</sup>/4"
- Wide drawer depth: 22<sup>7</sup>/8"

**Note:** All towers are configured from the top down with standard combinations of box and file drawers.

# Note: Drawer behind door list pricing is as follows:; 1= \$250

Note: Series 2 Steel front doors are standard without a handle. Handles may be ordered for cupboard doors as a special.

locks

description	type	W	d	h	lock	pattern no.	P1	P2	P3
50″ High tower with one single	left hand	237/8"	$23^{1}/2''$	485/16″	Y	DT3FSLH5024L	\$1,332.	\$1,544.	\$1,616.
(Full height door)(Left hand shown)	right hand	237/8"	$23^{1/2''}$	485/16"	Y	DT3FSRH5024L	1,332.	1,544.	1,616.
50" High tower with wardrobe/cabinet	left hand	237/8"	23 <sup>1</sup> /2"	485/16"	Y	DT3FWSLH5024L	1,661.	1,922.	2,009.
(Full height doors)(Left hand shown)	right hand	237/8"	$23^{1/2''}$	485/16"	Υ	DT3FWSRH5024L	1,661.	1,922.	2,009.



# Order Code

Example:	DT3FSLH5024L-117
DT3F	Series 2 Full Height
	Steel Door
S	Storage Door
LH	Left Hand Hinge
50	50″ High
24	24" Wide
L	Locking
117	Soft Grey paint finish

# **Specification Information**

For non-locking towers, deduct \$60 from the list price for single door and double door units or \$75 list for units with wardrobe. Subtitute the "L" suffix with a "**N**"within the pattern number to designate a non-locking unit, example (DT3SLH6424BBF**N**) "M" drawers consisting of a box drawer body with a file drawer head are available by substituting any two "B" or any one "F" character within the pattern number, example (DT3SLH6424MFN). Multiple "M" drawers may be specified providing they equal the total modules available.

A 6" drawer, behind a cupboard door is available by adding the numeral 1 to the end of the pattern number, example (DT3SLH6424BBFL1)

Note: 6" drawer behind doors are not available within the wardrobe portion of towers. Drawers behind doors can be specified with fronts painted in one of 6 accent colors. If an accent color is not selected the fronts will be painted black. Accent colors include, (MEY) Memo Yellow, (MRG) Marine Grey, (SFG) Seafoam Green, (REG) Robbins Egg Blue, (SSP) Sunset Pink and (KRD) Knoll Red.

Note: Series 2 Steel front doors are standard without a handle. Handles may be ordered for cupboard doors as a special. Hanging rails and other accessories are not included and must be ordered separately. Hanging rails are included with 24" and 30" wide lateral drawers only. (See Tower Accessories for pricing and order entry information)

**Application Notes** 

Half depth adjustable shelves and coat hooks may be ordered separately allowing the cupboard and wardrobe area of the 15", 24" and 30" wide towers to support binders as well as shorter coats. (See Tower Accessories for pricing and order entry information)

Single door towers: Include (2) locks

Double door towers: Include (2) locks

Wardrobe towers: Include (3) locks

 $15^{\prime\prime}$  wide Side Access Bookcase and Display towers: Include (1) lock

24" wide Side Access Bookcase and Display towers: Include (2) locks

#### Full height door towers are designed to compliment the aesthetic of Dividends Horizon storage components.

Add a "Y" to the end of the pattern number to specify a front color that is different than the case color. P3 pricing automatically applies for all colors when utilizing this option. Critical Dimensions

Dimensions under,  $\bm{w}, \bm{d}$  and  $\bm{h}$  are actual to the nearest  ${}^1\!/{16''}$ 

 $50^{\prime\prime},\,57^{\prime\prime}$  and  $64^{\prime\prime}$  Tower Internal Dimensions

- Box and M drawer height: 4<sup>5</sup>/16"
- Box and M drawer width: 12<sup>1</sup>/16"
- Box and M drawer depth: 18<sup>3</sup>/8"
- File drawer height: 9<sup>†</sup>/4″
- File drawer width: 12<sup>1</sup>/16"
- File drawer depth: 18<sup>3</sup>/8"
- Wide drawer height: 9%16"
- Wide drawer width: 20<sup>3</sup>/4"
- Wide drawer depth: 22<sup>7</sup>/8"

**Note:** All towers are configured from the top down with standard combinations of box and file drawers.

description	type	W	d	h	lock	pattern no.	P1	P2	P3
57" High tower with one single	left hand	237/8″	$23^{1}/_{2}''$	56³/16″	Y	DT3FSLH5724L	\$1,379.	\$1,597.	\$1,670.
(Full height door)(Left hand shown)	right hand	237/8"	$23^{1/2''}$	56³/16"	Y	DT3FSRH5724L	1,379.	1,597.	1,670.
57" High tower with wardrobe/cabinet	left hand	237/8"	$23^{1/2''}$	56 <sup>3</sup> /16"	Y	DT3FWSLH5724L	1,696.	1,963.	2,050.
(Full height doors)(Left hand shown)	right hand	237/8"	23 <sup>1</sup> /2"	56 <sup>3</sup> /16"	Υ	DT3FWSRH5724L	1,696.	1,963.	2,050.
$\frown$									

# Order Code

Example:	DT3FSLH5024L-117
DT3F	Series 2 Full Height
	Steel Door
S	Storage Door
LH	Left Hand Hinge
50	50″ High
24	24" Wide
L	Locking
117	Soft Grey paint finish

#### **Specification Information**

For non-locking towers, deduct \$60 from the list price for single door and double door units or \$75 list for units with wardrobe. Subtitute the "L" suffix with a "N" within the pattern number to designate a non-locking unit, example (DT3SLH6424BBFN)

"M" drawers consisting of a box drawer body with a file drawer head are available by substituting any two "B" or any one "F" character within the pattern number, example (DT3SLH6424MFN). Multiple "M" drawers may be specified providing they equal the total modules available.

A 6" drawer, behind a cupboard door is available by adding the numeral 1 to the end of the pattern number, example (DT3SLH6424BBFL1)

Note: 6" drawer behind doors are not available within the wardrobe portion of towers. Drawers behind doors can be specified with fronts painted in one of 6 accent colors. If an accent color is not selected the fronts will be painted black. Accent colors include, (MEY) Memo Yellow, (MRG) Marine Grey, (SFG) Seafoam Green, (REG) Robbins Egg Blue, (SSP) Sunset Pink and (KRD) Knoll Red.

Note: Series 2 Steel front doors are standard without a handle. Handles may be ordered for cupboard doors as a special.

Hanging rails and other accessories are not included and must be ordered separately. Hanging rails are included with 24" and 30" wide lateral drawers only. (See Tower Accessories for pricing and order entry information)

**Application Notes** 

Half depth adjustable shelves and coat hooks may be ordered separately allowing the cupboard and wardrobe area of the 15", 24' and 30" wide towers to support binders as well as shorter coats. (See Tower Accessories for pricing and order entry information)

Single door towers: Include (2) locks

Double door towers: Include (2) locks

Wardrobe towers: Include (3) locks

15" wide Side Access Bookcase and Display towers: Include (1) lock

24" wide Side Access Bookcase and Display towers: Include (2) locks

#### Full height door towers are designed to compliment the aesthetic of Dividends Horizon storage components.

Add a "Y" to the end of the pattern number to specify a front color that is different than the case color. P3 pricing automatically applies for all colors when utilizing this option.

# **Critical Dimensions**

Dimensions under, w, d and h are actual to the nearest 1/16'

50", 57" and 64" Tower Internal Dimensions

- Box and M drawer height: 45/16"
- Box and M drawer width: 121/16"
- Box and M drawer depth: 18<sup>3</sup>/8" File drawer height: 9<sup>1</sup>/4"
- •
- File drawer width: 121/16"
- File drawer depth: 183/8"
- Wide drawer height: 9%16"
- Wide drawer width: 203/4"
- ٠ Wide drawer depth: 227/8"

Note: All towers are configured from the top down with standard combinations of box and file drawers.

description	type	W	d	h	lock	pattern no.	P1	P2	P3
64″ High tower with one single	left hand	237/8"	$23^{1}/2''$	635/16"	Y	DT3FSLH6424L	\$1,399.	\$1,620.	\$1,695.
(Full height door)(Left hand shown)	right hand	237/8"	$23^{1/2''}$	63 5/16"	Y	DT3FSRH6424L	1,399.	1,620.	1,695.
64" High tower with wardrobe/cabinet	left hand	237/8"	23 ½″	63 5/16"	Y	DT3FWSLH6424L	1,731.	2,003.	2,094.
(Full height doors)(Left hand shown)	right hand	237/8"	$23^{1/2''}$	63 5/16"	Y	DT3FWSRH6424L	1,731.	2,003.	2,094.

# Order Code

Example:	DT3FSLH5024L-117
DT3F	Series 2 Full Height
	Steel Door
S	Storage Door
LH	Left Hand Hinge
50	50″ High
24	24" Wide
L	Locking
117	Soft Grey paint finish

# **Specification Information**

For non-locking towers, deduct \$60 from the list price for single door and double door units or \$75 list for units with wardrobe. Subtitute the "L" suffix with a "**N**"within the pattern number to designate a non-locking unit, example (DT3SLH6424BBF**N**) "M" drawers consisting of a box drawer body with a file drawer head are available by substituting any two "B" or any one "F" character within the pattern number, example (DT3SLH6424MFN). Multiple "M" drawers may be specified providing they equal the total modules available.

A 6" drawer, behind a cupboard door is available by adding the numeral 1 to the end of the pattern number, example (DT3SLH6424BBFL1)

Note: 6" drawer behind doors are not available within the wardrobe portion of towers. Drawers behind doors can be specified with fronts painted in one of 6 accent colors. If an accent color is not selected the fronts will be painted black. Accent colors include, (MEY) Memo Yellow, (MRG) Marine Grey, (SFG) Seafoam Green, (REG) Robbins Egg Blue, (SSP) Sunset Pink and (KRD) Knoll Red.

Note: Series 2 Steel front doors are standard without a handle. Handles may be ordered for cupboard doors as a special. Hanging rails and other accessories are not included and must be ordered separately. Hanging rails are included with 24" and 30" wide lateral drawers only. (See Tower Accessories for pricing and order entry information) **Critical Dimensions** 

actual to the nearest 1/16'

Dimensions

•

•

٠

•

drawers.

Dimensions under, w, d and h are

50", 57" and 64" Tower Internal

Box and M drawer height: 45/16"

Box and M drawer width: 121/16"

Box and M drawer depth: 183/8"

File drawer height: 9<sup>1</sup>/4'

File drawer width: 121/16"

File drawer depth: 183/8"

Wide drawer height: 9%16"

Wide drawer width: 203/4"

Wide drawer depth: 227/8"

Note: All towers are configured

from the top down with standard

Note: Drawer behind door list

pricing is as follows:; 1= \$250

combinations of box and file

**Application Notes** 

Half depth adjustable shelves and coat hooks may be ordered separately allowing the cupboard and wardrobe area of the 15", 24" and 30" wide towers to support binders as well as shorter coats. (See Tower Accessories for pricing and order entry information)

Single door towers: Include (2) locks

Double door towers: Include (2) locks

Wardrobe towers: Include (3) locks

 $15^{\prime\prime}$  wide Side Access Bookcase and Display towers: Include (1) lock

24" wide Side Access Bookcase and Display towers: Include (2) locks

#### Full height door towers are designed to compliment the aesthetic of Dividends Horizon storage components.

Add a "Y" to the end of the pattern number to specify a front color that is different than the case color. P3 pricing automatically applies for all colors when utilizing this option. Series 2 Steel Front Storage

43

description	type	w	d	h	lock	pattern no.	P1	P2	P3
50″ High tower with two box and one file	left hand	237/8″	$23^{1/2''}$	485/16″	Y	DT3FWSLH5024BBFL	\$1,919.	\$2,203.	\$2,298.
drawer, door, wardrobe (Left hand shown)	right hand	237/8"	$23^{1/2''}$	485/16"	Y	DT3FWSRH5024BBFL	1,919.	2,203.	2,298.

50" High tower with two file drawers,	left hand	237/8"	$23^{1/2''}$	485/16"	Y	DT3FWSLH5024FFL	1,728.	1,983.	2,067.
door, wardrobe (Left hand shown)	right hand	237/8"	$23^{1/2''}$	485/16"	Y	DT3FWSRH5024FFL	1,728.	1,983.	2,067.

# Order Code

Example:	DT3FSLH5024L-117
DT3F	Series 2 Full Height
	Steel Door
S	Storage Door
LH	Left Hand Hinge
50	50″ High
24	24" Wide
L	Locking
117	Soft Grey paint finish

### **Specification Information**

For non-locking towers, deduct \$60 from the list price for single door and double door units or \$75 list for units with wardrobe. Subtitute the "L" suffix with a "N" within the pattern number to designate a non-locking unit, example (DT3SLH6424BBFN)

"M" drawers consisting of a box drawer body with a file drawer head are available by substituting any two "B" or any one "F" character within the pattern number, example (DT3SLH6424MFN). Multiple "M" drawers may be specified providing they equal the total modules available.

A 6" drawer, behind a cupboard door is available by adding the numeral 1 to the end of the pattern number, example (DT3SLH6424BBFL1)

Note: 6" drawer behind doors are not available within the wardrobe portion of towers. Drawers behind doors can be specified with fronts painted in one of 6 accent colors. If an accent color is not selected the fronts will be painted black. Accent colors include, (MEY) Memo Yellow, (MRG) Marine Grey, (SFG) Seafoam Green, (REG) Robbins Egg Blue, (SSP) Sunset Pink and (KRD) Knoll Red.

Note: Series 2 Steel front doors are standard without a handle. Handles may be ordered for cupboard doors as a special.

Hanging rails and other accessories are not included and must be ordered separately. Hanging rails are included with 24" and 30" wide lateral drawers only. (See Tower Accessories for pricing and order entry information)

**Application Notes** 

Half depth adjustable shelves and coat hooks may be ordered separately allowing the cupboard and wardrobe area of the 15", 24' and 30" wide towers to support binders as well as shorter coats. (See Tower Accessories for pricing and order entry information)

Single door towers: Include (2) locks

Double door towers: Include (2) locks

Wardrobe towers: Include (3) locks

15" wide Side Access Bookcase and Display towers: Include (1) lock

24" wide Side Access Bookcase and Display towers: Include (2) locks

#### Full height door towers are designed to compliment the aesthetic of Dividends Horizon storage components.

Add a "Y" to the end of the pattern number to specify a front color that is different than the case color. P3 pricing automatically applies for all colors when utilizing this option.

**Critical Dimensions** 

Dimensions under, w, d and h are actual to the nearest 1/16'

50", 57" and 64" Tower Internal Dimensions

- Box and M drawer height: 45/16"
- Box and M drawer width: 121/16"
- Box and M drawer depth: 18<sup>3</sup>/8" File drawer height: 9<sup>1</sup>/4"
- •
- File drawer width: 121/16"
- File drawer depth: 183/8"
- Wide drawer height: 9%16"
- Wide drawer width: 203/4"
- ٠ Wide drawer depth: 227/8"

Note: All towers are configured from the top down with standard combinations of box and file drawers.

description	type	W	d	h	lock	pattern no.	P1	P2	P3
57" High tower with two box and one file	left hand	23 7/8"	$23^{1}/2''$	56³/16″	Y	DT3FWSLH5724BBFL	\$1,988.	\$2,282.	\$2,380.
drawer, door, wardrobe (Left hand shown)	right hand	237/8"	$23^{1/2''}$	56 <sup>3</sup> /16"	Y	DT3FWSRH5724BBFL	1,988.	2,282.	2,380.

57" High tower with two file drawers,	left hand	237/8"	$23^{1/2''}$	56 <sup>3</sup> /16"	Y	DT3FWSLH5724FFL	1,782.	2,045.	2,132.
door, wardrobe (Left hand shown)	right hand	237/8"	$23^{1/2''}$	56 <sup>3</sup> /16"	Y	DT3FWSRH5724FFL	1,782.	2,045.	2,132.

# Order Code

Example:	DT3FSLH5024L-117
DT3F	Series 2 Full Height
	Steel Door
S	Storage Door
LH	Left Hand Hinge
50	50″ High
24	24" Wide
L	Locking
117	Soft Grey paint finish

# **Specification Information**

For non-locking towers, deduct \$60 from the list price for single door and double door units or \$75 list for units with wardrobe. Subtitute the "L" suffix with a "N" within the pattern number to designate a non-locking unit, example (DT3SLH6424BBFN)

"M" drawers consisting of a box drawer body with a file drawer head are available by substituting any two "B" or any one "F" character within the pattern number, example (DT3SLH6424MFN). Multiple "M" drawers may be specified providing they equal the total modules available.

A 6" drawer, behind a cupboard door is available by adding the numeral 1 to the end of the pattern number, example (DT3SLH6424BBFL1)

Note: 6" drawer behind doors are not available within the wardrobe portion of towers. Drawers behind doors can be specified with fronts painted in one of 6 accent colors. If an accent color is not selected the fronts will be painted black. Accent colors include, (MEY) Memo Yellow, (MRG) Marine Grey, (SFG) Seafoam Green, (REG) Robbins Egg Blue, (SSP) Sunset Pink and (KRD) Knoll Red.

Note: Series 2 Steel front doors are standard without a handle. Handles may be ordered for cupboard doors as a special.

Hanging rails and other accessories are not included and must be ordered separately. Hanging rails are included with 24" and 30" wide lateral drawers only. (See Tower Accessories for pricing and order entry information)

**Application Notes** 

Half depth adjustable shelves and coat hooks may be ordered separately allowing the cupboard and wardrobe area of the 15", 24' and 30" wide towers to support binders as well as shorter coats. (See Tower Accessories for pricing and order entry information)

Single door towers: Include (2) locks

Double door towers: Include (2) locks

Wardrobe towers: Include (3) locks

15" wide Side Access Bookcase and Display towers: Include (1) lock

24" wide Side Access Bookcase and Display towers: Include (2) locks

#### Full height door towers are designed to compliment the aesthetic of Dividends Horizon storage components.

Add a "Y" to the end of the pattern number to specify a front color that is different than the case color. P3 pricing automatically applies for all colors when utilizing this option.

45

# **Critical Dimensions**

Dimensions under, w, d and h are actual to the nearest 1/16'

50", 57" and 64" Tower Internal Dimensions

- Box and M drawer height: 45/16"
- Box and M drawer width: 121/16"
- Box and M drawer depth: 183/8"
- File drawer height: 9<sup>1</sup>/4' •
- File drawer width: 121/16"
- File drawer depth: 183/8"
- Wide drawer height: 9%16"
- Wide drawer width: 203/4" ٠
- Wide drawer depth: 227/8"

Note: All towers are configured from the top down with standard combinations of box and file drawers.

description	type	w	d	h	lock	pattern no.	P1	P2	P3
64″ High tower with two box and one file	left hand	23 7/8"	$23^{1/2''}$	63 <sup>5</sup> /16"	Y	DT3FWSLH6424BBFL	\$2,001.	\$2,298.	\$2,396.
drawer, door, wardrobe (Left hand shown)	right hand	237/8"	$23^{1}/2''$	63 5/16"	Y	DT3FWSRH6424BBFL	2,001.	2,298.	2,396.

64" High tower with two file drawers,	left hand	237/8"	$23^{1/2''}$	63 5/16"	Y	DT3FWSLH6424FFL	1,788.	2,053.	2,141.
door, wardrobe (Left hand shown)	right hand	237/8"	23 <sup>1</sup> /2"	63 <sup>5</sup> /16"	Y	DT3FWSRH6424FFL	1,788.	2,053.	2,141.

### Order Code

Example:	DT3FSLH5024L-117
DT3F	Series 2 Full Height
	Steel Door
S	Storage Door
LH	Left Hand Hinge
50	50″ High
24	24" Wide
L	Locking
117	Soft Grey paint finish

### **Specification Information**

For non-locking towers, deduct \$60 from the list price for single door and double door units or \$75 list for units with wardrobe. Subtitute the "L" suffix with a "N" within the pattern number to designate a non-locking unit, example (DT3SLH6424BBFN)

"M" drawers consisting of a box drawer body with a file drawer head are available by substituting any two "B" or any one "F" character within the pattern number, example (DT3SLH6424MFN). Multiple "M" drawers may be specified providing they equal the total modules available.

A 6" drawer, behind a cupboard door is available by adding the numeral 1 to the end of the pattern number, example (DT3SLH6424BBFL1)

Note: 6" drawer behind doors are not available within the wardrobe portion of towers. Drawers behind doors can be specified with fronts painted in one of 6 accent colors. If an accent color is not selected the fronts will be painted black. Accent colors include, (MEY) Memo Yellow, (MRG) Marine Grey, (SFG) Seafoam Green, (REG) Robbins Egg Blue, (SSP) Sunset Pink and (KRD) Knoll Red.

Note: Series 2 Steel front doors are standard without a handle. Handles may be ordered for cupboard doors as a special.

Hanging rails and other accessories are not included and must be ordered separately. Hanging rails are included with 24" and 30" wide lateral drawers only. (See Tower Accessories for pricing and order entry information)

**Application Notes** 

Half depth adjustable shelves and coat hooks may be ordered separately allowing the cupboard and wardrobe area of the 15", 24' and 30" wide towers to support binders as well as shorter coats. (See Tower Accessories for pricing and order entry information)

Single door towers: Include (2) locks

Double door towers: Include (2) locks

Wardrobe towers: Include (3) locks

15" wide Side Access Bookcase and Display towers: Include (1) lock

24" wide Side Access Bookcase and Display towers: Include (2) locks

#### Full height door towers are designed to compliment the aesthetic of Dividends Horizon storage components.

Add a "Y" to the end of the pattern number to specify a front color that is different than the case color. P3 pricing automatically applies for all colors when utilizing this option.

**Critical Dimensions** 

Dimensions under, w, d and h are actual to the nearest 1/16'

50", 57" and 64" Tower Internal Dimensions

- Box and M drawer height: 45/16"
- Box and M drawer width: 121/16"
- Box and M drawer depth: 18<sup>3</sup>/8" File drawer height: 9<sup>1</sup>/4"
- •
- File drawer width: 121/16"
- File drawer depth: 183/8"
- Wide drawer height: 9%16"
- Wide drawer width: 203/4"
- ٠ Wide drawer depth: 227/8"

Note: All towers are configured from the top down with standard combinations of box and file drawers.

description	type	W	d	h	lock	pattern no.	P1	P2	P3
50" High Double Door tower with one wide		297/8"	$23^{1}/2''$	485/16"	Y	DT3D5030WL	\$2,001.	\$2,302.	\$2,402.
drawer	by adding	a " <b>G</b> " betwe	een the 4t	h and 5th	haracte	dered with a grommet er of the pattern numb tion, the cabinet will	er, example (DT3I	0 <b>G</b> 6424WL	). Add
50" High Double Door tower with two wide drawers	by adding	a "G" betwe	een the 4t	h and 5th	eĥaracte	DT3D5030WWL dered with a grommet er of the pattern numb- tion, the cabinet will	er, example (DT3I	) <b>G</b> 6424WL	). Add

50" High tower with two box and one file drawer	left hand	297/8"	$23^{1/2''}$	485/16"	Y	DT3WSLH5030BBFL	1,991.	2,288.	2,387.
and door and wardrobe (left hand shown)	right hand	297/8"	$23^{1}/2''$	485/16"	Υ	DT3WSRH5030BBFL	1,991.	2,288.	2,387.



Order Co	de	Specification Information	Application Notes	Critical Dimensions
Example:	DT3WSLH5730BBFL- 117	For non-locking towers, deduct \$60 from the list price for single door	<b>Note:</b> 6" drawers behind doors are not available within the wardrobe	Dimensions under, $\textbf{w}, \textbf{d}$ and $\textbf{h}$ are actual to the nearest ${}^{1}\!/{}{}_{16}{}''$
DT3	Series 2 Steel Front	and double door units or \$75 for units with wardobe. Subtitute the	portion of towers. Drawers behind doors can be specified with fronts	50", 57" and 64" Tower Internal
ws	Wardrobe and Single	"L" suffix with a "N" within the	painted in one of 6 accent colors. If	Dimensions
	Door	pattern number to designate a	an accent color is not selected the	• Box and M drawer height: 4 <sup>5</sup> /16"
LH	Left Hand Access	non-locking unit, example	fronts will be painted black. Accent	• Box and M drawer width: 12 <sup>1</sup> /16"
57	57" High	(DT3WSLH5030BBFN)	colors include, <b>(MEY)</b> Memo Yellow, <b>(MRG)</b> Marine Grey, <b>(SFG)</b> Seafoam	<ul> <li>Box and M drawer depth: 18<sup>3</sup>/8"</li> <li>File drawer height: 9<sup>1</sup>/4"</li> </ul>
30	30" Wide	"M" drawers consisting of a box	Green, <b>(REG)</b> Robbins Egg Blue,	<ul> <li>File drawer width: 12<sup>1</sup>/16"</li> </ul>
В	Box Drawer	drawer body with a file drawer head	(SSP) Sunset Pink and (KRD) Knoll	• File drawer depth: 18 <sup>3</sup> /8"
В	Box Drawer	are available by substituting any two "B" or any one "F" character within	Red.	• Wide drawer height: 9%16"
F	File Drawer	the pattern number, example	Note: Drawers behind doors list	<ul> <li>Wide drawer width: 20<sup>3</sup>/4"</li> <li>Wide drawer depth: 22<sup>7</sup>/8"</li> </ul>
L	Locking	(DT3WSLH5030MFN). Multiple	prices are as follows: 1= \$250	1
117	Soft Grey paint finish	" <b>M</b> " drawers may be specified providing they equal the total modules available. A 6" drawer,	Application Notes	<b>Note:</b> All towers are configured from the top down with standard combinations of box and file
		behind a cupboard door is available by adding the numeral 1 to the end	Hanging rails and other accessories	drawers.

Single door towers: Include (2) locks. Double door towers: Include (2) locks. Wardrobe towers: Include (3) locks. 15" wide Side Access Bookcase and Display towers: Include (1) lock. 24" wide Side Access Bookcase and Display towers: Include (2) locks

by adding the numeral 1 to the end of the pattern number, example (DT3WSLH6430BBFL1)

are not included and must be ordered separately. Hanging rails are included with 24" and 30" wide lateral drawers only. (See Tower Accessories for pricing and order entry information)

Half depth adjustable shelves and coat hooks may be ordered separately allowing the cupboard and wardrobe area of the 15", 24" and 30" wide towers to support binders as well as shorter coats. (See Tower Accessories for pricing and order entry information)

description	type	W	d	h	lock	pattern no.	P1	P2	P3
50″ High tower with two file drawers and door	left hand	297/8"	$23^{1/2''}$	485/16″	Y	DT3WSLH5030FFL	\$1,840.	\$2,117.	\$2,210.
and wardrobe (left hand shown)	right hand	297/8"	$23^{1/2''}$	485/16"	Y	DT3WSRH5030FFL	1,840.	2,117.	2,210.
50″ High tower with three file drawers and door	left hand	297/8"	$23^{1/2''}$	485/16"	Y	DT3WSLH5030FFFL	2,026.	2,330.	2,432.
and wardrobe (left hand shown)	right hand	297/8"	$23^{1/2''}$	485/16"	Y	DT3WSRH5030FFFL	2,026.	2,330.	2,432.

50" High tower with one box and two file drawers	left hand	297/8"	$23^{1/2''}$	485/16″	Y	DT3WSLH5030BFFL	2,010.	2,311.	2,411.
and door and wardrobe (left hand shown)	right hand	297/8"	$23^{1/2''}$	485/16″	Y	DT3WSRH5030BFFL	2,010.	2,311.	2,411.



Order Co	de	Specification Information	Application Notes	Critical Dimensions
Example:	DT3WSLH5730BBFL- 117	For non-locking towers, deduct \$60 from the list price for single door	<b>Note:</b> 6" drawers behind doors are not available within the wardrobe	Dimensions under, <b>w</b> , <b>d</b> and <b>h</b> are actual to the nearest $\frac{1}{16''}$
DT3	Series 2 Steel Front	and double door units or \$75 for units with wardobe. Subtitute the	portion of towers. Drawers behind doors can be specified with fronts	50", 57" and 64" Tower Internal
WS	Wardrobe and Single	"L" suffix with a "N" within the	painted in one of 6 accent colors. If	Dimensions
	Door	pattern number to designate a	an accent color is not selected the	• Box and M drawer height: 4 <sup>5</sup> /16"
LH	Left Hand Access	non-locking unit, example	fronts will be painted black. Accent	• Box and M drawer width: 12 <sup>1</sup> /16"
57	57" High	(DT3WSLH5030BBFN)	colors include, (MEY) Memo Yellow, (MRG) Marine Grey, (SFG) Seafoam	<ul> <li>Box and M drawer depth: 18<sup>3</sup>/8"</li> <li>File drawer height: 9<sup>1</sup>/4"</li> </ul>
30	30" Wide	" <b>M</b> " drawers consisting of a box	Green, <b>(REG)</b> Robbins Egg Blue,	<ul> <li>File drawer width: 12<sup>1</sup>/16"</li> </ul>
В	Box Drawer	drawer body with a file drawer head are available by substituting any two	(SSP) Sunset Pink and (KRD) Knoll	• File drawer depth: 18 <sup>3</sup> /8"
В	Box Drawer	"B" or any one "F" character within	Red.	<ul> <li>Wide drawer height: 9%16"</li> <li>Wide drawer width: 20%14"</li> </ul>
F	File Drawer	the pattern number, example	Note: Drawers behind doors list	<ul> <li>Wide drawer width: 2074</li> <li>Wide drawer depth: 227/8"</li> </ul>
L	Locking	(DT3WSLH5030MFN). Multiple	prices are as follows: 1= \$250	1
117	Soft Grey paint finish	"M" drawers may be specified providing they equal the total modules available. A 6″ drawer,	Application Notes	<b>Note:</b> All towers are configured from the top down with standard combinations of box and file
		behind a cupboard door is available by adding the numeral 1 to the end	Hanging rails and other accessories are not included and must be	drawers.

by adding the humber, example (DT3WSLH6430BBFL1) Single door towers: Include (2) locks. Double door towers: Include (2) locks. Wardrobe towers: Include (3) locks. 15" wide Side Access Bookcase and Display towers: Include (1) lock. 24" wide Side Access Bookcase and Display towers: Include (2) locks Hanging rails and other accessories are not included and must be ordered separately. Hanging rails are included with 24" and 30" wide lateral drawers only. (See Tower Accessories for pricing and order entry information)

Half depth adjustable shelves and coat hooks may be ordered separately allowing the cupboard and wardrobe area of the 15", 24" and 30" wide towers to support binders as well as shorter coats. (See Tower Accessories for pricing and order entry information)

description	type	w	d	h	lock	pattern no.	P1	P2	P3
50" High tower with two box and two file drawers	left hand	297/8"	$23^{1}/2''$	485/16"	Y	DT3WSLH5030BBFFL	\$2,206.	\$2,535.	\$2,647.
and door and wardrobe (left hand shown)	right hand	297/8"	$23^{1}/2''$	485/16"	Y	DT3WSRH5030BBFFL	2,206.	2,535.	2,647.
57" High tower with two file drawers and door	left hand	297/8″	23 <sup>1</sup> /2″	56 <sup>3</sup> /16"	Y	DT3WSLH5730FFL	1,938.	2,227.	2,324.
and wardrobe (left hand shown)	right hand	297/8"	$23^{1/2''}$	56 <sup>3</sup> /16"	Y	DT3WSRH5730FFL	1,938.	2,227.	2,324.
57" High tower with three file drawers and door	left hand	297/8"	$23^{1/2''}$	56 <sup>3</sup> /16"	Y	DT3WSLH5730FFFL	2,084.	2,396.	2,500.
and wardrobe (left hand shown)	right hand	297/8"	$23^{1}/2''$	56 <sup>3</sup> /16"	Y	DT3WSRH5730FFFL	2,084.	2,396.	2,500.

Order Co	de	Specification Information	Application Notes	Critical Dimensions
Example:	DT3WSLH5730BBFL- 117	For non-locking towers, deduct \$60 from the list price for single door	<b>Note:</b> 6" drawers behind doors are not available within the wardrobe	Dimensions under, $\textbf{w}, \textbf{d}$ and $\textbf{h}$ are actual to the nearest ${}^{1}\!/{}_{16}{}''$
DT3	Series 2 Steel Front	and double door units or \$75 for	portion of towers. Drawers behind	50", 57" and 64" Tower Internal
WS	Wardrobe and Single Door	units with wardobe. Subtitute the "L" suffix with a "N"within the pattern number to designate a	doors can be specified with fronts painted in one of 6 accent colors. If an accent color is not selected the	<ul> <li>Dimensions</li> <li>Box and M drawer height: 4<sup>5</sup>/16"</li> </ul>
LH	Left Hand Access	non-locking unit, example	fronts will be painted black. Accent	<ul> <li>Box and M drawer width: 12<sup>1</sup>/16"</li> </ul>
57	57" High	(DT3WSLH5030BBFN)	colors include, <b>(MEY)</b> Memo Yellow, <b>(MRG)</b> Marine Grey, <b>(SFG)</b> Seafoam	<ul> <li>Box and M drawer depth: 18<sup>3</sup>/8"</li> <li>File drawer height: 9<sup>1</sup>/4"</li> </ul>
30	30" Wide	<b>"M</b> " drawers consisting of a box	Green, ( <b>REG</b> ) Robbins Egg Blue,	<ul> <li>File drawer width: 12 <sup>1</sup>/<sub>16</sub>"</li> </ul>
В	Box Drawer	drawer body with a file drawer head are available by substituting any two	(SSP) Sunset Pink and (KRD) Knoll	• File drawer depth: 18 <sup>3</sup> /8"
В	Box Drawer	"B" or any one "F" character within	Red.	<ul> <li>Wide drawer height: 9%16"</li> <li>Wide drawer width: 20%14"</li> </ul>
F	File Drawer	the pattern number, example	Note: Drawers behind doors list	<ul> <li>Wide drawer width: 2074</li> <li>Wide drawer depth: 227/8"</li> </ul>
L	Locking	(DT3WSLH5030MFN). Multiple	prices are as follows: 1= \$250	1
117	Soft Grey paint finish	"M" drawers may be specified providing they equal the total modules available. A 6″ drawer,	Application Notes	<b>Note:</b> All towers are configured from the top down with standard combinations of box and file
		behind a cupboard door is available	Hanging rails and other accessories	drawers.

Single door towers: Include (2) locks. Double door towers: Include (2) locks. Wardrobe towers: Include (3) locks. 15" wide Side Access Bookcase and Display towers: Include (1) lock. 24" wide Side Access Bookcase and Display towers: Include (2) locks

are not included and must be

ordered separately. Hanging rails

are included with 24" and 30" wide lateral drawers only. (See Tower Accessories for pricing and order entry information)

Half depth adjustable shelves and coat hooks may be ordered separately allowing the cupboard and wardrobe area of the 15", 24"

and 30" wide towers to support binders as well as shorter coats. (See Tower Accessories for pricing and order entry information)

by adding the numeral 1 to the end of the pattern number, example (DT3WSLH6430BBFL1)

# 49

description	type	W	d	h	lock	pattern no.	P1	P2	P3
57" High tower with one box and two file drawers	left hand	297/8″	23 <sup>1</sup> /2"	56³/16″	Y	DT3WSLH5730BFFL	\$2,091.	\$2,406.	\$2,508.
and door and wardrobe (left hand shown)	right hand	297/8"	23 <sup>1</sup> /2"	56³/16″	Υ	DT3WSRH5730BFFL	2,091.	2,406.	2,508.
57" High tower with two box and one file drawer	left hand	297/8"	23 <sup>1</sup> /2"	56³/16″	Y	DT3WSLH5730BBFL	2,085.	2,396.	2,500.
and door and wardrobe (left hand shown)	right hand	297/8"	23 <sup>1</sup> /2"	56³/16″	Υ	DT3WSRH5730BBFL	2,085.	2,396.	2,500.
57" High tower with two box and two file drawers	left hand	297/8″	23 <sup>1</sup> /2"	56³/16″	Y	DT3WSLH5730BBFFL	2,262.	2,603.	2,715.
and door and wardrobe (left hand shown)	right hand	297/8"	23 <sup>1</sup> /2"	56³/16″	Y	DT3WSRH5730BBFFL	2,262.	2,603.	2,715.



Order Co	de	Specification Information	Application Notes	Critical Dimensions
Example: DT3 WS LH 57 30 B B F L	DT3WSLH5730BBFL- 117 Series 2 Steel Front Wardrobe and Single Door Left Hand Access 57" High 30" Wide Box Drawer Box Drawer File Drawer Locking	Specification Information For non-locking towers, deduct \$60 from the list price for single door and double door units or \$75 for units with wardobe. Subtitute the "L" suffix with a "N" within the pattern number to designate a non-locking unit, example (DT3WSLH5030BBFN) "M" drawers consisting of a box drawer body with a file drawer head are available by substituting any two "B" or any one "F" character within the pattern number, example (DT3WSLH5030MFN). Multiple "M" drawers may be specified	Application Notes Note: 6" drawers behind doors are not available within the wardrobe portion of towers. Drawers behind doors can be specified with fronts painted in one of 6 accent colors. If an accent color is not selected the fronts will be painted black. Accent colors include, (MEY) Memo Yellow, (MRG) Marine Grey, (SFG) Seafoam Green, (REG) Robbins Egg Blue, (SSP) Sunset Pink and (KRD) Knoll Red. Note: Drawers behind doors list prices are as follows: 1= \$250	Critical Dimensions Dimensions under, w, d and h are actual to the nearest <sup>1</sup> /16" 50", 57" and 64" Tower Internal Dimensions • Box and M drawer height: 4 <sup>5</sup> /16" • Box and M drawer width: 12 <sup>1</sup> /16" • Box and M drawer depth: 18 <sup>3</sup> /8" • File drawer height: 9 <sup>1</sup> /4" • File drawer depth: 18 <sup>3</sup> /8" • File drawer depth: 18 <sup>3</sup> /8" • Wide drawer height: 90 <sup>1</sup> /16" • Wide drawer height: 20 <sup>3</sup> /4" • Wide drawer width: 20 <sup>3</sup> /4" • Wide drawer depth: 22 <sup>7</sup> /8" Note: All towers are configured
117	Soft Grey paint finish	providing they equal the total modules available. A 6" drawer, behind a cupboard door is available by adding the numeral 1 to the end	Application Notes Hanging rails and other accessories are not included and must be	from the top down with standard combinations of box and file drawers.

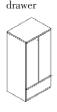
Single door towers: Include (2) locks. Double door towers: Include (2) locks. Wardrobe towers: Include (3) locks. 15" wide Side Access Bookcase and Display towers: Include (1) lock. 24" wide Side Access Bookcase and Display towers: Include (2) locks

of the pattern number, example (DT3WSLH6430BBFL1) ordered separately. Hanging rails are included with 24" and 30" wide lateral drawers only. (See Tower Accessories for pricing and order entry information)

Half depth adjustable shelves and coat hooks may be ordered separately allowing the cupboard and wardrobe area of the 15", 24"

and 30" wide towers to support binders as well as shorter coats. (See Tower Accessories for pricing and order entry information)

description	type	W	d	h	lock	pattern no.	P1	P2	P3
57″ High Double Door tower with one wide _ drawer		297/8"	23 <sup>1</sup> /2"	56³/16″	Y	DT3D5730WL	\$2,054.	\$2,361.	\$2,463.
57" High Double Door tower with two wide		297/8"	231/2"	56³/16″	Y	DT3D5730WWL	2,501.	2,875.	2,999.
64″ High Double Door tower with one wide		297/8″	23 <sup>1</sup> /2"	635/16"	Y	DT3D6430WL	2,097.	2,412.	2,518.



24" and 30" wide double door cabinets may be ordered with a grommet option located in the back of the case by adding a "G" between the 4th and 5th character of the pattern number, example (DT3DG6424WL). Add \$100 list for this option. Note, by adding a "G" option, the cabinet will also receive AV hinged doors.

Order Co	de	Specification Information	Application Notes	Critical Dimensions		
Example:	DT3WSLH5730BBFL- 117	For non-locking towers, deduct \$60 from the list price for single door	<b>Note:</b> 6" drawers behind doors are not available within the wardrobe	Dimensions under, <b>w</b> , <b>d</b> and <b>h</b> are actual to the nearest <sup>1</sup> /16"		
DT3 WS	Series 2 Steel Front Wardrobe and Single Door	and double door units or \$75 for units with wardobe. Subtitute the "L" suffix with a " <b>N</b> "within the pattern number to designate a	portion of towers. Drawers behind doors can be specified with fronts painted in one of 6 accent colors. If an accent color is not selected the	50", 57" and 64" Tower Internal Dimensions • Box and M drawer height: 4 <sup>5</sup> /16"		
LH 57	Left Hand Access 57" High	non-locking unit, example (DT3WSLH5030BBF <b>N</b> )	fronts will be painted black. Accent colors include, <b>(MEY)</b> Memo Yellow,	<ul> <li>Box and M drawer width: 12<sup>1</sup>/16"</li> <li>Box and M drawer depth: 18<sup>3</sup>/8"</li> </ul>		
30 B	30" Wide Box Drawer	<b>"M</b> " drawers consisting of a box drawer body with a file drawer head	(MRG) Marine Grey, (SFG) Seafoam Green, (REG) Robbins Egg Blue, (SSP) Sunset Pink and (KRD) Knoll	<ul> <li>File drawer height: 9<sup>1</sup>/4"</li> <li>File drawer width: 12<sup>1</sup>/16"</li> <li>File drawer depth: 18<sup>3</sup>/8"</li> </ul>		
B	Box Drawer	are available by substituting any two "B" or any one "F" character within	Red.	<ul> <li>Wide drawer height: 9%16"</li> <li>Wide drawer width: 203/4"</li> </ul>		
F L	File Drawer Locking	the pattern number, example (DT3WSLH5030 <b>M</b> FN). Multiple " <b>M</b> " drawers may be specified	Note: Drawers behind doors list prices are as follows: 1= \$250	<ul> <li>Wide drawer depth: 22<sup>7</sup>/8"</li> <li>Note: All towers are configured</li> </ul>		
117	Soft Grey paint finish	providing they equal the total modules available. A 6″ drawer,	Application Notes	from the top down with standard combinations of box and file		
		behind a cupboard door is available by adding the numeral 1 to the end	Hanging rails and other accessories	drawers.		

by adding the numeral 1 to the end of the pattern number, example (DT3WSLH6430BBFL**1**) Single door towers: Include (2) locks. Double door towers: Include

(2) locks. Wardrobe towers: Include (3) locks. 15" wide Side Access Bookcase and Display towers: Include (1) lock. 24" wide Side Access Bookcase and Display towers: Include (2) locks

are not included and must be ordered separately. Hanging rails are included with 24" and 30" wide lateral drawers only. (See Tower Accessories for pricing and order entry information)

Half depth adjustable shelves and coat hooks may be ordered separately allowing the cupboard and wardrobe area of the 15", 24" and 30" wide towers to support binders as well as shorter coats. (See Tower Accessories for pricing and order entry information)

description	type	W	d	h	lock	pattern no.	P1	P2	P3
64″ High Double Door tower with two wide		297/8"	$23^{1/2''}$	635/16"	Y	DT3D6430WWL	\$2,519.	\$2,896.	\$3,022.
drawers	24" and 20'	″:	hla daan a	al in sta m			:	the beels of	



24" and 30" wide double door cabinets may be ordered with a grommet option located in the back of the case by adding a "G" between the 4th and 5th character of the pattern number, example (DT3DG6424WL). Add \$100 list for this option. Note, by adding a "G" option, the cabinet will also receive AV hinged doors.

64" High tower with two box and one file drawer	left hand	297/8"	$23^{1}/2''$	63 5/16"	Y	DT3WSLH6430BBFL	2,121.	2,440.	2,547.
and door and wardrobe (left hand shown)	right hand	297/8″	$23^{1/2''}$	63 5/16"	Y	DT3WSRH6430BBFL	2,121.	2,440.	2,547.



Order Co	de	Specification Information	Application Notes	Critical Dimensions
Example:	DT3WSLH5730BBFL- 117	For non-locking towers, deduct \$60 from the list price for single door	<b>Note:</b> 6" drawers behind doors are not available within the wardrobe	Dimensions under, <b>w</b> , <b>d</b> and <b>h</b> are actual to the nearest <sup>1</sup> /16"
DT3	Series 2 Steel Front	and double door units or \$75 for units with wardobe. Subtitute the	portion of towers. Drawers behind doors can be specified with fronts	50", 57" and 64" Tower Internal
WS	Wardrobe and Single	"L" suffix with a "N" within the	painted in one of 6 accent colors. If	Dimensions
	Door	pattern number to designate a	an accent color is not selected the	• Box and M drawer height: 4 <sup>5</sup> /16"
LH	Left Hand Access	non-locking unit, example	fronts will be painted black. Accent	• Box and M drawer width: $12^{1/16''}$
57	57" High	(DT3WSLH5030BBFN)	colors include, <b>(MEY)</b> Memo Yellow, <b>(MRG)</b> Marine Grey, <b>(SFG)</b> Seafoam	<ul> <li>Box and M drawer depth: 18<sup>3</sup>/<sub>8</sub>"</li> <li>File drawer height: 9<sup>1</sup>/<sub>4</sub>"</li> </ul>
30	30" Wide	"M" drawers consisting of a box	Green, <b>(REG)</b> Robbins Egg Blue,	• File drawer width: 12 <sup>1</sup> /16"
В	Box Drawer	drawer body with a file drawer head are available by substituting any two	(SSP) Sunset Pink and (KRD) Knoll	• File drawer depth: 18 <sup>3</sup> /8"
В	Box Drawer	"B" or any one "F" character within	Red.	• Wide drawer height: 9%16"
F	File Drawer	the pattern number, example	Note: Drawers behind doors list	<ul> <li>Wide drawer width: 20<sup>3</sup>/4"</li> <li>Wide drawer depth: 22<sup>7</sup>/8"</li> </ul>
L	Locking	(DT3WSLH5030MFN). Multiple	prices are as follows: 1= \$250	1
117	Soft Grey paint finish	"M" drawers may be specified providing they equal the total modules available. A 6″ drawer,	Application Notes	<b>Note:</b> All towers are configured from the top down with standard combinations of box and file
	behind a cupboard door is availa by adding the numeral 1 to the e of the pattern number, example (DT3WSLH6430BBFL1) Single door towers: Include (2)	behind a cupboard door is available by adding the numeral 1 to the end of the pattern number, example (DT3WSLH6430BBFL <b>1</b> )	Hanging rails and other accessories are not included and must be ordered separately. Hanging rails are included with 24" and 30" wide lateral drawers only. (See Tower Accessories for pricing and order order information	drawers.

Access Bookcase and Display towers: Include (2) locks

Single door towers: Include (2) locks. Double door towers: Include (2) locks. Wardrobe towers: Include

(3) locks. 15" wide Side Access Bookcase and Display towers: Include (1) lock. 24" wide Side entry information)

Half depth adjustable shelves and coat hooks may be ordered separately allowing the cupboard and wardrobe area of the 15", 24"

and 30" wide towers to support binders as well as shorter coats. (See Tower Accessories for pricing and order entry information)

description	type	w	d	h	lock	pattern no.	P1	P2	P3
64" High tower with two file drawers and door	left hand	297/8"	$23^{1/2''}$	63 <sup>5</sup> /16"	Υ	DT3WSLH6430FFL	\$1,979.	\$2,276.	\$2,375.
and wardrobe (left hand shown)	right hand	297/8"	$23^{1/2''}$	635/16"	Y	DT3WSRH6430FFL	1,979.	2,276.	2,375.
64" High tower with three file drawers and door	left hand	297/8"	$23^{1/2''}$	63 5/16"	Y	DT3WSLH6430FFFL	2,140.	2,463.	2,569.
and wardrobe (left hand shown)	right hand	297/8"	$23^{1/2''}$	635/16"	Y	DT3WSRH6430FFFL	2,140.	2,463.	2,569.

Order Co	de	Specification Information	Application Notes	Critical Dimensions		
Example:	DT3WSLH5730BBFL- 117	For non-locking towers, deduct \$60 from the list price for single door	<b>Note:</b> 6" drawers behind doors are not available within the wardrobe	Dimensions under, <b>w</b> , <b>d</b> and <b>h</b> are actual to the nearest <sup>1</sup> /16"		
DT3	Series 2 Steel Front	and double door units or \$75 for	portion of towers. Drawers behind doors can be specified with fronts	50", 57" and 64" Tower Internal		
WS	Wardrobe and Single		painted in one of 6 accent colors. If	Dimensions		
	Door	pattern number to designate a	an accent color is not selected the	• Box and M drawer height: 4 <sup>5</sup> /16"		
LH	Left Hand Access	non-locking unit, example	fronts will be painted black. Accent	• Box and M drawer width: 12 <sup>1</sup> /16"		
57	57" High	(DT3WSLH5030BBFN)	colors include, <b>(MEY)</b> Memo Yellow, <b>(MRG)</b> Marine Grey, <b>(SFG)</b> Seafoam Green, <b>(REG)</b> Robbins Egg Blue,	<ul> <li>Box and M drawer depth: 18<sup>3</sup>/<sub>8</sub>"</li> <li>File drawer height: 9<sup>1</sup>/<sub>4</sub>"</li> </ul>		
30	30" Wide	" <b>M</b> " drawers consisting of a box		• File drawer width: 12 <sup>1</sup> /16"		
В	Box Drawer	drawer body with a file drawer head (S	(SSP) Sunset Pink and (KRD) Knoll	• File drawer depth: 18 <sup>3</sup> /8"		
В	Box Drawer	"B" or any one "F" character within	Red.	<ul> <li>Wide drawer height: 9%16"</li> <li>Wide drawer width: 20<sup>3</sup>/4"</li> </ul>		
F	File Drawer	the pattern number, example	Note: Drawers behind doors list	<ul> <li>Wide drawer width: 20 /4</li> <li>Wide drawer depth: 22 //8"</li> </ul>		
L	Locking	(DT3WSLH5030MFN). Multiple	prices are as follows: 1= \$250	1		
117	Soft Grey paint finish	<b>"M</b> " drawers may be specified providing they equal the total modules available. A 6″ drawer,	Application Notes	<b>Note:</b> All towers are configured from the top down with standard combinations of box and file		
	behind a cupboard door is available by adding the numeral 1 to the end of the pattern number, example (DT3WSLH6430BBFL1) Single door towers: Include (2) locks. Double door towers: Include	<ul> <li>behind a cupboard door is available</li> <li>by adding the numeral 1 to the end</li> <li>of the pattern number, example</li> <li>(DT3WSLH6430BBFL1)</li> <li>Single door towers: Include (2)</li> <li>locks. Double door towers: Include</li> <li>(2) locks. Wardrobe towers: Include</li> </ul>	Hanging rails and other accessories are not included and must be ordered separately. Hanging rails are included with 24" and 30" wide lateral drawers only. (See Tower Accessories for pricing and order entry information)	drawers.		
		(3) locks. 15" wide Side Access	Half depth adjustable shelves and			

Bookcase and Display towers: Include (1) lock. 24" wide Side Access Bookcase and Display towers: Include (2) locks Half depth adjustable shelves and coat hooks may be ordered separately allowing the cupboard and wardrobe area of the 15", 24" and 30" wide towers to support binders as well as shorter coats. (See Tower Accessories for pricing and order entry information)

53

description	type	W	d	h	lock	pattern no.	P1	P2	P3
64" High tower with one box and two file drawers	left hand	297/8"	$23^{1/2''}$	63 5/16"	Y	DT3WSLH6430BFFL	\$2,150.	\$2,472.	\$2,580.
and door and wardrobe (left hand shown)	right hand	297/8"	$23^{1/2''}$	63 5/16"	Y	DT3WSRH6430BFFL	2,150.	2,472.	2,580.
64" High tower with two box and two file drawers	left hand	297/8"	$23^{1/2''}$	63 <sup>5</sup> /16"	Y	DT3WSLH6430BBFFL	2,321.	2,669.	2,785.
and door and wardrobe (left hand shown)	right hand	297/8"	$23^{1/2''}$	63 5/16"	Y	DT3WSRH6430BBFFL	2,321.	2,669.	2,785.



Order Cod	le	Specification Information	Application Notes	<b>Critical Dimensions</b>
Example:	DT3WSLH5730BBFL- 117	For non-locking towers, deduct \$60 from the list price for single door	<b>Note:</b> 6" drawers behind doors are not available within the wardrobe	Dimensions under, <b>w, d</b> a actual to the nearest <sup>1</sup> /16"
DT3	Series 2 Steel Front	and double door units or \$75 for units with wardobe. Subtitute the	portion of towers. Drawers behind doors can be specified with fronts	50", 57" and 64" Tower In
WS	Wardrobe and Single Door	"L" suffix with a "N" within the pattern number to designate a	painted in one of 6 accent colors. If an accent color is not selected the	<ul><li>Dimensions</li><li>Box and M drawer height</li></ul>
LH	Left Hand Access	non-locking unit, example	fronts will be painted black. Accent	<ul> <li>Box and M drawer wid</li> </ul>
57	57″ High	(DT3WSLH5030BBFN)	colors include, (MEY) Memo Yellow, (MRG) Marine Grey, (SFG) Seafoam	<ul> <li>Box and M drawer dep</li> <li>File drawer height: 9<sup>1</sup>/<sub>2</sub></li> </ul>
30	30" Wide	"M" drawers consisting of a box	Green, <b>(REG)</b> Robbins Egg Blue,	<ul> <li>File drawer width: 12<sup>1</sup>/<sub>4</sub></li> </ul>
В	Box Drawer	drawer body with a file drawer head are available by substituting any two	(SSP) Sunset Pink and (KRD) Knoll	• File drawer depth: 18 <sup>3</sup>
В	Box Drawer	"B" or any one "F" character within	Red.	<ul> <li>Wide drawer height: 9</li> <li>Wide drawer width: 20</li> </ul>
F	File Drawer	the pattern number, example	Note: Drawers behind doors list	Wide drawer width: 20     Wide drawer depth: 22
L	Locking	(DT3WSLH5030MFN). Multiple "M" drawers may be specified	prices are as follows: 1= \$250	Note: All towers are conf
117	Soft Grey paint finish	providing they equal the total modules available. A 6" drawer,	Application Notes	from the top down with st combinations of box and
		behind a cupboard door is available by adding the numeral 1 to the end	Hanging rails and other accessories are not included and must be	drawers.

Single door towers: Include (2) locks. Double door towers: Include (2) locks. Wardrobe towers: Include (3) locks. 15" wide Side Access Bookcase and Display towers: Include (1) lock. 24" wide Side Access Bookcase and Display towers: Include (2) locks

of the pattern number, example (DT3WSLH6430BBFL**1**)

are not included and must be ordered separately. Hanging rails are included with 24" and 30" wide lateral drawers only. (See Tower Accessories for pricing and order entry information)

Half depth adjustable shelves and coat hooks may be ordered separately allowing the cupboard and wardrobe area of the 15", 24" and 30" wide towers to support binders as well as shorter coats. (See Tower Accessories for pricing and order entry information)

l and **h** are

Internal

- eight: 4<sup>5</sup>/16″ idth: 12<sup>1</sup>/16″
- epth: 18<sup>3</sup>/8″ <sup>1</sup>/4″

- 2 <sup>1</sup>/16″ 8 <sup>3</sup>/8″
- 9%16″ 20³/4″
- 227/8"

nfigured standard id file

description	type	w	d	h	lock	pattern no.	P1	P2	P3
64″ High tower with four file drawers and door	left hand	297/8"	$23^{1/2''}$	63 5/16"	Y	DT3WSLH6430FFFFL	\$2,350.	\$2,702.	\$2,821.
and wardrobe (left hand shown)	right hand	297/8"	$23^{1/2''}$	63 5/16"	Y	DT3WSRH6430FFFFL	2,350.	2,702.	2,821.

imple:	DT3WSLH5730BBFL- 117	For from
3	Series 2 Steel Front	anc uni
	Wardrobe and Single	"L"
	Door	pat
	Left Hand Access	nor (D)
	57" High	(DT

# **Specification Information**

Exa DT3 ws LH 57 30 30" Wide в Box Drawer В Box Drawer F File Drawer L Locking 117 Soft Grey paint finish

**Order Code** 

non-locking towers, deduct \$60 m the list price for single door d double door units or \$75 for its with wardobe. Subtitute the suffix with a "N" within the ttern number to designate a n-locking unit, example F3WSLH5030BBF**N**)

"M" drawers consisting of a box drawer body with a file drawer head are available by substituting any two "B" or any one "F" character within the pattern number, example (DT3WSLH5030MFN). Multiple "M" drawers may be specified providing they equal the total modules available. A 6" drawer, behind a cupboard door is available by adding the numeral 1 to the end of the pattern number, example (DT3WSLH6430BBFL1)

Single door towers: Include (2) locks. Double door towers: Include (2) locks. Wardrobe towers: Include (3) locks. 15" wide Side Access Bookcase and Display towers: Include (1) lock. 24" wide Side Access Bookcase and Display towers: Include (2) locks

# **Application Notes**

Note: 6" drawers behind doors are not available within the wardrobe portion of towers. Drawers behind doors can be specified with fronts painted in one of 6 accent colors. If an accent color is not selected the fronts will be painted black. Accent colors include, (MEY) Memo Yellow, (MRG) Marine Grey, (SFG) Seafoam Green, (REG) Robbins Egg Blue, (SSP) Sunset Pink and (KRD) Knoll Red.

#### Note: Drawers behind doors list prices are as follows: 1= \$250

# **Application Notes**

Hanging rails and other accessories are not included and must be ordered separately. Hanging rails are included with 24" and 30" wide lateral drawers only. (See Tower Accessories for pricing and order entry information)

Half depth adjustable shelves and coat hooks may be ordered separately allowing the cupboard and wardrobe area of the 15", 24" and 30" wide towers to support binders as well as shorter coats. (See Tower Accessories for pricing and order entry information)

# **Critical Dimensions**

Dimensions under, w, d and h are actual to the nearest 1/16

50", 57" and 64" Tower Internal Dimensions

- Box and M drawer height: 45/16"
- Box and M drawer width: 121/16" •
- Box and M drawer depth: 183/8"
- File drawer height: 9<sup>1</sup>/4' •
- File drawer width: 121/16"
- File drawer depth: 183/8" ٠ •
- Wide drawer height: 9%16" •
- Wide drawer width: 20<sup>3</sup>/4" Wide drawer depth: 22%

Note: All towers are configured from the top down with standard combinations of box and file drawers.

# Pedestals Veneer Front - Template Pull Floorstanding Pedestals

description	W	d	h	lock	pattern no.	V1	V2	P1	P2	P3
Floorstanding Pedestal with two box and one file	147/8″	171/4″	26 %	Y	BS2PFL18AV	\$889.	\$979.			
drawer with lock	147/8″	23 <sup>1</sup> /4″	267/8″	Y	BS2PFL24AV	859.	944.			
	147/8″	29¼″	267/8"	Y	BS2PFL30AV	1,001.	1,101.			
Floorstanding Pedestal with two file drawers with	147/8″	17¼″	267/8″	Y	BS2PFL18BV	850.	935.			
lock	147/8″	23 1/4"	267/8"	Y	BS2PFL24BV	821.	904.			
	147/8″	29 <sup>1</sup> /4"	267/8"	Y	BS2PFL30BV	977.	1,075.			
Series 2 Floorstanding Pedestal Case Back	147/8″	N/A	267/8″	N/A	DS2XPB			81.	91.	94.

Order Cod	de	Specification Information	Application Notes	Critical Dimensions		
Example: BS2 PF L 24	Series 2 Veneer Front Pedestal Floorstanding Locking Depth	Deduct \$20 from the list price for non-locking units. Substitute the "L" with a "N" within the pattern number to designate a non-locking unit, <i>example</i> (RS2PFN18A). Note:	Hanging rails and other accessories are not included and must be ordered separately. (See pedestal accessories page (76), for pricing and ordering information) Note: Do not use with Reff Desk	Dimensions under, <b>w</b> , <b>d</b> and <b>h</b> are actual to the nearest <sup>1</sup> /16" 24" Deep Floorstanding Pedestal Internal Drawer Dimensions • Box drawer height: 4.5/16" • Box drawer width: 12'1/16"		
A VC 113	Box/Box/File Front Finish, Med Cherry Dark Grey	<ul> <li>24" deep floorstanding pedestals do not include a back panel. Back panels must be ordered separately. 18" and 30" floorstanding pedestals have backs standard.</li> <li>Note:Be sure to specify a paint finish for the case as well as a veneer selection for the fronts.</li> </ul>	Height components Pull finish is aluminum: AA - Aluminum AB - Black AN - Nickel			

56

description	W	d	h	pattern no.	V1	V2
Mobile Pedestal with two box and one file drawer	147/8″	16³/4″	26³/8″	BS2PML18AV	\$1,196.	\$1,314.
	147/8"	22³/4″	26³/8″	BS2PML24AV	1,196.	1,314.
Mobile Pedestal with two file drawers	147/8″	16³/4″	26³/8″	BS2PML18BV	1,196.	1,314.
	147/8″	22³/4″	26³/8″	BS2PML24BV	1,196.	1,314.
Mobile Pedestal with one box and one file drawer	147/8″	16³/4″	20 5/8"	BS2PML18FV	1,081.	1,189.
	147/8″	22³/4″	20 5/8"	BS2PML24FV	1,081.	1,189.

Order Co	de	Specification Information	Application Notes	Critical Dimensions			
Example:		Add \$52 list for Mobile Handle. Add a " <b>P</b> " between the " <b>L</b> " lock	Hanging rails and other accessories are not included and must be	Dimensions under, <b>w, d</b> and <b>h</b> are actual to the nearest <sup>1</sup> /16"			
BS2	Series 2 Veneer Front	code and the case size to designate	ordered separately. (See pedestal				
PM	Pedestal Mobile	the handle option, <i>example</i>	accessories page (77), for pricing	Mobile Pedestal Internal Drawer			
L	Locking	(RS2PMLP24A)	and ordering information)	Dimensions			
24	Depth	Deduct \$37 list for units without a	Note: Do not use with Reff Desk High	<ul> <li>Box drawer height: 4<sup>5</sup>/16"</li> <li>Box drawer width: 12<sup>1</sup>/16"</li> </ul>			
Α	Box/Box/File	top. Add an " <b>O</b> " in place of the " <b>M</b> "	Components	<ul> <li>Box drawer width: 12 7/6</li> <li>Box drawer depth: 18<sup>3</sup>/8"</li> </ul>			
VC	Front Finish, Med	in the pattern number to designate	Pull finish is aluminum:	• File drawer height: 9 <sup>1</sup> /4"			
	Cherry	the no-top option, <i>example</i> (RS2P <b>O</b> L18A)		<ul> <li>File drawer width: 12<sup>1</sup>/16"</li> </ul>			
113	Dark Grey		AA - Aluminum AB - Black AN - Nickel	• File drawer depth: 18 <sup>3</sup> /8"			

# Pedestals Veneer Front - Template Pull Double Wide Pedestals

description	W	d	h	lock	pattern no.	V1	V2
Doublewide Pedestal with two file drawers	30"	18³/4″	267/8"	Y	BS2DW30LV	\$1,209.	\$1,270.
	36″	18³/4″	26 7/8"	Y	BS2DW36LV	1,335.	1,402.

Example:	BS2DW30L-VC 113
BS2	Series 2 Veneer Front
DW	Doublewide Pedestal
30	30" wide
L	Locking
VC	Front Finish, Med
	Cherry
113	Dark Grey

Deduct \$20 from the list price for non-locking units. Substitute the "L" suffix with a "**N**" within the pattern number to designate a non-locking unit, *example* (RS2DW30**N**).

Note: Do not use with Reff Desk Height Components Doublewide pedestals are not intended for freestanding use and must be secured beneath a supported worksurface. (See Calibre lateral files price list for two drawer files that can be used for freestanding applications)

Pull finish is aluminum:

- AA Aluminum
- AB Black
- AN Nickel

Dimensions under,  $\bm{w}, \bm{d}$  and  $\bm{h}$  are actual to the nearest  ${}^1\!/{16''}$ 

Doublewide Pedestal Drawer Internal Dimensions

- Lateral drawer height: 9<sup>3</sup>/<sub>4</sub>"
- Lateral drawer width: 26<sup>3</sup>/4" and 32<sup>3</sup>/4"
- Lateral drawer depth:  $15^{3}/4''$

description	type	W	d	h	lock	pattern no.	V1	V2
50" High Single Door tower with two box and two	left hand	147/8″	$23^{1/2''}$	485/16″	Y	BT3SLH5015BBFFLV	\$3,362.	\$3,699.
file drawers (right hand shown)	right hand	147/8″	$23^{1}/2''$	485/16"	Y	BT3SRH5015BBFFLV	3,362.	3,699.
50" High Single Door tower with two box and one	left hand	147/8″	23 <sup>1</sup> /2"	485/16″	Y	BT3SLH5015BBFLV	3,072.	3,378.
file drawer (right hand shown)	right hand	147/8″	$23^{1/2''}$	485/16"	Y	BT3SRH5015BBFLV	3,072.	3,378.
50″ High Single Door tower with three file	left hand	147/8″	$23^{1/2''}$	485/16"	Y	BT3SLH5015FFFLV	3,106.	3,419.
drawers (right hand shown)	right hand	147/8″	$23^{1/2''}$	485/16"	Y	BT3SRH5015FFFLV	3,106.	3,419.
50" High Single Door tower with two file drawers	left hand	147/8″	231/2"	485/16"	Y	BT3SLH5015FFLV	2,770.	3,048.
(right hand shown)	right hand	147/8"	$23^{1/2''}$	485/16"	Y	BT3SRH5015FFLV	2,770.	3,048.
57" High Single Door tower with two box and one	left hand	147/8″	231/2"	56 <sup>3</sup> /16"	Y	BT3SLH5715BBFLV	3,145.	3,458.
file drawer (right hand shown)	right hand	147/8″	$23^{1}/2''$	56³/16″	Y	BT3SRH5715BBFLV	3,145.	3,458.
57" High Single Door tower with three file	left hand	147/8″	23 <sup>1</sup> /2"	56 <sup>3</sup> /16"	Y	BT3SLH5715FFFLV	3,175.	3,493.
drawers (right hand shown)	right hand	147/8″	$23^{1/2''}$	56³/16″	Y	BT3SRH5715FFFLV	3,175.	3,493.
57" High Single Door tower with two file drawers	left hand	147/8″	23 <sup>1</sup> /2"	56³/16″	Y	BT3SLH5715FFLV	2,843.	3,127.
(right hand shown)	right hand	147/8″	23 1/2"	56 <sup>3</sup> /16"	Y	BT3SRH5715FFLV	2,843.	3,127.
(right hand shown)	right hand	14 '/8"	23'/2''	50 %16"	Y	BI3SKH5/15FFLV	2,843.	3,127

Example:	BT3SLH5715FFL-VC 113
BT3	Series 2 Veneer Front
S	Single Door
LH	Left Hand Access
57	57″ High
15	15" Wide
F	File Drawer
F	File Drawer
L	Locking
VC	Front Finish Medium
	Cherry
113	Case Finish Dark Grey

## **Specification Information**

For non-locking towers, deduct \$60 from the list price for single and double door units or \$75 for units with wardrobe. Subtitute the "L" suffix with a "**N**"within the pattern number to designate a non-locking unit, example (RT3SLH6415BBF**N**) "M" drawers consisting of a box drawer body with a file drawer head are available by substituting any two "B" or any one "F" character within the pattern number, example (RT3SLH6415MFN). Multiple "M" drawers may be specified providing they equal the total modules available.

A 6" drawer, behind a cupboard door is available by adding the numeral 1 to the end of the pattern number, example (RT3SLH6415BBFL1)Note: 6" drawer behind doors are not available within the wardrobe portion of towers. Drawers behind doors can be specified with fronts painted in one of 6 accent colors. If an accent color is not selected the fronts will be painted black. Accent colors include, (MEY) Memo Yellow, (MRG) Marine Grey, (SFG) Seafoam Green, (REG) Robbins Egg Blue, (SSP) Sunset Pink and (KRD) Knoll Red.

Note: Drawer behind doors list pricing is as follows: 1=\$250

# Hanging rails and other accessories are not included and must be ordered separately. Hanging rails are included with 24" and 30" wide lateral drawers only. (See Tower Accessories for pricing and order entry information)

**Application Notes** 

Half depth adjustable shelves and coat hooks may be ordered separately allowing the cupboard area of the 15", 24" and 30" wide towers to support binders as well as shorter coats. (See Tower Accessories for pricing and order entry information)

#### Note: Veneer front towers are comprised of a steel case with wood veneer fronts and top.

Single door towers: Include (2) locks. Double door towers: Include (2) locks. Wardrobe towers: Include (3) locks. 15" wide Side Access Bookcase and Display towers: Include (1) lock. 24" wide Side Access Bookcase and Display towers: Include (2) locks

ອັກ
<b>n</b>
ъ
ž
0)
Ħ
5
÷.
<u>.</u>
E.
ð
Ę.
×.
5
2
ŝ
<u>.</u> ≝
9
S

Critical Dimensions Dimensions under, w, d and h are actual to the nearest <sup>1</sup>/16"

# 42", 50", 57" and 64" Tower Internal

- Dimensions
- Box and M drawer height: 45/16"
- Box and M drawer width: 12<sup>1</sup>/16'
- Box and M drawer depth: 18<sup>3</sup>/8"
- File drawer height: 9<sup>1</sup>/4"
- File drawer width: 12<sup>1</sup>/16"
- File drawer depth: 18<sup>3</sup>/8"

**Note:** All towers are configured from the top down with standard combinations of box and file drawers.

- AA Aluminum
- AB Black AN - Nickel

description	type	w	d	h	lock	pattern no.	V1	V2
64" High Single Door tower with two box and two	left hand	147/8″	$23^{1}/2''$	635/16"	Υ	BT3SLH6415BBFFLV	\$3,478.	\$3,825.
file drawers (right hand shown)	right hand	147/8″	$23^{1/2''}$	63 <sup>5</sup> /16"	Y	BT3SRH6415BBFFLV	3,478.	3,825.
64" High Single Door tower with two box and one	left hand	147/8″	23 1/2"	63 <sup>5</sup> /16″	Y	BT3SLH6415BBFLV	3,216.	3,538.
file drawer (right hand shown)	right hand	147/8″	23 <sup>1</sup> /2"	63 <sup>5</sup> /16"	Y	BT3SRH6415BBFLV	3,216.	3,538.
64" High Single Door tower with four file drawers	left hand	147/8″	$23^{1/2''}$	63 5/16"	Y	BT3SLH6415FFFFLV	3,531.	3,882.
(right hand shown)	right hand	14 %"	$23^{1/2''}$	635/16"	Y	BT3SRH6415FFFFLV	3,531.	3,882.
64" High Single Door tower with three file	left hand	147/8″	23 <sup>1</sup> /2"	635/16"	Y	BT3SLH6415FFFLV	3,247.	3,573.
drawers (right hand shown)	right hand	14 %"	23 1/2"	635/16"	Y	BT3SRH6415FFFLV	3,247.	3,573.
64" High Single Door tower with two file drawers (right hand shown)	left hand	147/8″	23 <sup>1</sup> /2″	635/16"	Y	BT3SLH6415FFLV	2,917.	3,209.
	right hand	147/8″	$23^{1/2''}$	63 5/16"	Y	BT3SRH6415FFLV	2,917.	3,209.

# Order Code

Example:	BT3SLH5715FFL-VC 113
BT3	Series 2 Veneer Front
S	Single Door
LH	Left Hand Access
57	57″ High
15	15" Wide
F	File Drawer
F	File Drawer
L	Locking
VC	Front Finish Medium
	Cherry
113	Case Finish Dark Grey

#### **Specification Information**

For non-locking towers, deduct \$60 from the list price for single and double door units or \$75 for units with wardrobe. Subtitute the "L" suffix with a "**N**" within the pattern number to designate a non-locking unit, example (RT3SLH6415BBF**N**) "M" drawers consisting of a box drawer body with a file drawer head are available by substituting any two "B" or any one "F" character within the pattern number, example (RT3SLH6415MFN). Multiple "M" drawers may be specified providing they equal the total modules available.

A 6" drawer, behind a cupboard door is available by adding the numeral 1 to the end of the pattern number, example (RT3SLH6415BBFL1)Note: 6" drawer behind doors are not available within the wardrobe portion of towers. Drawers behind doors can be specified with fronts painted in one of 6 accent colors. If an accent color is not selected the fronts will be painted black. Accent colors include, (MEY) Memo Yellow, (MRG) Marine Grey, (SFG) Seafoam Green, (REG) Robbins Egg Blue, (SSP) Sunset Pink and (KRD) Knoll Red.

Note: Drawer behind doors list pricing is as follows: 1=\$250

# Hanging rails and other accessories are not included and must be ordered separately. Hanging rails are included with 24" and 30" wide lateral drawers only. (See Tower Accessories for pricing and order entry information)

**Application Notes** 

Half depth adjustable shelves and coat hooks may be ordered separately allowing the cupboard area of the 15", 24" and 30" wide towers to support binders as well as shorter coats. (See Tower Accessories for pricing and order entry information)

#### Note: Veneer front towers are comprised of a steel case with wood veneer fronts and top.

Single door towers: Include (2) locks. Double door towers: Include (2) locks. Wardrobe towers: Include (3) locks. 15" wide Side Access Bookcase and Display towers: Include (1) lock. 24" wide Side Access Bookcase and Display towers: Include (2) locks Dimensions under, w, d and h are actual to the nearest  $^{1\!/_{16}\prime\prime}$   $42^{\prime\prime},\,50^{\prime\prime},\,57^{\prime\prime}\text{ and }64^{\prime\prime}\text{ Tower Internal}$ 

**Critical Dimensions** 

# Dimensions

- Box and M drawer height: 45/16"
- Box and M drawer width: 12<sup>1</sup>/16<sup>'</sup>
- Box and M drawer depth: 18<sup>3</sup>/8"
- File drawer height: 9<sup>1</sup>/4"
- File drawer width: 12<sup>1</sup>/16"
- File drawer depth: 18<sup>3</sup>/8"

**Note:** All towers are configured from the top down with standard combinations of box and file drawers.

- AA Aluminum AB - Black
- AB Black AN - Nickel

# Series 2 Storage

# Storage Towers Veneer Front - Template Pull 24" Wide Storage Towers

description	type	w	d	h	lock	pattern no.	V1	V2
50" High tower with two box and two file drawers	left hand	237/8"	$23^{1/2''}$	485/16"	Y	BT3WSLH5024BBFFLV	\$4,005.	\$4,406.
and door and wardrobe (left hand shown)	right hand	23 7/8"	$23^{1/2''}$	485/16″	Y	BT3WSRH5024BBFFLV	4,005.	4,406.
50" High Double Door tower with one wide		237/8"	231/2"	485/16″	Y	BT3D5024WLV	3,212.	3,535.
drawer	by adding a	" <b>G</b> " betwee	en the 4th a	and 5th cha	aracter of	d with a grommet option locate the pattern number, example (E e cabinet will also receive AV h	3T3D <b>G</b> 6424W	
50" High Double Door tower with two wide		237/8"	$23^{1/2''}$	485/16"	Y	BT3D5024WWLV	3,690.	4,060.
drawers	by adding a	" <b>G</b> " betwee	en the 4th a	and 5th cha	aracter of	d with a grommet option locate the pattern number, example (E e cabinet will also receive AV h	3T3D <b>G</b> 6424W	
50″ High Single Door tower with two wide	left hand	237/8"	23 <sup>1</sup> /2"	485/16"	Y	BT3SLH5024WWLV	3,093.	3,403.
drawers (left hand shown)	right hand	23 7/8"	$23^{1/2''}$	485/16"	Y	BT3SRH5024WWLV	3,093.	3,403.
50" High Single Door tower with wide drawer (left	left hand	23 7/8"	231/2"	485/16"	Y	BT3SLH5024WLV	2,513.	2,765.
hand shown)	right hand	237/8"	23 <sup>1</sup> /2"	485/16"	Y	BT3SRH5024WLV	2,513.	2,765.

Example:	BT3SLH5724FFL-VC 113
BT3	Series 2 Veneer Front
S	Single Door
LH	Left Hand Access
57	57" High
24	24" Wide
F	File Drawer
F	File Drawer
L	Locking
VC	Front Finish Medium
	Cherry
113	Case Finish Dark Grey

# **Specification Information**

For non-locking towers, deduct \$60 from the list price for single and double door units or \$75 for units with wardrobe. Subtitute the "L" suffix with a "N" within the pattern number to designate a non-locking unit, example (RT3SLH6424BBFN) "M" drawers consisting of a box drawer body with a file drawer head are available by substituting any two "B" or any one "F" character within the pattern number, example (RT3SLH6424MFN). Multiple "M" drawers may be specified providing they equal the total modules available.

A 6" drawer, behind a cupboard door is available by adding the numeral 1 to the end of the pattern number, example (RT3SLH6424BBFL1)

Note: 6" drawer behind doors are not available within the wardrobe portion of towers. Drawers behind doors can be specified with fronts painted in one of 6 accent colors. If an accent color is not selected the fronts will be painted black. Accent colors include, (MEY) Memo Yellow, (MRG) Marine Grey, (SFG) Seafoam Green, (REG) Robbins Egg Blue, (SSP) Sunset Pink and (KRD) Knoll Red.

Note: Drawer behind doors list pricing is as follows: 1=\$250

# **Application Notes**

Note: Within CAP. choose from five front accent colors for 6" drawer behind doors only. Drawer fronts are black unless specified otherwise.

Hanging rails and other accessories are not included and must be ordered separately. Hanging rails are included with 24" and 30" wide lateral drawers only. (See Tower Accessories for pricing and order entry information)

Half depth adjustable shelves and coat hooks may be ordered separately allowing the cupboard area of the 15", 24" and 30" wide towers to support binders as well as shorter coats. (See Tower Accessories for pricing and order entry *information*)

#### Note: Veneer front towers are comprised of a steel case with wood veneer fronts and top.

Single door towers: Include (2) locks. Double door towers: Include (2) locks. Wardrobe towers: Include (3) locks. 15" wide Side Access Bookcase and Display towers: Include (1) lock. 24" wide Side Access Bookcase and Display towers: Include (2) locks

# **Critical Dimensions**

Dimensions under, w, d and h are actual to the nearest 1/16"

42", 50", 57" and 64" Tower Internal Dimensions

- Box and M drawer height: 45/16"
- Box and M drawer width: 121/16' .
- Box and M drawer depth: 183/8" •
- File drawer height: 9<sup>1</sup>/4" File drawer width: 12<sup>1</sup>/16" •
- •
- File drawer depth: 18<sup>3</sup>/<sub>8</sub>"
- Wide drawer height: 9%16"
- Wide drawer width: 203/4"
- Wide drawer depth: 22%

Note: All towers are configured from the top down with standard combinations of box and file drawers.

- AA- Aluminum
- AB - Black
- AN - Nickel

description	type	W	d	h	lock	pattern no.	V1	V2
50″ High tower with one box and two file drawers	left hand	237/8"	$23^{1}/2''$	485/16"	Υ	BT3WSLH5024BFFLV	\$3,645.	\$4,010.
and door and wardrobe (left hand shown)	right hand	23 7/8"	$23^{1/2''}$	485/16″	Y	BT3WSRH5024BFFLV	3,645.	4,010.
50" High tower with three file drawers and door	left hand	23 7/8"	23 <sup>1</sup> /2″	485/16"	Y	BT3WSLH5024FFFLV	3,667.	4,034.
and wardrobe (left hand shown)	right hand	23 7/8"	23 1/2"	485/16"	Y	BT3WSRH5024FFFLV	3,667.	4,034.
50" High tower with two box and one file drawer	left hand	237/8″	23 1/2"	485/16″	Y	BT3WSLH5024BBFLV	3,749.	4,121.
and door and wardrobe (left hand shown)	right hand	237/8"	$23^{1/2''}$	485/16″	Y	BT3WSRH5024BBFLV	3,667.	4,121.
50" High tower with two file drawers and door	left hand	237/8″	23 1/2"	485/16"	Y	BT3WSLH5024FFLV	3,098.	3,404.
and wardrobe (left hand shown)	right hand	23 7/8"	$23^{1}/_{2}''$	485/16"	Y	BT3WSRH5024FFLV	3,098.	3,404.

#### **Order Code**

Example:	BT3SLH5724FFL-VC 113
BT3	Series 2 Veneer Front
S	Single Door
LH	Left Hand Access
57	57″ High
24	24" Wide
F	File Drawer
F	File Drawer
L	Locking
VC	Front Finish Medium
	Cherry
113	Case Finish Dark Grey

# **Specification Information**

For non-locking towers, deduct \$60 from the list price for single and double door units or \$75 for units with wardrobe. Subtitute the "L" suffix with a "N" within the pattern number to designate a non-locking unit, example (RT3SLH6424BBFN) "M" drawers consisting of a box drawer body with a file drawer head are available by substituting any two "B" or any one "F" character within the pattern number, example (RT3SLH6424MFN). Multiple "M" drawers may be specified providing they equal the total modules available.

A 6" drawer, behind a cupboard door is available by adding the numeral 1 to the end of the pattern number, example (RT3SLH6424BBFL1)

Note: 6" drawer behind doors are not available within the wardrobe portion of towers. Drawers behind doors can be specified with fronts painted in one of 6 accent colors. If an accent color is not selected the fronts will be painted black. Accent colors include, (MEY) Memo Yellow, (MRG) Marine Grey, (SFG) Seafoam Green, (REG) Robbins Egg Blue, (SSP) Sunset Pink and (KRD) Knoll Red.

Note: Drawer behind doors list pricing is as follows: 1=\$250

# **Application Notes**

Note: Within CAP, choose from five front accent colors for 6" drawer behind doors only. Drawer fronts are black unless specified otherwise.

Hanging rails and other accessories are not included and must be ordered separately. Hanging rails are included with 24" and 30" wide lateral drawers only. (See Tower Accessories for pricing and order entry information)

Half depth adjustable shelves and coat hooks may be ordered separately allowing the cupboard area of the 15", 24" and 30" wide towers to support binders as well as shorter coats. (See Tower Accessories for pricing and order entry *information*)

#### Note: Veneer front towers are comprised of a steel case with wood veneer fronts and top.

Single door towers: Include (2) locks. Double door towers: Include (2) locks. Wardrobe towers: Include (3) locks. 15" wide Side Access Bookcase and Display towers: Include (1) lock. 24" wide Side Access Bookcase and Display towers: Include (2) locks

# **Critical Dimensions**

Dimensions under, w, d and h are actual to the nearest 1/16"

42", 50", 57" and 64" Tower Internal Dimensions

- Box and M drawer height: 45/16"
- Box and M drawer width: 121/16'
- Box and M drawer depth: 183/8"
- File drawer height: 9<sup>1</sup>/4" File drawer width: 12<sup>1</sup>/16" •
- •
- File drawer depth: 18<sup>3</sup>/8"
- Wide drawer height: 9%16" •
- Wide drawer width: 203/4"
- Wide drawer depth: 22 7/8"

Note: All towers are configured from the top down with standard combinations of box and file drawers.

- AA- Aluminum
- AB - Black
- AN - Nickel

description	type	W	d	h	lock	pattern no.	V1	V2
50" High, tower with one single	left hand	23 7/8"	$23^{1/2''}$	485/16"	Y	BT3FSLH5024LV	\$2,407.	\$2,656.
(full length door)(left hand shown)	right hand	23 7/8"	$23^{1}/2''$	485/16"	Y	BT3FSRH5024LV	2,407.	2,656.
50" High, tower with wardrobe/cabinet	left hand	23 7/8"	231/2"	485/16"	Y	BT3FWSLH5024LV	3.098.	3,418.
(full length doors)(left hand shown)	right hand		485/16″	Y	Y BT3FWSRH5024LV	3,098.	3,418.	
50" High, tower with two box and one file drawer and door and wardrobe (left hand shown)	left hand	23 7/8"	23 <sup>1</sup> /2"	485/16″	Y	BT3FWSFLH5024BBFLV	3,749.	4,121.
	right hand	23 7/8"	$23^{1}/2''$	485/16"	Y	BT3FWSFRH5024BBFLV	3,749.	4.121.

# **Order Code**

Example:	BT3SLH5724FFL-VC 113
BT3	Series 2 Veneer Front
S	Single Door
LH	Left Hand Access
57	57″ High
24	24" Wide
F	File Drawer
F	File Drawer
L	Locking
VC	Front Finish Medium
	Cherry
113	Case Finish Dark Grey

# **Specification Information**

For non-locking towers, deduct \$60 from the list price for single and double door units or \$75 for units with wardrobe. Subtitute the "L" suffix with a "N" within the pattern number to designate a non-locking unit, example (RT3SLH6424BBFN)

"M" drawers consisting of a box drawer body with a file drawer head are available by substituting any two "B" or any one "F" character within the pattern number, example (RT3SLH6424MFN). Multiple "M" drawers may be specified providing they equal the total modules available.

A 6" drawer, behind a cupboard door is available by adding the numeral 1 to the end of the pattern number, example (RT3SLH6424BBFL1)

Note: 6" drawer behind doors are not available within the wardrobe portion of towers. Drawers behind doors can be specified with fronts painted in one of 6 accent colors. If an accent color is not selected the fronts will be painted black. Accent colors include, (MEY) Memo Yellow, (MRG) Marine Grey, (SFG) Seafoam Green, (REG) Robbins Egg Blue, (SSP) Sunset Pink and (KRD) Knoll Red.

Note: Drawer behind doors list pricing is as follows: 1=\$250

#### **Application Notes**

Note: Within CAP, choose from five front accent colors for 6" drawer behind doors only. Drawer fronts are black unless specified otherwise.

Hanging rails and other accessories are not included and must be ordered separately. Hanging rails are included with 24" and 30" wide lateral drawers only. (See Tower Accessories for pricing and order entry information)

Half depth adjustable shelves and coat hooks may be ordered separately allowing the cupboard area of the 15", 24" and 30" wide towers to support binders as well as shorter coats. (See Tower Accessories for pricing and order entry *information*)

#### Note: Veneer front towers are comprised of a steel case with wood veneer fronts and top.

Single door towers: Include (2) locks. Double door towers: Include (2) locks. Wardrobe towers: Include (3) locks. 15" wide Side Access Bookcase and Display towers: Include (1) lock. 24" wide Side Access Bookcase and Display towers: Include (2) locks

# **Critical Dimensions**

Dimensions under, w, d and h are actual to the nearest 1/16"

42", 50", 57" and 64" Tower Internal Dimensions

- Box and M drawer height: 45/16"
- Box and M drawer width: 121/16'
- Box and M drawer depth: 183/8"
- File drawer height: 9<sup>1</sup>/4" File drawer width: 12<sup>1</sup>/16" •
- •
- File drawer depth: 18<sup>3</sup>/8"
- Wide drawer height: 9%16"
- Wide drawer width: 203/4"
- Wide drawer depth: 22%

Note: All towers are configured from the top down with standard combinations of box and file drawers.

- AA- Aluminum
- AB - Black
- AN - Nickel

description	type	W	d	h	lock	pattern no.	V1	V2
50″ High, tower with two file drawers and door	left hand	23 7/8"	$23^{1}/2''$	485/16"	Y	BT3FWSFLH5024FFLV	\$3,098.	\$3,404.
and wardrobe (left hand shown)	right hand	23 7/8"	23 1/2"	485/16″	Y	BT3FWSFRH5024FFLV	3,098.	3,404.
57" High Single Door tower with wide drawer (left	left hand	23 7/8″	23 1/2"	56 <sup>3</sup> /16"	Y	BT3SLH5724WLV	2,596.	2,854.
hand shown)	right hand	237/8"	$23^{1/2''}$	56³/16″	Y	BT3SRH5724WLV	2,596.	2,854.
57" High Double Door tower with one wide		23 7/8"	23 <sup>1</sup> /2"	56³/16″	Y	BT3D5724WLV	3,277.	3,606.
drawer	by adding a	" <b>G</b> " betwee	n the 4th a	ınd 5th cha	racter of	d with a grommet option located the pattern number, example (B e cabinet will also receive AV hi	2,596. 3,277. d in the back of T3D <b>G</b> 6424W1 inged doors. 3,867. d in the back of T3D <b>G</b> 6424W1	
57" High Double Door tower with two wide		23 7/8"	23 <sup>1</sup> /2"	56³/16″	Y	BT3D5724WWLV	3,867.	4,254.
drawers	by adding a	" <b>G</b> " betwee	n the 4th a	ınd 5th cha	racter of	d with a grommet option located the pattern number, example (B e cabinet will also receive AV hi	T3D <b>G</b> 6424W	
57" High Single Door tower with two wide	left hand	23 7/8"	23 <sup>1</sup> /2"	56³/16″	Y	BT3SLH5724WWLV	3,136.	3,450.
drawers (left hand shown)	right hand	237/8"	$23^{1}/2''$	56 <sup>3</sup> /16"	Y	BT3SRH5724WWLV	3,136.	3,450.

### **Order Code**

Example:	BT3SLH5724FFL-VC 113
BT3	Series 2 Veneer Front
S	Single Door
LH	Left Hand Access
57	57" High
24	24" Wide
F	File Drawer
F	File Drawer
L	Locking
VC	Front Finish Medium
	Cherry
113	Case Finish Dark Grey

# **Specification Information**

For non-locking towers, deduct \$60 from the list price for single and double door units or \$75 for units with wardrobe. Subtitute the "L" suffix with a "N" within the pattern number to designate a non-locking unit, example (RT3SLH6424BBFN) "M" drawers consisting of a box drawer body with a file drawer head are available by substituting any two "B" or any one "F" character within the pattern number, example (RT3SLH6424MFN). Multiple "M" drawers may be specified providing they equal the total modules available.

A 6" drawer, behind a cupboard door is available by adding the numeral 1 to the end of the pattern number, example (RT3SLH6424BBFL1)

Note: 6" drawer behind doors are not available within the wardrobe portion of towers. Drawers behind doors can be specified with fronts painted in one of 6 accent colors. If an accent color is not selected the fronts will be painted black. Accent colors include, (MEY) Memo Yellow, (MRG) Marine Grey, (SFG) Seafoam Green, (REG) Robbins Egg Blue, (SSP) Sunset Pink and (KRD) Knoll Red.

Note: Drawer behind doors list pricing is as follows: 1=\$250

### **Application Notes**

Note: Within CAP. choose from five front accent colors for 6" drawer behind doors only. Drawer fronts are black unless specified otherwise.

Hanging rails and other accessories are not included and must be ordered separately. Hanging rails are included with 24" and 30" wide lateral drawers only. (See Tower Accessories for pricing and order entry information)

Half depth adjustable shelves and coat hooks may be ordered separately allowing the cupboard area of the 15", 24" and 30" wide towers to support binders as well as shorter coats. (See Tower Accessories for pricing and order entry *information*)

#### Note: Veneer front towers are comprised of a steel case with wood veneer fronts and top.

Single door towers: Include (2) locks. Double door towers: Include (2) locks. Wardrobe towers: Include (3) locks. 15" wide Side Access Bookcase and Display towers: Include (1) lock. 24" wide Side Access Bookcase and Display towers: Include (2) locks

Dimensions under, w, d and h are actual to the nearest 1/16"

**Critical Dimensions** 

42", 50", 57" and 64" Tower Internal Dimensions

- Box and M drawer height: 45/16"
- Box and M drawer width: 121/16' .
- Box and M drawer depth: 18<sup>3</sup>/8"
- File drawer height: 9<sup>1</sup>/4"
  File drawer width: 12<sup>1</sup>/16"
- File drawer depth: 18<sup>3</sup>/8"
- Wide drawer height: 9%16"
- Wide drawer width: 203/4"
- Wide drawer depth: 22<sup>7</sup>/8"

Note: All towers are configured from the top down with standard combinations of box and file drawers.

- AA - Aluminum
- AB - Black
- AN - Nickel

description	type	W	d	h	lock	pattern no.	V1	V2
57" High tower with one box and two file drawers	left hand	23 7/8"	$23^{1/2''}$	56³/16″	Υ	BT3WSLH5724BFFLV	\$3,757.	\$4,134.
and door and wardrobe (left hand shown)	right hand	23 7/8"	$23^{1/2''}$	56³/16″	Y	BT3WSRH5724BFFLV	LV 3,757. LV 3,755. LV 3,755.	4,134.
57" High tower with three file drawers and door	left hand	23 7/8"	231/2"	56³/16″	Y	BT3WSLH5724FFFLV	3,755.	4,131.
and wardrobe (left hand shown)	right hand	23 7/8"	$23^{1/2''}$	56³/16″	Y	BT3WSRH5724FFFLV	3,755.	4,131.
$\overline{57''}$ High tower with two box and one file drawer	left hand	23 7/8"	231/2"	56³/16″	Y	BT3WSLH5724BBFLV	3,766.	4,139.
and door and wardrobe (left hand shown)	right hand	23 7/8"	$23^{1/2''}$	56³/16″	Y	BT3WSRH5724BBFLV	3,766.	4,139.
57" High tower with two box and two file drawers	left hand	23 7/8"	231/2"	56³/16″	Y	BT3WSLH5724BBFFLV	4,091.	4,501.
and door and wardrobe (left hand shown)	right hand	23 7/8"	$23^{1/2''}$	56³/16″	Y	BT3WSRH5724BBFFLV	4,091.	4,501.

# **Order Code**

Example:	BT3SLH5724FFL-VC 113
BT3	Series 2 Veneer Front
S	Single Door
LH	Left Hand Access
57	57″ High
24	24" Wide
F	File Drawer
F	File Drawer
L	Locking
VC	Front Finish Medium
	Cherry
113	Case Finish Dark Grey

# **Specification Information**

For non-locking towers, deduct \$60 from the list price for single and double door units or \$75 for units with wardrobe. Subtitute the "L" suffix with a "N" within the pattern number to designate a non-locking unit, example (RT3SLH6424BBFN) "M" drawers consisting of a box drawer body with a file drawer head are available by substituting any two "B" or any one "F" character within the pattern number, example (RT3SLH6424MFN). Multiple "M" drawers may be specified providing they equal the total modules available.

A 6" drawer, behind a cupboard door is available by adding the numeral 1 to the end of the pattern number, example (RT3SLH6424BBFL1)

Note: 6" drawer behind doors are not available within the wardrobe portion of towers. Drawers behind doors can be specified with fronts painted in one of 6 accent colors. If an accent color is not selected the fronts will be painted black. Accent colors include, (MEY) Memo Yellow, (MRG) Marine Grey, (SFG) Seafoam Green, (REG) Robbins Egg Blue, (SSP) Sunset Pink and (KRD) Knoll Red.

Note: Drawer behind doors list pricing is as follows: 1=\$250

# **Application Notes**

Note: Within CAP, choose from five front accent colors for 6" drawer behind doors only. Drawer fronts are black unless specified otherwise.

Hanging rails and other accessories are not included and must be ordered separately. Hanging rails are included with 24" and 30" wide lateral drawers only. (See Tower Accessories for pricing and order entry information)

Half depth adjustable shelves and coat hooks may be ordered separately allowing the cupboard area of the 15", 24" and 30" wide towers to support binders as well as shorter coats. (See Tower Accessories for pricing and order entry *information*)

#### Note: Veneer front towers are comprised of a steel case with wood veneer fronts and top.

Single door towers: Include (2) locks. Double door towers: Include (2) locks. Wardrobe towers: Include (3) locks. 15" wide Side Access Bookcase and Display towers: Include (1) lock. 24" wide Side Access Bookcase and Display towers: Include (2) locks

# **Critical Dimensions**

Dimensions under, w, d and h are actual to the nearest 1/16"

42", 50", 57" and 64" Tower Internal Dimensions

- Box and M drawer height: 45/16"
- Box and M drawer width: 121/16'
- Box and M drawer depth: 183/8"
- File drawer height: 9<sup>1</sup>/4" File drawer width: 12<sup>1</sup>/16" •
- •
- File drawer depth: 18<sup>3</sup>/8"
- Wide drawer height: 9%16" •
- Wide drawer width: 203/4"
- Wide drawer depth: 22 7/8"

Note: All towers are configured from the top down with standard combinations of box and file drawers.

- AA- Aluminum
- AB - Black
- AN - Nickel

description	type	W	d	h	lock	pattern no.	V1	V2
57" High tower with two file drawers and door	left hand	23 7/8"	23 <sup>1</sup> /2"	56³/16″	Y	BT3WSLH5724FFLV	\$3,198.	\$3,513.
and wardrobe (left hand shown)	right hand	23 7/8"	$23^{1/2''}$	56³/16″	Y	BT3WSRH5724FFLV	3,198.	3,513.
57" High, tower with one single (full length door)	left hand	$23^{7}/8''$	$23^{1/2''}$	56 <sup>3</sup> /16"	Υ	BT3FSLH5724LV	2,488.	2,744.
(left hand shown)	right hand	$23^{7}/8''$	$23^{1/2''}$	56³/16″	Y	BT3FSRH5724LV	2,488.	2,744.
57" High, tower with wardrobe/cabinet (full length door) (Left hand shown)	left hand	23 7/8"	$23^{1}/2''$	56³/16″	Y	BT3FWSLH5724LV	3,163.	3,488.
	right hand	23 7/8"	$23^{1/2''}$	56 <sup>3</sup> /16"	Y	BT3FWSRH5724LV	3,163.	3,488.

#### **Order Code**

Example:	BT3SLH5724FFL-VC 113
BT3	Series 2 Veneer Front
S	Single Door
LH	Left Hand Access
57	57" High
24	24" Wide
F	File Drawer
F	File Drawer
L	Locking
VC	Front Finish Medium
	Cherry
113	Case Finish Dark Grey

# **Specification Information**

For non-locking towers, deduct \$60 from the list price for single and double door units or \$75 for units with wardrobe. Subtitute the "L" suffix with a "N" within the pattern number to designate a non-locking unit, example (RT3SLH6424BBFN) "M" drawers consisting of a box drawer body with a file drawer head are available by substituting any two "B" or any one "F" character within the pattern number, example (RT3SLH6424MFN). Multiple "M" drawers may be specified providing they equal the total modules available.

A 6" drawer, behind a cupboard door is available by adding the numeral 1 to the end of the pattern number, example (RT3SLH6424BBFL1)

Note: 6" drawer behind doors are not available within the wardrobe portion of towers. Drawers behind doors can be specified with fronts painted in one of 6 accent colors. If an accent color is not selected the fronts will be painted black. Accent colors include, (MEY) Memo Yellow, (MRG) Marine Grey, (SFG) Seafoam Green, (REG) Robbins Egg Blue, (SSP) Sunset Pink and (KRD) Knoll Red.

Note: Drawer behind doors list pricing is as follows: 1=\$250

### **Application Notes**

Note: Within CAP. choose from five front accent colors for 6" drawer behind doors only. Drawer fronts are black unless specified otherwise.

Hanging rails and other accessories are not included and must be ordered separately. Hanging rails are included with 24" and 30" wide lateral drawers only. (See Tower Accessories for pricing and order entry information)

Half depth adjustable shelves and coat hooks may be ordered separately allowing the cupboard area of the 15", 24" and 30" wide towers to support binders as well as shorter coats. (See Tower Accessories for pricing and order entry *information*)

#### Note: Veneer front towers are comprised of a steel case with wood veneer fronts and top.

Single door towers: Include (2) locks. Double door towers: Include (2) locks. Wardrobe towers: Include (3) locks. 15" wide Side Access Bookcase and Display towers: Include (1) lock. 24" wide Side Access Bookcase and Display towers: Include (2) locks

#### **Critical Dimensions**

Dimensions under, w, d and h are actual to the nearest 1/16"

42", 50", 57" and 64" Tower Internal Dimensions

- Box and M drawer height: 45/16"
- Box and M drawer width: 121/16'
- Box and M drawer depth: 183/8"
- File drawer height: 9<sup>1</sup>/4" File drawer width: 12<sup>1</sup>/16" •
- •
- File drawer depth: 18<sup>3</sup>/8"
- Wide drawer height: 9%16" •
- Wide drawer width: 203/4"
- Wide drawer depth: 22 7/8"

Note: All towers are configured from the top down with standard combinations of box and file drawers.

- AA- Aluminum
- AB - Black
- AN - Nickel

description	type	W	d	h	lock	pattern no.	V1	V2
57" High, tower with two box and one file drawer	left hand	237/8″	23 <sup>1</sup> /2″	56³/16″	Y	BT3FWSFLH5724BBFLV	\$3,766.	\$4,139.
and door and wardrobe (Left hand shown)	right hand	237/8"	23 <sup>1</sup> /2"	56³/16″	Y	BT3FWSFRH5724BBFLV	2,555.	4,139.
	1.6.1 1	0.07/ //	0.01/ //	<b>F</b> (3) "	N7		2 100	
57" High, tower with two file drawers and door and wardrobe (Left hand shown)	left hand right hand	23 <sup>7</sup> /8" 23 <sup>7</sup> /8"	23 <sup>1</sup> /2" 23 <sup>1</sup> /2"	56 <sup>3</sup> /16" 56 <sup>3</sup> /16"	Y Y	BT3FWSFLH5724FFLV BT3FWSFRH5724FFLV	/	3,513. 3,513.
							V 3,766. 3,198. 3,198. 2,555. 2,555. 3,340.	
64" High, tower with one single door (full length	left hand	237/8″	23 <sup>1</sup> /2"	635/16"	Y	BT3FSLH6424LV	2,555.	2,819.
door) (Left hand shown)	right hand	23 7/8"	231/2"	63 <sup>5</sup> /16"	Y	BT3FSRH6424LV	2,555.	2,819.
64" High Double Door tower with one wide		23 7/8"	23 <sup>1</sup> /2"	635/16″	Y	BT3D6424WLV	3,340.	3,675.
drawer		le door cal	oinets may l	be ordere	ed with a grommet option located	in the back of	the case	

by adding a "G" between the 4th and 5th character of the pattern number, example (BT3DG6424WLV). Add \$100 for this option. Note, by adding a "G" option, the cabinet will also receive AV hinged doors.

# **Order Code**

Example:	BT3SLH5724FFL-VC 113
BT3	Series 2 Veneer Front
S	Single Door
LH	Left Hand Access
57	57″ High
24	24" Wide
F	File Drawer
F	File Drawer
L	Locking
VC	Front Finish Medium
	Cherry
113	Case Finish Dark Grey

# **Specification Information**

For non-locking towers, deduct \$60 from the list price for single and double door units or \$75 for units with wardrobe. Subtitute the "L" suffix with a "N" within the pattern number to designate a non-locking unit, example (RT3SLH6424BBFN) "M" drawers consisting of a box drawer body with a file drawer head are available by substituting any two "B" or any one "F" character within the pattern number, example (RT3SLH6424MFN). Multiple "M" drawers may be specified providing they equal the total modules available.

A 6" drawer, behind a cupboard door is available by adding the numeral 1 to the end of the pattern number, example (RT3SLH6424BBFL1)

Note: 6" drawer behind doors are not available within the wardrobe portion of towers. Drawers behind doors can be specified with fronts painted in one of 6 accent colors. If an accent color is not selected the fronts will be painted black. Accent colors include, (MEY) Memo Yellow, (MRG) Marine Grey, (SFG) Seafoam Green, (REG) Robbins Egg Blue, (SSP) Sunset Pink and (KRD) Knoll Red.

Note: Drawer behind doors list pricing is as follows: 1=\$250

### **Application Notes**

Note: Within CAP, choose from five front accent colors for 6" drawer behind doors only. Drawer fronts are black unless specified otherwise.

Hanging rails and other accessories are not included and must be ordered separately. Hanging rails are included with 24" and 30" wide lateral drawers only. (See Tower Accessories for pricing and order entry information)

Half depth adjustable shelves and coat hooks may be ordered separately allowing the cupboard area of the 15", 24" and 30" wide towers to support binders as well as shorter coats. (See Tower Accessories for pricing and order entry *information*)

#### Note: Veneer front towers are comprised of a steel case with wood veneer fronts and top.

Single door towers: Include (2) locks. Double door towers: Include (2) locks. Wardrobe towers: Include (3) locks. 15" wide Side Access Bookcase and Display towers: Include (1) lock. 24" wide Side Access Bookcase and Display towers: Include (2) locks

# **Critical Dimensions**

Dimensions under, w, d and h are actual to the nearest 1/16"

42", 50", 57" and 64" Tower Internal Dimensions

- Box and M drawer height: 45/16"
- Box and M drawer width: 121/16'
- Box and M drawer depth: 183/8"
- File drawer height: 9<sup>1</sup>/4" File drawer width: 12<sup>1</sup>/16" •
- •
- File drawer depth: 18<sup>3</sup>/8"
- Wide drawer height: 9%16"
- Wide drawer width: 203/4"
- Wide drawer depth: 22%

Note: All towers are configured from the top down with standard combinations of box and file drawers.

- AA- Aluminum
- AB - Black
- AN - Nickel

description	type	w	d	h	lock	pattern no.	V1	V2
64″ High Double Door tower with two wide		23 7/8"	$23^{1/2''}$	635/16"	Y	BT3D6424WWLV	\$3,963.	\$4,360.
drawers	by adding a	" <b>G</b> " betwee	en the 4th a	and 5th cha	racter of t	d with a grommet option located he pattern number, example (B cabinet will also receive AV hi	T3D <b>G</b> 6424W	
64" High Single Door tower with two wide	left hand	23 7/8"	23 <sup>1</sup> /2"	63 <sup>5</sup> /16″	Y	BT3SLH6424WWLV	3,157.	3,474.
drawers (left hand shown)	right hand	237/8"	$23^{1/2''}$	635/16"	Y	BT3SRH6424WWLV	3,157.	3,474.
64" High Single Door tower with wide drawer (left	left hand	23 7/8"	23 1/2"	635/16″	Y	BT3SLH6424WLV	2,663.	2,930.
hand shown)	right hand	237/8"	$23^{1/2''}$	635/16"	Y	BT3SRH6424WLV	2,663.	2,930.
64" High tower with four file drawers and door	left hand	237/8″	23 1/2"	635/16"	Y	BT3WSLH6424FFFFLV	4,232.	4,655.
and wardrobe (left hand shown)	right hand	23 7/8"	23 1/2"	63 <sup>5</sup> /16"	Y	BT3WSRH6424FFFFLV	4,232.	4,655.
64″ High tower with one box and two file drawers	left hand	23 7/8"	$23^{1}/2''$	635/16"	Y	BT3WSLH6424BFFLV	3,868.	4,252.
and door and wardrobe (left hand shown)	right hand	237/8"	$23^{1/2''}$	635/16"	Y	BT3WSRH6424BFFLV	3,868.	4,252.

# **Order Code**

Example:	BT3SLH5724FFL-VC 113
BT3	Series 2 Veneer Front
S	Single Door
LH	Left Hand Access
57	57″ High
24	24" Wide
F	File Drawer
F	File Drawer
L	Locking
VC	Front Finish Medium
	Cherry
113	Case Finish Dark Grey

# **Specification Information**

For non-locking towers, deduct \$60 from the list price for single and double door units or \$75 for units with wardrobe. Subtitute the "L" suffix with a "N" within the pattern number to designate a non-locking unit, example (RT3SLH6424BBFN) "M" drawers consisting of a box drawer body with a file drawer head are available by substituting any two "B" or any one "F" character within the pattern number, example (RT3SLH6424MFN). Multiple "M" drawers may be specified providing they equal the total modules available.

A 6" drawer, behind a cupboard door is available by adding the numeral 1 to the end of the pattern number, example (RT3SLH6424BBFL1)

Note: 6" drawer behind doors are not available within the wardrobe portion of towers. Drawers behind doors can be specified with fronts painted in one of 6 accent colors. If an accent color is not selected the fronts will be painted black. Accent colors include, (MEY) Memo Yellow, (MRG) Marine Grey, (SFG) Seafoam Green, (REG) Robbins Egg Blue, (SSP) Sunset Pink and (KRD) Knoll Red.

Note: Drawer behind doors list pricing is as follows: 1=\$250

### **Application Notes**

Note: Within CAP, choose from five front accent colors for 6" drawer behind doors only. Drawer fronts are black unless specified otherwise.

Hanging rails and other accessories are not included and must be ordered separately. Hanging rails are included with 24" and 30" wide lateral drawers only. (See Tower Accessories for pricing and order entry information)

Half depth adjustable shelves and coat hooks may be ordered separately allowing the cupboard area of the 15", 24" and 30" wide towers to support binders as well as shorter coats. (See Tower Accessories for pricing and order entry *information*)

#### Note: Veneer front towers are comprised of a steel case with wood veneer fronts and top.

Single door towers: Include (2) locks. Double door towers: Include (2) locks. Wardrobe towers: Include (3) locks. 15" wide Side Access Bookcase and Display towers: Include (1) lock. 24" wide Side Access Bookcase and Display towers: Include (2) locks

**Critical Dimensions** 

Dimensions under, w, d and h are actual to the nearest 1/16"

42", 50", 57" and 64" Tower Internal Dimensions

- Box and M drawer height: 45/16"
- Box and M drawer width: 121/16'
- Box and M drawer depth: 183/8"
- File drawer height: 9<sup>1</sup>/4" File drawer width: 12<sup>1</sup>/16" •
- •
- File drawer depth: 18<sup>3</sup>/8"
- Wide drawer height: 9%16" •
- Wide drawer width: 203/4"
- Wide drawer depth: 22 7/8"

Note: All towers are configured from the top down with standard combinations of box and file drawers.

- AA- Aluminum
- AB - Black
- AN - Nickel

description	type	W	d	h	lock	pattern no.	V1	V2
64″ High tower with three file drawers and door	left hand	237/8″	23 <sup>1</sup> /2"	63 5/16"	Y	BT3WSLH6424FFFLV	\$3,844.	\$4,228.
and wardrobe (left hand shown)	right hand	237/8"	$23^{1/2''}$	63 <sup>5</sup> /16"	Y	BT3WSRH6424FFFLV	3,844.	4,228.
64" High tower with two box and one file drawer	left hand	237/8″	231/2"	63 <sup>5</sup> /16″	Y	BT3WSLH6424BBFLV	3,776.	4,150.
and door and wardrobe (left hand shown)	right hand	237/8"	$23^{1/2''}$	63 5/16"	Y	BT3WSRH6424BBFLV	3,776.	4,150.
	left hand	997/-//	23 1/2"	69.54	Y		4 1 7 5	4.502
64" High tower with two box and two file drawers and door and wardrobe (left hand shown)	right hand	23 <sup>7</sup> /8" 23 <sup>7</sup> /8"	23 <sup>1</sup> /2"	63 <sup>5</sup> /16" 63 <sup>5</sup> /16"	Y	BT3WSLH6424BBFFLV BT3WSRH6424BBFFLV	4,175. 4,175.	4,593. 4,593.
64" High tower with two file drawers and door	left hand	237/8″	23 1/2"	63 <sup>5</sup> /16″	Y	BT3WSLH6424FFLV	3,238.	3,560.
and wardrobe (left hand shown)	right hand	237/8"	23 <sup>1</sup> /2"	63 <sup>5</sup> /16"	Y	BT3WSRH6424FFLV	3,238.	3,560.

# **Order Code**

Example:	BT3SLH5724FFL-VC 113
BT3	Series 2 Veneer Front
S	Single Door
LH	Left Hand Access
57	57″ High
24	24" Wide
F	File Drawer
F	File Drawer
L	Locking
VC	Front Finish Medium
	Cherry
113	Case Finish Dark Grey

# **Specification Information**

For non-locking towers, deduct \$60 from the list price for single and double door units or \$75 for units with wardrobe. Subtitute the "L" suffix with a "N" within the pattern number to designate a non-locking unit, example (RT3SLH6424BBFN) "M" drawers consisting of a box drawer body with a file drawer head are available by substituting any two "B" or any one "F" character within the pattern number, example (RT3SLH6424MFN). Multiple "M" drawers may be specified providing they equal the total modules available.

A 6" drawer, behind a cupboard door is available by adding the numeral 1 to the end of the pattern number, example (RT3SLH6424BBFL1)

Note: 6" drawer behind doors are not available within the wardrobe portion of towers. Drawers behind doors can be specified with fronts painted in one of 6 accent colors. If an accent color is not selected the fronts will be painted black. Accent colors include, (MEY) Memo Yellow, (MRG) Marine Grey, (SFG) Seafoam Green, (REG) Robbins Egg Blue, (SSP) Sunset Pink and (KRD) Knoll Red.

Note: Drawer behind doors list pricing is as follows: 1=\$250

# **Application Notes**

Note: Within CAP, choose from five front accent colors for 6" drawer behind doors only. Drawer fronts are black unless specified otherwise.

Hanging rails and other accessories are not included and must be ordered separately. Hanging rails are included with 24" and 30" wide lateral drawers only. (See Tower Accessories for pricing and order entry information)

Half depth adjustable shelves and coat hooks may be ordered separately allowing the cupboard area of the 15", 24" and 30" wide towers to support binders as well as shorter coats. (See Tower Accessories for pricing and order entry *information*)

#### Note: Veneer front towers are comprised of a steel case with wood veneer fronts and top.

Single door towers: Include (2) locks. Double door towers: Include (2) locks. Wardrobe towers: Include (3) locks. 15" wide Side Access Bookcase and Display towers: Include (1) lock. 24" wide Side Access Bookcase and Display towers: Include (2) locks

# **Critical Dimensions**

Dimensions under, w, d and h are actual to the nearest 1/16"

42", 50", 57" and 64" Tower Internal Dimensions

- Box and M drawer height: 45/16"
- Box and M drawer width: 121/16'
- Box and M drawer depth: 183/8"
- File drawer height: 9<sup>1</sup>/4" File drawer width: 12<sup>1</sup>/16" •
- •
- File drawer depth: 18<sup>3</sup>/8"
- Wide drawer height: 9%16" •
- Wide drawer width: 203/4"
- Wide drawer depth: 22 7/8"

Note: All towers are configured from the top down with standard combinations of box and file drawers.

- AA- Aluminum
- AB - Black
- AN - Nickel

description	type	W	d	h	lock	pattern no.	V1	V2
64″ High, tower with wardrobe/cabinet (full	left hand	237/8″	$23^{1}/2''$	63 5/16"	Y	BT3FWSLH6424LV	\$3,226.	\$3,557.
length door)(Left hand shown)	right hand	237/8"	$23^{1/2''}$	635/16"	Y	BT3FWSRH6424LV	3,226.	3,557.
64" High, tower with two box and one file drawer	left hand	237/8"	$23^{1/2''}$	635/16"	Y	BT3FWSFLH6424FFLV	3,238.	3,560.
and door and wardrobe (Left hand shown)	right hand	23 7/8"	$23^{1}/2''$	635/16"	Y	BT3FWSFRH6424FFLV	3,238.	3,560.

#### **Order Code**

Example:	BT3SLH5724FFL-VC 113
BT3	Series 2 Veneer Front
S	Single Door
LH	Left Hand Access
57	57″ High
24	24" Wide
F	File Drawer
F	File Drawer
L	Locking
VC	Front Finish Medium
	Cherry
113	Case Finish Dark Grey

# **Specification Information**

For non-locking towers, deduct \$60 from the list price for single and double door units or \$75 for units with wardrobe. Subtitute the "L" suffix with a "N" within the pattern number to designate a non-locking unit, example (RT3SLH6424BBFN) "M" drawers consisting of a box drawer body with a file drawer head are available by substituting any two "B" or any one "F" character within the pattern number, example (RT3SLH6424MFN). Multiple "M" drawers may be specified providing they equal the total modules available.

A 6" drawer, behind a cupboard door is available by adding the numeral 1 to the end of the pattern number, example (RT3SLH6424BBFL1)

Note: 6" drawer behind doors are not available within the wardrobe portion of towers. Drawers behind doors can be specified with fronts painted in one of 6 accent colors. If an accent color is not selected the fronts will be painted black. Accent colors include, (MEY) Memo Yellow, (MRG) Marine Grey, (SFG) Seafoam Green, (REG) Robbins Egg Blue, (SSP) Sunset Pink and (KRD) Knoll Red.

Note: Drawer behind doors list pricing is as follows: 1=\$250

### **Application Notes**

Note: Within CAP, choose from five front accent colors for 6" drawer behind doors only. Drawer fronts are black unless specified otherwise.

Hanging rails and other accessories are not included and must be ordered separately. Hanging rails are included with 24" and 30" wide lateral drawers only. (See Tower Accessories for pricing and order entry information)

Half depth adjustable shelves and coat hooks may be ordered separately allowing the cupboard area of the 15", 24" and 30" wide towers to support binders as well as shorter coats. (See Tower Accessories for pricing and order entry *information*)

#### Note: Veneer front towers are comprised of a steel case with wood veneer fronts and top.

Single door towers: Include (2) locks. Double door towers: Include (2) locks. Wardrobe towers: Include (3) locks. 15" wide Side Access Bookcase and Display towers: Include (1) lock. 24" wide Side Access Bookcase and Display towers: Include (2) locks

### **Critical Dimensions**

Dimensions under, w, d and h are actual to the nearest 1/16"

42", 50", 57" and 64" Tower Internal Dimensions

- Box and M drawer height: 45/16"
- Box and M drawer width: 121/16'
- Box and M drawer depth: 183/8"
- File drawer height: 9<sup>1</sup>/4" File drawer width: 12<sup>1</sup>/16" •
- •
- File drawer depth: 18<sup>3</sup>/8"
- Wide drawer height: 9%16" •
- Wide drawer width: 203/4"
- Wide drawer depth: 22 7/8"

Note: All towers are configured from the top down with standard combinations of box and file drawers.

- AA- Aluminum
- AB - Black
- AN - Nickel

Series 2 Veneer Front Storage

# Storage Towers Veneer Front - Template Pull 30" Wide Storage Towers

description	type	W	d	h	lock	pattern no.	V1	V2	
50″ High Double Door tower with one wide		297/8"	$23^{1/2''}$	48 <sup>5</sup> /16″	Y	BT3D5030WLV	\$3,690.	\$4,060.	
drawer	24" and 30" wide double door cabinets may be ordered with a grommet option located in the back of the case by adding a " <b>G</b> " between the 4th and 5th character of the pattern number, example (BT3D <b>G</b> 6424WLV). Add \$100 for this option. <b>Note</b> , by adding a " <b>G</b> " option, the cabinet will also receive AV hinged doors.								
50″ High Double Door tower with two wide		297/8"	23 <sup>1</sup> /2″	485/16″	Y	BT3D5030WWLV	4,415.	4,856.	
	\$100 for this	s option. <b>Nc</b>	ote, by add	ing a " <b>G</b> " op	otion, the o	e pattern number, example (B' cabinet will also receive AV hin	nged doors.		
50" High tower with two box and one file drawer		297/8"	23 1/2"	485/16"	Y	BT3WSLH5030BBFLV	3,667.	4,034.	
and door and wardrobe (left hand shown)	right hand	297/8"	23 1/2"	485/16"	Y	BT3WSRH5030BBFLV	3,667.	4,034.	
50″ High tower with three file drawers and door	left hand	297/8"	23 <sup>1</sup> /2″	485/16″	Y	BT3WSLH5030FFFLV	3,734.	4 107	
and wardrobe (left hand shown)	right hand	007/ //	aa1/ //	405/ //	<b>X</b> 7			4,107.	
	Tigin nanu	297/8"	23 1/2"	485/16"	Y	BT3WSRH5030FFFLV	3,734.		
50″ High tower with two file drawers and door and wardrobe (left hand shown)	left hand	2978	23 1/2"	48 1/16"	Y Y Y	BT3WSRH5030FFFLV BT3WSLH5030FFLV	3,734. 3,394.	4,107. 4,107. 3,732.	

# Order Code

Order Co	de			Critical Dimensions
Example:	BT3WSLH5730BBFL- VC 113	<b>"M"</b> drawers consisting of a box drawer body with a file drawer head	Note: Drawers behind doors list prices are as follows: 1=\$250	Dimensions under, <b>w</b> , <b>d</b> and <b>h</b> are actual to the nearest <sup>1</sup> /16"
BT3	Series 2 Veneer Front	are available by substituting any two "B" or any one "F" character within	Application Notes	42", 50", 57" and 64" Tower Internal
ws	Wardrobe and Single	the pattern number, example	Application Notes	Dimensions
	Door	(RT3WSLH5030MFN). Multiple	Hanging rails and other accessories	• Box and M drawer height: 4 <sup>5</sup> /16"
LH	Left Hand Access	" <b>M</b> " drawers may be specified	are not included and must be	• Box and M drawer width: 12 <sup>1</sup> /16"
57	57″ High	providing they equal the total modules available.	ordered separately. Hanging rails are included with 24" and 30" wide	<ul> <li>Box and M drawer depth: 18<sup>3</sup>/8"</li> <li>File drawer height: 9<sup>1</sup>/4"</li> </ul>
30	30" Wide	A 6" drawer, behind a cupboard	lateral drawers only. <i>(See Tower</i>	<ul> <li>File drawer width: 12<sup>1</sup>/16"</li> </ul>
В	Box Drawer		Accessories for pricing and order	• File drawer depth: 18 <sup>3</sup> /8"
В	Box Drawer	door is available by adding the numeral 1 to the end of the pattern	entry information)	• Wide drawer height: 9%16"
F	File Drawer	number, example	Half depth adjustable shelves and	<ul> <li>Wide drawer width: 20<sup>3</sup>/4"</li> <li>Wide drawer depth: 22<sup>7</sup>/8"</li> </ul>
L	Locking	(RT3WSLH6430BBFL1)	coat hooks may be ordered	1
VC	Front Finish Medium	Single door towers: Include (2)	separately allowing the cupboard area of the 15", 24" and 30" wide	<b>Note:</b> All towers are configured from the top down with standard
	Grey	locks. Double door towers: Include	towers to support binders as well as	combinations of box and file
113	Case Finish Dark Grey	(2) locks. Wardrobe towers: Include (3) locks. 15" wide Side Access	shorter coats. (See Tower Accessories	drawers.
Specification Information		Bookcase and Display towers: Include (1) lock. 24" wide Side Access Bookcase and Display	for pricing and order entry information)	Pull finish is aluminum: AA - Aluminum

Note: Veneer front towers are

comprised of a steel case with

wood veneer fronts and top.

- Black

- Nickel

AB

AN

For non-locking towers, deduct \$60 from the list price for single and double door units or \$75 list for units with wardrobe. Subtitute the "L" suffix with a "N" within the pattern number to designate a non-locking unit, example (RT3WSLH5030BBFN)

Access Bookcase and Display towers: Include (2) locks

Note: 6" drawer behind doors are not available within the wardrobe portion of towers. Drawers behind doors can be specified with fronts painted in one of 6 accent colors. If painted in one of 6 accent colors. If an accent color is not selected the fronts will be painted black. Accent colors include, (MEY) Memo Yellow, (MRG) Marine Grey, (SFG) Seafoam Green, (REG) Robbins Egg Blue, (SSP) Sunset Pink and (KRD) Knoll Pad Red.

71

description	type	w	d	h	lock	pattern no.	V1	V2
50" High tower with one box and two file drawers	left hand	297/8″	$23^{1/2''}$	485/16"	Y	BT3WSLH5030BFFLV	\$3,704.	\$4,073.
and door and wardrobe (left hand shown)	right hand	297/8″	$23^{1/2''}$	485/16″	Y	BT3WSRH5030BFFLV	3,704.	4,073.
50″ High tower with two box and two file drawers	left hand	297/8″	231/2"	485/16″	Y	BT3WSLH5030BBFFLV	4,064.	4,471.
and door and wardrobe (left hand shown)	right hand	297/8"	$23^{1}/2''$	485/16"	Y	BT3WSRH5030BBFFLV	4,064.	4,471.
57″ High Double Door tower with one wide		297/8″	231/2"	56 <sup>3</sup> /16"	Y	BT3D5730WLV	3,786.	4,166.
drawer	by adding a	" <b>G</b> " betwee	n the 4th a	ind 5th cha	racter of t	d with a grommet option located the pattern number, example (B' e cabinet will also receive AV hi	T3D <b>G</b> 6424W1	
57″ High Double Door tower with two wide		297/8″	231/2"	56³/16″	Y	BT3D5730WWLV	4,607.	5,068.
drawers		" <b>G</b> " betwee	n the 4th a	nd 5th cha	racter of t	d with a grommet option located the pattern number, example (B'	T3D <b>G</b> 6424WI	

\$100 for this option. Note, by adding a "G" option, the cabinet will also receive AV hinged doors.

# Order Code

Order Co	de			Critical Dimensions	
Example:	BT3WSLH5730BBFL- VC 113	" <b>M</b> " drawers consisting of a box drawer body with a file drawer head	Note: Drawers behind doors list prices are as follows: 1=\$250	Dimensions under, <b>w</b> , <b>d</b> and <b>h</b> are actual to the nearest <sup>1</sup> /16"	
BT3 WS	Series 2 Veneer Front Wardrobe and Single Door	are available by substituting any two "B" or any one "F" character within the pattern number, example	Application Notes	42", 50", 57" and 64" Tower Internal Dimensions	
LH 57	Left Hand Access 57" High	providing they equal the total modules available. A 6" drawer, behind a cupboard door is available by adding the numeral 1 to the end of the pattern number, example (RT3WSLH6430BBFL1) Single door towers: Include (2) locks. Double door towers: Include	Hanging rails and other accessories are not included and must be ordered separately. Hanging rails	<ul> <li>Box and M drawer height: 4<sup>3</sup>/16"</li> <li>Box and M drawer width: 12<sup>1</sup>/16"</li> <li>Box and M drawer depth: 18<sup>3</sup>/8"</li> </ul>	
30 B	30" Wide Box Drawer		are included with 24" and 30" wide lateral drawers only. (See Tower Accessories for pricing and order	<ul> <li>File drawer height: 9<sup>1</sup>/<sub>4</sub>"</li> <li>File drawer width: 12<sup>1</sup>/<sub>16</sub>"</li> <li>File drawer depth: 18<sup>3</sup>/<sub>8</sub>"</li> </ul>	
B F	Box Drawer File Drawer		entry information) Half depth adjustable shelves and coat hooks may be ordered	<ul> <li>Wide drawer height: 9%16"</li> <li>Wide drawer width: 20%3/4"</li> <li>Wide drawer depth: 22%3"</li> </ul>	
L VC	Locking Front Finish Medium Grey		separately allowing the cupboard area of the 15", 24" and 30" wide towers to support binders as well as	<b>Note:</b> All towers are configured from the top down with standard combinations of box and file	
113	Case Finish Dark Grey	(2) locks. Wardrobe towers: Include (3) locks. 15" wide Side Access Bookcase and Display towers:	shorter coats. (See Tower Accessories for pricing and order entry information)	drawers. Pull finish is aluminum:	
Specification Information For non-locking towers, deduct \$60		Include (1) lock. 24" wide Side Access Bookcase and Display towers: Include (2) locks	Note: Veneer front towers are comprised of a steel case with	AA - Aluminum AB - Black AN - Nickel	

For non-locking towers, deduct \$60 from the list price for single and double door units or \$75 list for units with wardrobe. Subtitute the "L" suffix with a "N" within the pattern number to designate a non-locking unit, example (RT3WSLH5030BBFN)

Note: 6" drawer behind doors are not available within the wardrobe portion of towers. Drawers behind doors can be specified with fronts painted in one of 6 accent colors. If painted in one of 6 accent colors. If an accent color is not selected the fronts will be painted black. Accent colors include, (MEY) Memo Yellow, (MRG) Marine Grey, (SFG) Seafoam Green, (REG) Robbins Egg Blue, (SSP) Sunset Pink and (KRD) Knoll Pad Red.

wood veneer fronts and top.

### Storage Towers Veneer Front - Template Pull 30" Wide Storage Towers

description	type	w	d	h	lock	pattern no.	V1	V2
57" High tower with two box and two file drawers	left hand	297/8"	$23^{1}/2''$	56³/16″	Y	BT3WSLH5730BBFFLV	\$4,170.	\$4,587.
and door and wardrobe (left hand shown)	right hand	297/8"	$23^{1/2''}$	56³/16″	Y	BT3WSRH5730BBFFLV	4,170.	4,587.
$\overline{57''}$ High tower with two box and one file drawer	left hand	297/8″	23 1/2"	56 <sup>3</sup> /16"	Y	BT3WSLH5730BBFLV	3,840.	4,223.
and door and wardrobe (left hand shown)	right hand	297/8"	$23^{1/2''}$	56³/16″	Y	BT3WSRH5730BBFLV	3,840.	4,223.
57" High tower with one box and two file drawers	left hand	297/8″	231/2"	56 <sup>3</sup> /16"	Y	BT3WSLH5730BFFLV	3.853.	4,239.
and door and wardrobe (left hand shown)	right hand	297/8"	23 1/2"	56 <sup>3</sup> /16"	Y	BT3WSRH5730BFFLV	3,853.	4,239.
57" High tower with three file drawers and door	left hand	297/8″	231/2"	56 <sup>3</sup> /16"	Y	BT3WSLH5730FFFLV	3.840.	4,224.
and wardrobe (left hand shown)	right hand	297/8"	23 <sup>1</sup> /2"	563/16"	Y	BT3WSRH5730FFFLV	3,840.	4,224.

### **Order Code**

Example:	BT3WSLH5730BBFL- VC 113
BT3	Series 2 Veneer Front
WS	Wardrobe and Single
	Door
LH	Left Hand Access
57	57″ High
30	30" Wide
В	Box Drawer
В	Box Drawer
F	File Drawer
L	Locking
VC	Front Finish Medium
	Grey
113	Case Finish Dark Grey

### **Specification Information**

For non-locking towers, deduct \$60 from the list price for single and double door units or \$75 list for units with wardrobe. Subtitute the "L" suffix with a "N" within the pattern number to designate a non-locking unit, example (RT3WSLH5030BBFN)

"M" drawers consisting of a box drawer body with a file drawer head are available by substituting any two "B" or any one "F" character within the pattern number, example (RT3WSLH5030MFN). Multiple **"M**" drawers may be specified providing they equal the total modules available.

A 6" drawer, behind a cupboard door is available by adding the numeral 1 to the end of the pattern number, example (RT3WSLH6430BBFL1)

Single door towers: Include (2) locks. Double door towers: Include (2) locks. Wardrobe towers: Include (3) locks. 15" wide Side Access Bookcase and Display towers: Include (1) lock. 24" wide Side Access Bookcase and Display towers: Include (2) locks

Note: 6" drawer behind doors are not available within the wardrobe portion of towers. Drawers behind doors can be specified with fronts painted in one of 6 accent colors. If an accent color is not selected the fronts will be painted black. Accent colors include, **(MEY)** Memo Yellow, (MRG) Marine Grey, (SFG) Seafoam Green, (REG) Robbins Egg Blue, (SSP) Sunset Pink and (KRD) Knoll Red.

### Note: Drawers behind doors list prices are as follows: 1=\$250

### **Application Notes**

Hanging rails and other accessories are not included and must be ordered separately. Hanging rails are included with 24" and 30" wide lateral drawers only. (See Tower Accessories for pricing and order entry information)

Half depth adjustable shelves and coat hooks may be ordered separately allowing the cupboard area of the 15", 24" and 30" wide towers to support binders as well as shorter coats. (See Tower Accessories for pricing and order entry information)

Note: Veneer front towers are comprised of a steel case with wood veneer fronts and top.

Critical	Dimensions	

Dimensions under,  $\boldsymbol{w},\boldsymbol{d}$  and  $\boldsymbol{h}$  are actual to the nearest 1/16

42", 50", 57" and 64" Tower Internal Dimensions

- Box and M drawer height: 45/16"
- Box and M drawer width: 121/16'
- Box and M drawer depth: 18<sup>3</sup>/8"
- File drawer height: 9<sup>1</sup>/4"
- File drawer width: 121/16"
- File drawer depth: 183/8"
- Wide drawer width: 20<sup>3</sup>/4" •
- Wide drawer depth: 22<sup>7</sup>/8"

Note: All towers are configured from the top down with standard combinations of box and file drawers.

Pull finish is aluminum:

- AA - Aluminum
- AB - Black AN- Nickel

### Storage Towers Veneer Front - Template Pull 30" Wide Storage Towers

description	type	W	d	h	lock	pattern no.	V1	V2
57" High tower with two file drawers and door	left hand	297/8"	23 <sup>1</sup> /2″	56 <sup>3</sup> /16"	Y	BT3WSLH5730FFLV	\$3,569.	\$3,927.
and wardrobe (left hand shown)	right hand	297/8"	23 <sup>1</sup> /2"	56³/16″	Y	BT3WSRH5730FFLV	3,569.	3,927.
64" High Double Door tower with one wide		297/8″	23 <sup>1</sup> /2″	63 <sup>5</sup> /16″	Y	BT3D6430WLV	3,868.	4,252.
64" High Double Door tower with two wide						e pattern number, example (B' cabinet will also receive AV hin BT3D6430WWLV		5,104.
drawers	by adding a '	wide doubl " <b>G</b> " between	e door cabi n the 4th ar	nets may be nd 5th chara	e ordered acter of th	with a grommet option located e pattern number, example (B' cabinet will also receive AV hin	in the back of C3D <b>G</b> 6424WL	the case
64" High tower with two box and one file drawer	left hand	297/8″	23 1/2"	63 <sup>5</sup> /16″	Y	BT3WSLH6430BBFLV		
							3,910.	4,301.
and door and wardrobe (left hand shown)	right hand	297/8"	23 <sup>1</sup> /2"	63 5/16"	Y	BT3WSRH6430BBFLV	3,910. 3,910.	4,301. 4,301.
and door and wardrobe (left hand shown) 64" High tower with two file drawers and door	right hand	29 <sup>7</sup> /8"	23 1/2"	63 <sup>5</sup> /16"	Y  Y	BT3WSRH6430BBFLV BT3WSLH6430FFLV	/	,

### **Order Code**

Order Co	de			Critical Dimensions
Example:	BT3WSLH5730BBFL- VC 113	<b>"M"</b> drawers consisting of a box drawer body with a file drawer head	Note: Drawers behind doors list prices are as follows: 1=\$250	Dimensions under, <b>w, d</b> and <b>h</b> are actual to the nearest <sup>1</sup> /16"
BT3	Series 2 Veneer Front	are available by substituting any two "B" or any one "F" character within	Application Notes	42", 50", 57" and 64" Tower Internal
WS	Wardrobe and Single Door	the pattern number, example (RT3WSLH5030 <b>M</b> FN). Multiple	Hanging rails and other accessories	<ul> <li>Dimensions</li> <li>Box and M drawer height: 4<sup>5</sup>/16"</li> </ul>
LH	Left Hand Access	"M" drawers may be specified	are not included and must be	<ul> <li>Box and M drawer width: 12<sup>1</sup>/16"</li> </ul>
57	57" High	providing they equal the total modules available.	ordered separately. Hanging rails are included with 24" and 30" wide	<ul> <li>Box and M drawer depth: 18<sup>3</sup>/<sub>8</sub>"</li> <li>File drawer height: 9<sup>1</sup>/<sub>4</sub>"</li> </ul>
30	30" Wide		lateral drawers only. <i>(See Tower</i> )	<ul> <li>File drawer neight: 974</li> <li>File drawer width: 12<sup>1</sup>/16"</li> </ul>
В	Box Drawer	A 6" drawer, behind a cupboard door is available by adding the	Accessories for pricing and order	• File drawer depth: 18 <sup>3</sup> /8"
В	Box Drawer	numeral 1 to the end of the pattern	entry information)	<ul> <li>Wide drawer height: 9%16"</li> <li>Wide drawer width: 20<sup>3</sup>/4"</li> </ul>
F	File Drawer	number, example	Half depth adjustable shelves and	<ul> <li>Wide drawer depth: 22 7/8"</li> </ul>
L	Locking	(RT3WSLH6430BBFL1)	coat hooks may be ordered	1
VC	Front Finish Medium Grey	Single door towers: Include (2) locks. Double door towers: Include	separately allowing the cupboard area of the 15", 24" and 30" wide towers to support binders as well as	<b>Note:</b> All towers are configured from the top down with standard combinations of box and file
113	Case Finish Dark Grey	<ul><li>(2) locks. Wardrobe towers: Include</li><li>(3) locks. 15" wide Side Access</li></ul>	shorter coats. (See Tower Accessories	drawers.
Specifica	tion Information	Bookcase and Display towers: Include (1) lock. 24" wide Side Access Bookcase and Display	for pricing and order entry information)	Pull finish is aluminum: AA - Aluminum

For non-locking towers, deduct \$60 from the list price for single and double door units or \$75 list for units with wardrobe. Subtitute the "L" suffix with a "N" within the pattern number to designate a non-locking unit, example (RT3WSLH5030BBFN)

Access Bookcase and Display towers: Include (2) locks

Note: 6" drawer behind doors are not available within the wardrobe portion of towers. Drawers behind doors can be specified with fronts painted in one of 6 accent colors. If an accent color is not selected the fronts will be painted black. Accent colors include, **(MEY)** Memo Yellow, (MRG) Marine Grey, (SFG) Seafoam Green, (REG) Robbins Egg Blue, (SSP) Sunset Pink and (KRD) Knoll Red.

Note: Veneer front towers are

comprised of a steel case with

wood veneer fronts and top.

AB

AN

- Black

- Nickel

### Storage Towers Veneer Front - Template Pull 30" Wide Storage Towers

description	type	w	d	h	lock	pattern no.	V1	V2
64" High tower with four file drawers and door	left hand	297/8"	$23^{1/2''}$	635/16"	Y	BT3WSLH6430FFFFLV	\$4,331.	\$4,764.
and wardrobe (left hand shown)	right hand	297/8"	$23^{1/2''}$	635/16"	Y	BT3WSRH6430FFFFLV	4,331.	4,764.
64" High tower with three file drawers and door	left hand	297/8″	231/2"	63 <sup>5</sup> /16″	Y	BT3WSLH6430FFFLV	3,945.	4,341.
and wardrobe (left hand shown)	right hand	297/8"	$23^{1}/2''$	635/16"	Y	BT3WSRH6430FFFLV	3,945.	4,341.
64" High tower with two box and two file drawers	left hand	297/8″	231/2"	635/16″	v	BT3WSLH6430BBFFLV	4,277.	4,705.
and door and wardrobe (left hand shown)	left hand	29 7/8"	23 1/2"	63 <sup>5</sup> /16″	Y	BT3WSEH6430BBFFLV	4,277.	4,705.
64" High tower with one box and two file drawers	left hand	297/8″	231/2"	635/16″	Y	BT3WSLH6430BFFLV	3,963.	4,360.
and door and wardrobe (left hand shown)	right hand	29 <sup>7</sup> /8″	23 <sup>1</sup> /2"	63 <sup>5</sup> /16"	Y	BT3WSRH6430BFFLV	3,963.	4,360.

### **Order Code**

Example:	BT3WSLH5730BBFL- VC 113
BT3	Series 2 Veneer Front
WS	Wardrobe and Single
	Door
LH	Left Hand Access
57	57″ High
30	30" Wide
В	Box Drawer
В	Box Drawer
F	File Drawer
L	Locking
VC	Front Finish Medium
	Grey
113	Case Finish Dark Grey

### **Specification Information**

For non-locking towers, deduct \$60 from the list price for single and double door units or \$75 list for units with wardrobe. Subtitute the "L" suffix with a "N" within the pattern number to designate a non-locking unit, example (RT3WSLH5030BBFN)

"M" drawers consisting of a box drawer body with a file drawer head are available by substituting any two "B" or any one "F" character within the pattern number, example (RT3WSLH5030MFN). Multiple **"M**" drawers may be specified providing they equal the total modules available.

A 6" drawer, behind a cupboard door is available by adding the numeral 1 to the end of the pattern number, example (RT3WSLH6430BBFL1)

Single door towers: Include (2) locks. Double door towers: Include (2) locks. Wardrobe towers: Include (3) locks. 15" wide Side Access Bookcase and Display towers: Include (1) lock. 24" wide Side Access Bookcase and Display towers: Include (2) locks

Note: 6" drawer behind doors are not available within the wardrobe portion of towers. Drawers behind doors can be specified with fronts painted in one of 6 accent colors. If an accent color is not selected the fronts will be painted black. Accent colors include, **(MEY)** Memo Yellow, (MRG) Marine Grey, (SFG) Seafoam Green, (REG) Robbins Egg Blue, (SSP) Sunset Pink and (KRD) Knoll Red.

### Note: Drawers behind doors list prices are as follows: 1=\$250

### **Application Notes**

Hanging rails and other accessories are not included and must be ordered separately. Hanging rails are included with 24" and 30" wide lateral drawers only. (See Tower Accessories for pricing and order entry information)

Half depth adjustable shelves and coat hooks may be ordered separately allowing the cupboard area of the 15", 24" and 30" wide towers to support binders as well as shorter coats. (See Tower Accessories for pricing and order entry information)

Note: Veneer front towers are comprised of a steel case with wood veneer fronts and top.

5
5

Dimensions under,  $\boldsymbol{w},\boldsymbol{d}$  and  $\boldsymbol{h}$  are actual to the nearest 1/16

42", 50", 57" and 64" Tower Internal Dimensions

- Box and M drawer height: 4<sup>5</sup>/16"
- Box and M drawer width: 121/16'
- Box and M drawer depth: 18<sup>3</sup>/8"
- File drawer height: 9<sup>1</sup>/4"
- File drawer width: 121/16"
- File drawer depth: 183/8"
- Wide drawer width: 20<sup>3</sup>/4" •
- Wide drawer depth: 22<sup>7</sup>/8"

Note: All towers are configured from the top down with standard combinations of box and file drawers.

Pull finish is aluminum:

- AA - Aluminum
- AB - Black
- AN- Nickel

### Pedestals Veneer Front - Reff S Pull Floorstanding Pedestals

description	W	d	h	lock	pattern no.	V1	V2	P1	P2	P3
Floorstanding Pedestal with two box and one file	147/8″	17¼″	267/8″	Y	RS2PFL18A	\$889.	\$979.			
drawer with lock	147/8″	23 <sup>1</sup> /4"	267/8″	Y	RS2PFL24A	859.	944.			
	147/8″	29 <sup>1</sup> /4"	267/8"	Y	RS2PFL30A	1,001.	1,101.			
Floorstanding Pedestal with two file drawers with	14 %"	171/4″	267/8″	Y	RS2PFL18B	850.	935.			
lock	147/8″	23 <sup>1</sup> /4″	267/8"	Y	RS2PFL24B	821.	904.			
A Company and the second secon	147/8″	29 <sup>1</sup> /4"	267/8"	Y	RS2PFL30B	977.	1,075.			
Series 2 Floorstanding Pedestal Case Back	14 %"	N/A	267/8″	N/A	DS2XPB			81.	91.	94.

Order Co	de	Specification Information	Application Notes	Critical Dimensions
Example: RS2 PF 24 A VC 1113	RS2PFL24A-VC 113 Series 2 Veneer Front Pedestal Floorstanding Locking Depth Box/Box/File Front Finish, Med Cherry Dark Grey	Deduct \$20 from the list price for non-locking units. Substitute the "L" with a "N" within the pattern number to designate a non-locking unit, <i>example</i> (RS2PFN18A). <b>Note:</b> 24" deep floorstanding pedestals do not include a back panel. Back panels must be ordered separately. 18" and 30" floorstanding pedestals have backs standard. <b>Note:</b> Be sure to specify a paint finish for the case as well as a veneer selection for the fronts.	Hanging rails and other accessories are not included and must be ordered separately. ( <i>See pedestal</i> <i>accessories page (76), for pricing</i> <i>and ordering information</i> ) <b>Note: Do not use with Reff Desk</b> <b>Height components</b> Pull finish is stainless steel.	<ul> <li>Dimensions under, w, dand h are actual to the nearest <sup>1</sup>/16"</li> <li>24" Deep Floorstanding Pedestal Internal Drawer Dimensions</li> <li>Box drawer height: 4<sup>5</sup>/16"</li> <li>Box drawer width: 12 <sup>1</sup>/16"</li> <li>Box drawer depth: 18<sup>3</sup>/8"</li> <li>File drawer height: 9<sup>1</sup>/4"</li> <li>File drawer width: 12 <sup>1</sup>/16"</li> <li>File drawer depth: 18 3/8'</li> </ul>

76

description	w	d	h	lock	pattern no.	V1	V2
Mobile Pedestal with two box and one file drawer	14 %"	16³/4″	26³/8″	Y	RS2PML18A	\$1,196.	\$1,314.
	147/8″	$22^{3/4''}$	26³/8″	Y	RS2PML24A	1,196.	1,314.
Mobile Pedestal with one box and one file drawer	14 1/8"	16³/4″	20 5/8"	Y	RS2PML18F	1,081.	1,189.
$\sim$	14 7/8″	22³/4″	20 5/8"	Y	RS2PML24F	1,081.	1,189.
Mobile Pedestal with two file drawers	14 %"	16³/4″	26³/8″	Y	RS2PML18B	1,196.	1,314.
$\sim$	14 %"	22³/4″	26³/8″	Y	RS2PML24B	1,196.	1,314.

Order Co	de	Specification Information	Application Notes	Critical Dimensions	
Example:	RS2PML24A-VC 113	Add \$52 list for Mobile Handle.	Hanging rails and other accessories	Dimensions under, <b>w, d</b> and <b>h</b> are	
RS2	Series 2 Veneer Front	Add a " <b>P</b> " between the " <b>L</b> " lock	are not included and must be	actual to the nearest 1/16"	
PM	Pedestal Mobile	code and the case size to designate the handle option, <i>example</i>	ordered separately. (See pedestal accessories page (77), for pricing	Mobile Pedestal Internal Drawer	
L	Locking	(RS2PMLP24A)	and ordering information)	Dimensions	
24	Depth	Deduct \$37 list for units without a	Note: Do not use with Reff Desk High	• Box drawer height: 4 <sup>5</sup> /16"	
A	Box/Box/File	top. Add an <b>"O"</b> in place of the <b>"M"</b>	Components	<ul> <li>Box drawer width: 12<sup>1</sup>/16"</li> <li>Box drawer depth: 18<sup>3</sup>/8"</li> </ul>	
VC	Front Finish, Med Cherry	in the pattern number to designate the no-top option, <i>example</i>	Pull finish is stainless steel.	<ul> <li>File drawer height: 9<sup>1</sup>/4"</li> <li>File drawer width: 12<sup>1</sup>/16"</li> </ul>	
113	Dark Grey	(RS2P <b>O</b> L18A)		<ul> <li>File drawer depth: 18<sup>3</sup>/8"</li> </ul>	

### Pedestals Veneer Front - Reff S Pull Double Wide Pedestals

description	W	d	h	lock	pattern no.	V1	V2
Doublewide Pedestal with two file drawers	30"	18³/4″	267/8"	Y	RS2DW30L	\$1,209.	\$1,270.
	36"	18³/4″	267/8"	Y	RS2DW36L	1,335.	1,402.



Order Code	Specification Information	Application Notes	Critical Dimensions
Example:       RS2DW30L-VC 113         RS2       Series 2 Veneer Front         DW       Doublewide Pedestal         30       30" wide         L       Locking         VC       Front Finish, Med Cherry         113       Dark Grey	Deduct \$20 from the list price for non-locking units. Substitute the "L" suffix with a " <b>N</b> " within the pattern number to designate a non-locking unit, <i>example</i> (RS2DW30 <b>N</b> ). Note: Do not use with Reff Desk Height Components	Doublewide pedestals are not intended for freestanding use and must be secured beneath a supported worksurface. (See Calibre lateral files price list for two drawer files that can be used for freestanding applications) Pull finish is stainless steel.	<ul> <li>Dimensions under, w, d and h are actual to the nearest 1/16"</li> <li>Doublewide Pedestal Drawer Internal Dimensions</li> <li>Lateral drawer height: 9<sup>3</sup>/4"</li> <li>Lateral drawer width: 26<sup>3</sup>/4" and 32<sup>3</sup>/4"</li> <li>Lateral drawer depth: 15<sup>3</sup>/4"</li> </ul>

### Overhead Storage Veneer Front with Dividends Mounting Brackets Panel Mount Overhead Storage

description	W	d	h	lock	pattern no.	V1-P1	V1-P2	V1-P3
Panel mount overhead cabinet with lock	237/8″	141/8″	15"	Y	DS2PM24L	\$705.	\$775.	\$795.
$\sim$	297/8"	141/8″	15"	Y	DS2PM30L	705.	775.	795.
	357/8″	141/8"	15"	Y	DS2PM36L	713.	786.	812.
	41 7/8"	141/8"	15"	Y	DS2PM42L	730.	813.	839.
$\checkmark$	47 7/8"	141/8"	15"	Y	DS2PM48L	784.	872.	902.
	53 7/8"	141/8"	15"	Y	DS2PM54L	1,116.	1,220.	1,257.
	597/8″	141/8"	15"	Y	DS2PM60L	1,116.	1,220.	1,257.
	657/8″	141/8"	15"	Y	DS2PM66L	1,169.	1,286.	1,325.
	71 7/8″	141/8"	15"	Y	DS2PM72L	1,169.	1,286.	1,325.

e
ă
ğ
S
ont
2
ц.
ě
enee
ş
2
ies
Ľ.
è,

Order Code		Specification Information Application Notes		<b>Critical Dimensions</b>	
Example:	DS2PM24L-VC 113	Deduct \$20 from the list price for		Dimensions under, <b>w</b> , <b>d</b> and <b>h</b> are	
DS2	Series 2 Veneer Front (Dividends)	non-locking units. Substitute the "L" suffix with a "N" within the pattern number to designate a		actual to the nearest $1/16''$ .	
PM	Panel Mount Overhead	non-locking unit, <i>example</i>			
24	24" wide	(DS2PM24N). Units with two doors,			
L	Locking	deduct \$40 from the list.			
VC	Front Finish, Med Cherry	24" through 48" wide units have a single door. 54" through 66" wide			
113	Dark Grey	units have off-set double doors. 72" wide units have two doors. Units			

with two doors have two locks.

### Overhead Storage Veneer Front with Dividends Mounting Brackets Up-Mount Overhead Storage

description	W	d	h	lock	pattern no.	V1-P1	V1-P2	V1-P3
Up-mount overhead cabinet with back and lock	297/8"	141/8"	15″	Υ	DS2UM30L	\$828.	\$920.	\$952.
$\sim$	357/8″	141/8"	15"	Y	DS2UM36L	854.	950.	983.
	41 7/8"	141/8"	15"	Y	DS2UM42L	887.	986.	1,017.
	47 %	141/8"	15"	Y	DS2UM48L	934.	1,035.	1,067.
	53 7/8"	141/8"	15"	Y	DS2UM54L	1,306.	1,442.	1,484.
	597/8"	141/8"	15"	Y	DS2UM60L	1,306.	1,442.	1,484.
v	657/8″	141/8"	15"	Y	DS2UM66L	1,364.	1,506.	1,551.
	71 1/8"	141/8"	15″	Y	DS2UM72L	1,364.	1,506.	1,551.
Series 2 Steel Front Up-Mount Bracket (Dividends)	7/8″	12 <sup>3</sup> /16″	11³/4″	N/A	DB1U18	67.	73.	78.

Order Cod	de	Specification Information	Application Notes	Critical Dimensions
Example:	DS2UM24L-VC 113	Deduct \$20 from the list price for	Note: Up-mount overhead cabinets	Dimensions under, <b>w, d</b> and <b>h</b> are
DS2	Series 2 Veneer Front (Dividends)	non-locking units. Substitute the "L" suffix with a " <b>N</b> " within the	include an enclosed back.	actual to the nearest <sup>1</sup> /16"
UM	Up Mount Overhead	pattern number to designate a non-locking unit, <i>example</i>		
24	24" wide	(DS2PM24N). Units with two doors,		
L	Locking	deduct \$40 from the list.		
VC	Front Finish, Med Cherry	24" through 48" wide units have a single door. 54" through 66" wide		
113 Dark Grey	units have off-set double doors. 72" wide units have two doors. Units with two doors have two locks.			
		Up-mount brackets are required and must be ordered separately.		

80

### Overhead Storage Veneer Front with Dividends Mounting Brackets Stanchion Mount Overhead Storage

description	W	d	h	lock	pattern no.	V1-P1	V1-P2	V1-P3
Stanchion mount overhead cabinet with back and	35 7/8″	141/8"	15"	Y	DS2OD36L	\$1,231.	\$1,385.	\$1,434.
lock	41 7/8"	141/8"	15″	Y	DS2OD42L	1,265.	1,418.	1,471.
	47 %	141/8"	15"	Y	DS2OD48L	1,310.	1,469.	1,517.
	53 7/8"	141/8"	15"	Y	DS2OD54L	1,683.	1,875.	1,937.
	597/8"	141/8"	15″	Y	DS2OD60L	1,683.	1,875.	1,937.
	65 %	141/8"	15''	Y	DS2OD66L	1,741.	1,939.	2,003.
	71 7/8"	141/8"	15''	Y	DS2OD72L	1,741.	1,939.	2,003.

Series 2 Storage

0	rd	er	Co	de

### **Specification Information**

#### Example: DS20D36L-113 DS2 Series 2 Veneer Front (Dividends) OD Stanchion Mount Overhead 36 36" wide L Locking Front Finish, Med VC Cherry 113 Dark Grey

Deduct \$20 from the list price for non-locking units. Substitute the "L" suffix with a "N" within the pattern number to designate a non-locking unit, *example* (DS2PM24N). Units with two doors, deduct \$40 from the list.

24" through 48" wide units have a single door. 54" through 66" wide units have off-set double doors. 72" wide units have two doors. Units with two doors have two locks. **Critical Dimensions** 

Dimensions under, **w**, **d** and **h** are actual to the nearest  $\frac{1}{16''}$ .

### Series 2 Storage

### Overhead Storage Veneer Front with Reff Mounting Brackets Panel Mount Overhead Storage

description	W	d	h	lock	pattern no.	V1	V2
Panel mount overhead cabinet with lock	23 7/8"	141/8"	15"	Y	RS2PM24L	\$732.	\$806.
	297/8"	141/8"	15"	Y	RS2PM30L	732.	806.
$\sim$	35 7/8"	141/8"	15"	Y	RS2PM36L	760.	836.
	41 7/8"	141/8″	15"	Y	RS2PM42L	779.	854.
	47 1/8"	141/8″	15"	Y	RS2PM48L	828.	912.
	53 7/8"	141/8″	15"	Y	RS2PM54L	1,187.	1,305.
*	59 %	141/8″	15"	Y	RS2PM60L	1,187.	1,305.
	65 7/8″	141/8″	15"	Y	RS2PM66L	1,233.	1,356.
	71 7/8″	141/8″	15"	Y	RS2PM72L	1,233.	1,356.

Order Cod	de	Specification Information	Application Notes	Critical Dimensions
Example:	RS2PM24L-VC 113	Deduct \$20 from the list price for	Note: Up-mount overhead cabinets	Dimensions under, <b>w, d</b> and <b>h</b> are
RS2	Series 2 Veneer Front (Reff)	non-locking units. Substitute the "L"suffix with a " <b>N</b> " within the	include an enclosed back.	actual to the nearest 1/16".
PM	Panel Mount Overhead	pattern number to designate a non-locking unit,		
24	24" Wide	<i>example</i> (RS2PM24 <b>N</b> ). Units with		
L	Locking	two doors, deduct \$40 from the list.		
VC	Front Finish, Medium Cherry	24" through 48" wide units have a single door. 54" through 66" wide		
113	Paint Finish, Dark Grey	units have off-set double doors. 72" wide units have two doors. Units with two doors have two locks.		

### Overhead Storage Veneer Front with Reff Mounting Brackets Up-Mount Overhead Storage

Series 2	Storage
----------	---------

description	W	d	h	lock	pattern no.	V1	V2	P1	P2	P3
Up-mount overhead cabinet with back and lock	237/8"	141/8″	15″	Y	RS2UM24L	\$876.	\$964.	\$640.	\$674.	\$707.
$\sim$	297/8"	141/8″	15''	Y	RS2UM30L	876.	964.	640.	674.	707.
	35 7/8"	141/8"	15''	Y	RS2UM36L	908.	999.	662.	695.	730.
	41 %"	141/8"	15"	Y	RS2UM42L	940.	1,036.	682.	717.	750.
	47 %"	141/8″	15"	Y	RS2UM48L	987.	1,083.	694.	729.	766.
	53 %	141/8"	15''	Y	RS2UM54L	1,376.	1,512.	935.	982.	1,030.
v	597/8″	141/8″	15''	Y	RS2UM60L	1,376.	1,512.	935.	982.	1,030.
	65 %	141/8″	15''	Y	RS2UM66L	1,439.	1,582.	972.	1,021.	1,073.
	71 %"	141/8"	15″	Y	RS2UM72L	1,439.	1,582.	972.	1,021.	1,073.
Series 2 Veneer Front Up-mount Overhead Bracket (Reff)	12³/16″	<sup>7</sup> /8″	11³/4″		RB1U18			282.	297.	311.

 $<sup>\</sup>supset$ 

Order Co	de	Specification Information	Application Notes	Critical Dimensions
Example:	RS2UM24L-VC 113	Deduct \$20 from the list price for		Dimensions under, <b>w</b> , <b>d</b> and <b>h</b> are
RS2	Series 2 Veneer Front (Reff)	non-locking units. Substitute the "L" suffix with a " <b>N</b> " within the pattern number to designate a		actual to the nearest 1/16".
UM	Up-mount Overhead	non-locking unit, <i>example</i>		
24	24" Wide	(RS2UM24N). Units with two doors,		
L	Locking	deduct \$40 from the list.		
VC	Front Finish, Medium Cherry	24" through 48" wide units have a single door. 54" through 66" wide		
113	Paint Finish, Dark Grey	units have off-set double doors. 72" wide units have two doors. Units with two doors have two locks.		
		Up-mount brackets are required and must be ordered separately.		

## Bookshelves with Reff Mounting Brackets

description	W	d	h	pattern no.	P1	P2	P3
Series 2 Overhead Book Shelf (Reff)	23 7/8"	141/8″	8″	RS2BS24	\$157.	\$164.	\$172.
$\sim$	297/8″	141/8″	8″	RS2BS30	163.	170.	180.
$\downarrow$	35 7/8″	141/8″	8″	RS2BS36	163.	170.	180.
	41 7/8"	141/8″	8″	RS2BS42	169.	178.	186.
	47 1/8"	141/8″	8″	RS2BS48	175.	184.	192.
	53 7/8"	141/8″	8″	RS2BS54	194.	204.	214.
	597/8″	141/8″	8″	RS2BS60	194.	204.	214.
$\checkmark$	65 7/8″	141/8″	8″	RS2BS66	202.	212.	221.
	71 %"	141/8″	8″	RS2BS72	202.	212.	221.

Order Code

**Specification Information** 

Application Notes

**Critical Dimensions** 

Example:	RS2BS30-113
RS2	Series 2 Veneer Front
BS	Book Shelf
30	30" wide
Y3	Dark Grey

Note: Steel construction for use with Reff panels. \\ \label{eq:Note:steel}

Dimensions under,  $\boldsymbol{w},\boldsymbol{d}$  and  $\boldsymbol{h}$  are actual to the nearest  $^{1}\!/_{16}\!''.$ 

description	type	w	d	h	lock	pattern no.	V1	V2
50" High Single Door tower with two box and one	left hand	147/8″	231/2"	485/16″	Y	RT3SLH5015BBFL	\$3,072.	\$3,378.
file drawer (right hand shown)	right hand	147/8″	23 <sup>1</sup> /2"	485/16"	Y	RT3SRH5015BBFL	3,072.	3,378.
50″ High Single Door tower with two file drawers	left hand	14 7/8″	23 1/2"	485/16"	Y	RT3SLH5015FFL	2,770.	3,048.
(right hand shown)	right hand	147/8″	23 <sup>1</sup> /2"	485/16"	Y	RT3SRH5015FFL	2,770.	3,048.
50" High Single Door tower with two box and two	left hand	147/8″	231/2"	485/16"	Y	RT3SLH5015BBFFL	3,362.	3,699.
file drawers (right hand shown)	right hand	147/8″	$23^{1/2''}$	485/16"	Y	RT3SRH5015BBFFL	3,362.	3,699.

Series 2 Veneer Front Storage

### Order Code

Example:	RT3SLH5715FFL-VC 113
RT3	Series 2 Veneer Front
S	Single Door
LH	Left Hand Access
57	57″ High
15	15" Wide
F	File Drawer
F	File Drawer
L	Locking
VC	Front Finish Medium
	Cherry
113	Case Finish Dark Grey

### **Specification Information**

For non-locking towers, deduct \$60 from the list price for single and double door units or \$75 for units with wardrobe. Subtitute the "L" suffix with a "N" within the pattern number to designate a non-locking unit, example (RT3SLH6415BBFN) "M" drawers consisting of a box drawer body with a file drawer head are available by substituting any two "B" or any one "F" character within the pattern number, example (RT3SLH6415MFN). Multiple "M" drawers may be specified providing they equal the total modules available.

A 6" drawer, behind a cupboard door is available by adding the numeral 1 to the end of the pattern number, example (RT3SLH6415BBFL1)Note: 6" drawer behind doors are not available within the wardrobe portion of towers. Drawers behind doors can be specified with fronts painted in one of 6 accent colors. If an accent color is not selected the fronts will be painted black. Accent colors include, (MEY) Memo Yellow, (MRG) Marine Grey, (SFG) Seafoam Green, (REG) Robbins Egg Blue, (SSP) Sunset Pink and (KRD) Knoll Red.

Note: Drawer behind doors list pricing is as follows: 1=\$250

Hanging rails and other accessories are not included and must be ordered separately. Hanging rails are included with 24" and 30" wide lateral drawers only. (See Tower Accessories for pricing and order entry information)

**Application Notes** 

Half depth adjustable shelves and coat hooks may be ordered separately allowing the cupboard area of the 15", 24" and 30" wide towers to support binders as well as shorter coats. (See Tower Accessories for pricing and order entry information)

#### Note: Veneer front towers are comprised of a steel case with wood veneer fronts and top.

Single door towers: Include (2) locks. Double door towers: Include (2) locks. Wardrobe towers: Include (3) locks. 15" wide Side Access Bookcase and Display towers: Include (1) lock. 24" wide Side Access Bookcase and Display towers: Include (2) locks

Dimensions under, w, d and h are actual to the nearest 1/16"

**Critical Dimensions** 

42", 50", 57" and 64" Tower Internal Dimensions

- Box and M drawer height: 4<sup>5</sup>/16"
- Box and M drawer width: 121/16' ٠
- ٠ Box and M drawer depth: 18<sup>3</sup>/8"
- File drawer height: 9<sup>1</sup>/4"
- File drawer width: 12<sup>1</sup>/16"
- File drawer depth: 183/8"

Note: All towers are configured from the top down with standard combinations of box and file drawers.

description	type	w	d	h	lock	pattern no.	V1	V2
50″ High Single Door tower with three file	left hand	147/8″	$23^{1}/2''$	485/16″	Y	RT3SLH5015FFFL	\$3,106.	\$3,419.
drawers (right hand shown)	right hand	147/8″	$23^{1/2''}$	485/16"	Y	RT3SRH5015FFFL	3,106.	3,419.
57" High Single Door tower with two box and one	left hand	147/8″	23 <sup>1</sup> /2"	56 <sup>3</sup> /16"	Y	RT3SLH5715BBFL	3,145.	3,458.
file drawer (right hand shown)	right hand	147/8″	23 <sup>1</sup> /2"	56³/16″	Y	RT3SRH5715BBFL	3,145.	3,458.
57" High Single Door tower with three file	left hand	147/8″	23 <sup>1</sup> /2″	56 <sup>3</sup> /16"	Y	RT3SLH5715FFFL	3,175.	3,493.

 $23^{1}/2''$ 

563/16"

Y

RT3SRH5715FFFL

3,175.

3,493.

14 %

right hand

$\leq$	$\geq$
	10/1
	2

drawers (right hand shown)

Order Co	de		Application Notes	Critical Dimensions
Example:	RT3SLH5715FFL-VC 113	<b>"M"</b> drawers consisting of a box drawer body with a file drawer head	Hanging rails and other accessories are not included and must be	Dimensions under, <b>w</b> , <b>d</b> and <b>h</b> are actual to the nearest <sup>1</sup> /16"
RT3	Series 2 Veneer Front	are available by substituting any two "B" or any one "F" character within	ordered separately. Hanging rails are included with 24″ and 30″ wide	42", 50", 57" and 64" Tower Internal
S	Single Door	the pattern number, example	lateral drawers only. <i>(See Tower</i>	Dimensions
LH	Left Hand Access	(RT3SLH6415MFN). Multiple "M"	Accessories for pricing and order	• Box and M drawer height: 4 <sup>5</sup> /16"
57	57" High	drawers may be specified providing	entry information)	• Box and M drawer width: 12 <sup>1</sup> /16"
15	15" Wide	they equal the total modules available.	Half depth adjustable shelves and	<ul> <li>Box and M drawer depth: 18<sup>3</sup>/8"</li> <li>File drawer height: 9<sup>1</sup>/4"</li> </ul>
F	File Drawer		coat hooks may be ordered	<ul> <li>File drawer width: 12<sup>1</sup>/16"</li> </ul>
F	File Drawer	A 6" drawer, behind a cupboard door is available by adding the	separately allowing the cupboard area of the 15", 24" and 30" wide	• File drawer depth: 18 <sup>3</sup> /8"
L	Locking	numeral 1 to the end of the pattern	towers to support binders as well as	Note: All towers are configured
VC	Front Finish Medium	number, example	shorter coats. (See Tower Accessories	from the top down with standard
	Cherry	(RT3SLH6415BBFL <b>1)Note:</b> 6" drawer behind doors are not	for pricing and order entry information)	combinations of box and file drawers.
113	Case Finish Dark Grey	available within the wardrobe	5	
Specifica	tion Information	portion of towers. Drawers behind doors can be specified with fronts painted in one of 6 accent colors. If	Note: Veneer front towers are comprised of a steel case with wood veneer fronts and top.	Pull finish is stainless steel.
from the li double do	ocking towers, deduct \$60 ist price for single and or units or \$75 for units	an accent color is not selected the fronts will be painted black. Accent colors include, <b>(MEY)</b> Memo Yellow, <b>(MRG)</b> Marine Grey, <b>(SFG)</b> Seafoam	Single door towers: Include (2) locks. Double door towers: Include (2) locks. Wardrobe towers: Include (3) locks. 15" wide Side Access	

from the list price for single and double door units or \$75 for units with wardrobe. Subtitute the "L" suffix with a "**N**"within the pattern number to designate a non-locking unit, example (RT3SLH6415BBF**N**)

Green, **(REG)** Robbins Egg Blue, **(SSP)** Sunset Pink and **(KRD)** Knoll Red.

Note: Drawer behind doors list pricing is as follows: 1=\$250

86

(3) locks. 15" wide Side Access Bookcase and Display towers:

Include (1) lock. 24" wide Side Access Bookcase and Display

towers: Include (2) locks

description	type	W	d	h	lock	pattern no.	V1	V2
57" High Single Door tower with two file drawers	left hand	147/8″	23 <sup>1</sup> /2″	56 <sup>3</sup> /16"	Y	RT3SLH5715FFL	\$2,843.	\$3,127.
(right hand shown)	right hand	147/8″	$23^{1/2''}$	56³/16″	Y	RT3SRH5715FFL	2,843.	3,127.
64" High Single Door tower with two box and one	left hand	147/8″	23 <sup>1</sup> /2"	63 <sup>5</sup> /16"	Y	RT3SLH6415BBFL	3,216.	3,538.
file drawer (right hand shown)	right hand	147/8″	23 <sup>1</sup> /2"	635/16"	Y	RT3SRH6415BBFL	3,216.	3,538.
64" High Single Door tower with two file drawers	left hand	147/8″	23 <sup>1</sup> /2″	635/16"	Y	RT3SLH6415FFL	2,917.	3,209.
(right hand shown)	right hand	147/8″	$23^{1}/_{2}''$	635/16"	Y	RT3SRH6415FFL	2,917.	3,209.

0	rd	er	C	n	de	

Example:	RT3SLH5715FFL-VC 113
RT3	Series 2 Veneer Front
S	Single Door
LH	Left Hand Access
57	57″ High
15	15" Wide
F	File Drawer
F	File Drawer
L	Locking
VC	Front Finish Medium
	Cherry
113	Case Finish Dark Grey

#### **Specification Information**

For non-locking towers, deduct \$60 from the list price for single and double door units or \$75 for units with wardrobe. Subtitute the "L" suffix with a "**N**" within the pattern number to designate a non-locking unit, example (RT3SLH6415BBF**N**) "M" drawers consisting of a box drawer body with a file drawer head are available by substituting any two "B" or any one "F" character within the pattern number, example (RT3SLH6415MFN). Multiple "M" drawers may be specified providing they equal the total modules available.

A 6" drawer, behind a cupboard door is available by adding the numeral 1 to the end of the pattern number, example (RT3SLH6415BBFL1)Note: 6" drawer behind doors are not available within the wardrobe portion of towers. Drawers behind doors can be specified with fronts painted in one of 6 accent colors. If an accent color is not selected the fronts will be painted black. Accent colors include, (MEY) Memo Yellow, (MRG) Marine Grey, (SFG) Seafoam Green, (REG) Robbins Egg Blue, (SSP) Sunset Pink and (KRD) Knoll Red.

Note: Drawer behind doors list pricing is as follows: 1=\$250

Hanging rails and other accessories are not included and must be ordered separately. Hanging rails are included with 24" and 30" wide lateral drawers only. (See Tower Accessories for pricing and order entry information)

**Application Notes** 

Half depth adjustable shelves and coat hooks may be ordered separately allowing the cupboard area of the 15", 24" and 30" wide towers to support binders as well as shorter coats. (See Tower Accessories for pricing and order entry information)

## Note: Veneer front towers are comprised of a steel case with wood veneer fronts and top.

Single door towers: Include (2) locks. Double door towers: Include (2) locks. Wardrobe towers: Include (3) locks. 15" wide Side Access Bookcase and Display towers: Include (1) lock. 24" wide Side Access Bookcase and Display towers: Include (2) locks Dimensions under,  $\bm{w}, \bm{d}$  and  $\bm{h}$  are actual to the nearest  $1\!/\!16''$ 

**Critical Dimensions** 

 $42^{\prime\prime},\,50^{\prime\prime},\,57^{\prime\prime}$  and  $64^{\prime\prime}$  Tower Internal Dimensions

- Box and M drawer height: 45/16"
- Box and M drawer width: 12<sup>1</sup>/16<sup>'</sup>
- Box and M drawer depth: 18<sup>3</sup>/8"
- File drawer height: 9<sup>1</sup>/4"
- File drawer width: 121/16"
- File drawer depth: 183/8"

**Note:** All towers are configured from the top down with standard combinations of box and file drawers.

description	type	w	d	h	lock	pattern no.	V1	V2
64" High Single Door tower with two box and two	left hand	147/8″	$23^{1}/2''$	635/16"	Y	RT3SLH6415BBFFL	\$3,478.	\$3,825.
file drawers (right hand shown)	right hand	147/8″	$23^{1}/2''$	63 5/16"	Y	RT3SRH6415BBFFL	3,478.	3,825.
64" High Single Door tower with three file	left hand	147/8″	231/2"	635/16"	Y	RT3SLH6415FFFL	3,247.	3,573.
drawers (right hand shown)	right hand	147/8″	$23^{1/2''}$	63 5/16"	Y	RT3SRH6415FFFL	3,247.	3,573.
64" High Single Door tower with four file drawers	left hand	147/8″	23 <sup>1</sup> /2"	63 5/16"	Y	RT3SLH6415FFFFL	3,531.	3,882.
(right hand shown)	right hand	147/8″	23 <sup>1</sup> /2"	63 5/16"	Y	RT3SRH6415FFFFL	3,531.	3,882.
$\sim$								



Order	Code
order	Code

Example:	RT3SLH5715FFL-VC 113
RT3	Series 2 Veneer Front
S	Single Door
LH	Left Hand Access
57	57″ High
15	15" Wide
F	File Drawer
F	File Drawer
L	Locking
VC	Front Finish Medium
	Cherry
113	Case Finish Dark Grey

### **Specification Information**

For non-locking towers, deduct \$60 from the list price for single and double door units or \$75 for units with wardrobe. Subtitute the "L" suffix with a "**N**" within the pattern number to designate a non-locking unit, example (RT3SLH6415BBF**N**) "M" drawers consisting of a box drawer body with a file drawer head are available by substituting any two "B" or any one "F" character within the pattern number, example (RT3SLH6415MFN). Multiple "M" drawers may be specified providing they equal the total modules available.

A 6" drawer, behind a cupboard door is available by adding the numeral 1 to the end of the pattern number, example (RT3SLH6415BBFL1)Note: 6" drawer behind doors are not available within the wardrobe portion of towers. Drawers behind doors can be specified with fronts painted in one of 6 accent colors. If an accent color is not selected the fronts will be painted black. Accent colors include, (MEY) Memo Yellow, (MRG) Marine Grey, (SFG) Seafoam Green, (REG) Robbins Egg Blue, (SSP) Sunset Pink and (KRD) Knoll Red.

Note: Drawer behind doors list pricing is as follows: 1=\$250

Hanging rails and other accessories are not included and must be ordered separately. Hanging rails are included with 24" and 30" wide lateral drawers only. (See Tower Accessories for pricing and order entry information)

**Application Notes** 

Half depth adjustable shelves and coat hooks may be ordered separately allowing the cupboard area of the 15", 24" and 30" wide towers to support binders as well as shorter coats. (See Tower Accessories for pricing and order entry information)

#### Note: Veneer front towers are comprised of a steel case with wood veneer fronts and top.

Single door towers: Include (2) locks. Double door towers: Include (2) locks. Wardrobe towers: Include (3) locks. 15" wide Side Access Bookcase and Display towers: Include (1) lock. 24" wide Side Access Bookcase and Display towers: Include (2) locks Dimensions under,  $\bm{w}, \bm{d}$  and  $\bm{h}$  are actual to the nearest  ${}^{1}\!/{16}''$ 

**Critical Dimensions** 

 $42^{\prime\prime},\,50^{\prime\prime},\,57^{\prime\prime}$  and  $64^{\prime\prime}$  Tower Internal Dimensions

- Box and M drawer height: 4<sup>5</sup>/16"
- Box and M drawer width: 121/16"
- Box and M drawer depth: 18<sup>3</sup>/8"
- File drawer height: 9<sup>1</sup>/4"
- File drawer width: 12<sup>1</sup>/16"
- File drawer depth: 18<sup>3</sup>/8"

**Note:** All towers are configured from the top down with standard combinations of box and file drawers.

description	type	W	d	h	lock	pattern no.	V1	V2
50" High tower with two box and two file drawers	left hand	237/8″	$23^{1/2''}$	485/16″	Y	RT3WSLH5024BBFFL	\$4,005.	\$4,406.
and door and wardrobe (left hand shown)	right hand	237/8"	$23^{1}/2''$	485/16"	Y	RT3WSRH5024BBFFL	4,005.	4,406.

50" High Double Door tower with one wide drawei

237/8" 23'/2''485/16" RT3D5024WL 3.212. 3,535. Υ 24" and 30" wide double door cabinets may be ordered with a grommet option located in the back of the case



by adding a "G" between the 4th and 5th character of the pattern number, example (RT3DG6424WL). Add \$100 for this option. Note, by adding a "G" option, the cabinet will also receive AV hinged doors.

### **Order Code**

Example:	RT3SLH5724FFL-VC 113
RT3	Series 2 Veneer Front
S	Single Door
LH	Left Hand Access
57	57″ High
24	24" Wide
F	File Drawer
F	File Drawer
L	Locking
VC	Front Finish Medium
	Cherry
113	Case Finish Dark Grey

### **Specification Information**

For non-locking towers, deduct \$60 from the list price for single and double door units or \$75 for units with wardrobe. Subtitute the "L" suffix with a "N" within the pattern number to designate a non-locking unit, example (RT3SLH6424BBFN)

"M" drawers consisting of a box drawer body with a file drawer head are available by substituting any two "B" or any one "F" character within the pattern number, example (RT3SLH6424MFN). Multiple "M" drawers may be specified providing they equal the total modules available.

A 6" drawer, behind a cupboard door is available by adding the numeral 1 to the end of the pattern number, example (RT3SLH6424BBFL1)

Note: 6" drawer behind doors are not available within the wardrobe portion of towers. Drawers behind doors can be specified with fronts painted in one of 6 accent colors. If an accent color is not selected the fronts will be painted black. Accent colors include, (MEY) Memo Yellow, (MRG) Marine Grey, (SFG) Seafoam Green, (REG) Robbins Egg Blue, (SSP) Sunset Pink and (KRD) Knoll Red.

Note: Drawer behind doors list pricing is as follows: 1=\$250

### **Application Notes**

Note: Within CAP, choose from five front accent colors for 6" drawer behind doors only. Drawer fronts are black unless specified otherwise.

Hanging rails and other accessories are not included and must be ordered separately. Hanging rails are included with 24" and 30" wide lateral drawers only. (See Tower Accessories for pricing and order entry information)

Half depth adjustable shelves and coat hooks may be ordered separately allowing the cupboard area of the 15", 24" and 30" wide towers to support binders as well as shorter coats. (See Tower Accessories for pricing and order entry *information*)

#### Note: Veneer front towers are comprised of a steel case with wood veneer fronts and top.

Single door towers: Include (2) locks. Double door towers: Include (2) locks. Wardrobe towers: Include (3) locks. 15" wide Side Access Bookcase and Display towers: Include (1) lock. 24" wide Side Access Bookcase and Display towers: Include (2) locks

### **Critical Dimensions**

Dimensions under, w. d and h are actual to the nearest 1/16"

42", 50", 57" and 64" Tower Internal Dimensions

- Box and M drawer height: 45/16" ٠
- Box and M drawer width: 121/16'
- Box and M drawer depth: 183/8"
- File drawer height: 9<sup>1</sup>/4" File drawer width: 12<sup>1</sup>/16"
- ٠
- File drawer depth: 18<sup>3</sup>/8"
- Wide drawer height: 9%16"
- Wide drawer width: 20<sup>3</sup>/4" Wide drawer depth: 22%

Note: All towers are configured from the top down with standard combinations of box and file drawers.

description	type	W	d	h	lock	pattern no.	V1	V2
50" High Double Door tower with two wide		23 7/8"	$23^{1}/2''$	485/16″	Y	RT3D5024WWL	\$3,690.	\$4,060.
drawers	by adding a " <b>G</b>	" between th	e 4th and 5t	h character o	of the patt	a grommet option located in the ern number, example (RT3D <b>C</b> et will also receive AV hinged	G6424WL). Ad	

50" High Single Door tower with two wide	left hand	23 7/8"	23 <sup>1</sup> /2"	485/16"	Y	RT3SLH5024WWL	3,093.	3,403.
drawers (left hand shown)	right hand	23 %	$23^{1}/2''$	485/16"	Y	RT3SRH5024WWL	3,093.	3,403.



### **Order Code**

Example:	RT3SLH5724FFL-VC 113
RT3	Series 2 Veneer Front
S	Single Door
LH	Left Hand Access
57	57" High
24	24" Wide
F	File Drawer
F	File Drawer
L	Locking
VC	Front Finish Medium
	Cherry
113	Case Finish Dark Grey

### **Specification Information**

For non-locking towers, deduct \$60 from the list price for single and double door units or \$75 for units with wardrobe. Subtitute the "L" suffix with a "N" within the pattern number to designate a non-locking unit, example (RT3SLH6424BBFN) "M" drawers consisting of a box drawer body with a file drawer head are available by substituting any two "B" or any one "F" character within the pattern number, example (RT3SLH6424MFN). Multiple "M" drawers may be specified providing they equal the total modules available.

A 6" drawer, behind a cupboard door is available by adding the numeral 1 to the end of the pattern number, example (RT3SLH6424BBFL1)

Note: 6" drawer behind doors are not available within the wardrobe portion of towers. Drawers behind doors can be specified with fronts painted in one of 6 accent colors. If an accent color is not selected the fronts will be painted black. Accent colors include, (MEY) Memo Yellow, (MRG) Marine Grey, (SFG) Seafoam Green, (REG) Robbins Egg Blue, (SSP) Sunset Pink and (KRD) Knoll Red.

Note: Drawer behind doors list pricing is as follows: 1=\$250

### **Application Notes**

Note: Within CAP, choose from five front accent colors for 6" drawer behind doors only. Drawer fronts are black unless specified otherwise.

Hanging rails and other accessories are not included and must be ordered separately. Hanging rails are included with 24" and 30" wide lateral drawers only. (See Tower Accessories for pricing and order entry information)

Half depth adjustable shelves and coat hooks may be ordered separately allowing the cupboard area of the 15", 24" and 30" wide towers to support binders as well as shorter coats. (See Tower Accessories for pricing and order entry *information*)

#### Note: Veneer front towers are comprised of a steel case with wood veneer fronts and top.

Single door towers: Include (2) locks. Double door towers: Include (2) locks. Wardrobe towers: Include (3) locks. 15" wide Side Access Bookcase and Display towers: Include (1) lock. 24" wide Side Access Bookcase and Display towers: Include (2) locks

### **Critical Dimensions**

Dimensions under, w, d and h are actual to the nearest 1/16"

42", 50", 57" and 64" Tower Internal Dimensions

- Box and M drawer height: 45/16"
- Box and M drawer width: 121/16'
- Box and M drawer depth: 183/8" •
- File drawer height: 9<sup>1</sup>/4" File drawer width: 12<sup>1</sup>/16" •
- •
- File drawer depth: 18<sup>3</sup>/8"
- Wide drawer height: 9%16" •
- Wide drawer width: 203/4"
- Wide drawer depth: 22 7/8"

Note: All towers are configured from the top down with standard combinations of box and file drawers.

description	type	W	d	h	lock	pattern no.	V1	V2
50" High Single Door tower with wide drawer (left	left hand	237/8"	$23^{1/2''}$	485/16"	Υ	RT3SLH5024WL	\$2,513.	\$2,765.
hand shown)	right hand	237/8"	$23^{1}/2''$	485/16"	Y	RT3SRH5024WL	2,513.	2,765.
50" High tower with one box and two file drawers	left hand	237/8″	23 <sup>1</sup> /2″	485/16"	Y	RT3WSLH5024BFFL	3,645.	4,010.
and door and wardrobe (left hand shown)	right hand	237/8"	$23^{1/2''}$	485/16"	Y	RT3WSRH5024BFFL	3,645.	4,010.
	right hand	23 '/8"	23 1/2"	48%16″	Y	RT3WSRH5024BFFL	3,645.	4,0

### **Order Code**

Example:	RT3SLH5724FFL-VC 113
RT3	Series 2 Veneer Front
S	Single Door
LH	Left Hand Access
57	57″ High
24	24" Wide
F	File Drawer
F	File Drawer
L	Locking
VC	Front Finish Medium
	Cherry
113	Case Finish Dark Grey

### **Specification Information**

For non-locking towers, deduct \$60 from the list price for single and double door units or \$75 for units with wardrobe. Subtitute the "L" suffix with a "N" within the pattern number to designate a non-locking unit, example (RT3SLH6424BBFN) "M" drawers consisting of a box drawer body with a file drawer head are available by substituting any two "B" or any one "F" character within the pattern number, example (RT3SLH6424MFN). Multiple "M" drawers may be specified providing they equal the total modules available.

A 6" drawer, behind a cupboard door is available by adding the numeral 1 to the end of the pattern number, example (RT3SLH6424BBFL1)

Note: 6" drawer behind doors are not available within the wardrobe portion of towers. Drawers behind doors can be specified with fronts painted in one of 6 accent colors. If an accent color is not selected the fronts will be painted black. Accent colors include, (MEY) Memo Yellow, (MRG) Marine Grey, (SFG) Seafoam Green, (REG) Robbins Egg Blue, (SSP) Sunset Pink and (KRD) Knoll Red.

Note: Drawer behind doors list pricing is as follows: 1=\$250

### **Application Notes**

Note: Within CAP, choose from five front accent colors for 6" drawer behind doors only. Drawer fronts are black unless specified otherwise.

Hanging rails and other accessories are not included and must be ordered separately. Hanging rails are included with 24" and 30" wide lateral drawers only. (See Tower Accessories for pricing and order entry information)

Half depth adjustable shelves and coat hooks may be ordered separately allowing the cupboard area of the 15", 24" and 30" wide towers to support binders as well as shorter coats. (See Tower Accessories for pricing and order entry *information*)

#### Note: Veneer front towers are comprised of a steel case with wood veneer fronts and top.

Single door towers: Include (2) locks. Double door towers: Include (2) locks. Wardrobe towers: Include (3) locks. 15" wide Side Access Bookcase and Display towers: Include (1) lock. 24" wide Side Access Bookcase and Display towers: Include (2) locks

### **Critical Dimensions**

Dimensions under, w, d and h are actual to the nearest 1/16"

42", 50", 57" and 64" Tower Internal Dimensions

- Box and M drawer height: 45/16"
- Box and M drawer width: 121/16'
- Box and M drawer depth: 183/8"
- •
- File drawer height: 9<sup>1</sup>/4" File drawer width: 12<sup>1</sup>/16" •
- File drawer depth: 18<sup>3</sup>/8"
- Wide drawer height: 9%16" •
- Wide drawer width: 203/4"
- Wide drawer depth: 22%

Note: All towers are configured from the top down with standard combinations of box and file drawers.

type	W	d	h	lock	pattern no.	V1	V2
left hand	237/8"	23 <sup>1</sup> /2″	485/16″	Y	RT3WSLH5024FFFL	\$3,667.	\$4,034.
right hand	23 %	23 <sup>1</sup> /2"	485/16"	Y	RT3WSRH5024FFFL	3,667.	4,034.
left hand	23 7/8"	231/2"	485/16"	Y	RT3WSLH5024BBFL	3,749.	4,121.
right hand	237/8"	23 <sup>1</sup> /2"	485/16"	Y	RT3WSRH5024BBFL	3,749.	4,121.
-	left hand right hand	left hand         23 7/8"           right hand         23 7/8"           left hand         23 7/8"	left hand         23 <sup>7</sup> /8"         23 <sup>1</sup> /2"           right hand         23 <sup>7</sup> /8"         23 <sup>1</sup> /2"           left hand         23 <sup>7</sup> /8"         23 <sup>1</sup> /2"	left hand $237/8''$ $2342''$ $485/16''$ right hand $237/8''$ $2342''$ $485/16''$ left hand $237/8''$ $2342''$ $485/16''$ left hand $237/8''$ $2342''$ $485/16''$	left hand         23 <sup>7</sup> /8"         23 <sup>1</sup> /2"         48 <sup>5</sup> /16"         Y           right hand         23 <sup>7</sup> /8"         23 <sup>1</sup> /2"         48 <sup>5</sup> /16"         Y           left hand         23 <sup>7</sup> /8"         23 <sup>1</sup> /2"         48 <sup>5</sup> /16"         Y           left hand         23 <sup>7</sup> /8"         23 <sup>1</sup> /2"         48 <sup>5</sup> /16"         Y	Image: her band         23 <sup>7</sup> /8"         23 <sup>1</sup> /2"         48 <sup>5</sup> /16"         Y         RT3WSLH5024FFFL           right hand         23 <sup>7</sup> /8"         23 <sup>1</sup> /2"         48 <sup>5</sup> /16"         Y         RT3WSLH5024FFFL           left hand         23 <sup>7</sup> /8"         23 <sup>1</sup> /2"         48 <sup>5</sup> /16"         Y         RT3WSLH5024FFFL           left hand         23 <sup>7</sup> /8"         23 <sup>1</sup> /2"         48 <sup>5</sup> /16"         Y         RT3WSLH5024FFFL	International system         Internati



### **Order Code**

Example:	RT3SLH5724FFL-VC 113
RT3	Series 2 Veneer Front
S	Single Door
LH	Left Hand Access
57	57″ High
24	24" Wide
F	File Drawer
F	File Drawer
L	Locking
VC	Front Finish Medium
	Cherry
113	Case Finish Dark Grey

### **Specification Information**

For non-locking towers, deduct \$60 from the list price for single and double door units or \$75 for units with wardrobe. Subtitute the "L" suffix with a "N" within the pattern number to designate a non-locking unit, example (RT3SLH6424BBFN) "M" drawers consisting of a box drawer body with a file drawer head are available by substituting any two "B" or any one "F" character within the pattern number, example (RT3SLH6424MFN). Multiple "M" drawers may be specified providing they equal the total modules available.

A 6" drawer, behind a cupboard door is available by adding the numeral 1 to the end of the pattern number, example (RT3SLH6424BBFL1)

Note: 6" drawer behind doors are not available within the wardrobe portion of towers. Drawers behind doors can be specified with fronts painted in one of 6 accent colors. If an accent color is not selected the fronts will be painted black. Accent colors include, (MEY) Memo Yellow, (MRG) Marine Grey, (SFG) Seafoam Green, (REG) Robbins Egg Blue, (SSP) Sunset Pink and (KRD) Knoll Red.

Note: Drawer behind doors list pricing is as follows: 1=\$250

### **Application Notes**

Note: Within CAP, choose from five front accent colors for 6" drawer behind doors only. Drawer fronts are black unless specified otherwise.

Hanging rails and other accessories are not included and must be ordered separately. Hanging rails are included with 24" and 30" wide lateral drawers only. (See Tower Accessories for pricing and order entry information)

Half depth adjustable shelves and coat hooks may be ordered separately allowing the cupboard area of the 15", 24" and 30" wide towers to support binders as well as shorter coats. (See Tower Accessories for pricing and order entry *information*)

#### Note: Veneer front towers are comprised of a steel case with wood veneer fronts and top.

Single door towers: Include (2) locks. Double door towers: Include (2) locks. Wardrobe towers: Include (3) locks. 15" wide Side Access Bookcase and Display towers: Include (1) lock. 24" wide Side Access Bookcase and Display towers: Include (2) locks

### **Critical Dimensions**

Dimensions under, w, d and h are actual to the nearest 1/16"

42", 50", 57" and 64" Tower Internal Dimensions

- Box and M drawer height: 45/16"
- Box and M drawer width: 121/16'
- Box and M drawer depth: 183/8"
- File drawer height: 9<sup>1</sup>/4" File drawer width: 12<sup>1</sup>/16" •
- •
- File drawer depth: 18<sup>3</sup>/8"
- Wide drawer height: 9%16" •
- Wide drawer width: 203/4"
- Wide drawer depth: 22 7/8"

Note: All towers are configured from the top down with standard combinations of box and file drawers.

description	type	W	d	h	lock	pattern no.	V1	V2
50" High tower with two file drawers and door	left hand	237/8"	23 <sup>1</sup> /2"	485/16″	Υ	RT3WSLH5024FFL	\$3,098.	\$3,404.
and wardrobe (left hand shown)	right hand	237/8"	23 <sup>1</sup> /2"	485/16"	Y	RT3WSRH5024FFL	3,098.	3,404.
50" High, tower with one single	left hand	237/8"	23 <sup>1</sup> /2"	485/16"	Y	RT3FSLH5024L	2,407.	2,656.
(full length door)(left hand shown)	right hand	23 7/8"	$23^{1}/2''$	485/16"	Y	RT3FSRH5024L	2,407.	2,656.

### **Order Code**

Example:	RT3SLH5724FFL-VC 113
RT3	Series 2 Veneer Front
S	Single Door
LH	Left Hand Access
57	57″ High
24	24" Wide
F	File Drawer
F	File Drawer
L	Locking
VC	Front Finish Medium
	Cherry
113	Case Finish Dark Grey

### **Specification Information**

For non-locking towers, deduct \$60 from the list price for single and double door units or \$75 for units with wardrobe. Subtitute the "L" suffix with a "N" within the pattern number to designate a non-locking unit, example (RT3SLH6424BBFN) "M" drawers consisting of a box drawer body with a file drawer head are available by substituting any two "B" or any one "F" character within the pattern number, example (RT3SLH6424MFN). Multiple "M" drawers may be specified providing they equal the total modules available.

A 6" drawer, behind a cupboard door is available by adding the numeral 1 to the end of the pattern number, example (RT3SLH6424BBFL1)

Note: 6" drawer behind doors are not available within the wardrobe portion of towers. Drawers behind doors can be specified with fronts painted in one of 6 accent colors. If an accent color is not selected the fronts will be painted black. Accent colors include, (MEY) Memo Yellow, (MRG) Marine Grey, (SFG) Seafoam Green, (REG) Robbins Egg Blue, (SSP) Sunset Pink and (KRD) Knoll Red.

Note: Drawer behind doors list pricing is as follows: 1=\$250

#### **Application Notes**

Note: Within CAP, choose from five front accent colors for 6" drawer behind doors only. Drawer fronts are black unless specified otherwise.

Hanging rails and other accessories are not included and must be ordered separately. Hanging rails are included with 24" and 30" wide lateral drawers only. (See Tower Accessories for pricing and order entry information)

Half depth adjustable shelves and coat hooks may be ordered separately allowing the cupboard area of the 15", 24" and 30" wide towers to support binders as well as shorter coats. (See Tower Accessories for pricing and order entry *information*)

#### Note: Veneer front towers are comprised of a steel case with wood veneer fronts and top.

Single door towers: Include (2) locks. Double door towers: Include (2) locks. Wardrobe towers: Include (3) locks. 15" wide Side Access Bookcase and Display towers: Include (1) lock. 24" wide Side Access Bookcase and Display towers: Include (2) locks

### **Critical Dimensions**

Dimensions under, w, d and h are actual to the nearest 1/16"

42", 50", 57" and 64" Tower Internal Dimensions

- Box and M drawer height: 45/16"
- Box and M drawer width: 121/16'
- Box and M drawer depth: 183/8"
- File drawer height: 9<sup>1</sup>/4" File drawer width: 12<sup>1</sup>/16" •
- •
- File drawer depth: 18<sup>3</sup>/8"
- Wide drawer height: 9%16" •
- Wide drawer width: 203/4"
- Wide drawer depth: 22%

Note: All towers are configured from the top down with standard combinations of box and file drawers.

237/8"

description	type	W	d	h	lock	pattern no.	V1	V2
57" High Double Door tower with one wide drawer	by addin	g a " <b>G</b> " betw	een the 4th a	nd 5th charac	eter of the pa	<b>RT3D5724WL</b> a a grommet option locate (ttern number, example (I net will also receive AV h	RT3D <b>G</b> 6424WL). A	

563/16"

 $23^{1/2''}$ 

57" High Double Door tower with two wide
drawers

24" and 30" wide double door cabinets may be ordered with a grommet option located in the back of the case
by adding a "G" between the 4th and 5th character of the pattern number, example (RT3DG6424WL). Add
\$100 for this option. Note, by adding a "G" option, the cabinet will also receive AV hinged doors.

Υ

RT3D5724WWL

#### **Order Code**

RT3SLH5724FFL-VC 113
Series 2 Veneer Front
Single Door
Left Hand Access
57″ High
24" Wide
File Drawer
File Drawer
Locking
Front Finish Medium
Cherry
Case Finish Dark Grey

### **Specification Information**

For non-locking towers, deduct \$60 from the list price for single and double door units or \$75 for units with wardrobe. Subtitute the "L" suffix with a "N" within the pattern number to designate a non-locking unit, example (RT3SLH6424BBFN) "M" drawers consisting of a box drawer body with a file drawer head are available by substituting any two "B" or any one "F" character within the pattern number, example (RT3SLH6424MFN). Multiple "M" drawers may be specified providing they equal the total modules available.

A 6" drawer, behind a cupboard door is available by adding the numeral 1 to the end of the pattern number, example (RT3SLH6424BBFL1)

Note: 6" drawer behind doors are not available within the wardrobe portion of towers. Drawers behind doors can be specified with fronts painted in one of 6 accent colors. If an accent color is not selected the fronts will be painted black. Accent colors include, (MEY) Memo Yellow, (MRG) Marine Grey, (SFG) Seafoam Green, (REG) Robbins Egg Blue, (SSP) Sunset Pink and (KRD) Knoll Red.

Note: Drawer behind doors list pricing is as follows: 1=\$250

### **Application Notes**

Note: Within CAP, choose from five front accent colors for 6" drawer behind doors only. Drawer fronts are black unless specified otherwise.

Hanging rails and other accessories are not included and must be ordered separately. Hanging rails are included with 24" and 30" wide lateral drawers only. (See Tower Accessories for pricing and order entry information)

Half depth adjustable shelves and coat hooks may be ordered separately allowing the cupboard area of the 15", 24" and 30" wide towers to support binders as well as shorter coats. (See Tower Accessories for pricing and order entry *information*)

#### Note: Veneer front towers are comprised of a steel case with wood veneer fronts and top.

Single door towers: Include (2) locks. Double door towers: Include (2) locks. Wardrobe towers: Include (3) locks. 15" wide Side Access Bookcase and Display towers: Include (1) lock. 24" wide Side Access Bookcase and Display towers: Include (2) locks

### **Critical Dimensions**

Dimensions under, w, d and h are actual to the nearest 1/16"

3,867.

4,254.

42", 50", 57" and 64" Tower Internal Dimensions

- Box and M drawer height: 45/16"
- Box and M drawer width: 121/16'
- Box and M drawer depth: 183/8"
- File drawer height: 9<sup>1</sup>/4" File drawer width: 12<sup>1</sup>/16" •
- •
- File drawer depth: 18<sup>3</sup>/8"
- Wide drawer height: 9%16"
- Wide drawer width: 203/4"
- Wide drawer depth: 22 7/8"

Note: All towers are configured from the top down with standard combinations of box and file drawers.

description	type	W	d	h	lock	pattern no.	V1	V2
57" High Single Door tower with two wide	left hand	237/8″	23 <sup>1</sup> /2″	56³/16″	Y	RT3SLH5724WWL	\$3,136.	\$3,450.
drawers (left hand shown)	right hand	237/8"	$23^{1/2''}$	56 <sup>3</sup> /16"	Y	RT3SRH5724WWL	3,136.	3,450.
57" High Single Door tower with wide drawer (left	left hand	237/8"	23 <sup>1</sup> /2"	56³/16″	Y	RT3SLH5724WL	2,596.	2,854.
hand shown)	right hand	237/8"	$23^{1/2''}$	56 <sup>3</sup> /16"	Y	RT3SRH5724WL	2,596.	2,854.
	i							

### **Order Code**

Example:	RT3SLH5724FFL-VC 113
RT3	Series 2 Veneer Front
S	Single Door
LH	Left Hand Access
57	57″ High
24	24" Wide
F	File Drawer
F	File Drawer
L	Locking
VC	Front Finish Medium
	Cherry
113	Case Finish Dark Grey

### **Specification Information**

For non-locking towers, deduct \$60 from the list price for single and double door units or \$75 for units with wardrobe. Subtitute the "L" suffix with a "N" within the pattern number to designate a non-locking unit, example (RT3SLH6424BBFN) "M" drawers consisting of a box drawer body with a file drawer head are available by substituting any two "B" or any one "F" character within the pattern number, example (RT3SLH6424MFN). Multiple "M" drawers may be specified providing they equal the total modules available.

A 6" drawer, behind a cupboard door is available by adding the numeral 1 to the end of the pattern number, example (RT3SLH6424BBFL1)

Note: 6" drawer behind doors are not available within the wardrobe portion of towers. Drawers behind doors can be specified with fronts painted in one of 6 accent colors. If an accent color is not selected the fronts will be painted black. Accent colors include, (MEY) Memo Yellow, (MRG) Marine Grey, (SFG) Seafoam Green, (REG) Robbins Egg Blue, (SSP) Sunset Pink and (KRD) Knoll Red.

Note: Drawer behind doors list pricing is as follows: 1=\$250

### **Application Notes**

Note: Within CAP, choose from five front accent colors for 6" drawer behind doors only. Drawer fronts are black unless specified otherwise.

Hanging rails and other accessories are not included and must be ordered separately. Hanging rails are included with 24" and 30" wide lateral drawers only. (See Tower Accessories for pricing and order entry information)

Half depth adjustable shelves and coat hooks may be ordered separately allowing the cupboard area of the 15", 24" and 30" wide towers to support binders as well as shorter coats. (See Tower Accessories for pricing and order entry *information*)

#### Note: Veneer front towers are comprised of a steel case with wood veneer fronts and top.

Single door towers: Include (2) locks. Double door towers: Include (2) locks. Wardrobe towers: Include (3) locks. 15" wide Side Access Bookcase and Display towers: Include (1) lock. 24" wide Side Access Bookcase and Display towers: Include (2) locks

### **Critical Dimensions**

Dimensions under, w, d and h are actual to the nearest 1/16"

42", 50", 57" and 64" Tower Internal Dimensions

- Box and M drawer height: 45/16"
- Box and M drawer width: 121/16'
- Box and M drawer depth: 183/8"
- File drawer height: 9<sup>1</sup>/4" File drawer width: 12<sup>1</sup>/16" •
- •
- File drawer depth: 18<sup>3</sup>/8"
- Wide drawer height: 9%16" •
- Wide drawer width: 203/4"
- Wide drawer depth: 22%

Note: All towers are configured from the top down with standard combinations of box and file drawers.

description	type	w	d	h	lock	pattern no.	V1	V2
57" High tower with one box and two file drawers	left hand	23 7/8"	$23^{1}/2''$	56³/16″	Y	RT3WSLH5724BFFL	\$3,757.	\$4,134.
and door and wardrobe (left hand shown)	right hand	23 7/8"	$23^{1/2''}$	56³/16"	Y	RT3WSRH5724BFFL	3,757.	4,134.
57" High tower with three file drawers and door	left hand	23 7/8"	231/2"	56³/16″	Y	RT3WSLH5724FFFL	3,755.	4,131.
and wardrobe (left hand shown)	right hand	23 7/8"	$23^{1/2''}$	56 <sup>3</sup> /16"	Y	RT3WSRH5724FFFL	3,755.	4,131.
					-		,	



### **Order Code**

Example:	RT3SLH5724FFL-VC 113
RT3	Series 2 Veneer Front
S	Single Door
LH	Left Hand Access
57	57″ High
24	24" Wide
F	File Drawer
F	File Drawer
L	Locking
VC	Front Finish Medium
	Cherry
113	Case Finish Dark Grey

### **Specification Information**

For non-locking towers, deduct \$60 from the list price for single and double door units or \$75 for units with wardrobe. Subtitute the "L" suffix with a "N" within the pattern number to designate a non-locking unit, example (RT3SLH6424BBFN) "M" drawers consisting of a box drawer body with a file drawer head are available by substituting any two "B" or any one "F" character within the pattern number, example (RT3SLH6424MFN). Multiple "M" drawers may be specified providing they equal the total modules available.

A 6" drawer, behind a cupboard door is available by adding the numeral 1 to the end of the pattern number, example (RT3SLH6424BBFL1)

Note: 6" drawer behind doors are not available within the wardrobe portion of towers. Drawers behind doors can be specified with fronts painted in one of 6 accent colors. If an accent color is not selected the fronts will be painted black. Accent colors include, (MEY) Memo Yellow, (MRG) Marine Grey, (SFG) Seafoam Green, (REG) Robbins Egg Blue, (SSP) Sunset Pink and (KRD) Knoll Red.

Note: Drawer behind doors list pricing is as follows: 1=\$250

### **Application Notes**

Note: Within CAP, choose from five front accent colors for 6" drawer behind doors only. Drawer fronts are black unless specified otherwise.

Hanging rails and other accessories are not included and must be ordered separately. Hanging rails are included with 24" and 30" wide lateral drawers only. (See Tower Accessories for pricing and order entry information)

Half depth adjustable shelves and coat hooks may be ordered separately allowing the cupboard area of the 15", 24" and 30" wide towers to support binders as well as shorter coats. (See Tower Accessories for pricing and order entry *information*)

#### Note: Veneer front towers are comprised of a steel case with wood veneer fronts and top.

Single door towers: Include (2) locks. Double door towers: Include (2) locks. Wardrobe towers: Include (3) locks. 15" wide Side Access Bookcase and Display towers: Include (1) lock. 24" wide Side Access Bookcase and Display towers: Include (2) locks

### **Critical Dimensions**

Dimensions under, w, d and h are actual to the nearest 1/16"

42", 50", 57" and 64" Tower Internal Dimensions

- Box and M drawer height: 45/16"
- Box and M drawer width: 121/16'
- Box and M drawer depth: 183/8"
- File drawer height: 9<sup>1</sup>/4" File drawer width: 12<sup>1</sup>/16" •
- •
- File drawer depth: 18<sup>3</sup>/8"
- Wide drawer height: 9%16" •
- Wide drawer width: 203/4"
- Wide drawer depth: 22 7/8"

Note: All towers are configured from the top down with standard combinations of box and file drawers.

description	type	w	d	h	lock	pattern no.	V1	V2
57″ High tower with two box and one file drawer	left hand	237/8"	$23^{1}/2''$	56³/16″	Υ	RT3WSLH5724BBFL	\$3,766.	\$4,139.
and door and wardrobe (left hand shown)	right hand	237/8"	23 <sup>1</sup> /2"	56³/16″	Y	RT3WSRH5724BBFL	3,766.	4,139.
57" High tower with two box and two file drawers	left hand	237/8"	$23^{1}/2''$	56³/16"	Y	RT3WSLH5724BBFFL	4,091.	4,501.
and door and wardrobe (left hand shown)	right hand	237/8"	$23^{1/2''}$	56³/16"	Y	RT3WSRH5724BBFFL	4,091.	4,501.
	right hand	23 '/8"	23 1/2"	50 716	Ĭ	KIJWƏKHƏ/24BBFFL	4,091.	4,50

### **Order Code**

Example:	RT3SLH5724FFL-VC 113
RT3	Series 2 Veneer Front
S	Single Door
LH	Left Hand Access
57	57″ High
24	24" Wide
F	File Drawer
F	File Drawer
L	Locking
VC	Front Finish Medium
	Cherry
113	Case Finish Dark Grey

### **Specification Information**

For non-locking towers, deduct \$60 from the list price for single and double door units or \$75 for units with wardrobe. Subtitute the "L" suffix with a "N" within the pattern number to designate a non-locking unit, example (RT3SLH6424BBFN) "M" drawers consisting of a box drawer body with a file drawer head are available by substituting any two "B" or any one "F" character within the pattern number, example (RT3SLH6424MFN). Multiple "M" drawers may be specified providing they equal the total modules available.

A 6" drawer, behind a cupboard door is available by adding the numeral 1 to the end of the pattern number, example (RT3SLH6424BBFL1)

Note: 6" drawer behind doors are not available within the wardrobe portion of towers. Drawers behind doors can be specified with fronts painted in one of 6 accent colors. If an accent color is not selected the fronts will be painted black. Accent colors include, (MEY) Memo Yellow, (MRG) Marine Grey, (SFG) Seafoam Green, (REG) Robbins Egg Blue, (SSP) Sunset Pink and (KRD) Knoll Red.

Note: Drawer behind doors list pricing is as follows: 1=\$250

### **Application Notes**

Note: Within CAP, choose from five front accent colors for 6" drawer behind doors only. Drawer fronts are black unless specified otherwise.

Hanging rails and other accessories are not included and must be ordered separately. Hanging rails are included with 24" and 30" wide lateral drawers only. (See Tower Accessories for pricing and order entry information)

Half depth adjustable shelves and coat hooks may be ordered separately allowing the cupboard area of the 15", 24" and 30" wide towers to support binders as well as shorter coats. (See Tower Accessories for pricing and order entry *information*)

#### Note: Veneer front towers are comprised of a steel case with wood veneer fronts and top.

Single door towers: Include (2) locks. Double door towers: Include (2) locks. Wardrobe towers: Include (3) locks. 15" wide Side Access Bookcase and Display towers: Include (1) lock. 24" wide Side Access Bookcase and Display towers: Include (2) locks

### **Critical Dimensions**

Dimensions under, w, d and h are actual to the nearest 1/16"

42", 50", 57" and 64" Tower Internal Dimensions

- Box and M drawer height: 45/16"
- Box and M drawer width: 121/16'
- Box and M drawer depth: 183/8"
- File drawer height: 9<sup>1</sup>/4" File drawer width: 12<sup>1</sup>/16" •
- •
- File drawer depth: 18<sup>3</sup>/8"
- Wide drawer height: 9%16" •
- Wide drawer width: 203/4"
- Wide drawer depth: 22%

Note: All towers are configured from the top down with standard combinations of box and file drawers.

description	type	W	d	h	lock	pattern no.	V1	V2
57" High tower with two file drawers and door	left hand	23 %	$23^{1/2''}$	56³/16″	Y	RT3WSLH5724FFL	\$3,198.	\$3,513.
and wardrobe (left hand shown)	right hand	23 %	$23^{1/2''}$	56³/16″	Y	RT3WSRH5724FFL	3,198.	3,513.

#### **Order Code**

Example:	RT3SLH5724FFL-VC 113
RT3	Series 2 Veneer Front
S	Single Door
LH	Left Hand Access
57	57" High
24	24" Wide
F	File Drawer
F	File Drawer
L	Locking
VC	Front Finish Medium
	Cherry
113	Case Finish Dark Grey

### **Specification Information**

For non-locking towers, deduct \$60 from the list price for single and double door units or \$75 for units with wardrobe. Subtitute the "L" suffix with a "N" within the pattern number to designate a non-locking unit, example (RT3SLH6424BBFN) "M" drawers consisting of a box drawer body with a file drawer head are available by substituting any two "B" or any one "F" character within the pattern number, example (RT3SLH6424MFN). Multiple "M" drawers may be specified providing they equal the total modules available.

A 6" drawer, behind a cupboard door is available by adding the numeral 1 to the end of the pattern number, example (RT3SLH6424BBFL1)

Note: 6" drawer behind doors are not available within the wardrobe portion of towers. Drawers behind doors can be specified with fronts painted in one of 6 accent colors. If an accent color is not selected the fronts will be painted black. Accent colors include, (MEY) Memo Yellow, (MRG) Marine Grey, (SFG) Seafoam Green, (REG) Robbins Egg Blue, (SSP) Sunset Pink and (KRD) Knoll Red.

Note: Drawer behind doors list pricing is as follows: 1=\$250

### **Application Notes**

Note: Within CAP, choose from five front accent colors for 6" drawer behind doors only. Drawer fronts are black unless specified otherwise.

Hanging rails and other accessories are not included and must be ordered separately. Hanging rails are included with 24" and 30" wide lateral drawers only. (See Tower Accessories for pricing and order entry information)

Half depth adjustable shelves and coat hooks may be ordered separately allowing the cupboard area of the 15", 24" and 30" wide towers to support binders as well as shorter coats. (See Tower Accessories for pricing and order entry *information*)

#### Note: Veneer front towers are comprised of a steel case with wood veneer fronts and top.

Single door towers: Include (2) locks. Double door towers: Include (2) locks. Wardrobe towers: Include (3) locks. 15" wide Side Access Bookcase and Display towers: Include (1) lock. 24" wide Side Access Bookcase and Display towers: Include (2) locks

#### **Critical Dimensions**

Dimensions under, w, d and h are actual to the nearest 1/16"

42", 50", 57" and 64" Tower Internal Dimensions

- Box and M drawer height: 45/16"
- Box and M drawer width: 121/16'
- Box and M drawer depth: 183/8" •
- File drawer height: 9<sup>1</sup>/4" File drawer width: 12<sup>1</sup>/16" •
- •
- File drawer depth: 18<sup>3</sup>/8"
- Wide drawer height: 9%16" •
- Wide drawer width: 203/4"
- Wide drawer depth: 22%

Note: All towers are configured from the top down with standard combinations of box and file drawers.

description	type	w	d	h	lock	pattern no.	V1	V2
57″ High, tower with one single (full length door)	left hand	23 7/8"	$23^{1/2''}$	56³/16″	Y	RT3FSLH5724L	\$2,488.	\$2,744.
(left hand shown)	right hand	237/8"	$23^{1/2''}$	56³/16″	Y	RT3FSRH5724L	2,488.	2,744.

### **Order Code**

Example:	RT3SLH5724FFL-VC 113
RT3	Series 2 Veneer Front
S	Single Door
LH	Left Hand Access
57	57″ High
24	24" Wide
F	File Drawer
F	File Drawer
L	Locking
VC	Front Finish Medium
	Cherry
113	Case Finish Dark Grey

### **Specification Information**

For non-locking towers, deduct \$60 from the list price for single and double door units or \$75 for units with wardrobe. Subtitute the "L" suffix with a "N" within the pattern number to designate a non-locking unit, example (RT3SLH6424BBFN) "M" drawers consisting of a box drawer body with a file drawer head are available by substituting any two "B" or any one "F" character within the pattern number, example (RT3SLH6424MFN). Multiple "M" drawers may be specified providing they equal the total modules available.

A 6" drawer, behind a cupboard door is available by adding the numeral 1 to the end of the pattern number, example (RT3SLH6424BBFL1)

Note: 6" drawer behind doors are not available within the wardrobe portion of towers. Drawers behind doors can be specified with fronts painted in one of 6 accent colors. If an accent color is not selected the fronts will be painted black. Accent colors include, (MEY) Memo Yellow, (MRG) Marine Grey, (SFG) Seafoam Green, (REG) Robbins Egg Blue, (SSP) Sunset Pink and (KRD) Knoll Red.

Note: Drawer behind doors list pricing is as follows: 1=\$250

### **Application Notes**

Note: Within CAP, choose from five front accent colors for 6" drawer behind doors only. Drawer fronts are black unless specified otherwise.

Hanging rails and other accessories are not included and must be ordered separately. Hanging rails are included with 24" and 30" wide lateral drawers only. (See Tower Accessories for pricing and order entry information)

Half depth adjustable shelves and coat hooks may be ordered separately allowing the cupboard area of the 15", 24" and 30" wide towers to support binders as well as shorter coats. (See Tower Accessories for pricing and order entry *information*)

#### Note: Veneer front towers are comprised of a steel case with wood veneer fronts and top.

Single door towers: Include (2) locks. Double door towers: Include (2) locks. Wardrobe towers: Include (3) locks. 15" wide Side Access Bookcase and Display towers: Include (1) lock. 24" wide Side Access Bookcase and Display towers: Include (2) locks

#### **Critical Dimensions**

Dimensions under, w, d and h are actual to the nearest 1/16"

42", 50", 57" and 64" Tower Internal Dimensions

- Box and M drawer height: 45/16"
- Box and M drawer width: 121/16'
- Box and M drawer depth: 183/8" •
- •
- File drawer height: 9<sup>1</sup>/4" File drawer width: 12<sup>1</sup>/16" •
- File drawer depth: 18<sup>3</sup>/8"
- Wide drawer height: 9%16" •
- Wide drawer width: 203/4"
- Wide drawer depth: 22%

Note: All towers are configured from the top down with standard combinations of box and file drawers.

description	type	W	d	h	lock	pattern no.	V1	V2
57″ High, tower with wardrobe/cabinet	left hand	23 7/8"	23 <sup>1</sup> /2"	56³/16″	Y	RT3FWSLH5724L	\$3,163.	\$3,488.
(full length door) (Left hand shown)	right hand	237/8"	23 <sup>1</sup> /2"	56 <sup>3</sup> /16"	Υ	RT3FWSRH5724L	3,163.	3,488.

### **Order Code**

Example:	RT3SLH5724FFL-VC 113
RT3	Series 2 Veneer Front
S	Single Door
LH	Left Hand Access
57	57" High
24	24" Wide
F	File Drawer
F	File Drawer
L	Locking
VC	Front Finish Medium
	Cherry
113	Case Finish Dark Grey

### **Specification Information**

For non-locking towers, deduct \$60 from the list price for single and double door units or \$75 for units with wardrobe. Subtitute the "L" suffix with a "N" within the pattern number to designate a non-locking unit, example (RT3SLH6424BBFN) "M" drawers consisting of a box drawer body with a file drawer head are available by substituting any two "B" or any one "F" character within the pattern number, example (RT3SLH6424MFN). Multiple "M" drawers may be specified providing they equal the total modules available.

A 6" drawer, behind a cupboard door is available by adding the numeral 1 to the end of the pattern number, example (RT3SLH6424BBFL1)

Note: 6" drawer behind doors are not available within the wardrobe portion of towers. Drawers behind doors can be specified with fronts painted in one of 6 accent colors. If an accent color is not selected the fronts will be painted black. Accent colors include, (MEY) Memo Yellow, (MRG) Marine Grey, (SFG) Seafoam Green, (REG) Robbins Egg Blue, (SSP) Sunset Pink and (KRD) Knoll Red.

Note: Drawer behind doors list pricing is as follows: 1=\$250

### **Application Notes**

Note: Within CAP, choose from five front accent colors for 6" drawer behind doors only. Drawer fronts are black unless specified otherwise.

Hanging rails and other accessories are not included and must be ordered separately. Hanging rails are included with 24" and 30" wide lateral drawers only. (See Tower Accessories for pricing and order entry information)

Half depth adjustable shelves and coat hooks may be ordered separately allowing the cupboard area of the 15", 24" and 30" wide towers to support binders as well as shorter coats. (See Tower Accessories for pricing and order entry *information*)

#### Note: Veneer front towers are comprised of a steel case with wood veneer fronts and top.

Single door towers: Include (2) locks. Double door towers: Include (2) locks. Wardrobe towers: Include (3) locks. 15" wide Side Access Bookcase and Display towers: Include (1) lock. 24" wide Side Access Bookcase and Display towers: Include (2) locks

#### **Critical Dimensions**

Dimensions under, w, d and h are actual to the nearest 1/16"

42", 50", 57" and 64" Tower Internal Dimensions

- Box and M drawer height: 45/16"
- Box and M drawer width: 121/16'
- Box and M drawer depth: 183/8" •
- File drawer height: 9<sup>1</sup>/4" File drawer width: 12<sup>1</sup>/16" •
- •
- File drawer depth: 18<sup>3</sup>/8"
- Wide drawer height: 9%16" •
- Wide drawer width: 203/4"
- Wide drawer depth: 22%

Note: All towers are configured from the top down with standard combinations of box and file drawers.

description	type	w	d	h	lock	pattern no.	V1	V2
57" High, tower with two box and one file drawer	left hand	23 7/8"	$23^{1}/2''$	56³/16″	Y	RT3FWSFLH5724BBFL	\$3,766.	\$4,139.
and door and wardrobe (Left hand shown)	right hand	23 7/8"	$23^{1/2''}$	56³/16″	Y	RT3FWSFRH5724BBFL	3,766.	4,139.
57" High, tower with two file drawers and door	left hand	23 7/8"	231/2"	56 <sup>3</sup> /16"	Y	RT3FWSFLH5724FFL	3,198.	3,513.
and wardrobe (Left hand shown)	right hand	23 7/8"	23 <sup>1</sup> /2"	56 <sup>3</sup> /16"	Υ	RT3FWSFRH5724FFL	3,198.	3,513.

### **Order Code**

Example:	RT3SLH5724FFL-VC 113
RT3	Series 2 Veneer Front
S	Single Door
LH	Left Hand Access
57	57″ High
24	24" Wide
F	File Drawer
F	File Drawer
L	Locking
VC	Front Finish Medium
	Cherry
113	Case Finish Dark Grey

### **Specification Information**

For non-locking towers, deduct \$60 from the list price for single and double door units or \$75 for units with wardrobe. Subtitute the "L" suffix with a "N" within the pattern number to designate a non-locking unit, example (RT3SLH6424BBFN) "M" drawers consisting of a box drawer body with a file drawer head are available by substituting any two "B" or any one "F" character within the pattern number, example (RT3SLH6424MFN). Multiple "M" drawers may be specified providing they equal the total modules available.

A 6" drawer, behind a cupboard door is available by adding the numeral 1 to the end of the pattern number, example (RT3SLH6424BBFL1)

Note: 6" drawer behind doors are not available within the wardrobe portion of towers. Drawers behind doors can be specified with fronts painted in one of 6 accent colors. If an accent color is not selected the fronts will be painted black. Accent colors include, (MEY) Memo Yellow, (MRG) Marine Grey, (SFG) Seafoam Green, (REG) Robbins Egg Blue, (SSP) Sunset Pink and (KRD) Knoll Red.

Note: Drawer behind doors list pricing is as follows: 1=\$250

### **Application Notes**

Note: Within CAP. choose from five front accent colors for 6" drawer behind doors only. Drawer fronts are black unless specified otherwise.

Hanging rails and other accessories are not included and must be ordered separately. Hanging rails are included with 24" and 30" wide lateral drawers only. (See Tower Accessories for pricing and order entry information)

Half depth adjustable shelves and coat hooks may be ordered separately allowing the cupboard area of the 15", 24" and 30" wide towers to support binders as well as shorter coats. (See Tower Accessories for pricing and order entry *information*)

#### Note: Veneer front towers are comprised of a steel case with wood veneer fronts and top.

Single door towers: Include (2) locks. Double door towers: Include (2) locks. Wardrobe towers: Include (3) locks. 15" wide Side Access Bookcase and Display towers: Include (1) lock. 24" wide Side Access Bookcase and Display towers: Include (2) locks

### **Critical Dimensions**

Dimensions under, w, d and h are actual to the nearest 1/16"

42", 50", 57" and 64" Tower Internal Dimensions

- Box and M drawer height: 45/16"
- Box and M drawer width: 121/16' .
- Box and M drawer depth: 183/8" •
- File drawer height: 9<sup>1</sup>/4" File drawer width: 12<sup>1</sup>/16" •
- •
- File drawer depth: 18<sup>3</sup>/8"
- Wide drawer height: 9%16" •
- Wide drawer width: 203/4"
- Wide drawer depth: 22%

Note: All towers are configured from the top down with standard combinations of box and file drawers.

description	type	W	d	h	lock	pattern no.	V1	V2
64" High Double Door tower with one wide drawer	by adding	g a " <b>G</b> " betv	veen the 4th a	nd 5th charac	eter of the pa	<b>RT3D6424WL</b> n a grommet option locate attern number, example (F net will also receive AV h	RT3D <b>G</b> 6424WL). A	

63 5/16"

23<sup>1</sup>/2"

237/8"

draw	ers
K	$\geq$

64" High Double Door tower with two wide

24" and 30" wide double door cabinets may be ordered with a grommet option located in the back of the case by adding a "G" between the 4th and 5th character of the pattern number, example (RT3DG6424WL). Add \$100 for this option. Note, by adding a "G" option, the cabinet will also receive AV hinged doors.

Y

RT3D6424WWL

#### **Order Code**

Example:	RT3SLH5724FFL-VC 113
RT3	Series 2 Veneer Front
S	Single Door
LH	Left Hand Access
57	57" High
24	24" Wide
F	File Drawer
F	File Drawer
L	Locking
VC	Front Finish Medium
	Cherry
113	Case Finish Dark Grey

### **Specification Information**

For non-locking towers, deduct \$60 from the list price for single and double door units or \$75 for units with wardrobe. Subtitute the "L" suffix with a "N" within the pattern number to designate a non-locking unit, example (RT3SLH6424BBFN) "M" drawers consisting of a box drawer body with a file drawer head are available by substituting any two "B" or any one "F" character within the pattern number, example (RT3SLH6424MFN). Multiple "M" drawers may be specified providing they equal the total modules available.

A 6" drawer, behind a cupboard door is available by adding the numeral 1 to the end of the pattern number, example (RT3SLH6424BBFL1)

Note: 6" drawer behind doors are not available within the wardrobe portion of towers. Drawers behind doors can be specified with fronts painted in one of 6 accent colors. If an accent color is not selected the fronts will be painted black. Accent colors include, (MEY) Memo Yellow, (MRG) Marine Grey, (SFG) Seafoam Green, (REG) Robbins Egg Blue, (SSP) Sunset Pink and (KRD) Knoll Red.

Note: Drawer behind doors list pricing is as follows: 1=\$250

### **Application Notes**

Note: Within CAP, choose from five front accent colors for 6" drawer behind doors only. Drawer fronts are black unless specified otherwise.

Hanging rails and other accessories are not included and must be ordered separately. Hanging rails are included with 24" and 30" wide lateral drawers only. (See Tower Accessories for pricing and order entry information)

Half depth adjustable shelves and coat hooks may be ordered separately allowing the cupboard area of the 15", 24" and 30" wide towers to support binders as well as shorter coats. (See Tower Accessories for pricing and order entry information)

#### Note: Veneer front towers are comprised of a steel case with wood veneer fronts and top.

Single door towers: Include (2) locks. Double door towers: Include (2) locks. Wardrobe towers: Include (3) locks. 15" wide Side Access Bookcase and Display towers: Include (1) lock. 24" wide Side Access Bookcase and Display towers: Include (2) locks

**Critical Dimensions** 

Dimensions under, w, d and h are actual to the nearest 1/16"

3,963.

4,360.

42", 50", 57" and 64" Tower Internal Dimensions

- Box and M drawer height: 45/16" ٠
- Box and M drawer width: 121/16'
- Box and M drawer depth: 183/8"
- File drawer height: 9<sup>1</sup>/4" File drawer width: 12<sup>1</sup>/16" •
- •
- File drawer depth: 18<sup>3</sup>/8"
- Wide drawer height: 9%16"
- Wide drawer width: 203/4"
- Wide drawer depth: 22%

Note: All towers are configured from the top down with standard combinations of box and file drawers.

description	type	W	d	h	lock	pattern no.	V1	V2
64" High Single Door tower with two wide	left hand	23 7/8"	$23^{1}/2''$	635/16"	Y	RT3SLH6424WWL	\$3,157.	\$3,474.
drawers (left hand shown)	right hand	237/8"	$23^{1/2''}$	635/16"	Y	RT3SRH6424WWL	3,157.	3,474.
64" High Single Door tower with wide drawer (left	left hand	237/8"	23 1/2"	635/16"	Y	RT3SLH6424WL	2,663.	2,930.
hand shown)	right hand	237/8"	$23^{1/2''}$	63 5/16"	Y	RT3SRH6424WL	2,663.	2,930.

### **Order Code**

Example:	RT3SLH5724FFL-VC 113
RT3	Series 2 Veneer Front
S	Single Door
LH	Left Hand Access
57	57″ High
24	24" Wide
F	File Drawer
F	File Drawer
L	Locking
VC	Front Finish Medium
	Cherry
113	Case Finish Dark Grey

### **Specification Information**

For non-locking towers, deduct \$60 from the list price for single and double door units or \$75 for units with wardrobe. Subtitute the "L" suffix with a "N" within the pattern number to designate a non-locking unit, example (RT3SLH6424BBFN) "M" drawers consisting of a box drawer body with a file drawer head are available by substituting any two "B" or any one "F" character within the pattern number, example (RT3SLH6424MFN). Multiple "M" drawers may be specified providing they equal the total modules available.

A 6" drawer, behind a cupboard door is available by adding the numeral 1 to the end of the pattern number, example (RT3SLH6424BBFL1)

Note: 6" drawer behind doors are not available within the wardrobe portion of towers. Drawers behind doors can be specified with fronts painted in one of 6 accent colors. If an accent color is not selected the fronts will be painted black. Accent colors include, (MEY) Memo Yellow, (MRG) Marine Grey, (SFG) Seafoam Green, (REG) Robbins Egg Blue, (SSP) Sunset Pink and (KRD) Knoll Red.

Note: Drawer behind doors list pricing is as follows: 1=\$250

### **Application Notes**

Note: Within CAP, choose from five front accent colors for 6" drawer behind doors only. Drawer fronts are black unless specified otherwise.

Hanging rails and other accessories are not included and must be ordered separately. Hanging rails are included with 24" and 30" wide lateral drawers only. (See Tower Accessories for pricing and order entry information)

Half depth adjustable shelves and coat hooks may be ordered separately allowing the cupboard area of the 15", 24" and 30" wide towers to support binders as well as shorter coats. (See Tower Accessories for pricing and order entry *information*)

#### Note: Veneer front towers are comprised of a steel case with wood veneer fronts and top.

Single door towers: Include (2) locks. Double door towers: Include (2) locks. Wardrobe towers: Include (3) locks. 15" wide Side Access Bookcase and Display towers: Include (1) lock. 24" wide Side Access Bookcase and Display towers: Include (2) locks

### **Critical Dimensions**

Dimensions under, w, d and h are actual to the nearest 1/16"

42", 50", 57" and 64" Tower Internal Dimensions

- Box and M drawer height: 45/16"
- Box and M drawer width: 121/16'
- Box and M drawer depth: 183/8"
- •
- File drawer height: 9<sup>1</sup>/4" File drawer width: 12<sup>1</sup>/16" •
- File drawer depth: 18<sup>3</sup>/8"
- Wide drawer height: 9%16" •
- Wide drawer width: 203/4"
- Wide drawer depth: 22%

Note: All towers are configured from the top down with standard combinations of box and file drawers.

type	W	d	h	lock	pattern no.	V1	V2
left hand	237/8"	23 <sup>1</sup> /2″	635/16"	Y	RT3WSLH6424FFFFL	\$4,232.	\$4,655.
right hand	237/8"	$23^{1/2''}$	635/16"	Y	RT3WSRH6424FFFFL	4,232.	4,655.
left hand	237/8"	$23^{1/2''}$	635/16"	Y	RT3WSLH6424BFFL	3,868.	4,252.
right hand	237/8"	$23^{1}/_{2}''$	63 5/16"	Y	RT3WSRH6424BFFL	3,868.	4,252.
-	left hand right hand	left hand         23 7/8"           right hand         23 7/8"           left hand         23 7/8"	left hand         23 7/8"         23 1/2"           right hand         23 7/8"         23 1/2"           left hand         23 7/8"         23 1/2"	left hand $237/8''$ $234/2''$ $635/16''$ right hand $237/8''$ $234/2''$ $635/16''$ left hand $237/8''$ $234/2''$ $635/16''$	left hand $237/8''$ $231/2''$ $635/16''$ Y         right hand $237/8''$ $2342''$ $635/16''$ Y         left hand $237/8''$ $2342''$ $635/16''$ Y	Information         Information <thinformation< th=""> <thinformation< th=""></thinformation<></thinformation<>	International operation         International



### **Order Code**

Example:	RT3SLH5724FFL-VC 113
RT3	Series 2 Veneer Front
S	Single Door
LH	Left Hand Access
57	57″ High
24	24" Wide
F	File Drawer
F	File Drawer
L	Locking
VC	Front Finish Medium
	Cherry
113	Case Finish Dark Grey

### **Specification Information**

For non-locking towers, deduct \$60 from the list price for single and double door units or \$75 for units with wardrobe. Subtitute the "L" suffix with a "N" within the pattern number to designate a non-locking unit, example (RT3SLH6424BBFN) "M" drawers consisting of a box drawer body with a file drawer head are available by substituting any two "B" or any one "F" character within the pattern number, example (RT3SLH6424MFN). Multiple "M" drawers may be specified providing they equal the total modules available.

A 6" drawer, behind a cupboard door is available by adding the numeral 1 to the end of the pattern number, example (RT3SLH6424BBFL1)

Note: 6" drawer behind doors are not available within the wardrobe portion of towers. Drawers behind doors can be specified with fronts painted in one of 6 accent colors. If an accent color is not selected the fronts will be painted black. Accent colors include, (MEY) Memo Yellow, (MRG) Marine Grey, (SFG) Seafoam Green, (REG) Robbins Egg Blue, (SSP) Sunset Pink and (KRD) Knoll Red.

Note: Drawer behind doors list pricing is as follows: 1=\$250

### **Application Notes**

Note: Within CAP, choose from five front accent colors for 6" drawer behind doors only. Drawer fronts are black unless specified otherwise.

Hanging rails and other accessories are not included and must be ordered separately. Hanging rails are included with 24" and 30" wide lateral drawers only. (See Tower Accessories for pricing and order entry information)

Half depth adjustable shelves and coat hooks may be ordered separately allowing the cupboard area of the 15", 24" and 30" wide towers to support binders as well as shorter coats. (See Tower Accessories for pricing and order entry *information*)

#### Note: Veneer front towers are comprised of a steel case with wood veneer fronts and top.

Single door towers: Include (2) locks. Double door towers: Include (2) locks. Wardrobe towers: Include (3) locks. 15" wide Side Access Bookcase and Display towers: Include (1) lock. 24" wide Side Access Bookcase and Display towers: Include (2) locks

Critical Dimensions
---------------------

Dimensions under, w. d and h are actual to the nearest 1/16'

42", 50", 57" and 64" Tower Internal Dimensions

- Box and M drawer height: 45/16" ٠
- Box and M drawer width: 121/16'
- Box and M drawer depth: 183/8" •
- File drawer height: 9<sup>1</sup>/4" File drawer width: 12<sup>1</sup>/16" •
- •
- File drawer depth: 18<sup>3</sup>/8"
- Wide drawer height: 9%16" •
- Wide drawer width: 203/4"
- Wide drawer depth: 22%

Note: All towers are configured from the top down with standard combinations of box and file drawers.

description	type	W	d	h	lock	pattern no.	V1	V2
64" High tower with three file drawers and door	left hand	237/8"	23 <sup>1</sup> /2"	63 5/16"	Υ	RT3WSLH6424FFFL	\$3,844.	\$4,228.
and wardrobe (left hand shown)	right hand	237/8"	$23^{1/2''}$	63 5/16"	Y	RT3WSRH6424FFFL	3,844.	4,228.
64" High tower with two box and one file drawer	left hand	237/8"	23 1/2"	63 5/16"	Y	RT3WSLH6424BBFL	3,776.	4,150.
and door and wardrobe (left hand shown)	right hand	237/8"	23 <sup>1</sup> /2"	63 <sup>5</sup> /16"	Y	RT3WSRH6424BBFL	3,776.	4,150.
	right hand	23 78	23 /2	03 716	1	KIJWSKN0424BBFL	5,770.	4,13

### **Order Code**

Example:	RT3SLH5724FFL-VC 113
RT3	Series 2 Veneer Front
S	Single Door
LH	Left Hand Access
57	57″ High
24	24" Wide
F	File Drawer
F	File Drawer
L	Locking
VC	Front Finish Medium
	Cherry
113	Case Finish Dark Grey

### **Specification Information**

For non-locking towers, deduct \$60 from the list price for single and double door units or \$75 for units with wardrobe. Subtitute the "L" suffix with a "N" within the pattern number to designate a non-locking unit, example (RT3SLH6424BBFN) "M" drawers consisting of a box drawer body with a file drawer head are available by substituting any two "B" or any one "F" character within the pattern number, example (RT3SLH6424MFN). Multiple "M" drawers may be specified providing they equal the total modules available.

A 6" drawer, behind a cupboard door is available by adding the numeral 1 to the end of the pattern number, example (RT3SLH6424BBFL1)

Note: 6" drawer behind doors are not available within the wardrobe portion of towers. Drawers behind doors can be specified with fronts painted in one of 6 accent colors. If an accent color is not selected the fronts will be painted black. Accent colors include, (MEY) Memo Yellow, (MRG) Marine Grey, (SFG) Seafoam Green, (REG) Robbins Egg Blue, (SSP) Sunset Pink and (KRD) Knoll Red.

Note: Drawer behind doors list pricing is as follows: 1=\$250

### **Application Notes**

Note: Within CAP, choose from five front accent colors for 6" drawer behind doors only. Drawer fronts are black unless specified otherwise.

Hanging rails and other accessories are not included and must be ordered separately. Hanging rails are included with 24" and 30" wide lateral drawers only. (See Tower Accessories for pricing and order entry information)

Half depth adjustable shelves and coat hooks may be ordered separately allowing the cupboard area of the 15", 24" and 30" wide towers to support binders as well as shorter coats. (See Tower Accessories for pricing and order entry *information*)

#### Note: Veneer front towers are comprised of a steel case with wood veneer fronts and top.

Single door towers: Include (2) locks. Double door towers: Include (2) locks. Wardrobe towers: Include (3) locks. 15" wide Side Access Bookcase and Display towers: Include (1) lock. 24" wide Side Access Bookcase and Display towers: Include (2) locks

### **Critical Dimensions**

Dimensions under, w, d and h are actual to the nearest 1/16"

42", 50", 57" and 64" Tower Internal Dimensions

- Box and M drawer height: 45/16"
- Box and M drawer width: 121/16'
- Box and M drawer depth: 183/8"
- •
- File drawer height: 9<sup>1</sup>/4" File drawer width: 12<sup>1</sup>/16" •
- File drawer depth: 18<sup>3</sup>/8"
- Wide drawer height: 9%16" •
- Wide drawer width: 203/4"
- Wide drawer depth: 22%

Note: All towers are configured from the top down with standard combinations of box and file drawers.

type	W	d	h	lock	pattern no.	V1	V2
left hand	237/8″	23 <sup>1</sup> /2"	635/16"	Y	RT3WSLH6424BBFFL	\$4,175.	\$4,593.
right hand	237/8"	23 <sup>1</sup> /2"	635/16"	Y	RT3WSRH6424BBFFL	4,175.	4,593.
left hand	237/8"	23 <sup>1</sup> /2"	63 5/16"	Y	RT3WSLH6424FFL	3,238.	3,560.
right hand	237/8"	$23^{1}/2''$	635/16"	Y	RT3WSRH6424FFL	3,238.	3,560.
	left hand right hand left hand	left hand         23 7/8"           right hand         23 7/8"           left hand         23 7/8"	left hand         23 <sup>7</sup> /8"         23 <sup>1</sup> /2"           right hand         23 <sup>7</sup> /8"         23 <sup>1</sup> /2"           left hand         23 <sup>7</sup> /8"         23 <sup>1</sup> /2"	left hand         23 <sup>7</sup> /s"         23 <sup>1</sup> /2"         63 <sup>5</sup> /16"           right hand         23 <sup>7</sup> /s"         23 <sup>1</sup> /2"         63 <sup>5</sup> /16"           left hand         23 <sup>7</sup> /s"         23 <sup>1</sup> /2"         63 <sup>5</sup> /16"	left hand         23 <sup>7</sup> /8"         23 <sup>1</sup> /2"         63 <sup>5</sup> /16"         Y           right hand         23 <sup>7</sup> /8"         23 <sup>1</sup> /2"         63 <sup>5</sup> /16"         Y           left hand         23 <sup>7</sup> /8"         23 <sup>1</sup> /2"         63 <sup>5</sup> /16"         Y	Internal         23 <sup>7</sup> /8"         23 <sup>1</sup> /2"         63 <sup>5</sup> /16"         Y         RT3WSLH6424BBFFL           right hand         23 <sup>7</sup> /8"         23 <sup>1</sup> /2"         63 <sup>5</sup> /16"         Y         RT3WSRH6424BBFFL           left hand         23 <sup>7</sup> /8"         23 <sup>1</sup> /2"         63 <sup>5</sup> /16"         Y         RT3WSRH6424BBFFL           left hand         23 <sup>7</sup> /8"         23 <sup>1</sup> /2"         63 <sup>5</sup> /16"         Y         RT3WSRH6424BBFFL	Interview       Interview       Interview         left hand       23 <sup>7</sup> /8"       23 <sup>1</sup> /2"       63 <sup>5</sup> /16"       Y       RT3WSLH6424BBFFL       \$4,175.         right hand       23 <sup>7</sup> /8"       23 <sup>1</sup> /2"       63 <sup>5</sup> /16"       Y       RT3WSRH6424BBFFL       4,175.         left hand       23 <sup>7</sup> /8"       23 <sup>1</sup> /2"       63 <sup>5</sup> /16"       Y       RT3WSRH6424BBFFL       4,175.         left hand       23 <sup>7</sup> /8"       23 <sup>1</sup> /2"       63 <sup>5</sup> /16"       Y       RT3WSLH6424FFL       3,238.



### **Order Code**

Example:	RT3SLH5724FFL-VC 113
RT3	Series 2 Veneer Front
S	Single Door
LH	Left Hand Access
57	57″ High
24	24" Wide
F	File Drawer
F	File Drawer
L	Locking
VC	Front Finish Medium
	Cherry
113	Case Finish Dark Grey

### **Specification Information**

For non-locking towers, deduct \$60 from the list price for single and double door units or \$75 for units with wardrobe. Subtitute the "L" suffix with a "N" within the pattern number to designate a non-locking unit, example (RT3SLH6424BBFN) "M" drawers consisting of a box drawer body with a file drawer head are available by substituting any two "B" or any one "F" character within the pattern number, example (RT3SLH6424MFN). Multiple "M" drawers may be specified providing they equal the total modules available.

A 6" drawer, behind a cupboard door is available by adding the numeral 1 to the end of the pattern number, example (RT3SLH6424BBFL1)

Note: 6" drawer behind doors are not available within the wardrobe portion of towers. Drawers behind doors can be specified with fronts painted in one of 6 accent colors. If an accent color is not selected the fronts will be painted black. Accent colors include, (MEY) Memo Yellow, (MRG) Marine Grey, (SFG) Seafoam Green, (REG) Robbins Egg Blue, (SSP) Sunset Pink and (KRD) Knoll Red.

Note: Drawer behind doors list pricing is as follows: 1=\$250

### **Application Notes**

Note: Within CAP, choose from five front accent colors for 6" drawer behind doors only. Drawer fronts are black unless specified otherwise.

Hanging rails and other accessories are not included and must be ordered separately. Hanging rails are included with 24" and 30" wide lateral drawers only. (See Tower Accessories for pricing and order entry information)

Half depth adjustable shelves and coat hooks may be ordered separately allowing the cupboard area of the 15", 24" and 30" wide towers to support binders as well as shorter coats. (See Tower Accessories for pricing and order entry *information*)

#### Note: Veneer front towers are comprised of a steel case with wood veneer fronts and top.

Single door towers: Include (2) locks. Double door towers: Include (2) locks. Wardrobe towers: Include (3) locks. 15" wide Side Access Bookcase and Display towers: Include (1) lock. 24" wide Side Access Bookcase and Display towers: Include (2) locks

### **Critical Dimensions**

Dimensions under, w, d and h are actual to the nearest 1/16"

42", 50", 57" and 64" Tower Internal Dimensions

- Box and M drawer height: 45/16"
- Box and M drawer width: 121/16'
- Box and M drawer depth: 183/8"
- File drawer height: 9<sup>1</sup>/4" File drawer width: 12<sup>1</sup>/16" •
- •
- File drawer depth: 18<sup>3</sup>/8"
- Wide drawer height: 9%16" •
- Wide drawer width: 203/4"
- Wide drawer depth: 22%

Note: All towers are configured from the top down with standard combinations of box and file drawers.

description	type	w	d	h	lock	pattern no.	V1	V2
64″ High, tower with one single door (full length	left hand	23 7/8"	23 <sup>1</sup> /2"	63 5/16"	Y	RT3FSLH6424L	\$2,555.	\$2,819.
door)	right hand	23 7/8"	23 <sup>1</sup> /2"	63 5/16"	Y	RT3FSRH6424L	2,555.	2,819.
(Left hand shown)								



Example:	RT3SLH5724FFL-VC 113
RT3	Series 2 Veneer Front
S	Single Door
LH	Left Hand Access
57	57" High
24	24" Wide
F	File Drawer
F	File Drawer
L	Locking
VC	Front Finish Medium
	Cherry
113	Case Finish Dark Grey

### **Specification Information**

For non-locking towers, deduct \$60 from the list price for single and double door units or \$75 for units with wardrobe. Subtitute the "L" suffix with a "N" within the pattern number to designate a non-locking unit, example (RT3SLH6424BBFN) "M" drawers consisting of a box drawer body with a file drawer head are available by substituting any two "B" or any one "F" character within the pattern number, example (RT3SLH6424MFN). Multiple "M" drawers may be specified providing they equal the total modules available.

A 6" drawer, behind a cupboard door is available by adding the numeral 1 to the end of the pattern number, example (RT3SLH6424BBFL1)

Note: 6" drawer behind doors are not available within the wardrobe portion of towers. Drawers behind doors can be specified with fronts painted in one of 6 accent colors. If an accent color is not selected the fronts will be painted black. Accent colors include, (MEY) Memo Yellow, (MRG) Marine Grey, (SFG) Seafoam Green, (REG) Robbins Egg Blue, (SSP) Sunset Pink and (KRD) Knoll Red.

Note: Drawer behind doors list pricing is as follows: 1=\$250

### **Application Notes**

Note: Within CAP, choose from five front accent colors for 6" drawer behind doors only. Drawer fronts are black unless specified otherwise.

Hanging rails and other accessories are not included and must be ordered separately. Hanging rails are included with 24" and 30" wide lateral drawers only. (See Tower Accessories for pricing and order entry information)

Half depth adjustable shelves and coat hooks may be ordered separately allowing the cupboard area of the 15", 24" and 30" wide towers to support binders as well as shorter coats. (See Tower Accessories for pricing and order entry *information*)

#### Note: Veneer front towers are comprised of a steel case with wood veneer fronts and top.

Single door towers: Include (2) locks. Double door towers: Include (2) locks. Wardrobe towers: Include (3) locks. 15" wide Side Access Bookcase and Display towers: Include (1) lock. 24" wide Side Access Bookcase and Display towers: Include (2) locks

#### **Critical Dimensions**

Dimensions under, w, d and h are actual to the nearest 1/16"

42", 50", 57" and 64" Tower Internal Dimensions

- Box and M drawer height: 45/16"
- Box and M drawer width: 121/16'
- Box and M drawer depth: 183/8"
- File drawer height: 9<sup>1</sup>/4" File drawer width: 12<sup>1</sup>/16" •
- •
- File drawer depth: 18<sup>3</sup>/8"
- Wide drawer height: 9%16" •
- Wide drawer width: 203/4"
- Wide drawer depth: 22%

Note: All towers are configured from the top down with standard combinations of box and file drawers.

description	type	w	d	h	lock	pattern no.	V1	V2
50″ High, tower with wardrobe/cabinet	left hand	23 7/8"	$23^{1}/2''$	485/16″	Y	RT3FWSLH5024L	\$3,098.	\$3,418.
(full length doors)(left hand shown)	right hand	237/8"	$23^{1/2''}$	485/16"	Y	RT3FWSRH5024L	3,098.	3,418.

#### **Order Code**

Example:	RT3SLH5724FFL-VC 113
RT3	Series 2 Veneer Front
S	Single Door
LH	Left Hand Access
57	57" High
24	24" Wide
F	File Drawer
F	File Drawer
L	Locking
VC	Front Finish Medium
	Cherry
113	Case Finish Dark Grey

### **Specification Information**

For non-locking towers, deduct \$60 from the list price for single and double door units or \$75 for units with wardrobe. Subtitute the "L" suffix with a "N" within the pattern number to designate a non-locking unit, example (RT3SLH6424BBFN) "M" drawers consisting of a box drawer body with a file drawer head are available by substituting any two "B" or any one "F" character within the pattern number, example (RT3SLH6424MFN). Multiple "M" drawers may be specified providing they equal the total modules available.

A 6" drawer, behind a cupboard door is available by adding the numeral 1 to the end of the pattern number, example (RT3SLH6424BBFL1)

Note: 6" drawer behind doors are not available within the wardrobe portion of towers. Drawers behind doors can be specified with fronts painted in one of 6 accent colors. If an accent color is not selected the fronts will be painted black. Accent colors include, (MEY) Memo Yellow, (MRG) Marine Grey, (SFG) Seafoam Green, (REG) Robbins Egg Blue, (SSP) Sunset Pink and (KRD) Knoll Red.

Note: Drawer behind doors list pricing is as follows: 1=\$250

### **Application Notes**

Note: Within CAP, choose from five front accent colors for 6" drawer behind doors only. Drawer fronts are black unless specified otherwise.

Hanging rails and other accessories are not included and must be ordered separately. Hanging rails are included with 24" and 30" wide lateral drawers only. (See Tower Accessories for pricing and order entry information)

Half depth adjustable shelves and coat hooks may be ordered separately allowing the cupboard area of the 15", 24" and 30" wide towers to support binders as well as shorter coats. (See Tower Accessories for pricing and order entry *information*)

#### Note: Veneer front towers are comprised of a steel case with wood veneer fronts and top.

Single door towers: Include (2) locks. Double door towers: Include (2) locks. Wardrobe towers: Include (3) locks. 15" wide Side Access Bookcase and Display towers: Include (1) lock. 24" wide Side Access Bookcase and Display towers: Include (2) locks

#### **Critical Dimensions**

Dimensions under, w, d and h are actual to the nearest 1/16"

42", 50", 57" and 64" Tower Internal Dimensions

- Box and M drawer height: 45/16"
- Box and M drawer width: 121/16'
- Box and M drawer depth: 183/8" •
- File drawer height: 9<sup>1</sup>/4" File drawer width: 12<sup>1</sup>/16" •
- •
- File drawer depth: 18<sup>3</sup>/8"
- Wide drawer height: 9%16" •
- Wide drawer width: 203/4"
- Wide drawer depth: 22%

Note: All towers are configured from the top down with standard combinations of box and file drawers.

description	type	W	d	h	lock	pattern no.	V1	V2
50" High, tower with two box and one file drawer	left hand	23 7/8"	23 <sup>1</sup> /2"	485/16″	Y	RT3FWSFLH5024BBFL	\$3,749.	\$4,121.
and door and wardrobe (left hand shown)	right hand	23 7/8"	$23^{1/2''}$	485/16″	Y	RT3FWSFRH5024BBFL	3,749.	4,121.
50" High, tower with two file drawers and door	left hand	23 7/8"	23 <sup>1</sup> /2"	485/16″	Y	RT3FWSFLH5024FFL	3,098.	3,404.
and wardrobe (left hand shown)	right hand	237/8"	$23^{1/2''}$	485/16"	Υ	RT3FWSFRH5024FFL	3,098.	3,404.

### **Order Code**

Example:	RT3SLH5724FFL-VC 113
RT3	Series 2 Veneer Front
S	Single Door
LH	Left Hand Access
57	57″ High
24	24" Wide
F	File Drawer
F	File Drawer
L	Locking
VC	Front Finish Medium
	Cherry
113	Case Finish Dark Grey

### **Specification Information**

For non-locking towers, deduct \$60 from the list price for single and double door units or \$75 for units with wardrobe. Subtitute the "L" suffix with a "N" within the pattern number to designate a non-locking unit, example (RT3SLH6424BBFN) "M" drawers consisting of a box drawer body with a file drawer head are available by substituting any two "B" or any one "F" character within the pattern number, example (RT3SLH6424MFN). Multiple "M" drawers may be specified providing they equal the total modules available.

A 6" drawer, behind a cupboard door is available by adding the numeral 1 to the end of the pattern number, example (RT3SLH6424BBFL1)

Note: 6" drawer behind doors are not available within the wardrobe portion of towers. Drawers behind doors can be specified with fronts painted in one of 6 accent colors. If an accent color is not selected the fronts will be painted black. Accent colors include, (MEY) Memo Yellow, (MRG) Marine Grey, (SFG) Seafoam Green, (REG) Robbins Egg Blue, (SSP) Sunset Pink and (KRD) Knoll Red.

Note: Drawer behind doors list pricing is as follows: 1=\$250

### **Application Notes**

Note: Within CAP, choose from five front accent colors for 6" drawer behind doors only. Drawer fronts are black unless specified otherwise.

Hanging rails and other accessories are not included and must be ordered separately. Hanging rails are included with 24" and 30" wide lateral drawers only. (See Tower Accessories for pricing and order entry information)

Half depth adjustable shelves and coat hooks may be ordered separately allowing the cupboard area of the 15", 24" and 30" wide towers to support binders as well as shorter coats. (See Tower Accessories for pricing and order entry *information*)

#### Note: Veneer front towers are comprised of a steel case with wood veneer fronts and top.

Single door towers: Include (2) locks. Double door towers: Include (2) locks. Wardrobe towers: Include (3) locks. 15" wide Side Access Bookcase and Display towers: Include (1) lock. 24" wide Side Access Bookcase and Display towers: Include (2) locks

#### **Critical Dimensions**

Dimensions under, w, d and h are actual to the nearest 1/16"

42", 50", 57" and 64" Tower Internal Dimensions

- Box and M drawer height: 45/16"
- Box and M drawer width: 121/16'
- Box and M drawer depth: 183/8"
- •
- File drawer height: 9<sup>1</sup>/4" File drawer width: 12<sup>1</sup>/16" •
- File drawer depth: 18<sup>3</sup>/8"
- Wide drawer height: 9%16" •
- Wide drawer width: 203/4"
- Wide drawer depth: 22%

Note: All towers are configured from the top down with standard combinations of box and file drawers.

description	type	W	d	h	lock	pattern no.	V1	V2
64" High, tower with wardrobe/cabinet (full	left hand	23 7/8"	23 <sup>1</sup> /2"	63 5/16"	Y	RT3FWSLH6424L	\$3,226.	\$3,557.
length door)(Left hand shown)	right hand	23 7/8"	$23^{1/2''}$	63 5/16"	Y	RT3FWSRH6424L	3,226.	3,557.
64" High, tower with two box and one file drawer	left hand	237/8"	$23^{1/2''}$	63 5/16"	Y	RT3FWSFLH6424FFL	3,238.	3,560.
and door and wardrobe (Left hand shown)	right hand	237/8"	23 <sup>1</sup> /2"	63 <sup>5</sup> /16"	Y	RT3FWSFRH6424FFL	3,238.	3,560.

### Order Code

Example:	RT3SLH5724FFL-VC 113
RT3	Series 2 Veneer Front
S	Single Door
LH	Left Hand Access
57	57″ High
24	24" Wide
F	File Drawer
F	File Drawer
L	Locking
VC	Front Finish Medium
	Cherry
113	Case Finish Dark Grey

### **Specification Information**

For non-locking towers, deduct \$60 from the list price for single and double door units or \$75 for units with wardrobe. Subtitute the "L" suffix with a "N" within the pattern number to designate a non-locking unit, example (RT3SLH6424BBFN) "M" drawers consisting of a box drawer body with a file drawer head are available by substituting any two "B" or any one "F" character within the pattern number, example (RT3SLH6424MFN). Multiple "M" drawers may be specified providing they equal the total modules available.

A 6" drawer, behind a cupboard door is available by adding the numeral 1 to the end of the pattern number, example (RT3SLH6424BBFL1)

Note: 6" drawer behind doors are not available within the wardrobe portion of towers. Drawers behind doors can be specified with fronts painted in one of 6 accent colors. If an accent color is not selected the fronts will be painted black. Accent colors include, (MEY) Memo Yellow, (MRG) Marine Grey, (SFG) Seafoam Green, (REG) Robbins Egg Blue, (SSP) Sunset Pink and (KRD) Knoll Red.

Note: Drawer behind doors list pricing is as follows: 1=\$250

#### **Application Notes**

Note: Within CAP, choose from five front accent colors for 6" drawer behind doors only. Drawer fronts are black unless specified otherwise.

Hanging rails and other accessories are not included and must be ordered separately. Hanging rails are included with 24" and 30" wide lateral drawers only. (See Tower Accessories for pricing and order entry information)

Half depth adjustable shelves and coat hooks may be ordered separately allowing the cupboard area of the 15", 24" and 30" wide towers to support binders as well as shorter coats. (See Tower Accessories for pricing and order entry *information*)

#### Note: Veneer front towers are comprised of a steel case with wood veneer fronts and top.

Single door towers: Include (2) locks. Double door towers: Include (2) locks. Wardrobe towers: Include (3) locks. 15" wide Side Access Bookcase and Display towers: Include (1) lock. 24" wide Side Access Bookcase and Display towers: Include (2) locks

#### **Critical Dimensions**

Dimensions under, w, d and h are actual to the nearest 1/16"

42", 50", 57" and 64" Tower Internal Dimensions

- Box and M drawer height: 45/16"
- Box and M drawer width: 121/16' .
- Box and M drawer depth: 183/8"
- File drawer height: 9<sup>1</sup>/4" File drawer width: 12<sup>1</sup>/16" •
- •
- File drawer depth: 18<sup>3</sup>/8"
- Wide drawer height: 9%16"
- Wide drawer width: 203/4"
- Wide drawer depth: 22%

Note: All towers are configured from the top down with standard combinations of box and file drawers.

description	type	W	d	h	lock	pattern no.	V1	V2
50" High Double Door tower with one wide drawer	by addin	g a " <b>G</b> " betw	een the 4th a	nd 5th charac	eter of the pa	RT3D5030WL n a grommet option located attern number, example (R net will also receive AV h	AT3D <b>G</b> 6424WL). A	

50" High Double Door tower with two wide	297/8"	23 <sup>1</sup> /2"	485/16"	Y	RT3D5030WWL	4,415.	4,856.
drawers	24" and 30" wide do	uble door cab	inets may be	ordered w	ith a grommet option located i	n the back of the	0350
$\sim$					pattern number, example (BT		

\$100 for this option. Note, by adding a "G" option, the cabinet will also receive AV hinged doors.



#### **Order Code**

Example:	RT3WSLH5730BBFL- VC 113
RT3	Series 2 Veneer Front
ws	Wardrobe and Single
	Door
LH	Left Hand Access
57	57" High
30	30" Wide
В	Box Drawer
В	Box Drawer
F	File Drawer
L	Locking
VC	Front Finish Medium
	Grey
113	Case Finish Dark Grey

### **Specification Information**

For non-locking towers, deduct \$60 from the list price for single and double door units or \$75 list for units with wardrobe. Subtitute the "L" suffix with a "N"within the pattern number to designate a non-locking unit, example (RT3WSLH5030BBFN) "M" drawers consisting of a box drawer body with a file drawer head are available by substituting any two "B" or any one "F" character within the pattern number, example (RT3WSLH5030MFN). Multiple "M" drawers may be specified providing they equal the total modules available.

A 6" drawer, behind a cupboard door is available by adding the numeral 1 to the end of the pattern number, example (RT3WSLH6430BBFL1)

Single door towers: Include (2) locks. Double door towers: Include (2) locks. Wardrobe towers: Include (3) locks. 15" wide Side Access Bookcase and Display towers: Include (1) lock. 24" wide Side Access Bookcase and Display towers: Include (2) locks

Note: 6" drawer behind doors are not available within the wardrobe portion of towers. Drawers behind doors can be specified with fronts painted in one of 6 accent colors. If an accent color is not selected the fronts will be painted black. Accent colors include, (MEY) Memo Yellow, (MRG) Marine Grey, (SFG) Seafoam Green, (REG) Robbins Egg Blue, (SSP) Sunset Pink and (KRD) Knoll Red.

### Note: Drawers behind doors list prices are as follows: 1=\$250

#### **Application Notes**

Hanging rails and other accessories are not included and must be ordered separately. Hanging rails are included with 24" and 30" wide lateral drawers only. (See Tower Accessories for pricing and order entry information)

Half depth adjustable shelves and coat hooks may be ordered separately allowing the cupboard area of the 15", 24" and 30" wide towers to support binders as well as shorter coats. (See Tower Accessories for pricing and order entry information)

Note: Veneer front towers are comprised of a steel case with wood veneer fronts and top.

Critical	Dimensions
Gillical	DIIIIGIISIOIIS

Dimensions under, w, d and h are actual to the nearest 1/16''

 $42^{\prime\prime},\,50^{\prime\prime},\,57^{\prime\prime}$  and  $64^{\prime\prime}$  Tower Internal Dimensions

- Box and M drawer height: 4<sup>5</sup>/16"
- Box and M drawer width: 121/16"
- Box and M drawer depth: 183/8"
- File drawer height: 9<sup>1</sup>/4"
- File drawer width: 12<sup>1</sup>/16"
- File drawer depth: 183/8"
- Wide drawer height: 9%16"
- Wide drawer width: 20<sup>3</sup>/4"
- Wide drawer depth: 22<sup>7</sup>/8"

**Note:** All towers are configured from the top down with standard combinations of box and file drawers.

type	W	d	h	lock	pattern no.	V1	V2
left hand	297/8″	23 <sup>1</sup> /2″	485/16″	Y	RT3WSLH5030BBFL	\$3,667.	\$4,034.
right hand	297/8"	$23^{1}/2''$	485/16"	Y	RT3WSRH5030BBFL	3,667.	4,034.
left hand	297/8"	23 <sup>1</sup> /2″	485/16″	Y	RT3WSLH5030FFL	3,394.	3,732.
right hand	297/8"	$23^{1}/_{2}''$	485/16"	Y	RT3WSRH5030FFL	3,394.	3,732.
	left hand right hand	left hand         29 <sup>7</sup> /8"           right hand         29 <sup>7</sup> /8"           left hand         29 <sup>7</sup> /8"	left hand         29 <sup>7</sup> /s"         23 <sup>1</sup> /2"           right hand         29 <sup>7</sup> /s"         23 <sup>1</sup> /2"           left hand         29 <sup>7</sup> /s"         23 <sup>1</sup> /2"	left hand         297/8"         23 ½"         485/16"           right hand         297/8"         23 ½"         485/16"           left hand         297/8"         23 ½"         485/16"	left hand         29 <sup>7</sup> /s"         23 <sup>1</sup> /2"         48 <sup>5</sup> /16"         Y           right hand         29 <sup>7</sup> /s"         23 <sup>1</sup> /2"         48 <sup>5</sup> /16"         Y           left hand         29 <sup>7</sup> /s"         23 <sup>1</sup> /2"         48 <sup>5</sup> /16"         Y	left hand         29 <sup>7</sup> /s"         23 <sup>1</sup> /2"         48 <sup>5</sup> /16"         Y         RT3WSLH5030BBFL           right hand         29 <sup>7</sup> /s"         23 <sup>1</sup> /2"         48 <sup>5</sup> /16"         Y         RT3WSRH5030BBFL           left hand         29 <sup>7</sup> /s"         23 <sup>1</sup> /2"         48 <sup>5</sup> /16"         Y         RT3WSRH5030BBFL           left hand         29 <sup>7</sup> /s"         23 <sup>1</sup> /2"         48 <sup>5</sup> /16"         Y         RT3WSRH5030BBFL	International conduction       29%"       23½"       48¾6"       Y       RT3WSLH5030BBFL       \$3,667.         right hand       29⅛"       23½"       48¾16"       Y       RT3WSRH5030BBFL       3,667.         left hand       29⅛"       23½"       48¾16"       Y       RT3WSRH5030BBFL       3,667.         left hand       29⅛"       23½"       48¾6"       Y       RT3WSLH5030BFL       3,667.         left hand       29⅛"       23½"       48¾6"       Y       RT3WSLH5030FFL       3,394.

### **Order Code**

Example:	RT3WSLH5730BBFL- VC 113
RT3	Series 2 Veneer Front
WS	Wardrobe and Single
	Door
LH	Left Hand Access
57	57″ High
30	30" Wide
В	Box Drawer
В	Box Drawer
F	File Drawer
L	Locking
VC	Front Finish Medium
	Grey
113	Case Finish Dark Grey

#### **Specification Information**

For non-locking towers, deduct \$60 from the list price for single and double door units or \$75 list for units with wardrobe. Subtitute the "L" suffix with a "N" within the pattern number to designate a non-locking unit, example (RT3WSLH5030BBFN)

"M" drawers consisting of a box drawer body with a file drawer head are available by substituting any two "B" or any one "F" character within the pattern number, example (RT3WSLH5030MFN). Multiple "M" drawers may be specified providing they equal the total modules available.

A 6" drawer, behind a cupboard door is available by adding the numeral 1 to the end of the pattern number, example (RT3WSLH6430BBFL1)

Single door towers: Include (2) locks. Double door towers: Include (2) locks. Wardrobe towers: Include (3) locks. 15" wide Side Access Bookcase and Display towers: Include (1) lock. 24" wide Side Access Bookcase and Display towers: Include (2) locks

Note: 6" drawer behind doors are not available within the wardrobe portion of towers. Drawers behind doors can be specified with fronts painted in one of 6 accent colors. If an accent color is not selected the fronts will be painted black. Accent colors include, (MEY) Memo Yellow, (MRG) Marine Grey, (SFG) Seafoam Green, (REG) Robbins Egg Blue, (SSP) Sunset Pink and (KRD) Knoll Red.

### Note: Drawers behind doors list prices are as follows: 1=\$250 **Application Notes**

Hanging rails and other accessories are not included and must be ordered separately. Hanging rails are included with 24" and 30" wide lateral drawers only. (See Tower Accessories for pricing and order entry information)

Half depth adjustable shelves and coat hooks may be ordered separately allowing the cupboard area of the 15", 24" and 30" wide towers to support binders as well as shorter coats. (See Tower Accessories for pricing and order entry information)

Note: Veneer front towers are comprised of a steel case with wood veneer fronts and top.

### **Critical Dimensions**

Dimensions under,  $\boldsymbol{w},\boldsymbol{d}$  and  $\boldsymbol{h}$  are actual to the nearest 1/16

42", 50", 57" and 64" Tower Internal Dimensions

- Box and M drawer height: 4<sup>5</sup>/16"
- Box and M drawer width: 121/16'
- Box and M drawer depth: 18<sup>3</sup>/8"
- File drawer height: 9<sup>1</sup>/4"
- File drawer width: 121/16"
- File drawer depth: 183/8"
- Wide drawer width: 20<sup>3</sup>/4" •
- Wide drawer depth: 22<sup>7</sup>/8"

Note: All towers are configured from the top down with standard combinations of box and file drawers.

23 <sup>1</sup> /2" 23 <sup>1</sup> /2"	48 <sup>5</sup> /16" 48 <sup>5</sup> /16"	Y Y	RT3WSLH5030FFFL RT3WSRH5030FFFL	\$3,734. 3,734.	\$4,107.
$23^{1/2''}$	485/16"	Y	RT3WSRH5030FFFL	3.734	4 107
				0,.01.	4,107.
23 1/2"	485/16″	Y	RT3WSLH5030BFFL	3,704.	4,073.
$23^{1}/2''$	485/16"	Y	RT3WSRH5030BFFL	3,704.	4,073.
					,

#### **Order Code**

Example:	RT3WSLH5730BBFL- VC 113
RT3	Series 2 Veneer Front
ws	Wardrobe and Single
	Door
LH	Left Hand Access
57	57" High
30	30" Wide
В	Box Drawer
В	Box Drawer
F	File Drawer
L	Locking
VC	Front Finish Medium
	Grey
113	Case Finish Dark Grey

#### **Specification Information**

For non-locking towers, deduct \$60 from the list price for single and double door units or \$75 list for units with wardrobe. Subtitute the "L" suffix with a "N" within the pattern number to designate a non-locking unit, example (RT3WSLH5030BBFN) "M" drawers consisting of a box drawer body with a file drawer head are available by substituting any two "B" or any one "F" character within the pattern number, example (RT3WSLH5030MFN). Multiple "M" drawers may be specified providing they equal the total modules available.

A 6" drawer, behind a cupboard door is available by adding the numeral 1 to the end of the pattern number, example (RT3WSLH6430BBFL1)

Single door towers: Include (2) locks. Double door towers: Include (2) locks. Wardrobe towers: Include (3) locks. 15" wide Side Access Bookcase and Display towers: Include (1) lock. 24" wide Side Access Bookcase and Display towers: Include (2) locks

Note: 6" drawer behind doors are not available within the wardrobe portion of towers. Drawers behind doors can be specified with fronts painted in one of 6 accent colors. If an accent color is not selected the fronts will be painted black. Accent colors include, (MEY) Memo Yellow, (MRG) Marine Grey, (SFG) Seafoam Green, (REG) Robbins Egg Blue, (SSP) Sunset Pink and (KRD) Knoll Red.

## Note: Drawers behind doors list prices are as follows: 1=\$250

#### **Application Notes**

Hanging rails and other accessories are not included and must be ordered separately. Hanging rails are included with 24" and 30" wide lateral drawers only. (See Tower Accessories for pricing and order entry information)

Half depth adjustable shelves and coat hooks may be ordered separately allowing the cupboard area of the 15", 24" and 30" wide towers to support binders as well as shorter coats. (See Tower Accessories for pricing and order entry information)

Note: Veneer front towers are comprised of a steel case with wood veneer fronts and top.

Critical	Dime	nsions

Dimensions under,  ${\bm w}, {\bm d}$  and  ${\bm h}$  are actual to the nearest  ${}^1\!/{16''}$ 

42", 50", 57" and 64" Tower Internal Dimensions

- Box and M drawer height: 4<sup>5</sup>/16"
- Box and M drawer width: 121/16"
- Box and M drawer depth: 183/8"
- File drawer height: 9<sup>1</sup>/4"
- File drawer width: 12 1/16"
- File drawer depth: 183/8"
- Wide drawer height: 9%16"
  Wide drawer width: 20<sup>3</sup>/4"
- Wide drawer depth: 22<sup>7</sup>/8"
- **Note:** All towers are configured from the top down with standard combinations of box and file drawers.

description	type	w	d	h	lock	pattern no.	V1	V2
50″ High tower with two box and two file drawers	left hand	297/8"	$23^{1}/2''$	485/16″	Y	RT3WSLH5030BBFFL	\$4,064.	\$4,471.
and door and wardrobe (left hand shown)	right hand	297/8"	23 <sup>1</sup> /2"	485/16"	Y	RT3WSRH5030BBFFL	4,064.	4,471.
57″ High Double Door tower with one wide		297/8"	23 <sup>1</sup> /2"	56³/16″	Y	RT3D5730WL	3,786.	4,166.
drawer	24" and 30"	wide doubl	e door cab	nets may h	e ordered	with a grommet option located	in the back of	f the case

24" and 30" wide double door cabinets may be ordered with a grommet option located in the back of the case by adding a "**G**" between the 4th and 5th character of the pattern number, example (RT3D**G**6424WL). Add \$100 for this option. **Note**, by adding a "**G**" option, the cabinet will also receive AV hinged doors.

#### **Order Code**

Example:	RT3WSLH5730BBFL- VC 113
RT3	Series 2 Veneer Front
WS	Wardrobe and Single
	Door
LH	Left Hand Access
57	57" High
30	30" Wide
В	Box Drawer
В	Box Drawer
F	File Drawer
L	Locking
VC	Front Finish Medium
	Grey
113	Case Finish Dark Grey

### **Specification Information**

For non-locking towers, deduct \$60 from the list price for single and double door units or \$75 list for units with wardrobe. Subtitute the "L" suffix with a "N" within the pattern number to designate a non-locking unit, example (RT3WSLH5030BBFN) "M" drawers consisting of a box drawer body with a file drawer head are available by substituting any two "B" or any one "F" character within the pattern number, example (RT3WSLH5030MFN). Multiple "M" drawers may be specified providing they equal the total modules available.

A 6" drawer, behind a cupboard door is available by adding the numeral 1 to the end of the pattern number, example (RT3WSLH6430BBFL1)

Single door towers: Include (2) locks. Double door towers: Include (2) locks. Wardrobe towers: Include (3) locks. 15" wide Side Access Bookcase and Display towers: Include (1) lock. 24" wide Side Access Bookcase and Display towers: Include (2) locks

Note: 6" drawer behind doors are not available within the wardrobe portion of towers. Drawers behind doors can be specified with fronts painted in one of 6 accent colors. If an accent color is not selected the fronts will be painted black. Accent colors include, (MEY) Memo Yellow, (MRG) Marine Grey, (SFG) Seafoam Green, (REG) Robbins Egg Blue, (SSP) Sunset Pink and (KRD) Knoll Red.

## Note: Drawers behind doors list Dime actual actual

#### **Application Notes**

Hanging rails and other accessories are not included and must be ordered separately. Hanging rails are included with 24" and 30" wide lateral drawers only. (See Tower Accessories for pricing and order entry information)

Half depth adjustable shelves and coat hooks may be ordered separately allowing the cupboard area of the 15", 24" and 30" wide towers to support binders as well as shorter coats. (See Tower Accessories for pricing and order entry information)

Note: Veneer front towers are comprised of a steel case with wood veneer fronts and top.

### **Critical Dimensions**

Dimensions under,  ${\bm w}, {\bm d}$  and  ${\bm h}$  are actual to the nearest 1/16''

42", 50", 57" and 64" Tower Internal Dimensions

- Box and M drawer height: 4<sup>5</sup>/16"
- Box and M drawer width: 12<sup>1</sup>/16"
- Box and M drawer depth: 18<sup>3</sup>/8"
- File drawer height: 9<sup>1</sup>/4"
- File drawer width: 12 1/16"
- File drawer depth: 18<sup>3</sup>/8"
- Wide drawer height: 9%16"
- Wide drawer width: 20<sup>3</sup>/4"
- Wide drawer depth: 22<sup>7</sup>/8"

**Note:** All towers are configured from the top down with standard combinations of box and file drawers.

description	type	w	d	h	lock	pattern no.	V1	V2
57" High Double Door tower with two wide		297/8"	$23^{1/2''}$	56³/16″	Y	RT3D5730WWL	\$4,607.	\$5,068.
drawers	by adding a '	" <b>G</b> " between	n the 4th a	nd 5th char	acter of th	with a grommet option located ne pattern number, example (R' cabinet will also receive AV hin	ГЗD <b>G</b> 6424WI	
57" High tower with two box and two file drawers	left hand	297/8"	$23^{1/2''}$	56³/16″	Y	RT3WSLH5730BBFFL	4,170.	4,587.
and door and wardrobe (left hand shown)	right hand	297/8"	23 <sup>1</sup> /2"	56 <sup>3</sup> /16"	Y	RT3WSRH5730BBFFL	4,170.	4,587.

#### **Order Code**

Example:	RT3WSLH5730BBFL- VC 113
RT3	Series 2 Veneer Front
WS	Wardrobe and Single
	Door
LH	Left Hand Access
57	57″ High
30	30" Wide
В	Box Drawer
В	Box Drawer
F	File Drawer
L	Locking
VC	Front Finish Medium
	Grey
113	Case Finish Dark Grey

### **Specification Information**

For non-locking towers, deduct \$60 from the list price for single and double door units or \$75 list for units with wardrobe. Subtitute the "L" suffix with a "N" within the pattern number to designate a non-locking unit, example (RT3WSLH5030BBFN)

"M" drawers consisting of a box drawer body with a file drawer head are available by substituting any two "B" or any one "F" character within the pattern number, example (RT3WSLH5030MFN). Multiple "M" drawers may be specified providing they equal the total modules available.

A 6" drawer, behind a cupboard door is available by adding the numeral 1 to the end of the pattern number, example (RT3WSLH6430BBFL1)

Single door towers: Include (2) locks. Double door towers: Include (2) locks. Wardrobe towers: Include (3) locks. 15" wide Side Access Bookcase and Display towers: Include (1) lock. 24" wide Side Access Bookcase and Display towers: Include (2) locks

Note: 6" drawer behind doors are not available within the wardrobe portion of towers. Drawers behind doors can be specified with fronts painted in one of 6 accent colors. If an accent color is not selected the fronts will be painted black. Accent colors include, (MEY) Memo Yellow, (MRG) Marine Grey, (SFG) Seafoam Green, (REG) Robbins Egg Blue, (SSP) Sunset Pink and (KRD) Knoll Red.

### Note: Drawers behind doors list prices are as follows: 1=\$250

#### **Application Notes**

Hanging rails and other accessories are not included and must be ordered separately. Hanging rails are included with 24" and 30" wide lateral drawers only. (See Tower Accessories for pricing and order entry information)

Half depth adjustable shelves and coat hooks may be ordered separately allowing the cupboard area of the 15", 24" and 30" wide towers to support binders as well as shorter coats. (See Tower Accessories for pricing and order entry information)

Note: Veneer front towers are comprised of a steel case with wood veneer fronts and top.

Critical	Dimensions	

Dimensions under,  $\boldsymbol{w},\boldsymbol{d}$  and  $\boldsymbol{h}$  are actual to the nearest 1/16

42", 50", 57" and 64" Tower Internal Dimensions

- Box and M drawer height: 4<sup>5</sup>/16"
- Box and M drawer width: 121/16'
- Box and M drawer depth: 18<sup>3</sup>/8"
- File drawer height: 9<sup>1</sup>/4"
- File drawer width: 121/16"
- File drawer depth: 183/8"
- Wide drawer width: 20<sup>3</sup>/4" •
- Wide drawer depth: 22<sup>7</sup>/8"

Note: All towers are configured from the top down with standard combinations of box and file drawers.

type	W	d	h	lock	pattern no.	V1	V2
left hand	297/8″	$23^{1}/2''$	56³/16″	Y	RT3WSLH5730BBFL	\$3,840.	\$4,223.
right hand	297/8"	$23^{1/2''}$	56³/16″	Y	RT3WSRH5730BBFL	3,840.	4,223.
left hand	297/8"	23 <sup>1</sup> /2"	56 <sup>3</sup> /16"	Y	RT3WSLH5730BFFL	3,853.	4,239.
right hand	297/8"	$23^{1/2''}$	56 <sup>3</sup> /16"	Y	RT3WSRH5730BFFL	3,853.	4,239.
	left hand right hand	left hand         29 <sup>7</sup> /8"           right hand         29 <sup>7</sup> /8"           left hand         29 <sup>7</sup> /8"	left hand         29 <sup>7</sup> /s"         23 <sup>1</sup> /2"           right hand         29 <sup>7</sup> /s"         23 <sup>1</sup> /2"           left hand         29 <sup>7</sup> /s"         23 <sup>1</sup> /2"	left hand $297/8''$ $234/2''$ $56^3/16''$ right hand $297/8''$ $234/2''$ $56^3/16''$ left hand $297/8''$ $234/2''$ $56^3/16''$	left hand         29 <sup>7</sup> /8"         23 <sup>1</sup> /2"         56 <sup>3</sup> /16"         Y           right hand         29 <sup>7</sup> /8"         23 <sup>1</sup> /2"         56 <sup>3</sup> /16"         Y           left hand         29 <sup>7</sup> /8"         23 <sup>1</sup> /2"         56 <sup>3</sup> /16"         Y	left hand         29 <sup>7</sup> /8"         23 <sup>1</sup> /2"         56 <sup>3</sup> /16"         Y         RT3WSLH5730BBFL           right hand         29 <sup>7</sup> /8"         23 <sup>1</sup> /2"         56 <sup>3</sup> /16"         Y         RT3WSRH5730BBFL           left hand         29 <sup>7</sup> /8"         23 <sup>1</sup> /2"         56 <sup>3</sup> /16"         Y         RT3WSRH5730BBFL           left hand         29 <sup>7</sup> /8"         23 <sup>1</sup> /2"         56 <sup>3</sup> /16"         Y         RT3WSRH5730BBFL	International left hand         29 <sup>7</sup> /s"         23 <sup>1</sup> /2"         56 <sup>3</sup> /16"         Y         RT3WSLH5730BBFL         \$3,840.           right hand         29 <sup>7</sup> /s"         23 <sup>1</sup> /2"         56 <sup>3</sup> /16"         Y         RT3WSRH5730BBFL         3,840.           left hand         29 <sup>7</sup> /s"         23 <sup>1</sup> /2"         56 <sup>3</sup> /16"         Y         RT3WSRH5730BBFL         3,840.           left hand         29 <sup>7</sup> /s"         23 <sup>1</sup> /2"         56 <sup>3</sup> /16"         Y         RT3WSRH5730BBFL         3,840.



### **Order Code**

Example:	RT3WSLH5730BBFL- VC 113
RT3	Series 2 Veneer Front
ws	Wardrobe and Single
	Door
LH	Left Hand Access
57	57″ High
30	30" Wide
В	Box Drawer
В	Box Drawer
F	File Drawer
L	Locking
VC	Front Finish Medium
	Grey
113	Case Finish Dark Grey

### **Specification Information**

For non-locking towers, deduct \$60 from the list price for single and double door units or \$75 list for units with wardrobe. Subtitute the "L" suffix with a "N" within the pattern number to designate a non-locking unit, example (RT3WSLH5030BBFN)

"M" drawers consisting of a box drawer body with a file drawer head are available by substituting any two "B" or any one "F" character within the pattern number, example (RT3WSLH5030MFN). Multiple **"M**" drawers may be specified providing they equal the total modules available.

A 6" drawer, behind a cupboard door is available by adding the numeral 1 to the end of the pattern number, example (RT3WSLH6430BBFL1)

Single door towers: Include (2) locks. Double door towers: Include (2) locks. Wardrobe towers: Include (3) locks. 15" wide Side Access Bookcase and Display towers: Include (1) lock. 24" wide Side Access Bookcase and Display towers: Include (2) locks

Note: 6" drawer behind doors are not available within the wardrobe portion of towers. Drawers behind doors can be specified with fronts painted in one of 6 accent colors. If an accent color is not selected the fronts will be painted black. Accent colors include, (MEY) Memo Yellow, (MRG) Marine Grey, (SFG) Seafoam Green, (REG) Robbins Egg Blue, (SSP) Sunset Pink and (KRD) Knoll Red.

### Note: Drawers behind doors list prices are as follows: 1=\$250 actual to the nearest 1/16 **Application Notes**

Hanging rails and other accessories are not included and must be ordered separately. Hanging rails are included with 24" and 30" wide lateral drawers only. (See Tower Accessories for pricing and order entry information)

Half depth adjustable shelves and coat hooks may be ordered separately allowing the cupboard area of the 15", 24" and 30" wide towers to support binders as well as shorter coats. (See Tower Accessories for pricing and order entry information)

Note: Veneer front towers are comprised of a steel case with wood veneer fronts and top.

Dimensions under,  $\boldsymbol{w},\boldsymbol{d}$  and  $\boldsymbol{h}$  are

**Critical Dimensions** 

42", 50", 57" and 64" Tower Internal Dimensions

- Box and M drawer height: 4<sup>5</sup>/16"
- Box and M drawer width: 121/16'
- Box and M drawer depth: 18<sup>3</sup>/8"
- File drawer height: 9<sup>1</sup>/4"
- File drawer width: 121/16"
- File drawer depth: 183/8"
- •
- Wide drawer width: 20<sup>3</sup>/4"
- Wide drawer depth: 22<sup>7</sup>/8"

Note: All towers are configured from the top down with standard combinations of box and file drawers.

56 <sup>3</sup> /16" 56 <sup>3</sup> /16"	Y Y	RT3WSLH5730FFFL RT3WSRH5730FFFL	\$3,840. 3,840.	\$4,224. 4,224.
56³/16"	Y	RT3WSRH5730FFFL	3,840.	4,224.
56 <sup>3</sup> /16"	Y	RT3WSLH5730FFL	3,569.	3,927.
56³/16″	Y	RT3WSRH5730FFL	3,569.	3,927.
				, , ,

#### **Order Code**

Example:	RT3WSLH5730BBFL- VC 113
RT3	Series 2 Veneer Front
WS	Wardrobe and Single
	Door
LH	Left Hand Access
57	57" High
30	30" Wide
В	Box Drawer
В	Box Drawer
F	File Drawer
L	Locking
VC	Front Finish Medium
	Grey
113	Case Finish Dark Grey

### **Specification Information**

For non-locking towers, deduct \$60 from the list price for single and double door units or \$75 list for units with wardrobe. Subtitute the "L" suffix with a "N" within the pattern number to designate a non-locking unit, example (RT3WSLH5030BBFN) "M" drawers consisting of a box drawer body with a file drawer head are available by substituting any two "B" or any one "F" character within the pattern number, example (RT3WSLH5030MFN). Multiple "M" drawers may be specified providing they equal the total modules available.

A 6" drawer, behind a cupboard door is available by adding the numeral 1 to the end of the pattern number, example (RT3WSLH6430BBFL1)

Single door towers: Include (2) locks. Double door towers: Include (2) locks. Wardrobe towers: Include (3) locks. 15" wide Side Access Bookcase and Display towers: Include (1) lock. 24" wide Side Access Bookcase and Display towers: Include (2) locks

Note: 6" drawer behind doors are not available within the wardrobe portion of towers. Drawers behind doors can be specified with fronts painted in one of 6 accent colors. If an accent color is not selected the fronts will be painted black. Accent colors include, (MEY) Memo Yellow, (MRG) Marine Grey, (SFG) Seafoam Green, (REG) Robbins Egg Blue, (SSP) Sunset Pink and (KRD) Knoll Red.

## Note: Drawers behind doors list prices are as follows: 1=\$250

#### **Application Notes**

Hanging rails and other accessories are not included and must be ordered separately. Hanging rails are included with 24" and 30" wide lateral drawers only. (See Tower Accessories for pricing and order entry information)

Half depth adjustable shelves and coat hooks may be ordered separately allowing the cupboard area of the 15", 24" and 30" wide towers to support binders as well as shorter coats. (See Tower Accessories for pricing and order entry information)

Note: Veneer front towers are comprised of a steel case with wood veneer fronts and top.

Critical	Dime	nsions

Dimensions under,  ${\bm w}, {\bm d}$  and  ${\bm h}$  are actual to the nearest  ${}^1\!/{16''}$ 

 $42^{\prime\prime},\,50^{\prime\prime},\,57^{\prime\prime}$  and  $64^{\prime\prime}$  Tower Internal Dimensions

- Box and M drawer height: 4<sup>5</sup>/16"
- Box and M drawer width: 121/16"
- Box and M drawer depth: 183/8"
- File drawer height: 9<sup>1</sup>/4"
- File drawer width: 12 1/16"
- File drawer depth: 183/8"
- Wide drawer height: 9%16"
  Wide drawer width: 20<sup>3</sup>/4"
- Wide drawer depth: 22<sup>7</sup>/8"
- **Note:** All towers are configured from the top down with standard combinations of box and file drawers.

description	type	W	d	h	lock	pattern no.	V1	V2
64" High Double Door tower with one wide drawer	by adding	g a " <b>G</b> " betw	veen the 4th a	nd 5th charac	ter of the pa	<b>RT3D6430WL</b> n a grommet option locate attern number, example (I net will also receive AV h	RT3D <b>G</b> 6424WL). A	

63 5/16"

23<sup>1</sup>/2"

64" High Double Door tower with two wide drawers

24'' and 30'' wide double door cabinets may be ordered with a grommet option located in the back of the case by adding a "G" between the 4th and 5th character of the pattern number, example (RT3DG6424WL). Add \$100 for this option. Note, by adding a "G" option, the cabinet will also receive AV hinged doors.

Y

#### Order Code

Example:	RT3WSLH5730BBFL- VC 113
RT3	Series 2 Veneer Front
WS	Wardrobe and Single
	Door
LH	Left Hand Access
57	57" High
30	30" Wide
В	Box Drawer
В	Box Drawer
F	File Drawer
L	Locking
VC	Front Finish Medium
	Grey
113	Case Finish Dark Grey

#### **Specification Information**

For non-locking towers, deduct \$60 from the list price for single and double door units or \$75 list for units with wardrobe. Subtitute the "L" suffix with a "N" within the pattern number to designate a non-locking unit, example (RT3WSLH5030BBFN) "M" drawers consisting of a box drawer body with a file drawer head are available by substituting any two "B" or any one "F" character within the pattern number, example (RT3WSLH5030MFN). Multiple "M" drawers may be specified providing they equal the total modules available.

297/8"

A 6" drawer, behind a cupboard door is available by adding the numeral 1 to the end of the pattern number, example (RT3WSLH6430BBFL1)

Single door towers: Include (2) locks. Double door towers: Include (2) locks. Wardrobe towers: Include (3) locks. 15" wide Side Access Bookcase and Display towers: Include (1) lock. 24" wide Side Access Bookcase and Display towers: Include (2) locks

Note: 6" drawer behind doors are not available within the wardrobe portion of towers. Drawers behind doors can be specified with fronts painted in one of 6 accent colors. If an accent color is not selected the fronts will be painted black. Accent colors include, (MEY) Memo Yellow, (MRG) Marine Grey, (SFG) Seafoam Green, (REG) Robbins Egg Blue, (SSP) Sunset Pink and (KRD) Knoll Red.

### Note: Drawers behind doors list Dimensions un actual to the ne

RT3D6430WWL

#### Application Notes

Hanging rails and other accessories are not included and must be ordered separately. Hanging rails are included with 24" and 30" wide lateral drawers only. (See Tower Accessories for pricing and order entry information)

Half depth adjustable shelves and coat hooks may be ordered separately allowing the cupboard area of the 15", 24" and 30" wide towers to support binders as well as shorter coats. (See Tower Accessories for pricing and order entry information)

Note: Veneer front towers are comprised of a steel case with wood veneer fronts and top. Dimensions under, **w**, **d** and **h** are actual to the nearest  $\frac{1}{16''}$ 

**Critical Dimensions** 

4,640.

5,104.

42", 50", 57" and 64" Tower Internal Dimensions

- Box and M drawer height: 4<sup>5</sup>/16"
- Box and M drawer width: 121/16"
- Box and M drawer depth: 18<sup>3</sup>/8"
- File drawer height: 9<sup>1</sup>/4"
- File drawer width: 12<sup>1</sup>/16"
- File drawer depth: 18<sup>3</sup>/8"
- Wide drawer height: 9%16"
- Wide drawer width: 20<sup>3</sup>/4"
- Wide drawer depth: 22<sup>7</sup>/8"

**Note:** All towers are configured from the top down with standard combinations of box and file drawers.

description	type	W	d	h	lock	pattern no.	V1	V2
64" High tower with two box and one file drawer	left hand	297/8"	23 <sup>1</sup> /2"	63 5/16"	Y	RT3WSLH6430BBFL	\$3,910.	\$4,301.
and door and wardrobe (left hand shown)	right hand	297/8"	$23^{1/2''}$	63 5/16"	Y	RT3WSRH6430BBFL	3,910.	4,301.
64" High tower with two file drawers and door	left hand	297/8"	23 <sup>1</sup> /2"	63 5/16"	Y	RT3WSLH6430FFL	3,645.	4,010.
and wardrobe (left hand shown)	right hand	297/8"	23 <sup>1</sup> /2"	63 5/16"	Y	RT3WSRH6430FFL	3,645.	4,010.

#### **Order Code**

Example:	RT3WSLH5730BBFL- VC 113
RT3	Series 2 Veneer Front
ws	Wardrobe and Single
	Door
LH	Left Hand Access
57	57" High
30	30" Wide
В	Box Drawer
В	Box Drawer
F	File Drawer
L	Locking
VC	Front Finish Medium
	Grey
113	Case Finish Dark Grey

### **Specification Information**

For non-locking towers, deduct \$60 from the list price for single and double door units or \$75 list for units with wardrobe. Subtitute the "L" suffix with a "N" within the pattern number to designate a non-locking unit, example (RT3WSLH5030BBFN) "M" drawers consisting of a box drawer body with a file drawer head are available by substituting any two "B" or any one "F" character within the pattern number, example (RT3WSLH5030MFN). Multiple "M" drawers may be specified providing they equal the total modules available.

A 6" drawer, behind a cupboard door is available by adding the numeral 1 to the end of the pattern number, example (RT3WSLH6430BBFL1)

Single door towers: Include (2) locks. Double door towers: Include (2) locks. Wardrobe towers: Include (3) locks. 15" wide Side Access Bookcase and Display towers: Include (1) lock. 24" wide Side Access Bookcase and Display towers: Include (2) locks

Note: 6" drawer behind doors are not available within the wardrobe portion of towers. Drawers behind doors can be specified with fronts painted in one of 6 accent colors. If an accent color is not selected the fronts will be painted black. Accent colors include, (MEY) Memo Yellow, (MRG) Marine Grey, (SFG) Seafoam Green, (REG) Robbins Egg Blue, (SSP) Sunset Pink and (KRD) Knoll Red.

## Note: Drawers behind doors list prices are as follows: 1=\$250

#### **Application Notes**

Hanging rails and other accessories are not included and must be ordered separately. Hanging rails are included with 24" and 30" wide lateral drawers only. (See Tower Accessories for pricing and order entry information)

Half depth adjustable shelves and coat hooks may be ordered separately allowing the cupboard area of the 15", 24" and 30" wide towers to support binders as well as shorter coats. (See Tower Accessories for pricing and order entry information)

Note: Veneer front towers are comprised of a steel case with wood veneer fronts and top.

Critical	Dime	nsions

Dimensions under,  ${\bm w}, {\bm d}$  and  ${\bm h}$  are actual to the nearest  ${}^1\!/{16''}$ 

42", 50", 57" and 64" Tower Internal Dimensions

- Box and M drawer height: 4<sup>5</sup>/16"
- Box and M drawer width: 121/16"
- Box and M drawer depth: 183/8"
- File drawer height: 9<sup>1</sup>/4"
- File drawer width: 12<sup>1</sup>/16"
- File drawer depth: 183/8"
- Wide drawer height: 9%16"
  Wide drawer width: 20<sup>3</sup>/4"
- Wide drawer depth: 22<sup>7</sup>/8"
- **Note:** All towers are configured from the top down with standard combinations of box and file drawers.

description	type	w	d	h	lock	pattern no.	V1	V2
64" High tower with three file drawers and door	left hand	297/8″	23 <sup>1</sup> /2″	63 5/16"	Y	RT3WSLH6430FFFL	\$3,945.	\$4,341.
and wardrobe (left hand shown)	right hand	297/8"	23 <sup>1</sup> /2"	63 5/16"	Y	RT3WSRH6430FFFL	3,945.	4,341.
64" High tower with one box and two file drawers	left hand	297/8"	$23^{1/2''}$	63 <sup>5</sup> /16"	Y	RT3WSLH6430BFFL	3,963.	4,360.
and door and wardrobe (left hand shown)	right hand	297/8"	23 <sup>1</sup> /2"	63 5/16"	Y	RT3WSRH6430BFFL	3,963.	4,360.
	right hand	2978	23 72	03 716	Y	RI3WSRH6430BFFL	3,903.	4,3

### **Order Code**

RT3WSLH5730BBFL- VC 113
Series 2 Veneer Front
Wardrobe and Single
Door
Left Hand Access
57″ High
30" Wide
Box Drawer
Box Drawer
File Drawer
Locking
Front Finish Medium
Grey
Case Finish Dark Grey

### **Specification Information**

For non-locking towers, deduct \$60 from the list price for single and double door units or \$75 list for units with wardrobe. Subtitute the "L" suffix with a "N" within the pattern number to designate a non-locking unit, example (RT3WSLH5030BBFN)

"M" drawers consisting of a box drawer body with a file drawer head are available by substituting any two "B" or any one "F" character within the pattern number, example (RT3WSLH5030MFN). Multiple **"M**" drawers may be specified providing they equal the total modules available.

A 6" drawer, behind a cupboard door is available by adding the numeral 1 to the end of the pattern number, example (RT3WSLH6430BBFL1)

Single door towers: Include (2) locks. Double door towers: Include (2) locks. Wardrobe towers: Include (3) locks. 15" wide Side Access Bookcase and Display towers: Include (1) lock. 24" wide Side Access Bookcase and Display towers: Include (2) locks

Note: 6" drawer behind doors are not available within the wardrobe portion of towers. Drawers behind doors can be specified with fronts painted in one of 6 accent colors. If an accent color is not selected the fronts will be painted black. Accent colors include, (MEY) Memo Yellow, (MRG) Marine Grey, (SFG) Seafoam Green, (REG) Robbins Egg Blue, (SSP) Sunset Pink and (KRD) Knoll Red.

### Note: Drawers behind doors list prices are as follows: 1=\$250 **Application Notes**

Hanging rails and other accessories are not included and must be ordered separately. Hanging rails are included with 24" and 30" wide lateral drawers only. (See Tower Accessories for pricing and order entry information)

Half depth adjustable shelves and coat hooks may be ordered separately allowing the cupboard area of the 15", 24" and 30" wide towers to support binders as well as shorter coats. (See Tower Accessories for pricing and order entry information)

Note: Veneer front towers are comprised of a steel case with wood veneer fronts and top.

### **Critical Dimensions**

Dimensions under,  $\boldsymbol{w},\boldsymbol{d}$  and  $\boldsymbol{h}$  are actual to the nearest 1/16

42", 50", 57" and 64" Tower Internal Dimensions

- Box and M drawer height: 4<sup>5</sup>/16"
- Box and M drawer width: 121/16'
- Box and M drawer depth: 18<sup>3</sup>/8"
- File drawer height: 9<sup>1</sup>/4"
- File drawer width: 12 1/16"
- File drawer depth: 183/8"
- Wide drawer width: 20<sup>3</sup>/4" •
- Wide drawer depth: 22<sup>7</sup>/8"

Note: All towers are configured from the top down with standard combinations of box and file drawers.

description	type	W	d	h	lock	pattern no.	V1	V2
64" High tower with two box and two file drawers	left hand	297/8"	23 <sup>1</sup> /2"	635/16"	Y	RT3WSLH6430BBFFL	\$4,277.	\$4,705.
and door and wardrobe (left hand shown)	right hand	297/8"	$23^{1/2''}$	635/16"	Y	RT3WSRH6430BBFFL	4,277.	4,705.
64" High tower with four file drawers and door	left hand	297/8"	23 <sup>1</sup> /2"	635/16"	Y	RT3WSLH6430FFFFL	4,331.	4,764.
and wardrobe (left hand shown)	right hand	297/8"	23 <sup>1</sup> /2"	635/16"	Y	RT3WSRH6430FFFFL	4,331.	4,764.

#### **Order Code**

VC 113
Series 2 Veneer Front
Wardrobe and Single
Door
Left Hand Access
57″ High
30" Wide
Box Drawer
Box Drawer
File Drawer
Locking
Front Finish Medium
Grey
Case Finish Dark Grey

### **Specification Information**

For non-locking towers, deduct \$60 from the list price for single and double door units or \$75 list for units with wardrobe. Subtitute the "L" suffix with a "N" within the pattern number to designate a non-locking unit, example (RT3WSLH5030BBFN) "M" drawers consisting of a box drawer body with a file drawer head are available by substituting any two "B" or any one "F" character within the pattern number, example (RT3WSLH5030MFN). Multiple "M" drawers may be specified providing they equal the total modules available.

A 6" drawer, behind a cupboard door is available by adding the numeral 1 to the end of the pattern number, example (RT3WSLH6430BBFL1)

Single door towers: Include (2) locks. Double door towers: Include (2) locks. Wardrobe towers: Include (3) locks. 15" wide Side Access Bookcase and Display towers: Include (1) lock. 24" wide Side Access Bookcase and Display towers: Include (2) locks

Note: 6" drawer behind doors are not available within the wardrobe portion of towers. Drawers behind doors can be specified with fronts painted in one of 6 accent colors. If an accent color is not selected the fronts will be painted black. Accent colors include, (MEY) Memo Yellow, (MRG) Marine Grey, (SFG) Seafoam Green, (REG) Robbins Egg Blue, (SSP) Sunset Pink and (KRD) Knoll Red.

## Note: Drawers behind doors list prices are as follows: 1=\$250

#### **Application Notes**

Hanging rails and other accessories are not included and must be ordered separately. Hanging rails are included with 24" and 30" wide lateral drawers only. (See Tower Accessories for pricing and order entry information)

Half depth adjustable shelves and coat hooks may be ordered separately allowing the cupboard area of the 15", 24" and 30" wide towers to support binders as well as shorter coats. (See Tower Accessories for pricing and order entry information)

Note: Veneer front towers are comprised of a steel case with wood veneer fronts and top.

### **Critical Dimensions**

Dimensions under, w, d and h are actual to the nearest  $\frac{1}{16''}$ 

 $42^{\prime\prime},\,50^{\prime\prime},\,57^{\prime\prime}$  and  $64^{\prime\prime}$  Tower Internal Dimensions

- Box and M drawer height: 4<sup>5</sup>/16"
- Box and M drawer width: 121/16'
- Box and M drawer depth: 183/8"
- File drawer height: 9<sup>1</sup>/4"
- File drawer width: 12 1/16"
- File drawer depth: 183/8"
- Wide drawer height: 9%16"
  Wide drawer width: 20<sup>3</sup>/4"
- Wide drawer depth: 22<sup>7</sup>/8"
- **Note:** All towers are configured from the top down with standard combinations of box and file drawers.

### Pedestals Morrison Front Floorstanding Pedestals

description	W	d	h	lock	pattern no.	P1	P2	P3
Floorstanding Pedestal with two box and one file	147/8″	17¼″	267/8"	Y	MS2PFL18A	\$850.	\$893.	\$937.
lrawer with lock	14 %"	23 ¼″	26 %	Y	MS2PFL24A	850.	891.	936.
	14 %"	29 <sup>1</sup> /4"	26 7/8"	Y	MS2PFL30A	1,061.	1,115.	1,171.
Floorstanding Pedestal with two file drawers with	14 %"	171/4″	26 7/8"	Y	MS2PFL18B	755.	793.	830.
lock	14 %"	23 1/4"	26 %	Y	MS2PFL24B	755.	793.	830.
	14 %"	29 <sup>1</sup> /4"	267/8"	Y	MS2PFL30B	957.	1,007.	1,057.
Series 2 Floorstanding Pedestal Case Back	14 %	N/A	267/8"	N/A	DS2XPB	81.	91.	94.

Order Co	de	Specification Information	Application Notes	Critical Dimensions		
1	MS2PFL24A- NJ	Deduct \$20 from the list price for non-locking units. Substitute the	Hanging rails and other accessories are not included and must be	Dimensions under, <b>w, d</b> and <b>h</b> are actual to the nearest <sup>1</sup> /16"		
MT2	Series 2 Morrison Front	"L" with a "N" within the pattern	ordered separately. (See pedestal			
PF	Pedestal Floorstanding	number to designate a non-locking	accessories page (122), for pricing	24" Deep Floorstanding Pedestal		
L	Locking	unit, example (MS2PFN18A).	and ordering information )	Internal Drawer Dimensions		
24	Depth	Note:		<ul> <li>Box drawer height: 4<sup>5</sup>/16"</li> <li>Box drawer width: 12<sup>1</sup>/16"</li> </ul>		
A	Box/Box/File	24" deep floorstanding pedestals do		<ul> <li>Box drawer width: 12 716</li> <li>Box drawer depth: 18<sup>3</sup>/8"</li> </ul>		
NJ	Med Grey paint finish	not include a back panel. Back panels must be ordered separately. 18" and 30" floorstanding pedestals have a back standard.		<ul> <li>File drawer height: 9<sup>1</sup>/<sub>4</sub>"</li> <li>File drawer width: 12<sup>1</sup>/<sub>16</sub>"</li> <li>File drawer depth: 18<sup>3</sup>/<sub>8</sub>"</li> </ul>		

### Pedestals Morrison Front Mobile Pedestals

description	W	d	h	lock	pattern no.	P1	P2	P3
Mobile Pedestal with two box and one file drawer	147/8″	16³/4″	263/8"	Y	MS2PML18A	\$1,428.	\$1,499.	\$1,572.
<u>^</u>	147/8″	$22^{3/4''}$	26³/8″	Y	MS2PML24A	1,311.	1,377.	1,444.
Mobile Pedestal with one box and one file drawer	14 %"	16³/4″	20 5/8"	Y	MS2PML18F	998.	1,046.	1,095.
$\sim$	147/8″	22³/4″	20 5/8"	Y	MS2PML24F	1,076.	1,125.	1,179.

Mobile Pedestal with two file drawers	14 1/8"	16³/4″	26³/8″	Υ	MS2PML18B	1,222.	1,284.	1,346.
	14 %"	$22^{3/4''}$	26³/8″	Y	MS2PML24B	1,244.	1,307.	1,371.
$\sim$								



Order Co	de	Specification Information	Application Notes	Critical Dimensions
Example:	MS2PML24A-NJ	Add \$50 list for Mobile Handle.	Hanging rails and other accessories	Dimensions under, <b>w</b> , <b>d</b> and <b>h</b> are
MT2	Series 2 Morrison Front	Add a " <b>P</b> " between the " <b>L</b> " lock	are not included and must be	actual to the nearest 1/16"
PM	Pedestal Mobile	code and the case size to designate the handle option, <i>example</i>	ordered separately. (See pedestal accessories page (123), for pricing	24″ Deep Mobile Pedestal Internal
L	Locking	(MS2PML <b>P</b> 24A)	and ordering information)	Drawer Dimensions
24	Depth	Deduct \$35 list for units without a		• Box height: 4 <sup>5</sup> /16"
A	Box/Box/File	top. Add an " <b>O</b> " in place of the " <b>M</b> "		<ul> <li>Box width: 12<sup>1</sup>/16"</li> <li>Box depth: 18<sup>3</sup>/8"</li> </ul>
NJ	Med Grey paint finish	in the pattern number to designate		• File height: 9 <sup>1</sup> /4"
		the no-top option, <i>example</i> (MS2P <b>O</b> L18A)		<ul> <li>File width: 12<sup>1</sup>/16"</li> <li>File depth: 18<sup>3</sup>/8"</li> </ul>

### Pedestals Morrison Front Double Wide Pedestals

description	W	d	h	lock	pattern no.	P1	P2	P3
Doublewide Pedestal with two file drawers	30"	18³/4″	26 7/8"	Y	MS2DW30L	\$1,136.	\$1,196.	\$1,253.
~	36"	18³/4″	26 %	Y	MS2DW36L	1,439.	1,515.	1,590.



Order Co	de	Specification Information	Application Notes	Critical Dimensions
Example: MS2 DW 30	MS2DW30L-NJ Series 2 Morrison Front Doublewide Pedestal 30" wide	Deduct \$20 from the list price for non-locking units. Substitute the "L" suffix with a "N" within the pattern number to designate a non-locking unit, <i>example</i>	Doublewide pedestals are not intended for freestanding use and must be secured beneath a supported worksurface. (See Calibre lateral files price list for two drawer	Dimensions under, <b>w, d</b> and <b>h</b> are actual to the nearest <sup>1</sup> /16" Doublewide Pedestal Internal Drawer Dimensions
L NJ	Locking Med Grey paint finish	(MS2DW36 <b>N</b> ).	files that can be used for freestanding applications)	<ul> <li>Lateral drawer height: 9<sup>3</sup>/<sub>4</sub>"</li> <li>Lateral drawer width: 26<sup>3</sup>/<sub>4</sub>" and 32<sup>3</sup>/<sub>4</sub>"</li> </ul>

• Lateral drawer depth: 15<sup>3</sup>/4'

### Overhead Storage Steel Front with Morrison Mounting Brackets Panel Mount Overhead Storage

description	W	d	h	lock	pattern no.	P1	P2	P3
Panel mount overhead cabinet with lock	297/8″	141/8"	15"	Y	MS2PM30L	\$473.	\$497.	\$522.
	357/8″	141/8″	15"	Y	MS2PM36L	518.	545.	573.
$\sim$	41 7/8"	141/8″	15"	Y	MS2PM42L	565.	593.	623.
	47 7/8"	141/8"	15"	Y	MS2PM48L	615.	648.	680.
	53 7/8"	141/8"	15"	Y	MS2PM54L	732.	769.	808.
	597/8″	141/8"	15"	Y	MS2PM60L	732.	769.	808.
	657/8″	141/8"	15"	Y	MS2PM66L	838.	879.	922.
	71 %"	141/8"	15"	Y	MS2PM72L	838.	879.	922.

Order Co	de
Example:	MSPN

Example:	MSPM30L-NJ
MS2	Series 2 Morrison Front
PM	Panel Mount Overhead
30	30" wide
L	Locking
NJ	Med Grey paint finish

Deduct \$20 from the list price for non-locking units. Substitute the "L" suffix with a "N" within the pattern number to designate a non-locking unit, *example* (MS2PM30N). Units with two doors, deduct \$40 from the list.

**Specification Information** 

24" through 48" wide units have a single door. 54" through 66" wide units have off-set double doors. 72" wide units have two doors. Units with two doors have two locks.

### Application Notes

Touchdown kits are intended for use with steel door fronts only. (See S2 overhead accessories for Touch-down kits for overheads)

Add \$157 list for Touch Down mechanism. Touch Down requires adding an "**E**" to the pattern number as indicated MS2PM30**E**L. For units with two doors add \$314 to the list.

### **Critical Dimensions**

Dimensions under,  $\bm{w}, \bm{d}$  and  $\bm{h}$  are actual to the nearest  ${}^1\!/{}_{16}{}''$ 

### Overhead Storage Steel Front with Morrison Mounting Brackets *Up-Mount Overhead Storage*

description	W	d	h	lock	pattern no.	P1	P2	P3
Up-mount overhead cabinet with back and lock	297/8"	141/8″	15''	Y	MS2UM30L	\$726.	\$764.	\$799.
$\sim$	35 7/8"	141/8"	15"	Y	MS2UM36L	751.	790.	827.
	41 7/8"	141/8"	15"	Y	MS2UM42L	774.	811.	849.
	47 %"	141/8"	15"	Y	MS2UM48L	785.	823.	866.
	53 7/8″	141/8"	15"	Y	MS2UM54L	1,057.	1,109.	1,165.
	59 <sup>7</sup> /8″	141/8"	15"	Y	MS2UM60L	1,057.	1,109.	1,165.
v	65 7/8″	141/8"	15″	Y	MS2UM66L	1,103.	1,158.	1,217.
	71 %"	141/8"	15''	Y	MS2UM72L	1,103.	1,158.	1,217.
Series 2 Morrison Front Up-mount Overhead	12³/16″	<sup>7</sup> /8″	<sup>113</sup> /4″		MB1U18	164.	171.	181.

### Bracket (Morrison)

 $\supset$ 

Order Co	de	Specification Information	Application Notes	Critical Dimensions
Example: MS2 UM 30 L NJ	MS2UM30L-NJ Series 2 Morrison Front Up-mount overhead 30" wide Locking Med Grey paint finish	Deduct \$20 from the list price for non-locking units. Substitute the "L" suffix with a "N" within the pattern number to designate a non-locking unit, <i>example</i> (MS2UM30N). Units with two doors, deduct \$40 from the list. 24" through 48" wide units have a single door. 54" through 66" wide units have off-set double doors. 72" wide units have two doors. Units with two doors have two locks.	Touchdown kits are intended for use with steel door fronts only. (See S2 overhead accessories for Touch-down kits for overheads) Add \$157 list for Touch Down mechanism. Touch Down requires adding an " <b>E</b> " to the pattern number as indicated MS2UM30 <b>E</b> L. For units with two doors add \$314 to the list.	Dimensions under, <b>w, d</b> and <b>h</b> are actual to the nearest <sup>1</sup> /16".

Up-mount brackets are required and must be ordered separately.

### Bookshelves with Morrison Mounting Brackets

description	W	d	h	pattern no.	P1	P2	P3
Overhead Book Shelf	23 7/8"	141/8″	8″	MS2BS24	\$164.	\$164.	\$172.
1	297/8″	14 1/8"	8″	MS2BS30	170.	170.	180.
	35 7/8″	14 1/8"	8″	MS2BS36	178.	178.	186.
	41 7/8"	14 1/8"	8″	MS2BS42	178.	178.	186.
	47 7/8"	14 1/8"	8″	MS2BS48	184.	184.	192.
	53 7/8″	14 1/8"	8″	MS2BS54	217.	217.	229.
	59 <i>°</i> /8″	14 1/8"	8″	MS2BS60	217.	217.	229.
	65 %	14 1/8"	8″	MS2BS66	224.	224.	235.
	71 7/8″	141/8″	8″	MS2BS72	224.	224.	235.

Order Cod	de	Specification Information	Application Notes	<b>Critical Dimensions</b>
Example:	MS2BS30-NJ			Dimensions under, <b>w, d</b> and <b>h</b> a
MS2	Series 2 Morrison Front			actual to the nearest 1/16".
BS	Book Shelf			
24	24" wide			
NJ	Med Grey paint finish			

description	type	W	d	h	lock	pattern no.	P1	P2	P3
42" High Side Access Bookcase tower with two	left hand	147/8″	$23^{1/2''}$	41 5/16"	Y	MT3SBLH4215BBFL	\$1,714.	\$1,802.	\$1,892.
box and one file drawer (right hand shown)	right hand	14 %"	$23^{1/2''}$	41 5/16"	Y	MT3SBRH4215BBFL	1,714.	1,802.	1,892.
42" High Side Access Bookcase tower with two	left hand	14 %"	231/2"	41 5/16"	Y	MT3SBLH4215FFL	1,638.	1,717.	1,805.
file drawers (right hand shown)	right hand	147/8″	$23^{1/2''}$	41 5/16"	Y	MT3SBRH4215FFL	1,638.	1,717.	1,805.
50" High Single Door tower with two box and one	left hand	147/8″	23 <sup>1</sup> /2"	485/16"	Y	MT3SLH5015BBFL	2,010.	2,110.	2,217.
file drawer (left hand shown)	right hand	14 %"	$23^{1}/2''$	485/16"	Υ	MT3SRH5015BBFL	2,010.	2,110.	2,217.
$\sim$									



Order Code

Example:	MT3SBLH5715BBFL- NJ
MT3	Series 2 Morrison Front
SB	Side Access Bookcase
LH	Left Hand Access
57	57″ High
15	15" Wide
В	Box Drawer
В	Box Drawer
F	File Drawer
L	Locking
NJ	Medium Grey paint finish
	-

### **Specification Information**

For non-locking towers, deduct \$60 from the list price for single and double door units or \$75 list for units with wardrobe. Subtitute the "L" suffix with a "N"within the pattern number to designate a non-locking unit, example (MT3SLH6415BBFN) "M" drawers consisting of a box drawer body with a file drawer head are available by substituting any two "B" or any one "F" character within the pattern number, example (MT3SLH6415MFN). Multiple "M" drawers may be specified providing they equal the total modules available.

A 6" drawer, behind a cupboard door is available by adding the numeral 1 to the end of the pattern number, example (MT3SLH6415BBFL1)Note: 6" drawer behind doors are not available within the wardrobe portion of towers. Drawers behind doors can be specified with fronts painted in one of 6 accent colors. If an accent color is not selected the fronts will be painted black. Accent colors include, (MEY) Memo Yellow, (MRG) Marine Grey, (SFG) Seafoam Green, (REG) Robbins Egg Blue, (SSP) Sunset Pink and (KRD) Knoll Red.

Note: Drawer behind doors list pricing is as follows: 1=\$250

Hanging rails and other accessories are not included and must be ordered separately. Hanging rails are included with 24" and 30" wide lateral drawers only. (See Tower Accessories for pricing and order entry information)

**Application Notes** 

Half depth adjustable shelves and coat hooks may be ordered separately allowing the cupboard area of the 15", 24" and 30"wide towers to support binders as well as shorter coats. (See Tower Accessories for pricing and order entry information)

Single door towers: Include (2) locks. Double door towers: Include (2) locks. Wardrobe towers: Include (3) locks. 15" wide Side Access Bookcase and Display towers: Include (1) lock. 24" wide Side Access Bookcase and Display towers: Include (2) locks

### Critical Dimensions

Dimensions under,  $\bm{w}, \bm{d}$  and  $\bm{h}$  are actual to the nearest  ${}^{1}\!/{16''}$ 

 $42^{\prime\prime},\,50^{\prime\prime},\,57^{\prime\prime}$  and  $64^{\prime\prime}$  Tower Internal Dimensions

- Box and M drawer height: 4<sup>5</sup>/16"
- Box and M drawer width: 12<sup>1</sup>/16"
- Box and M drawer depth: 18<sup>3</sup>/8"
- File drawer height: 9<sup>1</sup>/4"
- File drawer width: 12<sup>1</sup>/16"
- File drawer depth: 18<sup>3</sup>/8"

description	type	W	d	h	lock	pattern no.	P1	P2	P3
50" High Single Door tower with two file drawers	left hand	$14^{7}/8''$	$23^{1/2''}$	485/16"	Y	MT3SLH5015FFL	\$1,812.	\$1,902.	\$1,998.
(right hand shown)	right hand	147/8″	$23^{1/2''}$	485/16"	Y	MT3SRH5015FFL	1,812.	1,902.	1,998.
50" High Single Door tower with two box and two	left hand	14 %"	$23^{1/2''}$	48 5/16"	Y	MT3SLH5015BBFFL	2,200.	2,312.	2,425.
file drawers (right hand shown)	right hand	14 %"	$23^{1/2''}$	485/16"	Y	MT3SRH5015BBFFL	2,200.	2,312.	2,425.

50" High Single Door tower with three file	left hand	14 %"	$23^{1/2''}$	485/16″	Y	MT3SLH5015FFFL	2,033.	2,134.	2,242.
drawers (right hand shown)	right hand	14 %"	$23^{1/2''}$	485/16"	Y	MT3SRH5015FFFL	2,033.	2,134.	2,242.

Example:	MT3SBLH5715BBFL- NJ
MT3	Series 2 Morrison Front
SB	Side Access Bookcase
LH	Left Hand Access
57	57″ High
15	15" Wide
В	Box Drawer
В	Box Drawer
F	File Drawer
L	Locking
NJ	Medium Grey paint finish

### **Specification Information**

For non-locking towers, deduct \$60 from the list price for single and double door units or \$75 list for units with wardrobe. Subtitute the "L" suffix with a "N" within the pattern number to designate a non-locking unit, example (MT3SLH6415BBFN) "M" drawers consisting of a box drawer body with a file drawer head are available by substituting any two "B" or any one "F" character within the pattern number, example (MT3SLH6415MFN). Multiple "M" drawers may be specified providing they equal the total modules available.

A 6" drawer, behind a cupboard door is available by adding the numeral 1 to the end of the pattern number, example (MT3SLH6415BBFL1)Note: 6" drawer behind doors are not available within the wardrobe portion of towers. Drawers behind doors can be specified with fronts painted in one of 6 accent colors. If an accent color is not selected the fronts will be painted black. Accent colors include, (MEY) Memo Yellow, (MRG) Marine Grey, (SFG) Seafoam Green, (REG) Robbins Egg Blue, (SSP) Sunset Pink and (KRD) Knoll Red.

Note: Drawer behind doors list pricing is as follows: 1=\$250

Application Notes

Hanging rails and other accessories are not included and must be ordered separately. Hanging rails are included with 24" and 30" wide lateral drawers only. (See Tower Accessories for pricing and order entry information)

Half depth adjustable shelves and coat hooks may be ordered separately allowing the cupboard area of the 15", 24" and 30"wide towers to support binders as well as shorter coats. (See Tower Accessories for pricing and order entry information)

Single door towers: Include (2) locks. Double door towers: Include (2) locks. Wardrobe towers: Include (3) locks. 15" wide Side Access Bookcase and Display towers: Include (1) lock. 24" wide Side Access Bookcase and Display towers: Include (2) locks

### Critical Dimensions

Dimensions under,  $\bm{w}, \bm{d}$  and  $\bm{h}$  are actual to the nearest  $1\!\!\!/16''$ 

 $42^{\prime\prime},\,50^{\prime\prime},\,57^{\prime\prime}$  and  $64^{\prime\prime}$  Tower Internal Dimensions

- Box and M drawer height: 4<sup>5</sup>/16"
- Box and M drawer width: 12<sup>1</sup>/16"
- Box and M drawer depth: 18<sup>3</sup>/8"
- File drawer height: 9<sup>1</sup>/4"
- File drawer width: 12<sup>1</sup>/16"
- File drawer depth: 18<sup>3</sup>/8"

description	type	W	d	h	lock	pattern no.	P1	P2	P3
50″ High Side Access Bookcase tower with two	left hand	14 %"	$23^{1}/2''$	485/16"	Y	MT3SBLH5015BBFL	\$1,807.	\$1,897.	\$1,993.
box and one file drawer (right hand shown)	right hand	147/8″	$23^{1/2''}$	485/16"	Y	MT3SBRH5015BBFL	1,807.	1,897.	1,993.
50" High Side Access Bookcase tower with two	left hand	14 %"	$23^{1/2''}$	485/16"	Y	MT3SBLH5015FFL	1,714.	1,802.	1,892.
file drawers (right hand shown)	right hand	147/8″	$23^{1}/_{2}''$	485/16"	Y	MT3SBRH5015FFL	1,714.	1,802.	1,892.
57" High Single Door tower with two file drawers	left hand	14 %"	$23^{1/2''}$	56³/16″	Y	MT3SLH5715FFL	1,859.	2,138.	2,230.
(right hand shown)	right hand	14 %"	$23^{1/2''}$	56³/16″	Y	MT3SRH5715FFL	1,859.	2,138.	2,230.



### Order Code

Example:	MT3SBLH5715BBFL- NJ
MT3	Series 2 Morrison Front
SB	Side Access Bookcase
LH	Left Hand Access
57	57″ High
15	15" Wide
В	Box Drawer
В	Box Drawer
F	File Drawer
L	Locking
NJ	Medium Grey paint
	finish

### **Specification Information**

For non-locking towers, deduct \$60 from the list price for single and double door units or \$75 list for units with wardrobe. Subtitute the "L" suffix with a "N" within the pattern number to designate a non-locking unit, example (MT3SLH6415BBFN) "M" drawers consisting of a box drawer body with a file drawer head are available by substituting any two "B" or any one "F" character within the pattern number, example (MT3SLH6415MFN). Multiple "M" drawers may be specified providing they equal the total modules available.

A 6" drawer, behind a cupboard door is available by adding the numeral 1 to the end of the pattern number, example (MT3SLH6415BBFL1)Note: 6" drawer behind doors are not available within the wardrobe portion of towers. Drawers behind doors can be specified with fronts painted in one of 6 accent colors. If an accent color is not selected the fronts will be painted black. Accent colors include, (MEY) Memo Yellow, (MRG) Marine Grey, (SFG) Seafoam Green, (REG) Robbins Egg Blue, (SSP) Sunset Pink and (KRD) Knoll Red.

Note: Drawer behind doors list pricing is as follows: 1=\$250

Hanging rails and other accessories are not included and must be ordered separately. Hanging rails are included with 24" and 30" wide lateral drawers only. (See Tower Accessories for pricing and order entry information)

**Application Notes** 

Half depth adjustable shelves and coat hooks may be ordered separately allowing the cupboard area of the 15", 24" and 30"wide towers to support binders as well as shorter coats. (See Tower Accessories for pricing and order entry information)

Single door towers: Include (2) locks. Double door towers: Include (2) locks. Wardrobe towers: Include (3) locks. 15" wide Side Access Bookcase and Display towers: Include (1) lock. 24" wide Side Access Bookcase and Display towers: Include (2) locks

### Critical Dimensions

Dimensions under,  $\bm{w}, \bm{d}$  and  $\bm{h}$  are actual to the nearest  ${}^1\!/{16''}$ 

 $42^{\prime\prime},\,50^{\prime\prime},\,57^{\prime\prime}$  and  $64^{\prime\prime}$  Tower Internal Dimensions

- Box and M drawer height: 4<sup>5</sup>/16"
- Box and M drawer width: 12<sup>1</sup>/16"
- Box and M drawer depth: 18<sup>3</sup>/8"
- File drawer height: 9<sup>1</sup>/4"
- File drawer width: 12<sup>1</sup>/16"
- File drawer depth: 18<sup>3</sup>/8"

description	type	W	d	h	lock	pattern no.	P1	P2	P3
57" High Single Door tower with two box and one	left hand	14 %"	$23^{1/2''}$	56³/16″	Y	MT3SLH5715BBFL	\$2,057.	\$2,365.	\$2,466.
file drawer (left hand shown)	right hand	147/8″	$23^{1}/2''$	56 <sup>3</sup> /16"	Y	MT3SRH5715BBFL	2,057.	2,365.	2,466.
57" High Single Door tower with three file	left hand	14 %"	23 ½″	57³/16″	Y	MT3SLH5715FFFL	2,079.	2,390.	2,493.
drawers (right hand shown)	right hand	14 %"	$23^{1}/2''$	57³/16″	Y	MT3SRH5715FFFL	2,079.	2,390.	2,493.
57" High Side Access Bookcase tower with two	left hand	14 %"	$23^{1/2''}$	56 <sup>3</sup> /16"	Y	MT3SBLH5715FFL	1,811.	2,084.	2,173.
file drawers (right hand shown)	right hand	14 %"	$23^{1/2''}$	56³/16″	Y	MT3SBRH5715FFL	1,811.	2,084.	2,173.
Ê									

**Order Code** 

Example:	MT3SBLH5715BBFL- NJ
MT3	Series 2 Morrison Front
SB	Side Access Bookcase
LH	Left Hand Access
57	57″ High
15	15" Wide
В	Box Drawer
В	Box Drawer
F	File Drawer
L	Locking
NJ	Medium Grey paint finish

### **Specification Information**

For non-locking towers, deduct \$60 from the list price for single and double door units or \$75 list for units with wardrobe. Subtitute the "L" suffix with a "N" within the pattern number to designate a non-locking unit, example (MT3SLH6415BBFN) "M" drawers consisting of a box drawer body with a file drawer head are available by substituting any two "B" or any one "F" character within the pattern number, example (MT3SLH6415MFN). Multiple "M" drawers may be specified providing they equal the total modules available.

A 6" drawer, behind a cupboard door is available by adding the numeral 1 to the end of the pattern number, example (MT3SLH6415BBFL1)Note: 6" drawer behind doors are not available within the wardrobe portion of towers. Drawers behind doors can be specified with fronts painted in one of 6 accent colors. If an accent color is not selected the fronts will be painted black. Accent colors include, (MEY) Memo Yellow, (MRG) Marine Grey, (SFG) Seafoam Green, (REG) Robbins Egg Blue, (SSP) Sunset Pink and (KRD) Knoll Red.

Note: Drawer behind doors list pricing is as follows: 1=\$250

Application Notes Hanging rails and other accessories

are not included and must be ordered separately. Hanging rails are included with 24" and 30" wide lateral drawers only. (See Tower Accessories for pricing and order entry information)

Half depth adjustable shelves and coat hooks may be ordered separately allowing the cupboard area of the 15", 24" and 30"wide towers to support binders as well as shorter coats. (See Tower Accessories for pricing and order entry information)

Single door towers: Include (2) locks. Double door towers: Include (2) locks. Wardrobe towers: Include (3) locks. 15" wide Side Access Bookcase and Display towers: Include (1) lock. 24" wide Side Access Bookcase and Display towers: Include (2) locks

### Critical Dimensions

Dimensions under,  $\boldsymbol{w},\boldsymbol{d}$  and  $\boldsymbol{h}$  are actual to the nearest  $^{1\!}/\!16''$ 

 $42^{\prime\prime},\,50^{\prime\prime},\,57^{\prime\prime}$  and  $64^{\prime\prime}$  Tower Internal Dimensions

- Box and M drawer height: 4<sup>5</sup>/16"
- Box and M drawer width: 12<sup>1</sup>/16"
- Box and M drawer depth: 183/8"
- File drawer height: 9<sup>1</sup>/4"
- File drawer width: 12<sup>1</sup>/16"
- File drawer depth: 18<sup>3</sup>/8"

description	type	w	d	h	lock	pattern no.	P1	P2	P3
57" High Side Access Bookcase tower with two	left hand	147/8″	23 <sup>1</sup> /2"	56³/16″	Y	MT3SBLH5715BBFL	\$1,839.	\$2,115.	\$2,206.
box and one file drawer (right hand shown)	right hand	14 %"	$23^{1/2''}$	56³/16″	Υ	MT3SBRH5715BBFL	1,839.	2,115.	2,206.
64" High Single Door tower with two box and one	left hand	147/8″	$23^{1}/2''$	63 5/16"	Y	MT3SLH6415BBFL	2,105.	2,211.	2,321.
file drawer (right hand shown)	right hand	14 %"	$23^{1/2''}$	635/16"	Y	MT3SRH6415BBFL	2,105.	2,211.	2,321.

64" High Single Door tower with two file drawers	left hand	$14^{7}/8''$	$23^{1/2''}$	635/16"	Y	MT3SLH6415FFL	1,908.	2,003.	2,104.
(right hand shown)	right hand	147/8″	$23^{1/2''}$	635/16"	Y	MT3SRH6415FFL	1,908.	2,003.	2,104.



Order	Code

Example:	MT3SBLH5715BBFL- NJ
MT3	Series 2 Morrison Front
SB	Side Access Bookcase
LH	Left Hand Access
57	57″ High
15	15" Wide
В	Box Drawer
В	Box Drawer
F	File Drawer
L	Locking
NJ	Medium Grey paint finish

### Specification Information

For non-locking towers, deduct \$60 from the list price for single and double door units or \$75 list for units with wardrobe. Subtitute the "L" suffix with a "N"within the pattern number to designate a non-locking unit, example (MT3SLH6415BBFN) "M" drawers consisting of a box drawer body with a file drawer head are available by substituting any two "B" or any one "F" character within the pattern number, example (MT3SLH6415MFN). Multiple "M" drawers may be specified providing they equal the total modules available.

A 6" drawer, behind a cupboard door is available by adding the numeral 1 to the end of the pattern number, example (MT3SLH6415BBFL1)Note: 6" drawer behind doors are not available within the wardrobe portion of towers. Drawers behind doors can be specified with fronts painted in one of 6 accent colors. If an accent color is not selected the fronts will be painted black. Accent colors include, (MEY) Memo Yellow, (MRG) Marine Grey, (SFG) Seafoam Green, (REG) Robbins Egg Blue, (SSP) Sunset Pink and (KRD) Knoll Red.

Note: Drawer behind doors list pricing is as follows: 1=\$250

Hanging rails and other accessories are not included and must be ordered separately. Hanging rails are included with 24" and 30" wide lateral drawers only. (See Tower Accessories for pricing and order entry information)

**Application Notes** 

Half depth adjustable shelves and coat hooks may be ordered separately allowing the cupboard area of the 15", 24" and 30"wide towers to support binders as well as shorter coats. (See Tower Accessories for pricing and order entry information)

Single door towers: Include (2) locks. Double door towers: Include (2) locks. Wardrobe towers: Include (3) locks. 15" wide Side Access Bookcase and Display towers: Include (1) lock. 24" wide Side Access Bookcase and Display towers: Include (2) locks

### Critical Dimensions

Dimensions under,  $\bm{w}, \bm{d}$  and  $\bm{h}$  are actual to the nearest  ${}^1\!/{16''}$ 

 $42^{\prime\prime},\,50^{\prime\prime},\,57^{\prime\prime}$  and  $64^{\prime\prime}$  Tower Internal Dimensions

- Box and M drawer height: 4<sup>5</sup>/16"
- Box and M drawer width: 12<sup>1</sup>/16"
- Box and M drawer depth: 183/8"
- File drawer height: 9<sup>1</sup>/4″
- File drawer width: 121/16"
- File drawer depth: 18<sup>3</sup>/8"

description	type	W	d	h	lock	pattern no.	P1	P2	P3
64" High Single Door tower with two box and two	left hand	14 %"	$23^{1/2''}$	63 5/16"	Y	MT3SLH6415BBFFL	\$2,277.	\$2,389.	\$2,509.
file drawers (right hand shown)	right hand	147/8″	$23^{1/2''}$	63 5/16"	Y	MT3SRH6415BBFFL	2,277.	2,389.	2,509.
64" High Single Door tower with three file	left hand	14 %"	23 <sup>1</sup> /2"	63 <sup>5</sup> /16″	Y	MT3SLH6415FFFL	2,126.	2,231.	2,343.
drawers (right hand shown)	right hand	14 %"	$23^{1/2''}$	63 5/16"	Y	MT3SRH6415FFFL	2,126.	2,231.	2,343.
	_						_	_	
64" High Single Door tower with four file drawers	left hand	14 %"	$23^{1/2''}$	63 5/16"	Y	MT3SLH6415FFFFL	2,311.	2,423.	2,546.
(right hand shown)	right hand	147/8″	$23^{1/2''}$	63 5/16"	Y	MT3SRH6415FFFFL	2,311.	2,423.	2,546.

**Order Code** 

Example:	MT3SBLH5715BBFL- NJ
MT3	Series 2 Morrison Front
SB	Side Access Bookcase
LH	Left Hand Access
57	57″ High
15	15" Wide
В	Box Drawer
В	Box Drawer
F	File Drawer
L	Locking
NJ	Medium Grey paint
	finish

### **Specification Information**

For non-locking towers, deduct \$60 from the list price for single and double door units or \$75 list for units with wardrobe. Subtitute the "L" suffix with a "N" within the pattern number to designate a non-locking unit, example (MT3SLH6415BBFN) "M" drawers consisting of a box drawer body with a file drawer head are available by substituting any two "B" or any one "F" character within the pattern number, example (MT3SLH6415MFN). Multiple "M" drawers may be specified providing they equal the total modules available.

A 6" drawer, behind a cupboard door is available by adding the numeral 1 to the end of the pattern number, example (MT3SLH6415BBFL1)Note: 6" drawer behind doors are not available within the wardrobe portion of towers. Drawers behind doors can be specified with fronts painted in one of 6 accent colors. If an accent color is not selected the fronts will be painted black. Accent colors include, (MEY) Memo Yellow, (MRG) Marine Grey, (SFG) Seafoam Green, (REG) Robbins Egg Blue, (SSP) Sunset Pink and (KRD) Knoll Red.

Note: Drawer behind doors list pricing is as follows: 1=\$250

Application Notes

Hanging rails and other accessories are not included and must be ordered separately. Hanging rails are included with 24" and 30" wide lateral drawers only. (See Tower Accessories for pricing and order entry information)

Half depth adjustable shelves and coat hooks may be ordered separately allowing the cupboard area of the 15", 24" and 30"wide towers to support binders as well as shorter coats. (See Tower Accessories for pricing and order entry information)

Single door towers: Include (2) locks. Double door towers: Include (2) locks. Wardrobe towers: Include (3) locks. 15" wide Side Access Bookcase and Display towers: Include (1) lock. 24" wide Side Access Bookcase and Display towers: Include (2) locks

### Critical Dimensions

Dimensions under,  $\boldsymbol{w}, \boldsymbol{d}$  and  $\boldsymbol{h}$  are actual to the nearest  ${}^{1}\!/{}^{16}''$ 

 $42^{\prime\prime},\,50^{\prime\prime},\,57^{\prime\prime}$  and  $64^{\prime\prime}$  Tower Internal Dimensions

- Box and M drawer height: 45/16"
- Box and M drawer width: 12<sup>1</sup>/16"
- Box and M drawer depth: 18<sup>3</sup>/8"
- File drawer height: 9<sup>1</sup>/4"
- File drawer width: 12<sup>1</sup>/16"
- File drawer depth: 18<sup>3</sup>/8"

description	type	W	d	h	lock	pattern no.	P1	P2	P3
64" High Side Access Bookcase tower with two	left hand	$14^{7}/8''$	$23^{1/2''}$	635/16"	Y	MT3SBLH6415BBFL	\$1,870.	\$1,964.	\$2,062.
box and one file drawer (right hand shown)	right hand	147/8"	$23^{1}/2''$	635/16"	Y	MT3SBRH6415BBFL	1,870.	1,964.	2,062.
64" High Side Access Bookcase tower with two	left hand	147/8″	231/2"	63 5/16"	Y	MT3SBLH6415FFL	1,779.	1,867.	1,961.
file drawers (right hand shown)	right hand	15″	$23^{1/2''}$	635/16"	Y	MT3SBRH6415FFL	1,779.	1,867.	1,961.
64" Side Access Display tower with two box and	left hand	147/8″	23 <sup>1</sup> /2"	63 5/16"	Y	MT3BDLH6415BBFL	1,895.	1,991.	2,088.
one file drawer (right hand shown)	right hand	15″	$23^{1/2''}$	635/16"	Y	MT3BDRH6415BBFL	1,895.	1,991.	2,088.
$\bigtriangleup$									



Order Code

Example:	MT3SBLH5715BBFL- NJ
MT3	Series 2 Morrison Front
SB	Side Access Bookcase
LH	Left Hand Access
57	57″ High
15	15" Wide
В	Box Drawer
В	Box Drawer
F	File Drawer
L	Locking
NJ	Medium Grey paint finish

### **Specification Information**

For non-locking towers, deduct \$60 from the list price for single and double door units or \$75 list for units with wardrobe. Subtitute the "L" suffix with a "N" within the pattern number to designate a non-locking unit, example (MT3SLH6415BBFN) "M" drawers consisting of a box drawer body with a file drawer head are available by substituting any two "B" or any one "F" character within the pattern number, example (MT3SLH6415MFN). Multiple "M" drawers may be specified providing they equal the total modules available.

A 6" drawer, behind a cupboard door is available by adding the numeral 1 to the end of the pattern number, example (MT3SLH6415BBFL1)Note: 6" drawer behind doors are not available within the wardrobe portion of towers. Drawers behind doors can be specified with fronts painted in one of 6 accent colors. If an accent color is not selected the fronts will be painted black. Accent colors include, (MEY) Memo Yellow, (MRG) Marine Grey, (SFG) Seafoam Green, (REG) Robbins Egg Blue, (SSP) Sunset Pink and (KRD) Knoll Red.

Note: Drawer behind doors list pricing is as follows: 1=\$250

Hanging rails and other accessories are not included and must be ordered separately. Hanging rails are included with 24" and 30" wide lateral drawers only. (See Tower Accessories for pricing and order entry information)

**Application Notes** 

Half depth adjustable shelves and coat hooks may be ordered separately allowing the cupboard area of the 15", 24" and 30"wide towers to support binders as well as shorter coats. (See Tower Accessories for pricing and order entry information)

Single door towers: Include (2) locks. Double door towers: Include (2) locks. Wardrobe towers: Include (3) locks. 15" wide Side Access Bookcase and Display towers: Include (1) lock. 24" wide Side Access Bookcase and Display towers: Include (2) locks

### Critical Dimensions

Dimensions under,  $\bm{w}, \bm{d}$  and  $\bm{h}$  are actual to the nearest  ${}^1\!/{16''}$ 

 $42^{\prime\prime},\,50^{\prime\prime},\,57^{\prime\prime}$  and  $64^{\prime\prime}$  Tower Internal Dimensions

- Box and M drawer height: 45/16"
- Box and M drawer width: 12<sup>1</sup>/16"
- Box and M drawer depth: 18<sup>3</sup>/8"
- File drawer height: 9<sup>1</sup>/4"
- File drawer width: 12<sup>1</sup>/16"
- File drawer depth: 18<sup>3</sup>/8"

description	type	W	d	h	lock	pattern no.	P1	P2	P3
64" Side Access Display tower with two file	left hand	147/8″	$23^{1/2''}$	63 5/16"	Y	MT3BDLH6415FFL	\$1,802.	\$1,893.	\$1,986.
drawers (right hand shown)	right hand	147/8″	$23^{1}/2''$	635/16"	Y	MT3BDRH6415FFL	1,802.	1,893.	1,986.

# Ø

#### **Order Code**

Example:	MT3SBLH5715BBFL- NJ
MT3	Series 2 Morrison Front
SB	Side Access Bookcase
LH	Left Hand Access
57	57″ High
15	15" Wide
В	Box Drawer
В	Box Drawer
F	File Drawer
L	Locking
NJ	Medium Grey paint
	finish

### **Specification Information**

For non-locking towers, deduct \$60 from the list price for single and double door units or \$75 list for units with wardrobe. Subtitute the "L" suffix with a "N" within the pattern number to designate a non-locking unit, example (MT3SLH6415BBFN) "M" drawers consisting of a box drawer body with a file drawer head are available by substituting any two "B" or any one "F" character within the pattern number, example (MT3SLH6415MFN). Multiple "M" drawers may be specified providing they equal the total modules available.

A 6" drawer, behind a cupboard door is available by adding the numeral 1 to the end of the pattern number, example (MT3SLH6415BBFL1)Note: 6" drawer behind doors are not available within the wardrobe portion of towers. Drawers behind doors can be specified with fronts painted in one of 6 accent colors. If an accent color is not selected the fronts will be painted black. Accent colors include, (MEY) Memo Yellow, (MRG) Marine Grey, (SFG) Seafoam Green, (REG) Robbins Egg Blue, (SSP) Sunset Pink and (KRD) Knoll Red.

Note: Drawer behind doors list pricing is as follows: 1=\$250

#### **Application Notes**

Hanging rails and other accessories are not included and must be ordered separately. Hanging rails are included with 24" and 30" wide lateral drawers only. (See Tower Accessories for pricing and order entry information)

Half depth adjustable shelves and coat hooks may be ordered separately allowing the cupboard area of the 15", 24" and 30"wide towers to support binders as well as shorter coats. (See Tower Accessories for pricing and order entry information)

Single door towers: Include (2) locks. Double door towers: Include (2) locks. Wardrobe towers: Include (3) locks. 15" wide Side Access Bookcase and Display towers: Include (1) lock. 24" wide Side Access Bookcase and Display towers: Include (2) locks

### **Critical Dimensions**

Dimensions under,  ${\bm w}, {\bm d}$  and  ${\bm h}$  are actual to the nearest 1/16''

 $42^{\prime\prime},\,50^{\prime\prime},\,57^{\prime\prime}$  and  $64^{\prime\prime}$  Tower Internal Dimensions

- Box and M drawer height: 4<sup>5</sup>/16"
- Box and M drawer width: 12<sup>1</sup>/16"
- Box and M drawer depth: 18<sup>3</sup>/<sub>8</sub>"
- File drawer height: 9<sup>1</sup>/4"
- File drawer width: 12<sup>1</sup>/16"
- File drawer depth: 18<sup>3</sup>/8"

description	type	W	d	h	lock	pattern no.	P1	P2	P3
42" High Side Access Bookcase with two box and	left hand	23 7/8"	23 <sup>1</sup> /2″	41 5/16"	Y	MT3WSBLH4224BBFL	\$2,486.	\$2,608.	\$2,740.
one file drawer with wardrobe (left hand shown)	right hand	23 7/8"	$23^{1/2''}$	41 5/16"	Y	MT3WSBRH4224BBFL	2,486.	2,608.	2,740.
42″ High Side Access Bookcase with two file	left hand	23 7/8"	23 1/2"	41 5/16"	Y	MT3WSBLH4224FFL	2,390.	2,507.	2,635.
drawers with wardrobe (left hand shown)	right hand	23 7/8"	$23^{1/2''}$	41 5/16"	Y	MT3WSBRH4224FFL	2,390.	2,507.	2,635.
50″ High Double Door tower with one wide drawer		23 7/8"	$23^{1}/_{2}''$	485/16″	Y	MT3D5024WL	2,103.	2,208.	2,318.

K	

Order Co	de	Specification Information	Critical Dimensions	
Example:	MT3SBLH5724BBFL- NJ	For non-locking towers, deduct \$60 from the list price for single and	<b>Note</b> : 6" drawer behind doors are not available within the wardrobe	Dimensions under, <b>w, d</b> and <b>h</b> are actual to the nearest <sup>1</sup> /16"
MT3	Series 2 Morrison Front	double door units or \$75 list for units with wardrobe. Subtitute the	portion of towers. Drawers behind doors can be specified with fronts	50", 57" and 64" Tower Internal
SB	Side Access Bookcase	"L" suffix with a " <b>N</b> "within the	painted in one of 6 accent colors. If	Dimensions
LH	Left Hand Access	pattern number to designate a	an accent color is not selected the	• Box and M drawer height: 45/16"
57	57″ High	non-locking unit, example (MT3SLH6424BBF <b>N</b> )	fronts will be painted black. Accent colors include, <b>(MEY)</b> Memo Yellow,	<ul> <li>Box and M drawer width: 12<sup>1</sup>/16"</li> <li>Box and M drawer depth: 18<sup>3</sup>/8"</li> </ul>
24	24" Wide	( /	(MRG) Marine Grey, (SFG) Seafoam	<ul> <li>File drawer height: 9<sup>1</sup>/4"</li> </ul>
В	Box Drawer	<b>"M"</b> drawers consisting of a box drawer body with a file drawer head	Green, (REG) Robbins Egg Blue,	<ul> <li>File drawer width: 12<sup>1</sup>/16"</li> </ul>
В	Box Drawer	are available by substituting any two	<b>(SSP)</b> Sunset Pink and <b>(KRD)</b> Knoll Red.	<ul> <li>File drawer depth: 18<sup>3</sup>/8"</li> <li>Wide drawer height: 9<sup>9</sup>/16"</li> </ul>
F	File Drawer	"B" or any one "F" character within		<ul> <li>Wide drawer width: 20<sup>3</sup>/4"</li> </ul>
L	Locking	the pattern number, example	Note: Drawer behind door list	• Wide drawer depth: 22 <sup>7</sup> /8″
NJ	Medium Grey paint finish	(MT3SLH6424 <b>M</b> FN). Multiple " <b>M</b> " drawers may be specified providing they equal the total modules available.	pricing is as follows: 1=\$250 Application Notes	<b>Note:</b> All towers are configured from the top down with standard combinations of box and file

A 6" drawer, behind a cupboard door is available by adding the numeral 1 to the end of the pattern number, example (MT3SLH6424BBFL1)

Single door towers: Include (2) locks. Double door towers: Include (2) locks. Wardrobe towers: Include (3) locks. 15" wide Side Access Bookcase and Display towers: Include (1) lock. 24" wide Side Access Bookcase and Display towers: Include (2) locks

### ٩p

Hanging rails and other accessories are not included and must be ordered separately. Hanging rails are included for 24" and 30" wide lateral drawers only. (See Tower Accessories for pricing and order entry information)

Half depth adjustable shelves and coat hooks may be ordered separately allowing the cupboard area of the 15", 24" and 30" wide towers to support binders as well as shorter coats. (See Tower Accessories for pricing and order entry information)

ombinations of box and file drawers.

description	type	w	d	h	lock	pattern no.	P1	P2	P3
50″ High Double Door tower with two wide drawers		23 7/8"	$23^{1/2''}$	485/16″	Y	MT3D5024WWL	\$2,414.	\$2,534.	\$2,661.
50" High Side Access Bookcase with two box and	left hand	23 7/8"	$23^{1/2''}$	485/16"	Y	MT3WSBLH5024BBFL	2,496.	2,619.	2,750.
one file drawer with wardrobe (left hand shown)	right hand	23 7/8"	$23^{1/2''}$	485/16″	Y	MT3WSBRH5024BBFL	2,496.	2,619.	2,750.

50″ High Side Access Bookcase with two file	left hand	23 7/8"	$23^{1}/2''$	485/16″	Y	MT3WSBLH5024FFL	2,400.	2,518.	2,646.
drawers with wardrobe (left hand shown)	right hand	23 7/8"	$23^{1/2''}$	485/16″	Y	MT3WSBRH5024FFL	2,400.	2,518.	2,646.
~									



Order Co	de	Specification Information		Critical Dimensions		
Example:	MT3SBLH5724BBFL- NJ	For non-locking towers, deduct \$60 from the list price for single and	<b>Note</b> : 6" drawer behind doors are not available within the wardrobe	Dimensions under, <b>w</b> , <b>d</b> and <b>h</b> are actual to the nearest <sup>1</sup> /16"		
MT3	Series 2 Morrison Front	double door units or \$75 list for units with wardrobe. Subtitute the	portion of towers. Drawers behind doors can be specified with fronts	50", 57" and 64" Tower Internal		
SB	Side Access Bookcase	"L" suffix with a "N" within the	painted in one of 6 accent colors. If	Dimensions		
LH	Left Hand Access	pattern number to designate a	an accent color is not selected the	• Box and M drawer height: 4 <sup>5</sup> /16"		
57	57" High	non-locking unit, example	fronts will be painted black. Accent	• Box and M drawer width: 12 <sup>1</sup> /16"		
24	24" Wide	(MT3SLH6424BBFN)	colors include, <b>(MEY)</b> Memo Yellow, <b>(MRG)</b> Marine Grey, <b>(SFG)</b> Seafoam	<ul> <li>Box and M drawer depth: 18<sup>3</sup>/<sub>8</sub>"</li> <li>File drawer height: 9<sup>1</sup>/<sub>4</sub>"</li> </ul>		
В	Box Drawer	<b>"M</b> " drawers consisting of a box	Green, (REG) Robbins Egg Blue,	<ul> <li>File drawer width: 12<sup>1</sup>/16"</li> </ul>		
В	Box Drawer	drawer body with a file drawer head are available by substituting any two	(SSP) Sunset Pink and (KRD) Knoll	• File drawer depth: 18 <sup>3</sup> /8"		
F	File Drawer	"B" or any one "F" character within	Red.	<ul> <li>Wide drawer height: 9%16"</li> <li>Wide drawer width: 20%14"</li> </ul>		
L	Locking	the pattern number, example	Note: Drawer behind door list	• Wide drawer depth: 22 <sup>7</sup> /8"		
NJ	Medium Grey paint finish	(MT <sup>3</sup> SLH6424 <b>M</b> FN). Multiple " <b>M</b> " drawers may be specified providing they equal the total modules available.	pricing is as follows: 1=\$250 Application Notes	<b>Note:</b> All towers are configured from the top down with standard combinations of box and file		
				drawers.		

A 6" drawer, behind a cupboard door is available by adding the numeral 1 to the end of the pattern number, example (MT3SLH6424BBFL1)

Single door towers: Include (2) locks. Double door towers: Include (2) locks. Wardrobe towers: Include (3) locks. Wild Gide Access Bookcase and Display towers: Include (1) lock. 24" wide Side Access Bookcase and Display towers: Include (2) locks

Hanging rails and other accessories are not included and must be

ordered separately. Hanging rails are included for 24" and 30" wide lateral drawers only. (See Tower Accessories for pricing and order interview of the second entry information)

Half depth adjustable shelves and coat hooks may be ordered separately allowing the cupboard area of the 15", 24" and 30" wide towers to support binders as well as shorter coats. (See Tower Accessories for pricing and order entry information)

### Critical Dimensions

drawers.

description	type	W	d	h	lock	pattern no.	P1	P2	P3
50" High Single Door tower with two wide	left hand	23 7/8"	23 <sup>1</sup> /2"	485/16"	Y	MT3SLH5024WWL	\$2,068.	\$2,172.	\$2,282.
drawers (left hand shown)	right hand	23 7/8"	$23^{1/2''}$	485/16"	Y	MT3SRH5024WWL	2,068.	2,172.	2,282.
50" High Single Door tower with wide drawer (left	left hand	23 7/8"	$23^{1/2''}$	485/16"	Y	MT3SLH5024WL	1,741.	1,830.	1,920.
hand shown)	right hand	23 7/8"	$23^{1}/2''$	485/16"	Y	MT3SRH5024WL	1,741.	1,830.	1,920.
50" High tower with one box and two file drawers	left hand	23 7/8"	23 <sup>1</sup> /2"	485/16"	Y	MT3WSLH5024BFFL	2,386.	2,505.	2,630.
and door and wardrobe (left hand shown)	right hand	23 7/8"	23 <sup>1</sup> /2"	485/16"	Y	MT3WSRH5024BFFL	2,386.	2,505.	2,630.



Order Co	de	Specification				
Example:	MT3SBLH5724BBFL- NJ	For non-locki from the list p				
MT3	Series 2 Morrison Front	double door u units with war				
SB	Side Access Bookcase	"L" suffix with				
LH	Left Hand Access	pattern numb				
57	57″ High	non-locking u (MT3SLH642				
24	24" Wide	<b>`</b>				
В	Box Drawer	"M" drawers of drawer body v				
В	Box Drawer	are available				
F	File Drawer	"B" or any on				
L	Locking	the pattern nu (MT3SLH642				
NJ	Medium Grey paint finish	drawers may h				

### pecification Information

or non-locking towers, deduct \$60 om the list price for single and ouble door units or \$75 list for nits with wardrobe. Subtitute the L" suffix with a "N" within the attern number to designate a on-locking unit, example MT3SLH6424BBFN)

"M" drawers consisting of a box drawer body with a file drawer head are available by substituting any two "B" or any one "F" character within the pattern number, example (MT3SLH6424MFN). Multiple "M" drawers may be specified providing they equal the total modules available.

A 6" drawer, behind a cupboard door is available by adding the numeral 1 to the end of the pattern number, example (MT3SLH6424BBFL1)

Single door towers: Include (2) locks. Double door towers: Include (2) locks. Wardrobe towers: Include (3) locks. 15" wide Side Access Bookcase and Display towers: Include (1) lock. 24" wide Side Access Bookcase and Display towers: Include (2) locks **Note:** 6" drawer behind doors are not available within the wardrobe portion of towers. Drawers behind doors can be specified with fronts painted in one of 6 accent colors. If an accent color is not selected the fronts will be painted black. Accent colors include, **(MEY)** Memo Yellow, **(MRG)** Marine Grey, **(SFG)** Seafoam Green, **(REG)** Robbins Egg Blue, **(SSP)** Sunset Pink and **(KRD)** Knoll Red.

Note: Drawer behind door list pricing is as follows: 1=\$250

#### Application Notes

Hanging rails and other accessories are not included and must be ordered separately. Hanging rails are included for 24" and 30" wide lateral drawers only. (See Tower Accessories for pricing and order entry information)

Half depth adjustable shelves and coat hooks may be ordered separately allowing the cupboard area of the 15", 24" and 30" wide towers to support binders as well as shorter coats. (See Tower Accessories for pricing and order entry information)

### **Critical Dimensions**

Dimensions under,  $\bm{w}, \bm{d}$  and  $\bm{h}$  are actual to the nearest  $^1\!/_{16}\!''$ 

 $50^{\prime\prime},\,57^{\prime\prime}$  and  $64^{\prime\prime}$  Tower Internal Dimensions

- Box and M drawer height: 4<sup>5</sup>/16"
- Box and M drawer width: 12<sup>1</sup>/16"
- Box and M drawer depth: 183/8"
- File drawer height: 9<sup>1</sup>/4"
- File drawer width: 121/16"
- File drawer depth: 18<sup>3</sup>/8"
- Wide drawer height: 9%16"
- Wide drawer width: 20<sup>3</sup>/4"
- Wide drawer depth: 22<sup>7</sup>/8"

description	type	w	d	h	lock	pattern no.	P1	P2	P3
50" High tower with three file drawers and door	left hand	237/8"	$23^{1/2''}$	485/16″	Y	MT3WSLH5024FFFL	\$2,400.	\$2,518.	\$2,646.
and wardrobe (left hand shown)	right hand	23 7/8"	$23^{1/2''}$	485/16″	Y	MT3WSRH5024FFFL	2,400.	2,518.	2,646.
50″ High tower with two box and one file drawer	left hand	23 7/8"	23 1/2"	485/16"	Y	MT3WSLH5024BBFL	2,449.	2,572.	2,701.
and door and wardrobe (left hand shown)	right hand	237/8″	$23^{1}/2''$	485/16"	Y	MT3WSRH5024BBFL	2,449.	2,572.	2,701.
50" High tower with two box and two file drawers	left hand	23 7/8"	$23^{1/2''}$	485/16″	Y	MT3WSLH5024BBFFL	2,619.	2,750.	2,888.
and door and wardrobe (left hand shown)	right hand	237/8"	$23^{1}/2''$	485/16"	Y	MT3WSRH5024BBFFL	2,619.	2,750.	2,888.

Series 2 Morrison Front Storage

Order Co	de	Specification Information		Critical Dimensions			
Example:	MT3SBLH5724BBFL- NJ	For non-locking towers, deduct \$60 from the list price for single and	<b>Note:</b> 6" drawer behind doors are not available within the wardrobe	Dimensions under, <b>w</b> , <b>d</b> and <b>h</b> are actual to the nearest <sup>1</sup> /16"			
MT3	Series 2 Morrison Front	For non-locking towers, deduct \$60 from the list price for single and double door units or \$75 list for units with wardrobe. Subtitute the "L" suffix with a "N" within the pattern number to designate a non-locking unit, example (MT3SLH6424BBFN) "M" drawers consisting of a box drawer body with a file drawer head are available by substituting any two "B" or any one "F" character within the pattern number, example (MT3SLH6424MFN). Multiple "M" drawers may be specified providing they equal the total modules available.	portion of towers. Drawers behind doors can be specified with fronts	50", 57" and 64" Tower Internal			
SB	Side Access Bookcase		painted in one of 6 accent colors. If	Dimensions			
LH	Left Hand Access	pattern number to designate a	n accent color is not selected the	• Box and M drawer height: 4 <sup>5</sup> /16"			
57	57″ High		fronts will be painted black. Accent colors include, <b>(MEY)</b> Memo Yellow,	• Box and M drawer width: 12 <sup>1</sup> /16"			
24	24" Wide	· · · · · · · · · · · · · · · · · · ·	(MRG) Marine Grey, (SFG) Seafoam	<ul> <li>Box and M drawer depth: 18<sup>3</sup>/8"</li> <li>File drawer height: 9<sup>1</sup>/4"</li> </ul>			
В	Box Drawer		Green, (REG) Robbins Egg Blue,	• File drawer width: 12 <sup>1</sup> /16"			
В	Box Drawer		(SSP) Sunset Pink and (KRD) Knoll	• File drawer depth: 18 <sup>3</sup> /8"			
F	File Drawer		Red.	<ul> <li>Wide drawer height: 9%16"</li> <li>Wide drawer width: 20%14"</li> </ul>			
L	Locking	the pattern number, example	Note: Drawer behind door list	• Wide drawer depth: 22 7/8"			
NJ	Medium Grey paint finish	drawers may be specified providing they equal the total modules	pricing is as follows: 1=\$250 Application Notes	<b>Note:</b> All towers are configured from the top down with standard combinations of box and file			
		A 6" drawer, behind a cupboard	Hanging rails and other accessories	drawers.			

### Specification Information

door is available by adding the numeral 1 to the end of the pattern number, example (MT3SLH6424BBFL1)

Single door towers: Include (2) locks. Double door towers: Include (2) locks. Wardrobe towers: Include (2) locks, warrobe towers: Incl (3) locks, 15" wide Side Access Bookcase and Display towers: Include (1) lock, 24" wide Side Access Bookcase and Display towers: Include (2) locks

are not included and must be ordered separately. Hanging rails are included for 24" and 30" wide lateral drawers only. (See Tower Accessories for pricing and order entry information)

Half depth adjustable shelves and coat hooks may be ordered separately allowing the cupboard area of the 15", 24" and 30" wide towers to support binders as well as shorter coats. (See Tower Accessories for pricing and order entry information)

### Critical Dimensions

description	type	W	d	h	lock	pattern no.	P1	P2	P3
50" High tower with two file drawers and door	left hand	23 7/8"	$23^{1}/2''$	485/16″	Y	MT3WSLH5024FFL	\$1,994.	\$2,093.	\$2,198.
and wardrobe (left hand shown)	right hand	23 7/8"	$23^{1/2''}$	485/16"	Y	MT3WSRH5024FFL	1,994.	2,093.	2,198.
57" High Side Access Bookcase with two box and	left hand	23 7/8"	$23^{1/2''}$	56 <sup>3</sup> /16"	Y	MT3WSBLH5724BBFL	2,596.	2,984.	3,112.
one file drawer with wardrobe (left hand shown)	right hand	23 7/8"	$23^{1}/2''$	56³/16″	Y	MT3WSBRH5724BBFL	2,596.	2,984.	3,112.

	$23^{7}/8''$	40 12	56³/16"	1	MT3WSBLH5724FFL	2,501.	2,870.	3,000.
drawers with wardrobe (left hand shown) right hand	23 7/8"	$23^{1}/2''$	56 <sup>3</sup> /16"	Y	MT3WSBRH5724FFL	2,501.	2,876.	3,000.



Order Co	de	Specification Information	Critical Dimensions		
Example:	MT3SBLH5724BBFL- NJ	For non-locking towers, deduct \$60 from the list price for single and	<b>Note:</b> 6" drawer behind doors are not available within the wardrobe	Dimensions under, $\bm{w}, \bm{d}$ and $\bm{h}$ are actual to the nearest ${}^1\!/{16}''$	
MT3	Series 2 Morrison Front	double door units or \$75 list for units with wardrobe. Subtitute the	portion of towers. Drawers behind doors can be specified with fronts	50", 57" and 64" Tower Internal	
SB	Side Access Bookcase	"L" suffix with a "N" within the	painted in one of 6 accent colors. If	Dimensions	
LH	Left Hand Access	pattern number to designate a	an accent color is not selected the	• Box and M drawer height: 4 <sup>5</sup> /16"	
57	57″ High	non-locking unit, example (MT3SLH6424BBF <b>N</b> )	fronts will be painted black. Accent colors include, <b>(MEY)</b> Memo Yellow,	<ul> <li>Box and M drawer width: 12<sup>1</sup>/16'</li> <li>Box and M drawer depth: 18<sup>3</sup>/8"</li> </ul>	
24	24" Wide		(MRG) Marine Grey, (SFG) Seafoam	<ul> <li>Box and M drawer depth: 10 /8</li> <li>File drawer height: 9<sup>1</sup>/4"</li> </ul>	
В	Box Drawer	" <b>M</b> " drawers consisting of a box drawer body with a file drawer head	Green, (REG) Robbins Egg Blue,	<ul> <li>File drawer width: 12<sup>1</sup>/16"</li> </ul>	
В	Box Drawer	are available by substituting any two	(SSP) Sunset Pink and (KRD) Knoll Red.	<ul> <li>File drawer depth: 18<sup>3</sup>/8"</li> <li>Wide drawer height: 9<sup>9</sup>/16"</li> </ul>	
F	File Drawer	"B" or any one "F" character within		<ul> <li>Wide drawer neight: 9716</li> <li>Wide drawer width: 20<sup>3</sup>/4"</li> </ul>	
L	Locking	the pattern number, example	Note: Drawer behind door list	• Wide drawer depth: 22 <sup>7</sup> /8"	
NJ	Medium Grey paint finish	(MT3SLH6424 <b>M</b> FN). Multiple " <b>M</b> " drawers may be specified providing they equal the total modules	pricing is as follows: 1=\$250	<b>Note:</b> All towers are configured from the top down with standard	

available.

A 6" drawer, behind a cupboard

numeral 1 to the end of the pattern number, example (MT3SLH6424BBFL1)

Single door towers: Include (2) locks. Double door towers: Include

(2) locks. Wardrobe towers: Include

(3) locks. 15" wide Side Access Bookcase and Display towers:

Include (1) lock. 24" wide Side Access Bookcase and Display

towers: Include (2) locks

door is available by adding the

**Application Notes** 

Hanging rails and other accessories are not included and must be ordered separately. Hanging rails are included for 24" and 30" wide lateral drawers only. (See Tower Accessories for pricing and order entry information)

Half depth adjustable shelves and coat hooks may be ordered separately allowing the cupboard area of the 15", 24" and 30" wide towers to support binders as well as shorter coats. (See Tower Accessories for pricing and order entry information)

- 5″

from the top down with standard combinations of box and file drawers.

description	type	W	d	h	lock	pattern no.	P1	P2	P3
57" High Single Door tower with two wide	left hand	23 7/8"	$23^{1}/2''$	56 <sup>3</sup> /16"	Y	MT3SLH5724WWL	\$2,148.	\$2,470.	\$2,578.
drawers (left hand shown)	right hand	23 7/8"	$23^{1}/2''$	56³/16″	Y	MT3SRH5724WWL	2,148.	2,470.	2,578.
57" High Single Door tower with wide drawer (left	left hand	23 7/8"	23 <sup>1</sup> /2"	56 <sup>3</sup> /16"	Y	MT3SLH5724WL	1,808.	2,080.	2,167.
hand shown)	right hand	23 7/8"	$23^{1}/2''$	56³/16″	Y	MT3SRH5724WL	1,808.	2,080.	2,167.
57" High tower with one box and two file drawers	left hand	23 7/8"	$23^{1/2''}$	56 <sup>3</sup> /16"	Y	MT3WSLH5724BFFL	2,458.	2,827.	2,947.
and door and wardrobe (left hand shown)	right hand	23 7/8"	$23^{1/2''}$	56³/16"	Y	MT3WSRH5724BFFL	2,458.	2,827.	2,947.

Order Co	de	Specification Information		Critical D
Example:	MT3SBLH5724BBFL- NJ	For non-locking towers, deduct \$60 from the list price for single and	<b>Note</b> : 6" drawer behind doors are not available within the wardrobe	Dimensio actual to t
MT3	Series 2 Morrison Front	double door units or \$75 list for units with wardrobe. Subtitute the	portion of towers. Drawers behind doors can be specified with fronts	50″, 57″ a
SB	Side Access Bookcase	"L" suffix with a " <b>N</b> " within the	painted in one of 6 accent colors. If	Dimensio
LH	Left Hand Access	pattern number to designate a	an accent color is not selected the	<ul> <li>Box and</li> </ul>
57	57″ High	non-locking unit, example (MT3SLH6424BBF <b>N</b> )	fronts will be painted black. Accent colors include, <b>(MEY)</b> Memo Yellow,	<ul> <li>Box and</li> <li>Box and</li> </ul>
24	24" Wide	· · · · · · · · · · · · · · · · · · ·	(MRG) Marine Grey, (SFG) Seafoam	<ul> <li>Box and</li> <li>File dra</li> </ul>
В	Box Drawer	" <b>M</b> " drawers consisting of a box drawer body with a file drawer head	Green, (REG) Robbins Egg Blue,	• File dra
В	Box Drawer	are available by substituting any two	<b>(SSP)</b> Sunset Pink and <b>(KRD)</b> Knoll Red.	<ul> <li>File dra</li> <li>Wide d</li> </ul>
F	File Drawer	"B" or any one "F" character within		Wide d
L	Locking	the pattern number, example	Note: Drawer behind door list	• Wide d
NJ	Medium Grey paint finish	(MT3SLH6424 <b>M</b> FN). Multiple " <b>M</b> " drawers may be specified providing they equal the total modules available.	pricing is as follows: 1=\$250 Application Notes	<b>Note:</b> All from the t combinati

A 6" drawer, behind a cupboard

door is available by adding the

number, example (MT3SLH6424BBFL1)

numeral 1 to the end of the pattern

Single door towers: Include (2) locks. Double door towers: Include

(2) locks. Wardrobe towers: Include

(3) locks. 15" wide Side Access Bookcase and Display towers:

Include (1) lock. 24" wide Side Access Bookcase and Display

towers: Include (2) locks

### Hanging rails and other accessories are not included and must be ordered separately. Hanging rails are included for 24" and 30" wide lateral drawers only. (See Tower Accessories for pricing and order entry information)

Half depth adjustable shelves and coat hooks may be ordered separately allowing the cupboard area of the 15", 24" and 30" wide towers to support binders as well as shorter coats. (See Tower Accessories for pricing and order entry information)

### **Critical Dimensions**

ions under, **w, d** and **h** are the nearest 1/16"

and 64" Tower Internal ions

- nd M drawer height: 4<sup>5</sup>/16"
- nd M drawer width: 12<sup>1</sup>/16"
- and M drawer depth: 12<sup>3</sup>/8" drawer height: 9<sup>1</sup>/4"
- lrawer width: 12¼16″
- lrawer depth: 18<sup>3</sup>/8″
- drawer width: 20<sup>3</sup>/4"
- drawer depth: 227/8"

ll towers are configured top down with standard ombinations of box and file drawers.

description	type	W	d	h	lock	pattern no.	P1	P2	P3
57″ High tower with three file drawers and door	left hand	237/8"	$23^{1}/2''$	56 <sup>3</sup> /16"	Υ	MT3WSLH5724FFFL	\$2,459.	\$2,828.	\$2,949.
and wardrobe (left hand shown)	right hand	$23^{7}/8''$	$23^{1/2''}$	56³/16″	Y	MT3WSRH5724FFFL	2,459.	2,828.	2,949.
57" High tower with two box and one file drawer	left hand	237/8″	231/2"	56 <sup>3</sup> /16"	Y	MT3WSLH5724BBFL	2,547.	2,929.	3,053.
and door and wardrobe (left hand shown)	right hand	23 %"	$23^{1}/2''$	56 <sup>3</sup> /16"	Υ	MT3WSRH5724BBFL	2,547.	2,929.	3,053.
57" High tower with two box and two file drawers	left hand	237/8"	23 <sup>1</sup> /2"	56 <sup>3</sup> /16"	Y	MT3WSLH5724BBFFL	2,677.	3,077.	3,210.

237/8"

right hand

 $23^{1}/2''$ 

56³/16"

Y

/	$\mathbf{i}$	

and door and wardrobe (left hand shown)

Order Co	de	Specification Information		Critical Dimensions		
Example:	MT3SBLH5724BBFL- NJ	For non-locking towers, deduct \$60 from the list price for single and	<b>Note:</b> 6" drawer behind doors are not available within the wardrobe	Dimensions under, w, d and h are actual to the nearest $\frac{1}{16''}$		
MT3	Series 2 Morrison Front	double door units or \$75 list for units with wardrobe. Subtitute the	portion of towers. Drawers behind doors can be specified with fronts	50", 57" and 64" Tower Internal		
SB	Side Access Bookcase	"L" suffix with a " <b>N</b> "within the	painted in one of 6 accent colors. If	Dimensions		
LH	Left Hand Access	pattern number to designate a	an accent color is not selected the	• Box and M drawer height: 4 <sup>5</sup> /16"		
57	57″ High	non-locking unit, example (MT3SLH6424BBF <b>N</b> )	fronts will be painted black. Accent colors include, <b>(MEY)</b> Memo Yellow,	<ul> <li>Box and M drawer width: 12<sup>1</sup>/16"</li> <li>Box and M drawer depth: 18<sup>3</sup>/8"</li> </ul>		
24	24" Wide	( /	(MRG) Marine Grey, (SFG) Seafoam	<ul> <li>File drawer height: 9<sup>1</sup>/4"</li> </ul>		
В	Box Drawer	<b>"M"</b> drawers consisting of a box drawer body with a file drawer head	Green, (REG) Robbins Egg Blue,	• File drawer width: 12 1/16"		
В	Box Drawer	are available by substituting any two	<b>(SSP)</b> Sunset Pink and <b>(KRD)</b> Knoll Red.	<ul> <li>File drawer depth: 18<sup>3</sup>/8"</li> <li>Wide drawer height: 9<sup>9</sup>/16"</li> </ul>		
F	File Drawer	"B" or any one "F" character within		<ul> <li>Wide drawer neight: 976</li> <li>Wide drawer width: 20<sup>3</sup>/4"</li> </ul>		
L	Locking	the pattern number, example	Note: Drawer behind door list	• Wide drawer depth: 22 <sup>7</sup> /8"		
NJ	Medium Grey paint finish	(MT3SLH6424 <b>M</b> FN). Multiple " <b>M</b> " drawers may be specified providing they equal the total modules available.	pricing is as follows: 1=\$250 Application Notes	<b>Note:</b> All towers are configured from the top down with standard combinations of box and file		

A 6" drawer, behind a cupboard door is available by adding the numeral 1 to the end of the pattern number, example (MT3SLH6424BBFL1)

Single door towers: Include (2) locks. Double door towers: Include (2) locks. Wardrobe towers: Include (3) locks. 15" wide Side Access Bookcase and Display towers: Include (1) lock. 24" wide Side Access Bookcase and Display towers: Include (2) locks

Hanging rails and other accessories

are not included and must be ordered separately. Hanging rails are included for 24" and 30" wide lateral drawers only. (See Tower Accessories for pricing and order entry information)

Half depth adjustable shelves and coat hooks may be ordered separately allowing the cupboard area of the 15", 24" and 30" wide towers to support binders as well as shorter coats. (See Tower Accessories for pricing and order entry information)

2,677.

3,077.

3,210.

MT3WSRH5724BBFFL

drawers.

description	type	W	d	h	lock	pattern no.	P1	P2	P3
57" High tower with two file drawers and door	left hand	237/8"	23 <sup>1</sup> /2″	56³/16″	Y	MT3WSLH5724FFL	\$2,057.	\$2,365.	\$2,467.
and wardrobe (left hand shown)	right hand	23 7/8"	23 <sup>1</sup> /2"	56³/16″	Y	MT3WSRH5724FFL	2,057.	2,365.	2,467.
57" High, Double Door tower with one wide		237/8"	$23^{1}/2^{\prime\prime}$	56³/16″	Y	MT3D5724WL	2,144.	2,467.	2,573.
drawer									
57" High, Double Door tower with two wide		237/8"	23 <sup>1</sup> /2″	56³/16″	Y	MT3D5724WWL	2,529.	2,909.	3,034.
drawers									

Order Co	de	Specification Information	Critical Dimensions			
Example:	MT3SBLH5724BBFL- NJ	For non-locking towers, deduct \$60 from the list price for single and	<b>Note</b> : 6" drawer behind doors are not available within the wardrobe	Dimensions under, <b>w</b> , <b>d</b> and <b>h</b> are actual to the nearest <sup>1</sup> /16"		
MT3	Series 2 Morrison Front	double door units or \$75 list for units with wardrobe. Subtitute the	portion of towers. Drawers behind doors can be specified with fronts	50", 57" and 64" Tower Internal		
SB	Side Access Bookcase	"L" suffix with a " <b>N</b> "within the	painted in one of 6 accent colors. If	Dimensions		
LH	Left Hand Access	pattern number to designate a	an accent color is not selected the	• Box and M drawer height: 4 <sup>5</sup> /16"		
57	57″ High	non-locking unit, example (MT3SLH6424BBF <b>N</b> )	fronts will be painted black. Accent colors include, <b>(MEY)</b> Memo Yellow,	• Box and M drawer width: 12 <sup>1</sup> /16"		
24	24" Wide	· · · · · · · · · · · · · · · · · · ·	(MRG) Marine Grey, (SFG) Seafoam	<ul> <li>Box and M drawer depth: 18<sup>3</sup>/<sub>8</sub>"</li> <li>File drawer height: 9<sup>1</sup>/<sub>4</sub>"</li> </ul>		
В	Box Drawer	<b>"M</b> " drawers consisting of a box	Green, (REG) Robbins Egg Blue,	<ul> <li>File drawer width: 12<sup>1</sup>/16"</li> </ul>		
В	Box Drawer	drawer body with a file drawer head are available by substituting any two	<b>(SSP)</b> Sunset Pink and <b>(KRD)</b> Knoll Red.	• File drawer depth: 18 <sup>3</sup> /8"		
F	File Drawer	"B" or any one "F" character within	Kea.	<ul> <li>Wide drawer height: 9%16"</li> <li>Wide drawer width: 203/4"</li> </ul>		
L	Locking	the pattern number, example	Note: Drawer behind door list	• Wide drawer depth: 22 <sup>7</sup> /8"		
NJ	Medium Grey paint finish	<ul> <li>(MT3SLH6424MFN). Multiple "M" drawers may be specified providing they equal the total modules available.</li> </ul>	pricing is as follows: 1=\$250 Application Notes	<b>Note:</b> All towers are configured from the top down with standard combinations of box and file		

A 6" drawer, behind a cupboard door is available by adding the numeral 1 to the end of the pattern number, example (MT3SLH6424BBFL1)

Single door towers: Include (2) locks. Double door towers: Include (2) locks. Wardrobe towers: Include (2) locks. Wild Gide Access Bookcase and Display towers: Include (1) lock. 24" wide Side Access Bookcase and Display towers: Include (2) locks

Hanging rails and other accessories are not included and must be ordered separately. Hanging rails are included for 24" and 30" wide lateral drawers only. (See Tower Accessories for pricing and order entry information)

Half depth adjustable shelves and coat hooks may be ordered separately allowing the cupboard area of the 15", 24" and 30" wide towers to support binders as well as shorter coats. (See Tower Accessories for pricing and order entry information)

#### .

drawers.

description	type	W	d	h	lock	pattern no.	P1	P2	P3
64" High Double Door tower with one wide drawer		237/8"	$23^{1/2''}$	63 <sup>5</sup> /16"	Y	MT3D6424WL	\$2,187.	\$2,296.	\$2,411.
64" High Double Door tower with two wide drawers		23 7/8"	23 1/2"	635/16"	Y	MT3D6424WWL	2,595.	2,722.	2,858.
drawers									

Oldel Odde					
Example:	nple: MT3SBLH5724BBFL- NJ				
MT3	Series 2 Morrison Front				
SB	Side Access Bookcase				
LH	Left Hand Access				
57	57″ High				
24	24" Wide				
В	Box Drawer				
В	Box Drawer				
F	File Drawer				
L	Locking				
NJ	Medium Grey paint				

finish

Order Code

### **Specification Information**

For non-locking towers, deduct \$60 from the list price for single and double door units or \$75 list for units with wardrobe. Subtitute the "L" suffix with a "N" within the pattern number to designate a non-locking unit, example (MT3SLH6424BBFN)

"M" drawers consisting of a box drawer body with a file drawer head are available by substituting any two "B" or any one "F" character within the pattern number, example (MT3SLH6424MFN). Multiple "M" drawers may be specified providing they equal the total modules available.

A 6" drawer, behind a cupboard door is available by adding the numeral 1 to the end of the pattern number, example (MT3SLH6424BBFL1)

Single door towers: Include (2) locks. Double door towers: Include (2) locks. Wardrobe towers: Include (3) locks. 15" wide Side Access Bookcase and Display towers: Include (1) lock. 24" wide Side Access Bookcase and Display towers: Include (2) locks **Note:** 6" drawer behind doors are not available within the wardrobe portion of towers. Drawers behind doors can be specified with fronts painted in one of 6 accent colors. If an accent color is not selected the fronts will be painted black. Accent colors include, **(MEY)** Memo Yellow, **(MRG)** Marine Grey, **(SFG)** Seafoam Green, **(REG)** Robbins Egg Blue, **(SSP)** Sunset Pink and **(KRD)** Knoll Red.

Note: Drawer behind door list pricing is as follows: 1=\$250

#### Application Notes

Hanging rails and other accessories are not included and must be ordered separately. Hanging rails are included for 24" and 30" wide lateral drawers only. (See Tower Accessories for pricing and order entry information)

Half depth adjustable shelves and coat hooks may be ordered separately allowing the cupboard area of the 15", 24" and 30" wide towers to support binders as well as shorter coats. (See Tower Accessories for pricing and order entry information)

#### **Critical Dimensions**

Dimensions under,  $\boldsymbol{w},\boldsymbol{d}$  and  $\boldsymbol{h}$  are actual to the nearest  ${}^{1}\!/{16}''$ 

 $50^{\prime\prime},\,57^{\prime\prime}$  and  $64^{\prime\prime}$  Tower Internal Dimensions

- Box and M drawer height: 4<sup>5</sup>/16"
- Box and M drawer width: 12<sup>1</sup>/16"
- Box and M drawer depth: 18<sup>3</sup>/8"
- File drawer height: 9<sup>1</sup>/4"
- File drawer width: 12<sup>1</sup>/16"
- File drawer depth: 18<sup>3</sup>/8"
- Wide drawer height: 9%16"
- Wide drawer width: 203/4"
- Wide drawer depth: 22<sup>7</sup>/8"

description	type	W	d	h	lock	pattern no.	P1	P2	P3
64" High Side Access Bookcase with two box and	left hand	23 7/8"	$23^{1}/2''$	63 <sup>5</sup> /16"	Y	MT3WSBLH6424BBFL	\$2,649.	\$2,782.	\$2,921.
one file drawer with wardrobe (left hand shown)	right hand	$23^{7}/8''$	$23^{1/2''}$	63 5/16"	Υ	MT3WSBRH6424BBFL	2,649.	2,782.	2,921.

64" High Side Access Bookcase with two file	left hand	237/8"	$23^{1}/2''$	63 5/16"	Υ	MT3WSBLH6424FFL	2,559.	2,688.	2,820.
drawers with wardrobe (left hand shown)	right hand	237/8"	$23^{1/2''}$	635/16"	Y	MT3WSBRH6424FFL	2,559.	2,688.	2,820.



Order Code

Under Co	Je	Specification information
Example:	MT3SBLH5724BBFL- NJ	For non-locking towers, deduct \$60 from the list price for single and
MT3	Series 2 Morrison Front	double door units or \$75 list for units with wardrobe. Subtitute the
SB	Side Access Bookcase	"L" suffix with a "N" within the
LH	Left Hand Access	pattern number to designate a
57	57" High	non-locking unit, example (MT3SLH6424BBF <b>N</b> )
24	24" Wide	
В	Box Drawer	<b>"M</b> " drawers consisting of a box
В	Box Drawer	drawer body with a file drawer head are available by substituting any two
F	File Drawer	"B" or any one "F" character within
L	Locking	the pattern number, example
NJ	Medium Grey paint finish	(MT3SLH6424 <b>M</b> FN). Multiple " <b>M</b> " drawers may be specified providing they equal the total modules available.

A 6" drawer, behind a cupboard door is available by adding the numeral 1 to the end of the pattern number, example (MT3SLH6424BBFL1)

Specification Information

Single door towers: Include (2) locks. Double door towers: Include (2) locks. Wardrobe towers: Include (3) locks. 15" wide Side Access Bookcase and Display towers: Include (1) lock. 24" wide Side Access Bookcase and Display towers: Include (2) locks

Note: 6" drawer behind doors are not available within the wardrobe portion of towers. Drawers behind doors can be specified with fronts painted in one of 6 accent colors. If an accent color is not selected the fronts will be painted black. Accent colors include, (MEY) Memo Yellow, (MRG) Marine Grey, (SFG) Seafoam Green, (REG) Robbins Egg Blue, (SSP) Sunset Pink and (KRD) Knoll Red.

Note: Drawer behind door list pricing is as follows: 1=\$250

## **Application Notes**

Hanging rails and other accessories are not included and must be ordered separately. Hanging rails are included for 24" and 30" wide lateral drawers only. (See Tower Accessories for pricing and order entry information)

Half depth adjustable shelves and coat hooks may be ordered separately allowing the cupboard area of the 15", 24" and 30" wide towers to support binders as well as shorter coats. (See Tower Accessories for pricing and order entry information)

## **Critical Dimensions**

Dimensions under, w, d and h are actual to the nearest 1/16"

50", 57" and 64" Tower Internal Dimensions

- Box and M drawer height: 45/16" •
- Box and M drawer width: 121/16'
- Box and M drawer depth: 183/8" •
- File drawer height: 9<sup>1</sup>/4' ٠
- File drawer width: 12<sup>1</sup>/16"
- File drawer depth: 183/8" • •
- Wide drawer height: 9%16" •
- Wide drawer width: 20<sup>3</sup>/4" Wide drawer depth: 22<sup>7</sup>/8"

description	type	W	d	h	lock	pattern no.	P1	P2	P3
64" High Single Door tower with two wide	left hand	23 7/8"	$23^{1/2''}$	63 5/16"	Y	MT3SLH6424WWL	\$2,164.	\$2,273.	\$2,387.
drawers (left hand shown)	right hand	237/8″	$23^{1/2''}$	63 5/16"	Y	MT3SRH6424WWL	2,164.	2,273.	2,387.
64" High Single Door tower with wide drawer (left	left hand	237/8"	$23^{1}/2''$	63 <sup>5</sup> /16"	Y	MT3SLH6424WL	1,872.	1,965.	2,063.
hand shown)	right hand	$23^{7}/8''$	$23^{1/2''}$	63 5/16"	Y	MT3SRH6424WL	1,872.	1,965.	2,063.
$\square$									

Order	Code
-------	------

Spe	cificatio	n Inforn	nation

Example:	MT3SBLH5724BBFL- NJ
MT3	Series 2 Morrison Front
SB	Side Access Bookcase
LH	Left Hand Access
57	57″ High
24	24" Wide
В	Box Drawer
В	Box Drawer
F	File Drawer
L	Locking
NJ	Medium Grey paint
	finish

For non-locking towers, deduct \$60 from the list price for single and double door units or \$75 list for units with wardrobe. Subtitute the "L" suffix with a "N" within the pattern number to designate a non-locking unit, example (MT3SLH6424BBFN)

"M" drawers consisting of a box drawer body with a file drawer head are available by substituting any two "B" or any one "F" character within the pattern number, example (MT3SLH6424MFN). Multiple "M" drawers may be specified providing they equal the total modules available.

A 6" drawer, behind a cupboard door is available by adding the numeral 1 to the end of the pattern number, example (MT3SLH6424BBFL1)

Single door towers: Include (2) locks. Double door towers: Include (2) locks. Wardrobe towers: Include (3) locks. 15" wide Side Access Bookcase and Display towers: Include (1) lock. 24" wide Side Access Bookcase and Display towers: Include (2) locks **Note:** 6" drawer behind doors are not available within the wardrobe portion of towers. Drawers behind doors can be specified with fronts painted in one of 6 accent colors. If an accent color is not selected the fronts will be painted black. Accent colors include, **(MEY)** Memo Yellow, **(MRG)** Marine Grey, **(SFG)** Seafoam Green, **(REG)** Robbins Egg Blue, **(SSP)** Sunset Pink and **(KRD)** Knoll Red.

Note: Drawer behind door list pricing is as follows: 1=\$250

#### Application Notes

Hanging rails and other accessories are not included and must be ordered separately. Hanging rails are included for 24" and 30" wide lateral drawers only. (See Tower Accessories for pricing and order entry information)

Half depth adjustable shelves and coat hooks may be ordered separately allowing the cupboard area of the 15", 24" and 30" wide towers to support binders as well as shorter coats. (See Tower Accessories for pricing and order entry information)

## **Critical Dimensions**

Dimensions under,  $\bm{w}, \bm{d}$  and  $\bm{h}$  are actual to the nearest  ${}^{1}\!/{16''}$ 

 $50^{\prime\prime},\,57^{\prime\prime}$  and  $64^{\prime\prime}$  Tower Internal Dimensions

- Box and M drawer height: 4<sup>5</sup>/16"
- Box and M drawer width: 12<sup>1</sup>/16"
- Box and M drawer depth: 18<sup>3</sup>/8"
- File drawer height: 9<sup>1</sup>/4"
- File drawer width: 12<sup>1</sup>/16"
- File drawer depth: 18<sup>3</sup>/<sub>8</sub>"
  Wide drawer height: 9<sup>9</sup>/<sub>16</sub>"
- Wide drawer neight: 9716"
  Wide drawer width: 20<sup>3</sup>/4"
- Wide drawer width: 20%
  Wide drawer depth: 22%

description	type	w	d	h	lock	pattern no.	P1	P2	P3
64″ High tower with four file drawers and door	left hand	23 7/8"	$23^{1/2''}$	63 5/16"	Y	MT3WSLH6424FFFFL	\$2,769.	\$2,908.	\$3,052.
and wardrobe (left hand shown)	right hand	23 %	$23^{1}/2''$	63 5/16"	Y	MT3WSRH6424FFFFL	2,769.	2,908.	3,052.
64" High tower with one box and two file drawers	left hand	237/8″	231/2"	635/16"	Y	MT3WSLH6424BFFL	2.530	2.656	2.789

64" High tower with one box and two file drawers	left hand	23 %	$23^{1/2''}$	63 5/16"	Y	MT3WSLH6424BFFL	2,530.	2,656.	2,789.
and door and wardrobe (left hand shown)	right hand	237/8"	$23^{1/2''}$	63 5/16"	Y	MT3WSRH6424BFFL	2,530.	2,656.	2,789.
~	-								



Order Co	de	Specification Infor
Example:	MT3SBLH5724BBFL- NJ	For non-locking tow from the list price for
MT3	Series 2 Morrison Front	double door units of units with wardrobe
SB	Side Access Bookcase	"L" suffix with a "N
LH	Left Hand Access	pattern number to d
57	57" High	non-locking unit, ex (MT3SLH6424BBF
24	24" Wide	×
В	Box Drawer	"M" drawers consis
В	Box Drawer	drawer body with a are available by sub
F	File Drawer	"B" or any one "F"
L	Locking	the pattern number,
NJ	Medium Grey paint finish	(MT3SLH6424 <b>M</b> FN drawers may be spe they equal the total available

### **Specification Information**

wers, deduct \$60 for single and or \$75 list for e. Subtitute the N"within the designate a example FN)

sting of a box file drawer head bstituting any two character within example N). Multiple "**M**" ecified providing modules available.

A 6" drawer, behind a cupboard door is available by adding the numeral 1 to the end of the pattern number, example (MT3SLH6424BBFL1)

Single door towers: Include (2) locks. Double door towers: Include (2) locks. Wardrobe towers: Include (3) locks. 15" wide Side Access Bookcase and Display towers: Include (1) lock. 24" wide Side Access Bookcase and Display towers: Include (2) locks

Note: 6" drawer behind doors are not available within the wardrobe portion of towers. Drawers behind doors can be specified with fronts painted in one of 6 accent colors. If an accent color is not selected the fronts will be painted black. Accent colors include, (MEY) Memo Yellow, (MRG) Marine Grey, (SFG) Seafoam Green, (REG) Robbins Egg Blue, (SSP) Sunset Pink and (KRD) Knoll Red.

Note: Drawer behind door list pricing is as follows: 1=\$250

## **Application Notes**

Hanging rails and other accessories are not included and must be ordered separately. Hanging rails are included for 24" and 30" wide lateral drawers only. (See Tower Accessories for pricing and order entry information)

Half depth adjustable shelves and coat hooks may be ordered separately allowing the cupboard area of the 15'', 24'' and 30'' wide towers to support binders as well as shorter coats. (See Tower Accessories for pricing and order entry information)

## **Critical Dimensions**

Dimensions under, w, d and h are actual to the nearest 1/16"

50", 57" and 64" Tower Internal Dimensions

- Box and M drawer height: 45/16" •
- Box and M drawer width: 121/16'
- Box and M drawer depth: 183/8" ٠
- ٠ File drawer height: 91/4'
- File drawer width: 12<sup>1</sup>/16"
- File drawer depth: 183/8" •
- Wide drawer height: 9%16" •
- Wide drawer width: 20<sup>3</sup>/4" •
- Wide drawer depth: 22<sup>7</sup>/8"

right hand

2,913.

description	type	W	d	h	lock	pattern no.	P1	P2	P3
64" High tower with three file drawers and door	left hand	23 7/8"	$23^{1}/2''$	63 5/16"	Y	MT3WSLH6424FFFL	\$2,515.	\$2,640.	\$2,772.
and wardrobe (left hand shown)	right hand	237/8"	$23^{1}/2''$	635/16"	Υ	MT3WSRH6424FFFL	2,515.	2,640.	2,772.
64" High tower with two box and one file drawer	left hand	23 7/8"	23 <sup>1</sup> /2"	63 <sup>5</sup> /16"	Y	MT3WSLH6424BBFL	2,643.	2,773.	2,913.

23'/2''

635/16"

Υ

23 7/8"

K	`	
		Salar Salar Salar Salar

and door and wardrobe (left hand shown)

Order Code							
Example:	MT3SBLH5724BBFL- NJ						
MT3	Series 2 Morrison Front						
SB	Side Access Bookcase						
LH	Left Hand Access						
57	57″ High						
24	24" Wide						
В	Box Drawer						
В	Box Drawer						
F	File Drawer						
L	Locking						
NJ	Medium Grey paint						
	finish						

## **Specification Information**

For non-locking towers, deduct \$60 from the list price for single and double door units or \$75 list for units with wardrobe. Subtitute the "L" suffix with a "N" within the pattern number to designate a non-locking unit, example (MT3SLH6424BBFN)

"M" drawers consisting of a box drawer body with a file drawer head are available by substituting any two "B" or any one "F" character within the pattern number, example (MT3SLH6424MFN). Multiple "M" drawers may be specified providing they equal the total modules available.

A 6" drawer, behind a cupboard door is available by adding the numeral 1 to the end of the pattern number, example (MT3SLH6424BBFL1)

Single door towers: Include (2) locks. Double door towers: Include (2) locks. Wardrobe towers: Include (3) locks. 15" wide Side Access Bookcase and Display towers: Include (1) lock. 24" wide Side Access Bookcase and Display towers: Include (2) locks **Note:** 6" drawer behind doors are not available within the wardrobe portion of towers. Drawers behind doors can be specified with fronts painted in one of 6 accent colors. If an accent color is not selected the fronts will be painted black. Accent colors include, **(MEY)** Memo Yellow, **(MRG)** Marine Grey, **(SFG)** Seafoam Green, **(REG)** Robbins Egg Blue, **(SSP)** Sunset Pink and **(KRD)** Knoll Red.

MT3WSRH6424BBFL

Note: Drawer behind door list pricing is as follows: 1=\$250

## Application Notes

Hanging rails and other accessories are not included and must be ordered separately. Hanging rails are included for 24" and 30" wide lateral drawers only. (See Tower Accessories for pricing and order entry information)

Half depth adjustable shelves and coat hooks may be ordered separately allowing the cupboard area of the 15", 24" and 30" wide towers to support binders as well as shorter coats. (See Tower Accessories for pricing and order entry information)

## **Critical Dimensions**

2,643.

2,773.

Dimensions under,  $\bm{w}, \bm{d}$  and  $\bm{h}$  are actual to the nearest  ${}^{1}\!/{16''}$ 

 $50^{\prime\prime},\,57^{\prime\prime}$  and  $64^{\prime\prime}$  Tower Internal Dimensions

- Box and M drawer height: 4<sup>5</sup>/16"
- Box and M drawer width: 12<sup>1</sup>/16"
- Box and M drawer depth: 18<sup>3</sup>/8"
- File drawer height: 9<sup>1</sup>/4"
- File drawer width: 12<sup>1</sup>/16"
  File drawer depth: 18<sup>3</sup>/8"
- Wide drawer height: 9%16"
- Wide drawer width: 20<sup>3</sup>/4"
- Wide drawer depth: 22 7/8"

right hand

description	type	w	d	h	lock	pattern no.	P1	P2	P3
64" High tower with two box and two file drawers	left hand	237/8″	$23^{1/2''}$	63 <sup>5</sup> /16"	Y	MT3WSLH6424BBFFL	\$2,733.	\$2,869.	\$3,013.
and door and wardrobe (left hand shown)	right hand	237/8"	$23^{1}/2''$	63 5/16"	Y	MT3WSRH6424BBFFL	2,733.	2,869.	3,013.
64" High tower with two file drawers and door	left hand	237/8″	231/2"	63 5/16"	Y	MT3WSLH6424FFL	2,124.	2,229.	2,341.

23'/2''

63 5/16"

Υ

237/8"

and wardrobe	(left hand shown)



Order Cede

Order Co	de	Specification info
Example:	MT3SBLH5724BBFL- NJ	For non-locking tov from the list price f
MT3	Series 2 Morrison Front	double door units o units with wardrobe
SB	Side Access Bookcase	"L" suffix with a "N
LH	Left Hand Access	pattern number to o
57	57″ High	non-locking unit, e (MT3SLH6424BBF
24	24" Wide	×
В	Box Drawer	<b>"M"</b> drawers consist drawer body with a
В	Box Drawer	are available by sul
F	File Drawer	"B" or any one "F"
L	Locking	the pattern number. (MT3SLH6424 <b>M</b> FN
NJ	Medium Grey paint finish	drawers may be spe they equal the total available

## Specification Information

wers, deduct \$60 for single and or \$75 list for e. Subtitute the N"within the designate a example FN)

sting of a box file drawer head bstituting any two character within example N). Multiple "**M**" ecified providing l modules available.

A 6" drawer, behind a cupboard door is available by adding the numeral 1 to the end of the pattern number, example (MT3SLH6424BBFL1)

Single door towers: Include (2) locks. Double door towers: Include (2) locks. Wardrobe towers: Include (3) locks. 15" wide Side Access Bookcase and Display towers: Include (1) lock. 24" wide Side Access Bookcase and Display towers: Include (2) locks

Note: 6" drawer behind doors are not available within the wardrobe portion of towers. Drawers behind doors can be specified with fronts painted in one of 6 accent colors. If an accent color is not selected the fronts will be painted black. Accent colors include, (MEY) Memo Yellow, (MRG) Marine Grey, (SFG) Seafoam Green, (REG) Robbins Egg Blue, (SSP) Sunset Pink and (KRD) Knoll Red.

MT3WSRH6424FFL

Note: Drawer behind door list pricing is as follows: 1=\$250

## **Application Notes**

Hanging rails and other accessories are not included and must be ordered separately. Hanging rails are included for 24" and 30" wide lateral drawers only. (See Tower Accessories for pricing and order entry information)

Half depth adjustable shelves and coat hooks may be ordered separately allowing the cupboard area of the 15", 24" and 30" wide towers to support binders as well as shorter coats. (See Tower Accessories for pricing and order entry information)

## **Critical Dimensions**

2,124.

2,229.

2,341.

Dimensions under, w, d and h are actual to the nearest 1/16"

50", 57" and 64" Tower Internal Dimensions

- Box and M drawer height: 45/16" •
- Box and M drawer width: 121/16'
- Box and M drawer depth:  $18\,\%''$ ٠
- ٠ File drawer height: 91/4'
- File drawer width: 12<sup>1</sup>/16"
- File drawer depth: 183/8" •
- Wide drawer height: 9%16" •
- Wide drawer width: 20<sup>3</sup>/4" ٠
- Wide drawer depth: 22<sup>7</sup>/8"

description	type	W	d	h	lock	pattern no.	P1	P2	P3
64" High Display tower with two box and one file	left hand	237/8"	23 <sup>1</sup> /2"	63 <sup>5</sup> /16"	Y	MT3WBDLH6424BBFL	\$2,673.	\$2,807.	\$2,949.
drawer and wardrobe (left hand shown)	right hand	237/8"	$23^{1}/2''$	63 5/16"	Y	MT3WBDRH6424BBFL	2,673.	2,807.	2,949.
64" High Display tower with two file drawers and	left hand	23 7/8"	$23^{1/2''}$	63 5/16"	Y	MT3WBDLH6424FFL	2,582.	2,712.	2,846.
wardrobe (left hand shown)	right hand	237/8"	$23^{1/2''}$	635/16"	Y	MT3WBDRH6424FFL	2,582.	2,712.	2,846.
$\sim$									



Order Code							
Example:	MT3SBLH5724BBFL- NJ						
MT3	Series 2 Morrison Front						
SB	Side Access Bookcase						
LH	Left Hand Access						
57	57″ High						
24	24" Wide						
В	Box Drawer						
В	Box Drawer						
F	File Drawer						
L	Locking						
NJ	Medium Grey paint						
	finish						

## **Specification Information**

For non-locking towers, deduct \$60 from the list price for single and double door units or \$75 list for units with wardrobe. Subtitute the "L" suffix with a "N" within the pattern number to designate a non-locking unit, example (MT3SLH6424BBFN)

"M" drawers consisting of a box drawer body with a file drawer head are available by substituting any two "B" or any one "F" character within the pattern number, example (MT3SLH6424MFN). Multiple "M" drawers may be specified providing they equal the total modules available.

A 6" drawer, behind a cupboard door is available by adding the numeral 1 to the end of the pattern number, example (MT3SLH6424BBFL1)

Single door towers: Include (2) locks. Double door towers: Include (2) locks. Wardrobe towers: Include (3) locks. 15" wide Side Access Bookcase and Display towers: Include (1) lock. 24" wide Side Access Bookcase and Display towers: Include (2) locks **Note:** 6" drawer behind doors are not available within the wardrobe portion of towers. Drawers behind doors can be specified with fronts painted in one of 6 accent colors. If an accent color is not selected the fronts will be painted black. Accent colors include, **(MEY)** Memo Yellow, **(MRG)** Marine Grey, **(SFG)** Seafoam Green, **(REG)** Robbins Egg Blue, **(SSP)** Sunset Pink and **(KRD)** Knoll Red.

Note: Drawer behind door list pricing is as follows: 1=\$250

## Application Notes

Hanging rails and other accessories are not included and must be ordered separately. Hanging rails are included for 24" and 30" wide lateral drawers only. (See Tower Accessories for pricing and order entry information)

Half depth adjustable shelves and coat hooks may be ordered separately allowing the cupboard area of the 15", 24" and 30" wide towers to support binders as well as shorter coats. (See Tower Accessories for pricing and order entry information)

### **Critical Dimensions**

Dimensions under,  $\boldsymbol{w},\boldsymbol{d}$  and  $\boldsymbol{h}$  are actual to the nearest  ${}^{1}\!/{16}''$ 

 $50^{\prime\prime},\,57^{\prime\prime}$  and  $64^{\prime\prime}$  Tower Internal Dimensions

- Box and M drawer height: 4<sup>5</sup>/16"
- Box and M drawer width: 12<sup>1</sup>/16<sup>"</sup>
- Box and M drawer depth: 18<sup>3</sup>/8"
- File drawer height: 9<sup>1</sup>/4"
- File drawer width: 12<sup>1</sup>/16"
- File drawer depth: 18<sup>3</sup>/8"
- Wide drawer height: 9%16"
- Wide drawer width: 20<sup>3</sup>/4"
- Wide drawer depth: 22<sup>7</sup>/8"

description	type	W	d	h	lock	pattern no.	P1	P2	P3
50″ High Double Door tower with one wide		297/8"	$23^{1/2''}$	485/16″	Y	MT3D5030WL	\$2,414.	\$2,534.	\$2,661.
drawer	by adding	ng a " <b>G</b> " betwe	veen the 4t	th and 5th o	characte	ordered with a grommet opt ter of the pattern number, ε option, the cabinet will also	example (MT3E	D <b>G</b> 6424WL	L). Add
50″ High Double Door tower with two wide drawers		297/8″		485/16″	Y	MT3D5030WWL	2,889.	3,034.	3,185.
	by adding	ng a " <b>G</b> " betwe	veen the 4t	th and 5th o	characte	ordered with a grommet opt ter of the pattern number, ε option, the cabinet will also	example (MT3E	D <b>G</b> 6424WL	L). Add
50" High tower with two box and one file drawe	ver left hand	d 29 <sup>7</sup> /8″	231/2"	485/16″	Y	MT3WSLH5030BBFL	2,400.	2,518.	2,646.

and door and wardrobe (left hand shown) 297/8" 231/2" 485/16" MT3WSRH5030BBFL 2,400. 2,518. 2,646. right hand



Example:	DT3WSBL5730BBFL- NJ
MT3	Series 2 Morrison Front
ws	Wardrobe and Single
	Doors
LH	Left Hand Access
57	57″ High
30	30" Wide
В	Box Drawer
В	Box Drawer
F	File Drawer
L	Locking
NJ	Medium Grey paint
	finish

## **Specification Information**

For non-locking towers, deduct \$60 from the list price for single and double door units or \$75 for units with wardobe. Subtitute the "L" suffix with a "N" within the pattern number to designate a non-locking unit, example (MT3WSLH5030BBF**N**)

"M" drawers consisting of a box drawer body with a file drawer head are available by substituting any two "B" or any one "F" character within the pattern number, example (MT3WSLH5030MFN). Multiple "**M**" drawers may be specified providing they equal the total modules available.

A 6" drawer, behind a cupboard door is available by adding the numeral 1to the end of the pattern number, example (MT3WSLH5030BBFL1)

Single door towers: Include (2) locks. Double door towers: Include (2) locks. Wardrobe towers: Include (3) locks. 15" wide Side Access Bookcase and Display towers: Include (1) lock. 24" wide Side Access Bookcase and Display towers: Include (2) locks

Note: 6" drawer behind doors are not available within the wardrobe portion of towers. Drawers behind doors can be specified with fronts painted in one of 6 accent colors. If an accent color is not selected the fronts will be painted black. Accent colors include, (MEY) Memo Yellow, (MRG) Marine Grey, (SFG) Seafoam Green, (REG) Robbins Egg Blue, (SSP) Sunset Pink and (KRD) Knoll Red.

#### Note: Drawer behind the doors list price is as follows: 1=\$250

#### **Application Notes**

Hanging rails and other accessories are not included and must be ordered separately. Hanging rails are included with 24" and 30" wide lateral drawers only. (See Tower Accessories for pricing and order entry information)

Half depth adjustable shelves and coat hooks may be ordered separately allowing the cupboard area of the 15'', 24'' and 30'' wide towers to support binders as well as shorter coats. (See Tower Accessories for pricing and order entry information)

#### **Critical Dimensions**

Dimensions under, w, d and h are actual to the nearest 1/16

50", 57" and 64" Tower Internal Dimensions

- Box and M drawer height: 4<sup>5</sup>/16"
- Box and M drawer width: 121/16" •
- Box and M drawer depth: 183/8" • •
- File drawer height: 9<sup>1</sup>/4' • File drawer width: 121/16"
- File drawer depth: 183/8" ٠
- ٠
- Wide drawer height: 9%16" •
- Wide drawer width: 20<sup>3</sup>/4" Wide drawer depth: 227/8"

description	type	W	d	h	lock	pattern no.	P1	P2	P3
50″ High tower with two file drawers and door	left hand	297/8"	$23^{1/2''}$	485/16″	Υ	MT3WSLH5030FFL	\$2,221.	\$2,330.	\$2,447.
and wardrobe (left hand shown)	right hand	297/8"	$23^{1/2''}$	485/16"	Y	MT3WSRH5030FFL	2,221.	2,330.	2,447.
50" High tower with three file drawers and door	left hand	297/8"	$23^{1/2''}$	485/16"	Y	MT3WSLH5030FFFL	2,443.	2,564.	2,694.
and wardrobe (left hand shown)	right hand	297/8"	$23^{1/2''}$	485/16"	Y	MT3WSRH5030FFFL	2,443.	2,564.	2,694.

50" High tower with one box and two file drawers	left hand	297/8″	$23'/_{2''}$	485/16"	Υ	MT3WSLH5030BFFL	2,421.	2,543.	2,669.
and door and wardrobe (left hand shown)	right hand	297/8″	$23^{1/2''}$	485/16"	Y	MT3WSRH5030BFFL	2,421.	2,543.	2,669.



Order Code							
Example:	DT3WSBL5730BBFL- NJ						
MT3	Series 2 Morrison Front						
WS	Wardrobe and Single						
	Doors						
LH	Left Hand Access						
57	57″ High						
30	30" Wide						
В	Box Drawer						
В	Box Drawer						
F	File Drawer						
L	Locking						
NJ	Medium Grey paint						
	finish						

## **Specification Information**

For non-locking towers, deduct \$60 from the list price for single and double door units or \$75 for units with wardobe. Subtitute the "L" suffix with a "N" within the pattern number to designate a non-locking unit, example (MT3WSLH5030BBFN)

"M" drawers consisting of a box drawer body with a file drawer head are available by substituting any two "B" or any one "F" character within the pattern number, example (MT3WSLH5030MFN). Multiple "M" drawers may be specified providing they equal the total modules available.

A 6" drawer, behind a cupboard door is available by adding the numeral 1 to the end of the pattern number, example (MT3WSLH5030BBFL1)

Single door towers: Include (2) locks. Double door towers: Include (2) locks. Wardrobe towers: Include (3) locks. 15" wide Side Access Bookcase and Display towers: Include (1) lock. 24" wide Side Access Bookcase and Display towers: Include (2) locks **Note:** 6" drawer behind doors are not available within the wardrobe portion of towers. Drawers behind doors can be specified with fronts painted in one of 6 accent colors. If an accent color is not selected the fronts will be painted black. Accent colors include, **(MEY)** Memo Yellow, **(MRG)** Marine Grey, **(SFG)** Seafoam Green, **(REG)** Robbins Egg Blue, **(SSP)** Sunset Pink and **(KRD)** Knoll Red.

## Note: Drawer behind the doors list price is as follows: 1=\$250

## **Application Notes**

Hanging rails and other accessories are not included and must be ordered separately. Hanging rails are included with 24" and 30" wide lateral drawers only. (See Tower Accessories for pricing and order entry information)

Half depth adjustable shelves and coat hooks may be ordered separately allowing the cupboard area of the 15", 24" and 30" wide towers to support binders as well as shorter coats. (See Tower Accessories for pricing and order entry information)

## **Critical Dimensions**

Dimensions under,  $\boldsymbol{w},\boldsymbol{d}$  and  $\boldsymbol{h}$  are actual to the nearest  ${}^{1}\!/{16}''$ 

 $50^{\prime\prime},\,57^{\prime\prime}$  and  $64^{\prime\prime}$  Tower Internal Dimensions

- Box and M drawer height: 45/16"
- Box and M drawer width: 121/16'
- Box and M drawer depth: 18<sup>3</sup>/8"
- File drawer height: 9<sup>1</sup>/4"
- File drawer width: 12<sup>1</sup>/16"
- File drawer depth: 18<sup>3</sup>/8"
- Wide drawer height: 9%16"
- Wide drawer width: 20<sup>3</sup>/4"
- Wide drawer depth: 22<sup>7</sup>/8"

right hand

297/8"

3,273.

description	type	W	d	h	lock	pattern no.	P1	P2	P3
50" High tower with two box and two file drawers	left hand	297/8"	23 <sup>1</sup> /2"	485/16″	Y	MT3WSLH5030BBFFL	\$2,660.	\$2,793.	\$2,933.
and door and wardrobe (left hand shown)	right hand	297/8"	$23^{1/2''}$	485/16"	Υ	MT3WSRH5030BBFFL	2,660.	2,793.	2,933.
57" High tower with two box and two file drawers	left hand	297/8″	231/2"	56 <sup>3</sup> /16"	Y	MT3WSLH5730BBFFL	2,728.	3,138.	3,273.

23'/2''

563/16"

Y

$\leq$	$\geq$

and door and wardrobe (left hand shown)

## **Order Code**

Example:	DT3WSBL5730BBFL- NJ
MT3	Series 2 Morrison Front
WS	Wardrobe and Single
	Doors
LH	Left Hand Access
57	57″ High
30	30" Wide
В	Box Drawer
В	Box Drawer
F	File Drawer
L	Locking
NJ	Medium Grey paint
	finish

#### **Specification Information**

For non-locking towers, deduct \$60 from the list price for single and double door units or \$75 for units with wardobe. Subtitute the "L" suffix with a "N" within the pattern number to designate a non-locking unit, example (MT3WSLH5030BBF**N**)

"M" drawers consisting of a box drawer body with a file drawer head are available by substituting any two "B" or any one "F" character within the pattern number, example (MT3WSLH5030MFN). Multiple "**M**" drawers may be specified providing they equal the total modules available.

A 6" drawer, behind a cupboard door is available by adding the numeral 1to the end of the pattern number, example (MT3WSLH5030BBFL1)

Single door towers: Include (2) locks. Double door towers: Include (2) locks. Wardrobe towers: Include (3) locks. 15" wide Side Access Bookcase and Display towers: Include (1) lock. 24" wide Side Access Bookcase and Display towers: Include (2) locks

Note: 6" drawer behind doors are not available within the wardrobe portion of towers. Drawers behind doors can be specified with fronts painted in one of 6 accent colors. If an accent color is not selected the fronts will be painted black. Accent colors include, (MEY) Memo Yellow, (MRG) Marine Grey, (SFG) Seafoam Green, (REG) Robbins Egg Blue, (SSP) Sunset Pink and (KRD) Knoll Red.

MT3WSRH5730BBFFL

#### Note: Drawer behind the doors list price is as follows: 1=\$250

## **Application Notes**

Hanging rails and other accessories are not included and must be ordered separately. Hanging rails are included with 24" and 30" wide lateral drawers only. (See Tower Accessories for pricing and order entry information)

Half depth adjustable shelves and coat hooks may be ordered separately allowing the cupboard area of the 15'', 24'' and 30'' wide towers to support binders as well as shorter coats. (See Tower Accessories for pricing and order entry information)

#### **Critical Dimensions**

2,728.

3,138.

Dimensions under, w, d and h are actual to the nearest 1/16

50", 57" and 64" Tower Internal Dimensions

- Box and M drawer height: 4<sup>5</sup>/16"
- Box and M drawer width: 121/16" •
- Box and M drawer depth: 183/8" • File drawer height: 9<sup>1</sup>/4'
- •
- File drawer width: 121/16" File drawer depth: 183/8" ٠
- Wide drawer height: 9%16" ٠
- Wide drawer width: 20<sup>3</sup>/4"
- Wide drawer depth: 227/8"

description	type	w	d	h	lock	pattern no.	P1	P2	P3
57" High tower with two box and one file drawer	left hand	297/8″	23 <sup>1</sup> /2″	56³/16″	Y	MT3WSLH5730BBFL	\$2,514.	\$2,890.	\$3,016.
and door and wardrobe (left hand shown)	right hand	297/8"	23 <sup>1</sup> /2"	56³/16"	Y	MT3WSRH5730BBFL	2,514.	2,890.	3,016.
57" High tower with one box and two file drawers	left hand	297/8″	231/2"	56 <sup>3</sup> /16"	Y	MT3WSLH5730BFFL	2,520.	2,900.	3,023.
and door and wardrobe (left hand shown)	right hand	297/8"	23 1/2"	56³/16″	Y	MT3WSRH5730BFFL	2,520.	2,900.	3,023.
57" High tower with three file drawers and door	left hand	297/8″	23 <sup>1</sup> /2"	56 <sup>3</sup> /16"	Y	MT3WSLH5730FFFL	2,513.	2,889.	3,013.

 $23'/_{2''}$ 

563/16"

Y

297/8"

$\leq$	$\geq$

and wardrobe (left hand shown)

Order Code				
DT3WSBL5730BBFL- NJ				
Series 2 Morrison Front				
Wardrobe and Single				
Doors				
Left Hand Access				
57″ High				
30" Wide				
Box Drawer				
Box Drawer				
File Drawer				
Locking				
Medium Grey paint				
finish				

## **Specification Information**

right hand

For non-locking towers, deduct \$60 from the list price for single and double door units or \$75 for units with wardobe. Subtitute the "L" suffix with a "N" within the pattern number to designate a non-locking unit, example (MT3WSLH5030BBFN)

"M" drawers consisting of a box drawer body with a file drawer head are available by substituting any two "B" or any one "F" character within the pattern number, example (MT3WSLH5030MFN). Multiple "M" drawers may be specified providing they equal the total modules available.

A 6" drawer, behind a cupboard door is available by adding the numeral 1 to the end of the pattern number, example (MT3WSLH5030BBFL1)

Single door towers: Include (2) locks. Double door towers: Include (2) locks. Wardrobe towers: Include (3) locks. 15" wide Side Access Bookcase and Display towers: Include (1) lock. 24" wide Side Access Bookcase and Display towers: Include (2) locks **Note:** 6" drawer behind doors are not available within the wardrobe portion of towers. Drawers behind doors can be specified with fronts painted in one of 6 accent colors. If an accent color is not selected the fronts will be painted black. Accent colors include, **(MEY)** Memo Yellow, **(MRG)** Marine Grey, **(SFG)** Seafoam Green, **(REG)** Robbins Egg Blue, **(SSP)** Sunset Pink and **(KRD)** Knoll Red.

MT3WSRH5730FFFL

## Note: Drawer behind the doors list price is as follows: 1=\$250

## **Application Notes**

Hanging rails and other accessories are not included and must be ordered separately. Hanging rails are included with 24" and 30" wide lateral drawers only. (See Tower Accessories for pricing and order entry information)

Half depth adjustable shelves and coat hooks may be ordered separately allowing the cupboard area of the 15", 24" and 30" wide towers to support binders as well as shorter coats. (See Tower Accessories for pricing and order entry information)

## **Critical Dimensions**

2,513.

2,889.

3,013.

Dimensions under,  $\boldsymbol{w},\boldsymbol{d}$  and  $\boldsymbol{h}$  are actual to the nearest  ${}^{1}\!/{16}''$ 

 $50^{\prime\prime},\,57^{\prime\prime}$  and  $64^{\prime\prime}$  Tower Internal Dimensions

- Box and M drawer height: 45/16"
- Box and M drawer width: 121/16'
- Box and M drawer depth: 18<sup>3</sup>/8"
- File drawer height: 9<sup>1</sup>/4"
- File drawer width: 12 1/16"
- File drawer depth: 18<sup>3</sup>/8"
- Wide drawer height: 9%16"
- Wide drawer width: 20<sup>3</sup>/4"
- Wide drawer depth: 22 7/8"

description	type	W	d	h	lock	pattern no.	P1	P2	P3
57" High tower with two file drawers and door and wardrobe (left hand shown)	left hand right hand	29 <sup>7</sup> /8″ 29 <sup>7</sup> /8″	23 <sup>1</sup> /2" 23 <sup>1</sup> /2"	56 <sup>3</sup> /16" 56 <sup>3</sup> /16"	Y Y	MT3WSLH5730FFL MT3WSRH5730FFL	\$2,337. 2,337.	\$2,688. 2,688.	\$2,804. 2,804.
							,	,,	
57" High Double Door tower with one wide		297/8"	$23^{1/2''}$	56³/16″	Y	MT3D5730WL	2,477.	2,848.	2,970.
drawer	by adding a '	<b>'G</b> " betwee	en the 4th	and 5th ch	aracter o	red with a grommet option of the pattern number, exar on, the cabinet will also re	nple (MT3D <b>C</b>	6424WL).	

57″ High Double Door tower with two wide	29	<sup>7</sup> /8" 23 <sup>1</sup> /2"	56 <sup>3</sup> /16"	Y	MT3D5730WWL	3,016.	3,467.	3,617.
drawers	24" and 30" wide	double door (	eabinets ma	v be oro	lered with a grommet option	located in the	e back of the	case
	24" and 30" wide double door cabinets may be ordered with a grommet option locat by adding a " <b>G</b> " between the 4th and 5th character of the pattern number, example ( \$100 list for this option. <b>Note:</b> By adding a " <b>G</b> " option, the cabinet will also receive			mple (MT3DG	6424WL). A			

#### **Order Code**

Example:	DT3WSBL5730BBFL- NJ
MT3	Series 2 Morrison Front
WS	Wardrobe and Single
	Doors
LH	Left Hand Access
57	57" High
30	30" Wide
В	Box Drawer
В	Box Drawer
F	File Drawer
L	Locking
NJ	Medium Grey paint
	finish

## **Specification Information**

For non-locking towers, deduct \$60 from the list price for single and double door units or \$75 for units with wardobe. Subtitute the "L" suffix with a "N" within the pattern number to designate a non-locking unit, example (MT3WSLH5030BBF**N**)

"M" drawers consisting of a box drawer body with a file drawer head are available by substituting any two "B" or any one "F" character within the pattern number, example (MT3WSLH5030MFN). Multiple "M" drawers may be specified providing they equal the total modules available.

A 6" drawer, behind a cupboard door is available by adding the numeral 1to the end of the pattern number, example (MT3WSLH5030BBFL1)

Single door towers: Include (2) locks. Double door towers: Include (2) locks. Wardrobe towers: Include (3) locks. 15" wide Side Access Bookcase and Display towers: Include (1) lock. 24" wide Side Access Bookcase and Display towers: Include (2) locks

Note: 6" drawer behind doors are not available within the wardrobe portion of towers. Drawers behind doors can be specified with fronts painted in one of 6 accent colors. If an accent color is not selected the fronts will be painted black. Accent colors include, (MEY) Memo Yellow, (MRG) Marine Grey, (SFG) Seafoam Green, (REG) Robbins Egg Blue, (SSP) Sunset Pink and (KRD) Knoll Red.

#### Note: Drawer behind the doors list price is as follows: 1=\$250

#### **Application Notes**

Hanging rails and other accessories are not included and must be ordered separately. Hanging rails are included with 24" and 30" wide lateral drawers only. (See Tower Accessories for pricing and order entry information)

Half depth adjustable shelves and coat hooks may be ordered separately allowing the cupboard area of the 15", 24" and 30" wide towers to support binders as well as shorter coats. (See Tower Accessories for pricing and order entry information)

#### **Critical Dimensions**

Dimensions under, w, d and h are actual to the nearest 1/16

50", 57" and 64" Tower Internal Dimensions

- Box and M drawer height: 45/16"
- Box and M drawer width: 12<sup>1</sup>/16" ٠
- Box and M drawer depth: 183/8" •
- File drawer height: 9<sup>1</sup>/4' • File drawer width: 12 1/16"
- File drawer depth: 183/8" •
- Wide drawer height: 9%16" ٠
- Wide drawer width: 20<sup>3</sup>/4"
- Wide drawer depth: 22%

297/8"

231/2"

description	type	W	d	h	lock	pattern no.	P1	P2	P3
64" High Double Door tower with one wide		297/8″	$23^{1}/_{2}''$	63 <sup>5</sup> /16"	Y	MT3D6430WL	\$2,530.	\$2,656.	\$2,789.
drawer	by addi	ng a " <b>G</b> " be	tween the 4	4th and 5th o	haracter o	red with a grommet optio f the pattern number, ex- on, the cabinet will also r	ample (MT3D <b>G</b>	6424WL). A	

63 5/16"

Y

64"	High	Double	Door	tower	with	two	wide
dra	wers						



24" and 30" wide double door cabinets may be ordered with a grommet option located in the back of the case by adding a "G" between the 4th and 5th character of the pattern number, example (MT3DG6424WL). Add \$100 list for this option. Note: By adding a "G" option, the cabinet will also receive AV hinged doors.

MT3D6430WWL

Order	Code
Urder	Code

Example:	DT3WSBL5730BBFL- NJ
MT3	Series 2 Morrison Front
WS	Wardrobe and Single
	Doors
LH	Left Hand Access
57	57″ High
30	30" Wide
В	Box Drawer
В	Box Drawer
F	File Drawer
L	Locking
NJ	Medium Grey paint
	finish

#### **Specification Information**

For non-locking towers, deduct \$60 from the list price for single and double door units or \$75 for units with wardobe. Subtitute the "L" suffix with a "N" within the pattern number to designate a non-locking unit, example (MT3WSLH5030BBFN)

"M" drawers consisting of a box drawer body with a file drawer head are available by substituting any two "B" or any one "F" character within the pattern number, example (MT3WSLH5030MFN). Multiple "M" drawers may be specified providing they equal the total modules available.

A 6" drawer, behind a cupboard door is available by adding the numeral 1 to the end of the pattern number, example (MT3WSLH5030BBFL1)

Single door towers: Include (2) locks. Double door towers: Include (2) locks. Wardrobe towers: Include (3) locks. 15" wide Side Access Bookcase and Display towers: Include (1) lock. 24" wide Side Access Bookcase and Display towers: Include (2) locks Note: 6" drawer behind doors are not available within the wardrobe portion of towers. Drawers behind doors can be specified with fronts painted in one of 6 accent colors. If an accent color is not selected the fronts will be painted black. Accent colors include, (MEY) Memo Yellow, (MRG) Marine Grey, (SFG) Seafoam Green, (REG) Robbins Egg Blue, (SSP) Sunset Pink and (KRD) Knoll Red.

## Note: Drawer behind the doors list price is as follows: 1=\$250

#### **Application Notes**

Hanging rails and other accessories are not included and must be ordered separately. Hanging rails are included with 24" and 30" wide lateral drawers only. (See Tower Accessories for pricing and order entry information)

Half depth adjustable shelves and coat hooks may be ordered separately allowing the cupboard area of the 15", 24" and 30" wide towers to support binders as well as shorter coats. (See Tower Accessories for pricing and order entry information)

## **Critical Dimensions**

3,036.

3,188.

3,348.

Dimensions under,  $\boldsymbol{w},\boldsymbol{d}$  and  $\boldsymbol{h}$  are actual to the nearest  ${}^{1}\!/{16}''$ 

50", 57" and 64" Tower Internal Dimensions

- Box and M drawer height: 4<sup>5</sup>/16"
- Box and M drawer width: 12<sup>1</sup>/16<sup>'</sup>
- Box and M drawer depth: 18<sup>3</sup>/8"
- File drawer height: 9<sup>1</sup>/4"
- File drawer width: 12<sup>1</sup>/16"
- File drawer depth: 18<sup>3</sup>/<sub>8</sub>"
- Wide drawer height: 9%16"
- Wide drawer width: 20<sup>3</sup>/4"
- Wide drawer depth: 22<sup>7</sup>/8"

2,630.

2,505.

description	type	W	d	h	lock	pattern no.	P1	P2	P3
64" High tower with two box and one file drawer	left hand	297/8″	23 <sup>1</sup> /2"	635/16"	Y	MT3WSLH6430BBFL	\$2,559.	\$2,688.	\$2,820.
and door and wardrobe (left hand shown)	right hand	297/8"	$23^{1}/2''$	63 5/16"	Y	MT3WSRH6430BBFL	2,559.	2,688.	2,820.
64" High tower with two file drawers and door	left hand	297/8"	231/2"	635/16"	Y	MT3WSLH6430FFL	2.386.	2.505.	2.630.

64" High tower with two file drawers and door	left hand	29.78	23 /2	03716	r	WIJ3WSLH6430FFL	2,386.
and wardrobe (left hand shown)	right hand	297/8"	$23^{1/2''}$	63 5/16"	Y	MT3WSRH6430FFL	2,386.
~							



## Order Code

Example:	DT3WSBL5730BBFL- NJ
MT3	Series 2 Morrison Front
WS	Wardrobe and Single
	Doors
LH	Left Hand Access
57	57" High
30	30" Wide
В	Box Drawer
В	Box Drawer
F	File Drawer
L	Locking
NJ	Medium Grey paint
	finish

#### **Specification Information**

For non-locking towers, deduct \$60 from the list price for single and double door units or \$75 for units with wardobe. Subtitute the "L" suffix with a "N" within the pattern number to designate a non-locking unit, example (MT3WSLH5030BBFN)

"M" drawers consisting of a box drawer body with a file drawer head are available by substituting any two "B" or any one "F" character within the pattern number, example (MT3WSLH5030MFN). Multiple "M" drawers may be specified providing they equal the total modules available.

A 6" drawer, behind a cupboard door is available by adding the numeral 1 to the end of the pattern number, example (MT3WSLH5030BBFL1)

Single door towers: Include (2) locks. Double door towers: Include (2) locks. Wardrobe towers: Include (3) locks. 15" wide Side Access Bookcase and Display towers: Include (1) lock. 24" wide Side Access Bookcase and Display towers: Include (2) locks Note: 6" drawer behind doors are not available within the wardrobe portion of towers. Drawers behind doors can be specified with fronts painted in one of 6 accent colors. If an accent color is not selected the fronts will be painted black. Accent colors include, (MEY) Memo Yellow, (MRG) Marine Grey, (SFG) Seafoam Green, (REG) Robbins Egg Blue, (SSP) Sunset Pink and (KRD) Knoll Red.

## Note: Drawer behind the doors list price is as follows: 1=\$250

## **Application Notes**

Hanging rails and other accessories are not included and must be ordered separately. Hanging rails are included with 24" and 30" wide lateral drawers only. (See Tower Accessories for pricing and order entry information)

Half depth adjustable shelves and coat hooks may be ordered separately allowing the cupboard area of the 15", 24" and 30" wide towers to support binders as well as shorter coats. (See Tower Accessories for pricing and order entry information)

## **Critical Dimensions**

Dimensions under, w, d and h are actual to the nearest  $\frac{1}{16''}$ 

 $50^{\prime\prime},\,57^{\prime\prime}$  and  $64^{\prime\prime}$  Tower Internal Dimensions

- Box and M drawer height: 4<sup>5</sup>/16"
- Box and M drawer width: 12<sup>1</sup>/16'
- Box and M drawer depth: 18<sup>3</sup>/8"
  File drawer height: 9<sup>1</sup>/4"
- File drawer height: 9<sup>1</sup>/4"
  File drawer width: 12<sup>1</sup>/16"
- File drawer depth: 12 //6
  File drawer depth: 18<sup>3</sup>/8"
- Wide drawer height: 9%16"
- Wide drawer width: 20<sup>3</sup>/4"
- Wide drawer depth: 22<sup>7</sup>/8"

description	type	W	d	h	lock	pattern no.	P1	P2	P3
64" High tower with three file drawers and door	left hand	297/8″	$23^{1}/2''$	63 5/16"	Y	MT3WSLH6430FFFL	\$2,582.	\$2,712.	\$2,846.
and wardrobe (left hand shown)	right hand	297/8"	$23^{1/2''}$	635/16"	Y	MT3WSRH6430FFFL	2,582.	2,712.	2,846.
64" High tower with one box and two file drawers	left hand	297/8″	$23^{1/2''}$	635/16"	Y	MT3WSLH6430BFFL	2,595.	2,722.	2,858.
and door and wardrobe (left hand shown)	right hand	297/8″	23 <sup>1</sup> /2"	635/16"	Y	MT3WSRH6430BFFL	2,595.	2,722.	2,858.



Order	Cada
Ulder	Code

Example:	DT3WSBL5730BBFL- NJ
MT3	Series 2 Morrison Front
WS	Wardrobe and Single
	Doors
LH	Left Hand Access
57	57″ High
30	30" Wide
В	Box Drawer
В	Box Drawer
F	File Drawer
L	Locking
NJ	Medium Grey paint
	finish

#### **Specification Information**

For non-locking towers, deduct \$60 from the list price for single and double door units or \$75 for units with wardobe. Subtitute the "L" suffix with a "N" within the pattern number to designate a non-locking unit, example (MT3WSLH5030BBFN)

"M" drawers consisting of a box drawer body with a file drawer head are available by substituting any two "B" or any one "F" character within the pattern number, example (MT3WSLH5030MFN). Multiple "M" drawers may be specified providing they equal the total modules available.

A 6" drawer, behind a cupboard door is available by adding the numeral 1 to the end of the pattern number, example (MT3WSLH5030BBFL1)

Single door towers: Include (2) locks. Double door towers: Include (2) locks. Wardrobe towers: Include (3) locks. 15" wide Side Access Bookcase and Display towers: Include (1) lock. 24" wide Side Access Bookcase and Display towers: Include (2) locks Note: 6" drawer behind doors are not available within the wardrobe portion of towers. Drawers behind doors can be specified with fronts painted in one of 6 accent colors. If an accent color is not selected the fronts will be painted black. Accent colors include, (MEY) Memo Yellow, (MRG) Marine Grey, (SFG) Seafoam Green, (REG) Robbins Egg Blue, (SSP) Sunset Pink and (KRD) Knoll Red.

## Note: Drawer behind the doors list price is as follows: 1=\$250

#### **Application Notes**

Hanging rails and other accessories are not included and must be ordered separately. Hanging rails are included with 24" and 30" wide lateral drawers only. (See Tower Accessories for pricing and order entry information)

Half depth adjustable shelves and coat hooks may be ordered separately allowing the cupboard area of the 15", 24" and 30" wide towers to support binders as well as shorter coats. (See Tower Accessories for pricing and order entry information)

## **Critical Dimensions**

Dimensions under, **w**, **d** and **h** are actual to the nearest  $\frac{1}{16''}$ 

 $50^{\prime\prime},\,57^{\prime\prime}$  and  $64^{\prime\prime}$  Tower Internal Dimensions

- Box and M drawer height: 45/16"
- Box and M drawer width: 12<sup>1</sup>/16<sup>'</sup>
- Box and M drawer depth: 18<sup>3</sup>/8"
- File drawer height: 9<sup>1</sup>/4"
- File drawer width: 12<sup>1</sup>/16"
- File drawer depth: 18<sup>3</sup>/8"
- Wide drawer height: 9%16"
- Wide drawer width: 20<sup>3</sup>/4"
- Wide drawer depth: 22<sup>7</sup>/8"

right hand

297/8"

2,974.

2,833.

3,123.

description	type	W	d	h	lock	pattern no.	P1	P2	P3
64" High tower with two box and two file drawers	left hand	297/8"	$23^{1}/2''$	63 5/16"	Y	MT3WSLH6430BBFFL	\$2,799.	\$2,938.	\$3,086.
and door and wardrobe (left hand shown)	right hand	297/8″	$23^{1/2''}$	63 5/16"	Υ	MT3WSRH6430BBFFL	2,799.	2,938.	3,086.
64" High tower with four file drawers and door	left hand	297/8"	$23^{1/2''}$	63 5/16"	Y	MT3WSLH6430FFFFL	2,833.	2,974.	3,123.

23'/2''

63 5/16"

Υ

<	
100000	
	57570 775770
L	

and wardrobe (left hand shown)

## Order Code

Example:	DT3WSBL5730BBFL- NJ
MT3	Series 2 Morrison Front
WS	Wardrobe and Single
	Doors
LH	Left Hand Access
57	57″ High
30	30" Wide
В	Box Drawer
В	Box Drawer
F	File Drawer
L	Locking
NJ	Medium Grey paint
	finish

## **Specification Information**

For non-locking towers, deduct \$60 from the list price for single and double door units or \$75 for units with wardobe. Subtitute the "L" suffix with a "N" within the pattern number to designate a non-locking unit, example (MT3WSLH5030BBFN)

"M" drawers consisting of a box drawer body with a file drawer head are available by substituting any two "B" or any one "F" character within the pattern number, example (MT3WSLH5030MFN). Multiple "M" drawers may be specified providing they equal the total modules available.

A 6" drawer, behind a cupboard door is available by adding the numeral 1 to the end of the pattern number, example (MT3WSLH5030BBFL1)

Single door towers: Include (2) locks. Double door towers: Include (2) locks. Wardrobe towers: Include (3) locks. 15" wide Side Access Bookcase and Display towers: Include (1) lock. 24" wide Side Access Bookcase and Display towers: Include (2) locks Note: 6" drawer behind doors are not available within the wardrobe portion of towers. Drawers behind doors can be specified with fronts painted in one of 6 accent colors. If an accent color is not selected the fronts will be painted black. Accent colors include, (MEY) Memo Yellow, (MRG) Marine Grey, (SFG) Seafoam Green, (REG) Robbins Egg Blue, (SSP) Sunset Pink and (KRD) Knoll Red.

MT3WSRH6430FFFFL

## Note: Drawer behind the doors list price is as follows: 1=\$250

## **Application Notes**

Hanging rails and other accessories are not included and must be ordered separately. Hanging rails are included with 24" and 30" wide lateral drawers only. (See Tower Accessories for pricing and order entry information)

Half depth adjustable shelves and coat hooks may be ordered separately allowing the cupboard area of the 15", 24" and 30" wide towers to support binders as well as shorter coats. (See Tower Accessories for pricing and order entry information)

## **Critical Dimensions**

Dimensions under, w, d and h are actual to the nearest  $\frac{1}{16''}$ 

 $50^{\prime\prime},\,57^{\prime\prime}$  and  $64^{\prime\prime}$  Tower Internal Dimensions

- Box and M drawer height: 4<sup>5</sup>/16"
- Box and M drawer width: 12<sup>1</sup>/16<sup>''</sup>
  Box and M drawer depth: 18<sup>3</sup>/9<sup>''</sup>
- Box and M drawer depth: 18<sup>3</sup>/8"
  File drawer height: 9<sup>1</sup>/4"
- File drawer width: 12<sup>1</sup>/16"
- File drawer depth: 12 //6
  File drawer depth: 18<sup>3</sup>/8"
- Wide drawer height: 9%16"
- Wide drawer width: 20<sup>3</sup>/4"
- Wide drawer depth: 22<sup>7</sup>/8"

## Pedestals Currents Front Floorstanding Pedestals

description	W	d	h	lock	pattern no.	P1	P2	P3
Floorstanding Pedestal with two box and one file	147/8″	171/4″	267/8″	Y	AS2PFL18A	\$825.	\$866.	\$910.
drawer with lock	147/8″	23 <sup>1</sup> /4"	267/8"	Y	AS2PFL24A	825.	866.	910.
	147/8"	291/4"	267/8"	Y	AS2PFL30A	1,076.	1,127.	1,183.
Floorstanding Pedestal with two file drawers with	147/8″	171/4″	267/8″	Y	AS2PFL18B	722.	758.	795.
lock	147/8″	$23^{1/4''}$	267/8"	Υ	AS2PFL24B	722.	758.	795.
	14 7/8"	291/4"	267/8"	Y	AS2PFL30B	983.	1,032.	1,085.
Series 2 Floorstanding Pedestal Case Back	147/8″	N/A	267/8″	N/A	DS2XPB	81.	91.	94.

Order Co	de	Specification Information	Application Notes	Critical Dimensions
Example: AT2 PF 24 A NJ	AS2PFL24A-NJ Series 2 Currents Front Pedestal, Floorstanding Locking Depth Box/Box/File Med Grey	Deduct \$20 from the list price for non-locking units. Substitute the "L" with a "N" within the pattern number to designate a non-locking unit, <i>example</i> (AS2PFN18D). Note: 24" deep floorstanding pedestals do not include a back panel. Back panels must be ordered separately. 18" and 30" floorstanding pedestals have a back standard.	Hanging rails and other accessories are not included and must be ordered separately. (See pedestal accessories page (160), for pricing and ordering information)	<ul> <li>Dimensions under, w, d and h are actual to the nearest <sup>1</sup>/16"</li> <li>24" Floorstanding Pedestal Internal Drawer Dimensions</li> <li>Box drawer height: 4<sup>5</sup>/16"</li> <li>Box drawer width: 12 <sup>1</sup>/16"</li> <li>Box drawer depth: 18<sup>3</sup>/8"</li> <li>File drawer height: 9<sup>1</sup>/2"</li> <li>File drawer width: 12 <sup>1</sup>/16"</li> <li>File drawer depth: 18<sup>3</sup>/8"</li> </ul>

## Pedestals Currents Front Mobile Pedestals

147/8″

 $22^{3}/4''$ 

description	W	d	h	lock	pattern no.	P1	P2	P3
Mobile Pedestal with two box and one file drawer	147/8″	16³/4″	26³/8″	Υ	AS2PML18A	\$1,115.	\$1,170.	\$1,228.
	147/8"	223/4"	263/8"	Y	AS2PML24A	1,244.	1,307.	1,371.
Mobile Pedestal with one box and one file drawer	147/8″	16³/4″	20 5/8"	Y	AS2PML18F	935.	982.	1,031.
	147/8"	223/4"	205/8"	Y	AS2PML24F	1,011.	1,062.	1,116.
Mobile Pedestal with two file drawers	147/8″	16³/4″	26³/8″	Y	AS2PML18B	1,009.	1,059.	1,113.

26³/8″

Y

AS2PML24B

1,140.

1,198.

1,257.

Order Co	de	Specification Information	Application Notes	Critical Dimensions		
Example:	AS2PML24A-NJ	Add \$50 list for Mobile Handle.	Hanging rails and other accessories	Dimensions under, <b>w</b> , <b>d</b> and <b>h</b> are		
AT2	Series 2 Currents Front	Add a " <b>P</b> " between the " <b>L</b> " lock	are not included and must be	actual to the nearest 1/16"		
PM	Pedestal Mobile	code and the case size to designate the handle option, <i>example</i>	ordered separately. (See pedestal accessories page (161), for pricing	24″ Mobile Pedestal Internal		
L	Locking	(AS2PMLP24A)	and ordering information)	Drawer Dimension		
24	Depth	Deduct \$35 list for units without a		• Box drawer height: 4 <sup>5</sup> /16"		
Α	Box/Box/File	top. Add an " <b>O</b> " in place of the " <b>M</b> "		<ul> <li>Box drawer width: 12 <sup>1</sup>/16"</li> <li>Box drawer depth: 18 <sup>3</sup>/8"</li> </ul>		
NJ	Med Grey	in the pattern number to designate the no-top option, <i>example</i> (AS2P <b>O</b> L18A)		<ul> <li>File drawer height: 9'/4"</li> <li>File drawer width: 12 '/16"</li> <li>File drawer depth: 18<sup>3</sup>/8"</li> </ul>		
		Deduct \$15 from the list price for non-locking units. Substitute the "L" with a " <b>N</b> " within the pattern number to designate a non-locking unit, <i>example</i> (AS2PM <b>N</b> 18D).				

161

## Pedestals Currents Front Double Wide Pedestals

description	W	d	h	lock	pattern no.	P1	P2	P3
Doublewide Pedestal with two file drawers	30"	18³/4″	267/8"	Y	AS2DW30L	\$1,232.	\$1,293.	\$1,357.
	36″	18³/4″	267/8"	Y	AS2DW36L	1,520.	1,595.	1,676.

Order Cod	de	Specification Information	Application Notes	Critical Dimensions	
Example:	AS2DW30L-NJ	Deduct \$20 from the list price for	Doublewide pedestals are not	Dimensions under, <b>w</b> , <b>d</b> and <b>h</b> are	
AS2	Series 2 Currents Front	non-locking units. Substitute the	intended for freestanding use and must be secured beneath a supported worksurface. (See Calibre lateral files price list for two drawer	actual to the nearest 1/16"	
DW	Doublewide Pedestal	<b>"L"</b> suffix with a <b>"N"</b> within the pattern number to designate a		Doublewide Pedestals Internal	
30	30" wide	non-locking unit, <i>example</i>		Drawer Dimensions	
L	Locking	(AS2DW36N).	files that can be used for	• Lateral drawer height: 9 <sup>3</sup> /4"	
NJ	Med Grey		freestanding applications)	<ul> <li>Lateral drawer width: 26<sup>3</sup>/4" and 32<sup>3</sup>/4"</li> <li>Lateral drawer depth: 15<sup>3</sup>/4"</li> </ul>	

description	type	W	d	h	lock	pattern no.	P1	P2	P3
42" High Side Access Bookcase tower with two	left hand	147/8″	$23^{1/2''}$	415/16"	Y	AT3SBLH4215BBFL	\$1,698.	\$1,783.	\$1,873.
box and one file drawer (right hand shown)	right hand	147/8″	$23^{1/2''}$	41 5/16"	Υ	AT3SBRH4215BBFL	1,698.	1,783.	1,873.
42" High Side Access Bookcase tower with two	left hand	147/8″	231/2"	41 5/16"	Y	AT3SBLH4215FFL	1,621.	1,704.	1,788.
file drawers (right hand shown)	right hand	147/8"	$23^{1/2''}$	41 5/16"	Y	AT3SBRH4215FFL	1,621.	1,704.	1,788.
50" High Single Door tower with two box and one	left hand	147/8″	23 <sup>1</sup> /2"	485/16"	Y	AT3SLH5015BBFL	1,992.	2,090.	2,196.
file drawer (right hand shown)	right hand	147/8″	$23^{1/2''}$	485/16″	Y	AT3SRH5015BBFL	1,992.	2,090.	2,196.
$\sim$									



## **Order Code**

Example:	AT3SBLH5715BBFL-NJ
AT3	Series 2 CurrentsFront
SB	Side Access Bookcase
LH	Left Hand Access
57	57″ High
15	15" Wide
В	Box Drawer
В	Box Drawer
F	File Drawer
L	Locking
NJ	Medium Grey paint
	finish

## **Specification Information**

For non-locking towers, deduct \$60 from the list price for single and double door units or \$75 list for units with wardrobe. Subtitute the "L" suffix with a "N" within the pattern number to designate a non-locking unit, example (AT3SLH4215BBFN)

"M" drawers consisting of a box drawer body with a file drawer head are available by substituting any two "B" or any one "F" character within the pattern number, example (AT3SLH4215MFN). Multiple "M" drawers may be specified providing they equal the total modules available.

A 6" drawer, behind a cupboard door is available by adding the numeral 1 to the end of the pattern number, example (AT3SLH6415BBFL1)Note: 6"

drawer behind doors are not available within the wardrobe portion of towers. Drawers behind doors can be specified with fronts painted in one of 6 accent colors. If an accent color is not selected the fronts will be painted black. Accent colors include, (MEY) Memo Yellow, (MRG) Marine Grey, (SFG) Seafoam Green, (REG) Robbins Egg Blue, (SSP) Sunset Pink and (KRD) Knoll Red.

Note: Drawer behind door list pricing is as follows: 1=\$250

Hanging rails and other accessories are not included and must be ordered separately. Hanging rails are included with 24'' and 30'' wide lateral drawers only. (See Tower Accessories for pricing and order entry information)

**Application Notes** 

Half depth adjustable shelves and coat hooks may be ordered separately allowing the cupboard area of the 15", 24" and 30" wide towers to support binders as well as shorter coats. (See Tower Accessories for pricing and order entry information)

Single door towers: Include (2) locks. Double door towers: Include (2) locks. Wardrobe towers: Include (3) locks. 15" wide Side Access Bookcase and Display towers: Include (1) lock. 24" wide Side Access Bookcase and Display towers: Include (2) locks

## **Critical Dimensions**

Dimensions under, **w**, **d** and **h** are actual to the nearest 1/16"

42", 50", 57" and 64" Tower Internal Dimensions

- Box and M drawer height: 45/16"
- Box and M drawer width: 12<sup>1</sup>/16" Box and M drawer depth: 18<sup>3</sup>/8" •
- ٠
- File drawer height: 9<sup>1</sup>/4"
- File drawer width: 12 1/16" File drawer depth: 183/8"

description	type	W	d	h	lock	pattern no.	P1	P2	P3
50″ High Single Door tower with two file drawers	left hand	147/8″	$23^{1/2''}$	485/16″	Y	AT3SLH5015FFL	\$1,796.	\$1,885.	\$1,979.
(right hand shown)	right hand	$14^{7}/8''$	$23^{1/2''}$	485/16"	Y	AT3SRH5015FFL	1,796.	1,885.	1,979.
50" High Single Door tower with two box and two	left hand	14 %"	$23^{1}/2''$	485/16"	Y	AT3SLH5015BBFFL	2,179.	2,288.	2,403.
file drawers (right hand shown)	right hand	147/8″	$23^{1/2''}$	485/16"	Y	AT3SRH5015BBFFL	2,179.	2,288.	2,403.

50″ High Single Door tower with three file	left hand	14 %"	$23^{1/2''}$	485/16"	Y	AT3SLH5015FFFL	2,013.	2,114.	2,220.
drawers (right hand shown)	right hand	14 %"	$23^{1/2''}$	485/16"	Y	AT3SRH5015FFFL	2,013.	2,114.	2,220.
~									



Order Co	de		Application Notes	Critical Dimensions		
Example:	AT3SBLH5715BBFL-NJ	"M" drawers consisting of a box	Hanging rails and other accessories	Dimensions under, <b>w</b> , <b>d</b> and <b>h</b> are		
AT3	Series 2 CurrentsFront	drawer body with a file drawer head	are not included and must be	actual to the nearest 1/16"		
SB	Side Access Bookcase	are available by substituting any two "B" or any one "F" character within	ordered separately. Hanging rails are included with 24″ and 30″ wide	42", 50", 57" and 64" Tower Internal		
LH	Left Hand Access	the pattern number, example	lateral drawers only. (See Tower	Dimensions		
57	57″ High	(AT3SLH4215 <b>M</b> FN). Multiple " <b>M</b> "	Accessories for pricing and order	• Box and M drawer height: 4 <sup>5</sup> /16"		
15	15" Wide	drawers may be specified providing they equal the total modules	entry information)	<ul> <li>Box and M drawer width: 12<sup>1</sup>/16"</li> <li>Box and M drawer depth: 18<sup>3</sup>/8"</li> </ul>		
В	Box Drawer	available.	Half depth adjustable shelves and	• File drawer height: 9 <sup>1</sup> /4"		
В	Box Drawer	A 6" drawer, behind a cupboard	coat hooks may be ordered separately allowing the cupboard	• File drawer width: 12 <sup>1</sup> /16"		
F	File Drawer	door is available by adding the	area of the 15", 24" and 30" wide	• File drawer depth: 18 <sup>3</sup> /8"		
L	Locking	numeral 1 to the end of the pattern	towers to support binders as well as	Note: All towers are configured		
NJ	Medium Grey paint finish	number, example (AT3SLH6415BBFL <b>1)Note:</b> 6" drawer behind doors are not	shorter coats. (See Tower Accessories for pricing and order entry information)	from the top down with standard combinations of box and file drawers.		
Specification Information For non-locking towers, deduct \$60 from the list price for single and		available within the wardrobe portion of towers. Drawers behind doors can be specified with fronts painted in one of 6 accent colors. If	Single door towers: Include (2) locks. Double door towers: Include (2) locks. Wardrobe towers: Include			
		an accent color is not selected the fronts will be painted black. Accent colors include, (MEY) Memo Yellow, (MRG) Marine Grey. (SFG) Seafoam	(3) locks. 15" wide Side Access Bookcase and Display towers: Include (1) lock. 24" wide Side Access Bookcase and Display			

from the list price for single and double door units or \$75 list for units with wardrobe. Subtitute the "L" suffix with a "N" within the pattern number to designate a non-locking unit, example (AT3SLH4215BBFN)

(MRG) Marine Grey, (SFG) Seafoam Green, (REG) Robbins Egg Blue, (SSP) Sunset Pink and (KRD) Knoll Red.

Note: Drawer behind door list pricing is as follows: 1=\$250

piay towers: Include (2) locks

description	type	W	d	h	lock	pattern no.	P1	P2	P3
50" High Side Access Bookcase tower with two	left hand	147/8"	$23^{1}/2''$	485/16″	Y	AT3SBLH5015BBFL	\$1,790.	\$1,879.	\$1,974.
box and one file drawer (right hand shown)	right hand	147/8"	$23^{1/2''}$	485/16"	Υ	AT3SBRH5015BBFL	1,790.	1,879.	1,974.
50" High Side Access Bookcase tower with two	left hand	147/8″	23 <sup>1</sup> /2"	485/16"	Y	AT3SBLH5015FFL	1,698.	1,783.	1,873.
file drawers (right hand shown)	right hand	147/8"	$23^{1/2''}$	485/16"	Y	AT3SBRH5015FFL	1,698.	1,783.	1,873.
57" High Single Door tower with two box and one	left hand	147/8″	$23^{1}/2''$	56³/16″	Y	AT3SLH5715BBFL	2,037.	2,343.	2,443.
file drawer (right hand shown)	right hand	147/8″	$23^{1}/2''$	56³/16″	Y	AT3SRH5715BBFL	2,037.	2,343.	2,443.
$\sim$									



**Order Code** 

Example:	AT3SBLH5715BBFL-NJ
AT3	Series 2 CurrentsFront
SB	Side Access Bookcase
LH	Left Hand Access
57	57″ High
15	15" Wide
В	Box Drawer
В	Box Drawer
F	File Drawer
L	Locking
NJ	Medium Grey paint
	finish

## **Specification Information**

For non-locking towers, deduct \$60 from the list price for single and double door units or \$75 list for units with wardrobe. Subtitute the "L" suffix with a "N" within the pattern number to designate a non-locking unit, example (AT3SLH4215BBFN)

"M" drawers consisting of a box drawer body with a file drawer head are available by substituting any two "B" or any one "F" character within the pattern number, example (AT3SLH4215MFN). Multiple "M" drawers may be specified providing they equal the total modules available.

A 6" drawer, behind a cupboard door is available by adding the numeral 1 to the end of the pattern number, example (AT3SLH6415BBFL1)Note: 6"

drawer behind doors are not available within the wardrobe portion of towers. Drawers behind doors can be specified with fronts painted in one of 6 accent colors. If an accent color is not selected the fronts will be painted black. Accent colors include, (MEY) Memo Yellow, (MRG) Marine Grey, (SFG) Seafoam Green, (REG) Robbins Egg Blue, (SSP) Sunset Pink and (KRD) Knoll Red.

Note: Drawer behind door list pricing is as follows: 1=\$250

Hanging rails and other accessories are not included and must be ordered separately. Hanging rails are included with 24'' and 30'' wide lateral drawers only. (See Tower Accessories for pricing and order entry information)

**Application Notes** 

Half depth adjustable shelves and coat hooks may be ordered separately allowing the cupboard area of the 15", 24" and 30" wide towers to support binders as well as shorter coats. (See Tower Accessories for pricing and order entry information)

Single door towers: Include (2) locks. Double door towers: Include (2) locks. Wardrobe towers: Include (3) locks. 15" wide Side Access Bookcase and Display towers: Include (1) lock. 24" wide Side Access Bookcase and Display towers: Include (2) locks

Dimensions under, **w**, **d** and **h** are actual to the nearest 1/16"

**Critical Dimensions** 

42", 50", 57" and 64" Tower Internal Dimensions

- Box and M drawer height: 45/16"
- Box and M drawer width: 12<sup>1</sup>/16" Box and M drawer depth: 18<sup>3</sup>/8" •
- ۰
- File drawer height: 9<sup>1</sup>/4"
- File drawer width: 12 1/16" File drawer depth: 183/8"

description	type	W	d	h	lock	pattern no.	P1	P2	P3
57″ High Single Door tower with three file drawers (right hand shown)	left hand right hand	14 <sup>7</sup> /8″ 14 <sup>7</sup> /8″	23 <sup>1</sup> /2" 23 <sup>1</sup> /2"	56 <sup>3</sup> /16" 56 <sup>3</sup> /16"	Y Y	AT3SLH5715FFFL AT3SRH5715FFFL	\$2,058. 2,058.	\$2,366. 2,366.	\$2,467. 2,467.
	Sur nund	1170	2072	00110	Ĩ		2,000.	2,000.	2,1011
57" High Single Door tower with two file drawers	left hand	147/8″	23 <sup>1</sup> /2"	56³/16″	Y	AT3SLH5715FFL	1,843.	2,118.	2,210.
(right hand shown)	right hand	147/8″	$23^{1/2''}$	56³/16″	Y	AT3SRH5715FFL	1,843.	2,118.	2,210.
57" High Side Access Bookcase tower with two	left hand	147/8″	$23^{1/2''}$	56 <sup>3</sup> /16"	Y	AT3SBLH5715BBFL	1,822.	2,095.	2,186.
box and one file drawer (right hand shown)	right hand	147/8″	$23^{1/2''}$	56³/16"	Y	AT3SBRH5715BBFL	1,822.	2,095.	2,186.



Order Co	de		Application Notes	Critical Dimensions
Example: AT3 SB LH 57 15 B B F L NJ		<ul> <li>"M" drawers consisting of a box drawer body with a file drawer head are available by substituting any two "B" or any one "F" character within the pattern number, example (AT3SLH4215MFN). Multiple "M" drawers may be specified providing they equal the total modules available.</li> <li>A 6" drawer, behind a cupboard door is available by adding the numeral 1 to the end of the pattern number, example (AT3SLH6415BBFL1)Note: 6" drawer behind doors are not available within the wardrobe portion of towers. Drawers behind doors can be specified with fronts painted in one of 6 accent colors. If an accent color is not selected the</li> </ul>	<ul> <li>Hanging rails and other accessories are not included and must be ordered separately. Hanging rails are included with 24" and 30" wide lateral drawers only. (See Tower Accessories for pricing and order entry information)</li> <li>Half depth adjustable shelves and coat hooks may be ordered separately allowing the cupboard area of the 15", 24" and 30" wide towers to support binders as well as shorter coats. (See Tower Accessories for pricing and order entry information)</li> <li>Single door towers: Include (2) locks. Double door towers: Include (3) locks. 15" wide Side Access</li> </ul>	<ul> <li>Critical Dimensions</li> <li>Dimensions under, w, d and h are actual to the nearest <sup>1</sup>/16"</li> <li>42", 50", 57" and 64" Tower Internations</li> <li>Box and M drawer height: 4<sup>5</sup>/16"</li> <li>Box and M drawer depth: 18<sup>3</sup>/8"</li> <li>File drawer height: 9<sup>1</sup>/4"</li> <li>File drawer height: 12<sup>1</sup>/16"</li> <li>File drawer depth: 18<sup>3</sup>/8"</li> <li>Note: All towers are configured from the top down with standard combinations of box and file drawers.</li> </ul>
	ocking towers, deduct \$60 ist price for single and	fronts will be painted black. Accent colors include, <b>(MEY)</b> Memo Yellow, <b>(MRG)</b> Marine Grey, <b>(SFG)</b> Seafoam	Bookcase and Display towers: Include (1) lock. 24" wide Side Access Bookcase and Display towers: Include (2) locks	

double door units or \$75 list for units with wardrobe. Subtitute the "L" suffix with a "N" within the pattern number to designate a non-locking unit, example (AT3SLH4215BBFN)

Green, (**REG**) Robbins Egg Blue, (**SSP**) Sunset Pink and (**KRD**) Knoll Red.

Note: Drawer behind door list pricing is as follows: 1=\$250

towers: Include (2) locks

description	type	W	d	h	lock	pattern no.	P1	P2	P3
57" High Side Access Bookcase tower with two	left hand	147/8″	$23^{1}/2''$	56³/16″	Y	AT3SBLH5715FFL	\$1,731.	\$1,991.	\$2,077.
file drawers (right hand shown)	right hand	$14^{7}/8''$	$23^{1/2''}$	56³/16″	Υ	AT3SBRH5715FFL	1,731.	1,991.	2,077.
64" High Single Door tower with two box and one	left hand	147/8″	$23^{1/2''}$	635/16"	Y	AT3SLH6415BBFL	2,085.	2,189.	2,298.
file drawer (right hand shown)	right hand	147/8″	$23^{1/2''}$	635/16"	Y	AT3SRH6415BBFL	2,085.	2,189.	2,298.

64" High Single Door tower with two file drawers	left hand	147/8″	$23^{1/2''}$	635/16"	Y	AT3SLH6415FFL	1,892.	1,984.	2,085.
(right hand shown)	right hand	147/8″	$23^{1/2''}$	63 5/16"	Y	AT3SRH6415FFL	1,892.	1,984.	2,085.



Order Co	de		Application Notes	Critical I
Example:	AT3SBLH5715BBFL-NJ	" <b>M</b> " drawers consisting of a box	Hanging rails and other accessories	Dimensio
AT3	Series 2 CurrentsFront	drawer body with a file drawer head	are not included and must be	actual to
SB	Side Access Bookcase	are available by substituting any two "B" or any one "F" character within	ordered separately. Hanging rails are included with 24″ and 30″ wide	42", 50",
LH	Left Hand Access	the pattern number, example	lateral drawers only. (See Tower	Dimensio
57	57″ High	(AT3SLH4215MFN). Multiple " <b>M</b> "	Accessories for pricing and order	<ul> <li>Box ar</li> </ul>
15	15" Wide	drawers may be specified providing they equal the total modules	entry information)	<ul><li>Box ar</li><li>Box ar</li></ul>
В	Box Drawer	available.	Half depth adjustable shelves and	<ul> <li>File di</li> </ul>
В	Box Drawer	A 6" drawer, behind a cupboard	coat hooks may be ordered separately allowing the cupboard	• File di
F	File Drawer	door is available by adding the	area of the 15", 24" and 30" wide	• File di
L	Locking	numeral 1 to the end of the pattern	towers to support binders as well as	Note: Al
NJ	Medium Grey paint finish	number, example (AT3SLH6415BBFL <b>1)Note:</b> 6" drawer behind doors are not	shorter coats. (See Tower Accessories for pricing and order entry information)	from the combinat drawers.
Specifica	tion Information	available within the wardrobe portion of towers. Drawers behind doors can be specified with fronts painted in one of 6 accent colors. If an accent color is not selected the	Single door towers: Include (2) locks. Double door towers: Include (2) locks. Wardrobe towers: Include (3) locks. 15" wide Side Access	

For non-locking towers, deduct 60from the list price for single and double door units or \$75 list for units with wardrobe. Subtitute the "L" suffix with a "N" within the pattern number to designate a non-locking unit, example (AT3SLH4215BBFN)

an accent color is not selected the fronts will be painted black. Accent colors include, (MEY) Memo Yellow, (MRG) Marine Grey, (SFG) Seafoam Green, (REG) Robbins Egg Blue, (SSP) Sunset Pink and (KRD) Knoll Red.

Note: Drawer behind door list pricing is as follows: 1=\$250

Bookcase and Display towers: Include (1) lock. 24" wide Side Access Bookcase and Display towers: Include (2) locks

## Dimensions

ions under, **w**, **d** and **h** are o the nearest 1/16"

", 57" and 64" Tower Internal ions

- and M drawer height: 4<sup>5</sup>/16" and M drawer width: 12<sup>1</sup>/16" and M drawer depth: 18<sup>3</sup>/8"
- drawer height: 9¹/4″
- drawer width: 12<sup>1</sup>/16" drawer depth: 18<sup>3</sup>/8"

All towers are configured top down with standard ations of box and file

description	type	W	d	h	lock	pattern no.	P1	P2	P3
64" High Single Door tower with two box and two	left hand	147/8″	23 <sup>1</sup> /2"	63 <sup>5</sup> /16″	Y	AT3SLH6415BBFFL	\$2,253.	\$2,367.	\$2,485.
file drawers (right hand shown)	right hand	147/8"	$23^{1/2''}$	63 5/16"	Y	AT3SRH6415BBFFL	2,253.	2,367.	2,485.
64" High Single Door tower with three file	left hand	147/8″	$23^{1/2''}$	63 5/16"	Y	AT3SLH6415FFFL	2,105.	2,211.	2,321.
drawers (right hand shown)	right hand	147/8″	$23^{1}/2''$	63 <sup>5</sup> /16"	Y	AT3SRH6415FFFL	2,105.	2,211.	2,321.
64" High Single Door tower with four file drawers	left hand	147/8″	231/2"	63 5/16"	Y	AT3SLH6415FFFFL	2,288.	2,403.	2,523.
(right hand shown)	right hand	147/8″	$23^{1/2''}$	63 <sup>5</sup> /16"	Y	AT3SRH6415FFFFL	2,288.	2,403.	2,523.



Order	Code
Order	ooue

Example:	AT3SBLH5715BBFL-NJ
AT3	Series 2 CurrentsFront
SB	Side Access Bookcase
LH	Left Hand Access
57	57″ High
15	15" Wide
В	Box Drawer
В	Box Drawer
F	File Drawer
L	Locking
NJ	Medium Grey paint
	finish

## **Specification Information**

For non-locking towers, deduct \$60 from the list price for single and double door units or \$75 list for units with wardrobe. Subtitute the "L" suffix with a "N" within the pattern number to designate a non-locking unit, example (AT3SLH4215BBFN) "M" drawers consisting of a box drawer body with a file drawer head are available by substituting any two "B" or any one "F" character within the pattern number, example (AT3SLH4215**M**FN). Multiple "**M**" drawers may be specified providing they equal the total modules available.

A 6" drawer, behind a cupboard door is available by adding the numeral 1 to the end of the pattern number, example (AT3SLH6415BBFL1)Note: 6" drawer behind doors are not

available within the wardrobe portion of towers. Drawers behind doors can be specified with fronts painted in one of 6 accent colors. If an accent color is not selected the fronts will be painted black. Accent colors include, (MEY) Memo Yellow, (MRG) Marine Grey, (SFG) Seafoam Green, (REG) Robbins Egg Blue, (SSP) Sunset Pink and (KRD) Knoll Red.

Note: Drawer behind door list pricing is as follows: 1=\$250

Hanging rails and other accessories are not included and must be ordered separately. Hanging rails are included with 24" and 30" wide lateral drawers only. (See Tower Accessories for pricing and order entry information)

**Application Notes** 

Half depth adjustable shelves and coat hooks may be ordered separately allowing the cupboard area of the 15", 24" and 30" wide towers to support binders as well as shorter coats. (See Tower Accessories for pricing and order entry information)

Single door towers: Include (2) locks. Double door towers: Include (2) locks. Wardrobe towers: Include (3) locks. 15" wide Side Access Bookcase and Display towers: Include (1) lock. 24" wide Side Access Bookcase and Display towers: Include (2) locks

## Dimensions under, $\bm{w}, \bm{d}$ and $\bm{h}$ are actual to the nearest 1/16''

**Critical Dimensions** 

 $42^{\prime\prime},\,50^{\prime\prime},\,57^{\prime\prime}$  and  $64^{\prime\prime}$  Tower Internal Dimensions

- Box and M drawer height: 45/16"
- Box and M drawer width: 121/16'
- Box and M drawer depth: 183/8"
- File drawer height: 9<sup>1</sup>/4″
- File drawer width: 12 1/16"
- File drawer depth: 18<sup>3</sup>/8"

description	type	W	d	h	lock	pattern no.	P1	P2	P3
64" High Side Access Bookcase tower with two	left hand	147/8″	23 <sup>1</sup> /2"	63 <sup>5</sup> /16"	Y	AT3SBLH6415BBFL	\$1,851.	\$1,945.	\$2,041.
box and one file drawer (right hand shown)	right hand	147/8″	$23^{1}/2''$	63 5/16"	Y	AT3SBRH6415BBFL	1,851.	1,945.	2,041.
64" High Side Access Bookcase tower with two	left hand	147/8″	23 1/2"	63 <sup>5</sup> /16″	Y	AT3SBLH6415FFL	1,760.	1,848.	1,942.
file drawers (right hand shown)	right hand	147/8″	$23^{1}/2''$	635/16"	Y	AT3SBRH6415FFL	1,760.	1,848.	1,942.
64" High Side Access Display tower with two box	left hand	147/8″	$23^{1/2''}$	63 5/16"	Y	AT3BDLH6415BBFL	1,875.	1,968.	2,066.
and one file drawer (right hand shown)	right hand	147/8″	23 <sup>1</sup> /2"	635/16"	Y	AT3BDRH6415BBFL	1,875.	1,968.	2,066.



Order Co	de		Application Notes	Critical Dimensions
Order Coo Example: AT3 SB LH 57 15 B B F L NJ	AT3SBLH5715BBFL-NJ Series 2 CurrentsFront Side Access Bookcase Left Hand Access 57" High 15" Wide Box Drawer Box Drawer File Drawer Locking Medium Grey paint	<ul> <li>"M" drawers consisting of a box drawer body with a file drawer head are available by substituting any two "B" or any one "F" character within the pattern number, example (AT3SLH4215MFN). Multiple "M" drawers may be specified providing they equal the total modules available.</li> <li>A 6" drawer, behind a cupboard door is available by adding the numeral 1 to the end of the pattern number, example (AT3SL H45BBEL1)Note: 6″</li> </ul>	Application NotesHanging rails and other accessories are not included and must be ordered separately. Hanging rails are included with 24" and 30" wide lateral drawers only. (See Tower Accessories for pricing and order entry information)Half depth adjustable shelves and coat hooks may be ordered separately allowing the cupboard area of the 15", 24" and 30" wide towers to support binders as well as shorter coats. (See Tower Accessories for pricing and order entry	Critical Dimensions Dimensions under, w, d and h a actual to the nearest <sup>1</sup> /16" 42", 50", 57" and 64" Tower Int Dimensions • Box and M drawer height: 4 <sup>5</sup> • Box and M drawer width: 12 • Box and M drawer width: 12 • Box and M drawer depth: 18 • File drawer height: 9 <sup>1</sup> /4" • File drawer width: 12 <sup>1</sup> /16" • File drawer depth: 18 <sup>3</sup> /8" Note: All towers are configured from the top down with standard combinations of box and file
<u> </u>	AT3SBLH5715BBFL-NJ"M" drawers consisting of a box drawer body with a file drawer head are available by substituting any two "B" or any one "F" character within the pattern number, example (AT3SLH4215MFN). Multiple "M" drawers may be specified providing they equal the total modules available.Box DrawerA 6" drawer, behind a cupboard door is available by adding the numeral 1 to the end of the pattern	<i>Sof pricing and order entry</i> <i>information</i> ) Single door towers: Include (2) locks. Double door towers: Include (2) locks. Wardrobe towers: Include (3) locks. 15" wide Side Access Bookcase and Display towers: Include (1) lock. 24" wide Side	drawers.	

For non-locking towers, deduct 60from the list price for single and double door units or \$75 list for units with wardrobe. Subtitute the "L" suffix with a "N" within the pattern number to designate a non-locking unit, example (AT3SLH4215BBFN)

colors include, (**MEY**) Memo Yellow, (**MRG**) Marine Grey, (**SFG**) Seafoam Green, (**REG**) Robbins Egg Blue, (**SSP**) Sunset Pink and (**KRD**) Knoll Red.

Note: Drawer behind door list pricing is as follows: 1=\$250

Include (1) lock. 24" wide Side Access Bookcase and Display towers: Include (2) locks

are

nternal

- ₽<sup>5</sup>/16″
- $2^{1/16''}$  $8^{3/8''}$

description	type	w	d	h	lock	pattern no.	P1	P2	P3
64" High Side Access Display tower with two file	left hand	147/8″	$23^{1/2''}$	63 5/16"	Y	AT3BDLH6415FFL	\$1,783.	\$1,873.	\$1,966.
drawers (right hand shown)	right hand	147/8″	$23^{1}/2''$	635/16"	Y	AT3BDRH6415FFL	1,783.	1,873.	1,966.
<u>~</u>									



## Order Code

Example:	AT3SBLH5715BBFL-NJ
AT3	Series 2 CurrentsFront
SB	Side Access Bookcase
LH	Left Hand Access
57	57″ High
15	15" Wide
В	Box Drawer
В	Box Drawer
F	File Drawer
L	Locking
NJ	Medium Grey paint
	finish

## **Specification Information**

For non-locking towers, deduct \$60 from the list price for single and double door units or \$75 list for units with wardrobe. Subtitute the "L" suffix with a "N"within the pattern number to designate a non-locking unit, example (AT3SLH4215BBFN) "M" drawers consisting of a box drawer body with a file drawer head are available by substituting any two "B" or any one "F" character within the pattern number, example (AT3SLH4215**M**FN). Multiple "**M**" drawers may be specified providing they equal the total modules available.

A 6" drawer, behind a cupboard door is available by adding the numeral 1 to the end of the pattern number, example (AT3SLH6415BBFL1)**Note:** 6" drawer behind doors are not available within the wardrobe

available within the wardrobe portion of towers. Drawers behind doors can be specified with fronts painted in one of 6 accent colors. If an accent color is not selected the fronts will be painted black. Accent colors include, (MEY) Memo Yellow, (MRG) Marine Grey, (SFG) Seafoam Green, (REG) Robbins Egg Blue, (SSP) Sunset Pink and (KRD) Knoll Red.

Note: Drawer behind door list pricing is as follows: 1=\$250

Hanging rails and other accessories are not included and must be ordered separately. Hanging rails are included with 24" and 30" wide lateral drawers only. (See Tower Accessories for pricing and order entry information)

**Application Notes** 

Half depth adjustable shelves and coat hooks may be ordered separately allowing the cupboard area of the 15", 24" and 30" wide towers to support binders as well as shorter coats. (See Tower Accessories for pricing and order entry information)

Single door towers: Include (2) locks. Double door towers: Include (2) locks. Wardrobe towers: Include (3) locks. 15" wide Side Access Bookcase and Display towers: Include (1) lock. 24" wide Side Access Bookcase and Display towers: Include (2) locks

## Dimensions under, **w**, **d** and **h** are actual to the nearest <sup>1</sup>/16"

**Critical Dimensions** 

 $42^{\prime\prime},\,50^{\prime\prime},\,57^{\prime\prime}$  and  $64^{\prime\prime}$  Tower Internal Dimensions

- Box and M drawer height: 45/16"
- Box and M drawer width: 121/16'
- Box and M drawer depth:  $18^{3}/8''$
- File drawer height: 9<sup>1</sup>/4"
- File drawer width: 12 1/16"
- File drawer depth: 18<sup>3</sup>/8"

description	type	W	d	h	lock	pattern no.	P1	P2	P3
50" High Single Door tower with wide drawer (left	left hand	23 %	$23^{1/2''}$	485/16″	Y	AT3SLH5024WL	\$1,728.	\$1,813.	\$1,903.
hand shown)	right hand	23 %	$23^{1}/2''$	485/16″	Y	AT3SRH5024WL	1,728.	1,813.	1,903.
50" High Single Door tower with two wide	left hand	23 7/8"	$23^{1/2''}$	485/16″	Y	AT3SLH5024WWL	2,063.	2,165.	2,275.
drawers (left hand shown)	right hand	$23^{7}/8''$	$23^{1}/2''$	485/16″	Y	AT3SRH5024WWL	2,063.	2,165.	2,275.

50" High Double Door tower with one wide	23 7/8	$23^{1/2}$	48 <sup>5</sup> /16″	Y	AT3D5024WL	2,083.	2,187.	2,296.
drawer	24" and 20" and a		h.:		and and mith a summer of any		the best of	



24" and 30" wide double door cabinets may be ordered with a grommet option located in the back of the case by adding a "**G**" between the 4th and 5th character of the pattern number, example (AT3D**G**6424WL). Add \$100 for this option.**Note:** By adding a "**G**" option, the cabinet will also receive AV hinged doors.

## Order Code

Example:	AT3SBLH5724BBFL-NJ
AT3	Series 2 Steel Front
SB	Side Access Bookcase
LH	Left Hand Access
57	57" High
24	24" Wide
В	Box Drawer
В	Box Drawer
F	File Drawer
L	Locking
NJ	Medium Grey paint finish

## **Specification Information**

For non-locking towers, deduct \$60 from the list price for single and double door units or \$75 list for units with wardobe. Subtitute the "L" suffix with a "**N**"within the pattern number to designate a non-locking unit, example (AT3SLH6424BBF**N**)

"M" drawers consisting of a box drawer body with a file drawer head are available by substituting any two "B" or any one "F" character within the pattern number, example (AT3SLH6424MFN). Multiple "M" drawers may be specified providing they equal the total modules available.

A 6" drawer, behind a cupboard door is available by adding the numeral 1 to the end of the pattern number, example (AT3SLH6424BBFL1)

Single door towers: Include (2) locks. Double door towers: Include (2) locks. Wardrobe towers: Include (3) locks. 15" wide Side Access Bookcase and Display towers: Include (1) lock. 24" wide Side Access Bookcase and Display towers: Include (2) locks Note: 6" drawer behind doors are not available within the wardrobe portion of towers. Drawers behind doors can be specified with fronts painted in one of 6 accent colors. If an accent color is not selected the fronts will be painted black. Accent colors include, (MEY) Memo Yellow, (MRG) Marine Grey, (SFG) Seafoam Green, (REG) Robbins Egg Blue, (SSP) Sunset Pink and (KRD) Knoll Red.

## Note: Drawer behind door list pricing is as follows: 1=\$250

#### **Application Notes**

Hanging rails and other accessories are not included and must be ordered separately. Hanging rails are included with 24" and 30" wide lateral drawers only. (See Tower Accessories for pricing and order entry information)

Half depth adjustable shelves and coat hooks may be ordered separately allowing the cupboard area of the 15", 24" and 30" wide towers to support binders as well as shorter coats. (See Tower Accessories for pricing and order entry information)

#### **Critical Dimensions**

Dimensions under,  $\boldsymbol{w},\boldsymbol{d}$  and  $\boldsymbol{h}$  are actual to the nearest  ${}^{1}\!/{}_{16}{}^{\prime\prime}$ 

50", 57" and 64" Tower Internal Dimensions

- Box and M drawer height: 4<sup>5</sup>/16"
  Box and M drawer width: 12<sup>1</sup>/16"
- Box and M drawer width: 12<sup>1</sup>/16"
  Box and M drawer depth: 18<sup>3</sup>/8"
- File drawer height: 9<sup>1</sup>/4"
- File drawer width: 12<sup>1</sup>/16"
- File drawer depth: 18<sup>3</sup>/8"
- Wide drawer height: 9%16"
- Wide drawer width: 20<sup>3</sup>/4"
- Wide drawer depth: 22<sup>7</sup>/8"

D2

DO

D1

description	type	W	d	h	lock	pattern no.	PI	P2	P3
50″ High Double Door tower with two wide		237/8"	$23^{1/2''}$	485/16″	Y	AT3D5024WWL	\$2,390.	\$2,510.	\$2,635.
drawers	by adding a	" <b>G</b> " betwe	een the 4th	h and 5th o	haracte	dered with a grommet optior er of the pattern number, exa 1, the cabinet will also receiv	mple (AT3D	G6424WL)	
50" High tower with two box and one file drawer and door and wardrobe (left hand shown)	left hand right hand	23 <sup>7</sup> /8″ 23 <sup>7</sup> /8″	23 <sup>1</sup> /2" 23 <sup>1</sup> /2"	48 <sup>5</sup> /16″ 48 <sup>5</sup> /16″	Y Y	AT3WSLH5024BBFL AT3WSRH5024BBFL	2,422. 2,422.	2,544. 2,544.	2,672. 2,672.
50" High tower with two file drawers and door	left hand	23 7/8"	23 <sup>1</sup> /2″	485/16″	Y	AT3WSLH5024FFL	1,980.	2,080.	2,185.
and wardrobe (left hand shown)	right hand	237/8"	$23^{1/2''}$	485/16"	Y	AT3WSRH5024FFL	1,980.	2,080.	2,185.
$\sim$									

Ъ

հ

look

nottom no



NJ

description

Order Code							
Example:	AT3SBLH5724BBFL-NJ						
AT3	Series 2 Steel Front						
SB	Side Access Bookcase						
LH	Left Hand Access						
57	57″ High						
24	24" Wide						
В	Box Drawer						
В	Box Drawer						
F	File Drawer						
L	Locking						

finish

Medium Grey paint

## **Specification Information**

For non-locking towers, deduct \$60 from the list price for single and double door units or \$75 list for units with wardobe. Subtitute the "L" suffix with a "**N**"within the pattern number to designate a non-locking unit, example (AT3SLH6424BBF**N**)

"M" drawers consisting of a box drawer body with a file drawer head are available by substituting any two "B" or any one "F" character within the pattern number, example (AT3SLH6424MFN). Multiple "M" drawers may be specified providing they equal the total modules available.

A 6" drawer, behind a cupboard door is available by adding the numeral 1 to the end of the pattern number, example (AT3SLH6424BBFL1)

Single door towers: Include (2) locks. Double door towers: Include (2) locks. Wardrobe towers: Include (3) locks. 15" wide Side Access Bookcase and Display towers: Include (1) lock. 24" wide Side Access Bookcase and Display towers: Include (2) locks **Note:** 6" drawer behind doors are not available within the wardrobe portion of towers. Drawers behind doors can be specified with fronts painted in one of 6 accent colors. If an accent color is not selected the fronts will be painted black. Accent colors include, **(MEY)** Memo Yellow, **(MRG)** Marine Grey, **(SFG)** Seafoam Green, **(REG)** Robbins Egg Blue, **(SSP)** Sunset Pink and **(KRD)** Knoll Red.

## Note: Drawer behind door list pricing is as follows: 1=\$250

## **Application Notes**

Hanging rails and other accessories are not included and must be ordered separately. Hanging rails are included with 24" and 30" wide lateral drawers only. (See Tower Accessories for pricing and order entry information)

Half depth adjustable shelves and coat hooks may be ordered separately allowing the cupboard area of the 15", 24" and 30" wide towers to support binders as well as shorter coats. (See Tower Accessories for pricing and order entry information)

## **Critical Dimensions**

Dimensions under, **w**, **d** and **h** are actual to the nearest  $\frac{1}{16''}$ 

 $50^{\prime\prime},\,57^{\prime\prime}$  and  $64^{\prime\prime}$  Tower Internal Dimensions

- Box and M drawer height: 4<sup>5</sup>/16"
- Box and M drawer width: 12<sup>1</sup>/16<sup>'</sup>
- Box and M drawer depth: 18<sup>3</sup>/8"
- File drawer height: 9<sup>1</sup>/4"
- File drawer width: 121/16"
- File drawer depth: 18<sup>3</sup>/8"
- Wide drawer height: 9%16"
- Wide drawer width: 20<sup>3</sup>/4"
- Wide drawer depth: 22<sup>7</sup>/8"

description	type	W	d	h	lock	pattern no.	P1	P2	P3
50" High tower with one box and two file drawers	left hand	237/8"	$23^{1}/2''$	485/16″	Υ	AT3WSLH5024BFFL	\$2,362.	\$2,481.	\$2,605.
and door and wardrobe (left hand shown)	right hand	$23^{7}/8''$	$23^{1/2''}$	485/16"	Y	AT3WSRH5024BFFL	2,362.	2,481.	2,605.
50" High tower with three file drawers and door	left hand	237/8"	231/2"	485/16"	Y	AT3WSLH5024FFFL	2,378.	2,497.	2,622.
and wardrobe (left hand shown)	right hand	23 7/8"	$23^{1/2''}$	485/16"	Y	AT3WSRH5024FFFL	2,378.	2,497.	2,622.
50" High tower with two box and two file drawers	left hand	237/8"	$23^{1/2''}$	48 <sup>5</sup> /16″	Υ	AT3WSLH5024BBFFL	2,596.	2,723.	2,859.
and door and wardrobe (left hand shown)	right hand	237/8"	$23^{1}/2''$	485/16"	Y	AT3WSRH5024BBFFL	2,596.	2,723.	2,859.



Order Code							
Example:	AT3SBLH5724BBFL-NJ						
AT3	Series 2 Steel Front						
SB	Side Access Bookcase						
LH	Left Hand Access						
57	57″ High						
24	24" Wide						
В	Box Drawer						
В	Box Drawer						
F	File Drawer						
L	Locking						
NJ	Medium Grey paint finish						

## **Specification Information**

For non-locking towers, deduct \$60 from the list price for single and double door units or \$75 list for units with wardobe. Subtitute the "L" suffix with a "**N**"within the pattern number to designate a non-locking unit, example (AT3SLH6424BBF**N**)

"M" drawers consisting of a box drawer body with a file drawer head are available by substituting any two "B" or any one "F" character within the pattern number, example (AT3SLH6424MFN). Multiple "M" drawers may be specified providing they equal the total modules available.

A 6" drawer, behind a cupboard door is available by adding the numeral 1 to the end of the pattern number, example (AT3SLH6424BBFL1)

Single door towers: Include (2) locks. Double door towers: Include (2) locks. Wardrobe towers: Include (3) locks. 15" wide Side Access Bookcase and Display towers: Include (1) lock. 24" wide Side Access Bookcase and Display towers: Include (2) locks **Note:** 6" drawer behind doors are not available within the wardrobe portion of towers. Drawers behind doors can be specified with fronts painted in one of 6 accent colors. If an accent color is not selected the fronts will be painted black. Accent colors include, **(MEY)** Memo Yellow, **(MRG)** Marine Grey, **(SFG)** Seafoam Green, **(REG)** Robbins Egg Blue, **(SSP)** Sunset Pink and **(KRD)** Knoll Red.

## Note: Drawer behind door list pricing is as follows: 1=\$250

## **Application Notes**

Hanging rails and other accessories are not included and must be ordered separately. Hanging rails are included with 24" and 30" wide lateral drawers only. (See Tower Accessories for pricing and order entry information)

Half depth adjustable shelves and coat hooks may be ordered separately allowing the cupboard area of the 15", 24" and 30" wide towers to support binders as well as shorter coats. (See Tower Accessories for pricing and order entry information)

## **Critical Dimensions**

Dimensions under, **w**, **d** and **h** are actual to the nearest  $\frac{1}{16''}$ 

50", 57" and 64" Tower Internal Dimensions

- Box and M drawer height: 4<sup>5</sup>/16"
  Box and M drawer width: 12<sup>1</sup>/16'
- Box and M drawer width: 12<sup>1</sup>/16"
  Box and M drawer width: 10<sup>3</sup>/16"

Series 2 Currents Front Storage

- Box and M drawer depth: 18<sup>3</sup>/<sub>8</sub>"
  File drawer height: 9<sup>1</sup>/<sub>4</sub>"
- File drawer width: 12<sup>1</sup>/16"
- File drawer depth: 18<sup>3</sup>/8"
- Wide drawer height: 9%16"
- Wide drawer width: 20<sup>3</sup>/4"
- Wide drawer depth: 22<sup>7</sup>/8"

description	type	W	d	h	lock	pattern no.	P1	P2	P3
42" High Side Access Bookcase with two box and	left hand	23 7/8"	$23^{1}/2''$	41 5/16"	Y	AT3WSBLH4224BBFL	\$2,460.	\$2,584.	\$2,713.
one file drawer with wardrobe (left hand shown)	right hand	237/8″	$23^{1/2''}$	41 5/16"	Y	AT3WSBRH4224BBFL	2,460.	2,584.	2,713.
42" High Side Access Bookcase with two file	left hand	237/8"	231/2"	41 5/16"	Y	AT3WSBLH4224FFL	2,366.	2,487.	2,610.
drawers with wardrobe (left hand shown)	right hand	23 7/8"	$23^{1/2''}$	41 1/16"	Y	AT3WSBRH4224FFL	2,366.	2,487.	2,610.
50" High Side Access Bookcase with two box and	left hand	23 7/8"	$23^{1/2''}$	485/16"	Y	AT3WSBLH5024BBFL	2,470.	2,596.	2,723.
one file drawer with wardrobe (left hand shown)	right hand	237/8"	$23^{1/2''}$	485/16"	Y	AT3WSBRH5024BBFL	2,470.	2,596.	2,723.

>
M
14/

#### **Order Code**

Example:	AT3SBLH5724BBFL-NJ
AT3	Series 2 Steel Front
SB	Side Access Bookcase
LH	Left Hand Access
57	57″ High
24	24" Wide
В	Box Drawer
В	Box Drawer
F	File Drawer
L	Locking
NJ	Medium Grey paint
	finish

#### **Specification Information**

For non-locking towers, deduct \$60 from the list price for single and double door units or \$75 list for units with wardobe. Subtitute the "L" suffix with a "N" within the pattern number to designate a non-locking unit, example (AT3SLH6424BBFN)

"M" drawers consisting of a box drawer body with a file drawer head are available by substituting any two "B" or any one "F" character within the pattern number, example (AT3SLH6424MFN). Multiple "M" drawers may be specified providing they equal the total modules available.

A 6" drawer, behind a cupboard door is available by adding the numeral 1 to the end of the pattern number, example (AT3SLH6424BBFL1)

Single door towers: Include (2) locks. Double door towers: Include (2) locks. Wardrobe towers: Include (3) locks. 15" wide Side Access Bookcase and Display towers: Include (1) lock. 24" wide Side Access Bookcase and Display towers: Include (2) locks

Note: 6" drawer behind doors are not available within the wardrobe portion of towers. Drawers behind doors can be specified with fronts painted in one of 6 accent colors. If an accent color is not selected the fronts will be painted black. Accent colors include, (MEY) Memo Yellow, (MRG) Marine Grey, (SFG) Seafoam Green, (REG) Robbins Egg Blue, (SSP) Sunset Pink and (KRD) Knoll Red.

#### Note: Drawer behind door list pricing is as follows: 1=\$250

#### **Application Notes**

Hanging rails and other accessories are not included and must be ordered separately. Hanging rails are included with 24" and 30" wide lateral drawers only. (See Tower Accessories for pricing and order entry information)

Half depth adjustable shelves and coat hooks may be ordered separately allowing the cupboard area of the 15'', 24'' and 30'' wide towers to support binders as well as shorter coats. (See Tower Accessories for pricing and order entry information)

## **Critical Dimensions**

Dimensions under, w, d and h are actual to the nearest <sup>1</sup>/16

50", 57" and 64" Tower Internal Dimensions

- Box and M drawer height: 4<sup>5</sup>/16"
- Box and M drawer width: 121/16" •
- Box and M drawer depth: 183/8"
- File drawer height: 9<sup>1</sup>/4'
- File drawer width: 121/16"
- File drawer depth: 183/8" ٠
- Wide drawer height: 9%16" •
- Wide drawer width: 20<sup>3</sup>/4" •
- Wide drawer depth: 22 7/8"

description	type	W	d	h	lock	pattern no.	P1	P2	P3
50" High Side Access Bookcase with two file	left hand	237/8"	$23^{1}/2''$	485/16″	Υ	AT3WSBLH5024FFL	\$2,378.	\$2,497.	\$2,622.
drawers with wardrobe (left hand shown)	right hand	$23^{7}/8''$	$23^{1}/2''$	485/16"	Y	AT3WSBRH5024FFL	2,378.	2,497.	2,622.
57" High tower with two box and two file drawers	left hand	237/8"	$23^{1/2''}$	56³/16″	Y	AT3WSLH5724BBFFL	2,651.	3,049.	3,180.
and door and wardrobe (left hand shown)	right hand	23 7/8"	$23^{1}/2''$	56 <sup>3</sup> /16"	Υ	AT3WSRH5724BBFFL	2,651.	3,049.	3,180.

57" High tower with two box and one file drawer	left hand	237/8"	$23^{1}/2''$	56³/16″	Y	AT3WSLH5724BBFL	2,513.	2,889.	3,015.
and door and wardrobe (left hand shown)	right hand	237/8"	$23^{1/2''}$	56³/16″	Y	AT3WSRH5724BBFL	2,513.	2,889.	3,015.
~									



Order Code							
Example:	AT3SBLH5724BBFL-NJ						
AT3	Series 2 Steel Front						
SB	Side Access Bookcase						
LH	Left Hand Access						
57	57″ High						
24	24" Wide						
В	Box Drawer						
В	Box Drawer						
F	File Drawer						
L	Locking						
NJ	Medium Grey paint						
	finish						

## **Specification Information**

For non-locking towers, deduct \$60 from the list price for single and double door units or \$75 list for units with wardobe. Subtitute the "L" suffix with a "**N**"within the pattern number to designate a non-locking unit, example (AT3SLH6424BBF**N**)

"M" drawers consisting of a box drawer body with a file drawer head are available by substituting any two "B" or any one "F" character within the pattern number, example (AT3SLH6424MFN). Multiple "M" drawers may be specified providing they equal the total modules available.

A 6" drawer, behind a cupboard door is available by adding the numeral 1 to the end of the pattern number, example (AT3SLH6424BBFL1)

Single door towers: Include (2) locks. Double door towers: Include (2) locks. Wardrobe towers: Include (3) locks. 15" wide Side Access Bookcase and Display towers: Include (1) lock. 24" wide Side Access Bookcase and Display towers: Include (2) locks **Note:** 6" drawer behind doors are not available within the wardrobe portion of towers. Drawers behind doors can be specified with fronts painted in one of 6 accent colors. If an accent color is not selected the fronts will be painted black. Accent colors include, **(MEY)** Memo Yellow, **(MRG)** Marine Grey, **(SFG)** Seafoam Green, **(REG)** Robbins Egg Blue, **(SSP)** Sunset Pink and **(KRD)** Knoll Red.

## Note: Drawer behind door list pricing is as follows: 1=\$250

## **Application Notes**

Hanging rails and other accessories are not included and must be ordered separately. Hanging rails are included with 24" and 30" wide lateral drawers only. (See Tower Accessories for pricing and order entry information)

Half depth adjustable shelves and coat hooks may be ordered separately allowing the cupboard area of the 15", 24" and 30" wide towers to support binders as well as shorter coats. (See Tower Accessories for pricing and order entry information)

## **Critical Dimensions**

Dimensions under,  $\bm{w}, \bm{d}$  and  $\bm{h}$  are actual to the nearest  ${}^1\!/{16''}$ 

50", 57" and 64" Tower Internal Dimensions

- Box and M drawer height: 4<sup>5</sup>/16"
  Box and M drawer width: 12<sup>1</sup>/16"
- Box and M drawer width: 12 /16
  Box and M drawer depth: 18<sup>3</sup>/8"
- File drawer height: 9<sup>1</sup>/4"
- File drawer width: 12<sup>1</sup>/16"
- File drawer depth: 18<sup>3</sup>/8"
- Wide drawer height: 9%16"
- Wide drawer width: 20<sup>3</sup>/4"
- Wide drawer depth: 22<sup>7</sup>/8"

description	type	w	d	h	lock	pattern no.	P1	P2	P3
57" High tower with one box and two file drawers	left hand	297/8″	$23^{1}/2''$	56³/16″	Y	AT3WSLH5730BFFL	\$2,499.	\$2,874.	\$2,997.
and door and wardrobe (left hand shown)	right hand	297/8"	$23^{1/2''}$	56³/16″	Y	AT3WSRH5730BFFL	2,499.	2,874.	2,997.
57" High tower with three file drawers and door	left hand	237/8"	$23^{1/2''}$	56 <sup>3</sup> /16"	Y	AT3WSLH5724FFFL	2,435.	2,800.	2,919.
and wardrobe (left hand shown)	right hand	237/8"	$23^{1/2''}$	56 <sup>3</sup> /16"	Y	AT3WSRH5724FFFL	2,435.	2,800.	2,919.

57" High tower with two file drawers and door	left hand	$23^{7}/8''$	$23^{1}/2''$	56³/16″	Y	AT3WSLH5724FFL	2,043.	2,350.	2,450.
and wardrobe (left hand shown)	right hand	237/8″	$23^{1/2''}$	56³/16″	Y	AT3WSRH5724FFL	2,043.	2,350.	2,450.



Order Code

Example:	AT3SBLH5724BBFL-NJ
AT3	Series 2 Steel Front
SB	Side Access Bookcase
LH	Left Hand Access
57	57″ High
24	24" Wide
В	Box Drawer
В	Box Drawer
F	File Drawer
L	Locking
NJ	Medium Grey paint
	finish

## **Specification Information**

For non-locking towers, deduct \$60 from the list price for single and double door units or \$75 list for units with wardobe. Subtitute the "L" suffix with a "N"within the pattern number to designate a non-locking unit, example (AT3SLH6424BBFN)

"M" drawers consisting of a box drawer body with a file drawer head are available by substituting any two "B" or any one "F" character within the pattern number, example (AT3SLH6424MFN). Multiple "M" drawers may be specified providing they equal the total modules available.

A 6" drawer, behind a cupboard door is available by adding the numeral 1 to the end of the pattern number, example (AT3SLH6424BBFL1)

Single door towers: Include (2) locks. Double door towers: Include (2) locks. Wardrobe towers: Include (3) locks. 15" wide Side Access Bookcase and Display towers: Include (1) lock. 24" wide Side Access Bookcase and Display towers: Include (2) locks **Note:** 6" drawer behind doors are not available within the wardrobe portion of towers. Drawers behind doors can be specified with fronts painted in one of 6 accent colors. If an accent color is not selected the fronts will be painted black. Accent colors include, **(MEY)** Memo Yellow, **(MRG)** Marine Grey, **(SFG)** Seafoam Green, **(REG)** Robbins Egg Blue, **(SSP)** Sunset Pink and **(KRD)** Knoll Red.

## Note: Drawer behind door list pricing is as follows: 1=\$250

## **Application Notes**

Hanging rails and other accessories are not included and must be ordered separately. Hanging rails are included with 24" and 30" wide lateral drawers only. (See Tower Accessories for pricing and order entry information)

Half depth adjustable shelves and coat hooks may be ordered separately allowing the cupboard area of the 15", 24" and 30" wide towers to support binders as well as shorter coats. (See Tower Accessories for pricing and order entry information)

## **Critical Dimensions**

Dimensions under, **w**, **d** and **h** are actual to the nearest  $\frac{1}{16''}$ 

50", 57" and 64" Tower Internal Dimensions

- Box and M drawer height: 45/16"
- Box and M drawer width: 12<sup>1</sup>/16<sup>'</sup>
- Box and M drawer depth: 18<sup>3</sup>/8"
- File drawer height: 9<sup>1</sup>/4"
- File drawer width: 12<sup>1</sup>/16"
- File drawer depth: 18<sup>3</sup>/8"
- Wide drawer height: 9%16"
- Wide drawer width: 20<sup>3</sup>/4"
- Wide drawer depth: 22<sup>7</sup>/8"

description	type	W	d	h	lock	pattern no.	P1	P2	P3
57" High Side Access Bookcase with two box and	left hand	237/8″	23 <sup>1</sup> /2"	57³/16″	Υ	AT3WSBLH5724BBFL	\$2,569.	\$2,954.	\$3,081.
one file drawer with wardrobe (left hand shown)	right hand	23 7/8"	$23^{1}/2''$	57³/16″	Υ	AT3WSBRH5724BBFL	2,569.	2,954.	3,081.
57" High Side Access Bookcase with two file	left hand	237/8"	23 <sup>1</sup> /2"	56³/16″	Y	AT3WSBLH5724FFL	2,477.	2,847.	2,970.
drawers with wardrobe (left hand shown)	right hand	237/8"	$23^{1/2''}$	56 <sup>3</sup> /16"	Y	AT3WSBRH5724FFL	2,477.	2,847.	2,970.

hand shown) right hand 23 <sup>7</sup> / <sub>6</sub> " 23 <sup>1</sup> / <sub>6</sub> " Y <b>AT3SRH5724WI</b> 1 792 2 06						-		1,792.	2,061.	2,150.
	own)	right hand	237/8"	$23^{1}/2''$	56³/16″	Y	AT3SRH5724WL	1,792.	2,061.	2,150.



			=	00110	-		-,=.	_,	_,
hand shown)	right hand	237/8"	$23^{1}/2''$	56³/16″	Y	AT3SRH5724WL	1,792.	2,061.	2,150.

Order Cod	de
Example:	AT3SBLH5724BBFL-NJ
AT3	Series 2 Steel Front
SB	Side Access Bookcase
LH	Left Hand Access
57	57″ High
24	24" Wide
В	Box Drawer
В	Box Drawer
F	File Drawer
L	Locking
NJ	Medium Grey paint
	finish

## **Specification Information**

For non-locking towers, deduct \$60 from the list price for single and double door units or \$75 list for units with wardobe. Subtitute the "L" suffix with a "N" within the pattern number to designate a non-locking unit, example (AT3SLH6424BBF**N**)

"M" drawers consisting of a box drawer body with a file drawer head are available by substituting any two "B" or any one "F" character within the pattern number, example (AT3SLH6424MFN). Multiple "M" drawers may be specified providing they equal the total modules available.

A 6" drawer, behind a cupboard door is available by adding the numeral 1 to the end of the pattern number, example (AT3SLH6424BBFL1)

Single door towers: Include (2) locks. Double door towers: Include (2) locks. Wardrobe towers: Include (3) locks. 15" wide Side Access Bookcase and Display towers: Include (1) lock. 24" wide Side Access Bookcase and Display towers: Include (2) locks

Note: 6" drawer behind doors are not available within the wardrobe portion of towers. Drawers behind doors can be specified with fronts painted in one of 6 accent colors. If an accent color is not selected the fronts will be painted black. Accent colors include, (MEY) Memo Yellow, (MRG) Marine Grey, (SFG) Seafoam Green, (REG) Robbins Egg Blue, (SSP) Sunset Pink and (KRD) Knoll Red.

#### Note: Drawer behind door list pricing is as follows: 1=\$250

## **Application Notes**

Hanging rails and other accessories are not included and must be ordered separately. Hanging rails are included with 24" and 30" wide lateral drawers only. (See Tower Accessories for pricing and order entry information)

Half depth adjustable shelves and coat hooks may be ordered separately allowing the cupboard area of the 15'', 24'' and 30'' wide towers to support binders as well as shorter coats. (See Tower Accessories for pricing and order entry information)

## **Critical Dimensions**

Dimensions under, w, d and h are actual to the nearest 1/16

50", 57" and 64" Tower Internal Dimensions

- Box and M drawer height: 45/16"
- Box and M drawer width: 121/16" • Box and M drawer depth: 183/8"

Series 2 Currents Front Storage

- File drawer height: 9<sup>1</sup>/4'
- File drawer width: 121/16"
- File drawer depth: 183/8" •
- Wide drawer height: 9%16" ٠
- Wide drawer width: 20<sup>3</sup>/4" •
- Wide drawer depth: 227/8"

Note: All towers are configured from the top down with standard combinations of box and file drawers.

177

description	type	W	d	h	lock	pattern no.	P1	P2	P3
57" High Single Door tower with two wide	left hand	237/8"	$23^{1/2''}$	56³/16″	Y	AT3SLH5724WWL	\$2,114.	\$2,432.	\$2,535.
drawers (left hand shown)	right hand	237/8"	$23^{1/2''}$	56³/16"	Y	AT3SRH5724WWL	2,114.	2,432.	2,535.
57" High Double Door tower with one wide		237/8″	$23^{1}/_{2}''$	56³/16″	Y	AT3D5724WL	2,125.	2,443.	2,549.
drawer	by adding a '	" <b>G</b> " betwee	en the 4th a	and 5th cha	racter of	ed with a grommet option le the pattern number, exam e cabinet will also receive	ple (AT3D <b>G</b> 6	424WL). Ad	

57" High Double Door tower with two wide	23 7/8	′ 23 <sup>1</sup> /2″	56³/16″	Y	AT3D5724WWL	2,505.	2,881.	3,004.
drawers	24" and 30" wide do	uble door ca	binets may	be orde	ered with a grommet option lo	cated in the l	back of the c	ase
	by adding a " <b>G</b> " betw	veen the 4th	and 5th cha	racter	of the pattern number, examp the cabinet will also receive	ole (AT3D <b>G</b> 6	424WL). Ad	
	1	2	U			0		

#### **Order Code**

Example:	AT3SBLH5724BBFL-NJ
AT3	Series 2 Steel Front
SB	Side Access Bookcase
LH	Left Hand Access
57	57″ High
24	24" Wide
В	Box Drawer
В	Box Drawer
F	File Drawer
L	Locking
NJ	Medium Grey paint
	finish

## **Specification Information**

For non-locking towers, deduct \$60 from the list price for single and double door units or \$75 list for units with wardobe. Subtitute the "L" suffix with a "**N**"within the pattern number to designate a non-locking unit, example (AT3SLH6424BBF**N**)

"M" drawers consisting of a box drawer body with a file drawer head are available by substituting any two "B" or any one "F" character within the pattern number, example (AT3SLH6424MFN). Multiple "M" drawers may be specified providing they equal the total modules available.

A 6" drawer, behind a cupboard door is available by adding the numeral 1 to the end of the pattern number, example (AT3SLH6424BBFL1)

Single door towers: Include (2) locks. Double door towers: Include (2) locks. Wardrobe towers: Include (3) locks. 15" wide Side Access Bookcase and Display towers: Include (1) lock. 24" wide Side Access Bookcase and Display towers: Include (2) locks Note: 6" drawer behind doors are not available within the wardrobe portion of towers. Drawers behind doors can be specified with fronts painted in one of 6 accent colors. If an accent color is not selected the fronts will be painted black. Accent colors include, (MEY) Memo Yellow, (MRG) Marine Grey, (SFG) Seafoam Green, (REG) Robbins Egg Blue, (SSP) Sunset Pink and (KRD) Knoll Red.

## Note: Drawer behind door list pricing is as follows: 1=\$250

#### **Application Notes**

Hanging rails and other accessories are not included and must be ordered separately. Hanging rails are included with 24" and 30" wide lateral drawers only. (See Tower Accessories for pricing and order entry information)

Half depth adjustable shelves and coat hooks may be ordered separately allowing the cupboard area of the 15", 24" and 30" wide towers to support binders as well as shorter coats. (See Tower Accessories for pricing and order entry information)

## **Critical Dimensions**

Dimensions under,  $\boldsymbol{w},\boldsymbol{d}$  and  $\boldsymbol{h}$  are actual to the nearest  ${}^{1}\!/{16}''$ 

 $50^{\prime\prime},\,57^{\prime\prime}$  and  $64^{\prime\prime}$  Tower Internal Dimensions

- Box and M drawer height: 4<sup>5</sup>/16"
- Box and M drawer width: 12<sup>1</sup>/16<sup>'</sup>
- Box and M drawer depth: 18<sup>3</sup>/8"
- File drawer height: 9<sup>1</sup>/4"
- File drawer width: 12<sup>1</sup>/16"
- File drawer depth: 18<sup>3</sup>/8"
- Wide drawer height: 9%16"
- Wide drawer width: 20<sup>3</sup>/4"
- Wide drawer depth: 22<sup>7</sup>/8"

description	type	W	d	h	lock	pattern no.	P1	P2	P3
64" High Single Door tower with wide drawer (left	left hand	23 %	$23^{1/2''}$	63 5/16"	Y	AT3SLH6424WL	\$1,857.	\$1,949.	\$2,047.
hand shown)	right hand	23 7/8"	$23^{1}/2''$	63 5/16"	Y	AT3SRH6424WL	1,857.	1,949.	2,047.
64" High Single Door tower with two wide	left hand	23 7/8"	23 <sup>1</sup> /2"	63 5/16"	Y	AT3SLH6424WWL	2,141.	2,249.	2,361.
drawers (left hand shown)	right hand	23 7/8"	$23^{1/2''}$	63 <sup>5</sup> /16"	Y	AT3SRH6424WWL	2,141.	2,249.	2,361.

 $23^{1/2}$ 

23 1/8'

63 5/16"

Y

\$100 for this option.Note: By adding a "G" option, the cabinet will also receive AV hinged doors.

64"	High	Double	Door	tower	with	one	wide	
dray	wer							

24" and 30" wide double door cabinets may be ordered with a grommet option located in the back of the case by adding a "**G**" between the 4th and 5th character of the pattern number, example (AT3D**G**6424WL). Add

AT3D6424WL

## Order Code

Example:	AT3SBLH5724BBFL-NJ
AT3	Series 2 Steel Front
SB	Side Access Bookcase
LH	Left Hand Access
57	57″ High
24	24" Wide
В	Box Drawer
В	Box Drawer
F	File Drawer
L	Locking
NJ	Medium Grey paint
	finish

## **Specification Information**

For non-locking towers, deduct \$60 from the list price for single and double door units or \$75 list for units with wardobe. Subtitute the "L" suffix with a "N" within the pattern number to designate a non-locking unit, example (AT3SLH6424BBFN)

"M" drawers consisting of a box drawer body with a file drawer head are available by substituting any two "B" or any one "F" character within the pattern number, example (AT3SLH6424MFN). Multiple "M" drawers may be specified providing they equal the total modules available.

A 6" drawer, behind a cupboard door is available by adding the numeral 1 to the end of the pattern number, example (AT3SLH6424BBFL1)

Single door towers: Include (2) locks. Double door towers: Include (2) locks. Wardrobe towers: Include (3) locks. 15" wide Side Access Bookcase and Display towers: Include (1) lock. 24" wide Side Access Bookcase and Display towers: Include (2) locks Note: 6" drawer behind doors are not available within the wardrobe portion of towers. Drawers behind doors can be specified with fronts painted in one of 6 accent colors. If an accent color is not selected the fronts will be painted black. Accent colors include, (MEY) Memo Yellow, (MRG) Marine Grey, (SFG) Seafoam Green, (REG) Robbins Egg Blue, (SSP) Sunset Pink and (KRD) Knoll Red.

## Note: Drawer behind door list pricing is as follows: 1=\$250

#### **Application Notes**

Hanging rails and other accessories are not included and must be ordered separately. Hanging rails are included with 24" and 30" wide lateral drawers only. (See Tower Accessories for pricing and order entry information)

Half depth adjustable shelves and coat hooks may be ordered separately allowing the cupboard area of the 15", 24" and 30" wide towers to support binders as well as shorter coats. (See Tower Accessories for pricing and order entry information)

#### **Critical Dimensions**

2,164.

2,273.

2,387.

Dimensions under,  $\boldsymbol{w},\boldsymbol{d}$  and  $\boldsymbol{h}$  are actual to the nearest  ${}^{1}\!/{16}''$ 

50", 57" and 64" Tower Internal Dimensions

- Box and M drawer height: 4<sup>5</sup>/16"
- Box and M drawer width: 12<sup>1</sup>/16"
- Box and M drawer depth: 18<sup>3</sup>/<sub>8</sub>"
  File drawer height: 9<sup>1</sup>/<sub>4</sub>"
- File drawer width: 12<sup>1</sup>/16"
- File drawer depth: 18<sup>3</sup>/8"
- Wide drawer height: 9%16"
- Wide drawer width: 20<sup>3</sup>/4"
- Wide drawer depth: 20 74

**Note:** All towers are configured from the top down with standard combinations of box and file drawers.

Series 2 Currents Front Storage

D2

DO

D1

description	type	W	d	h	lock	pattern no.	PI	P2	P3
64" High Double Door tower with two wide		23 7/8"	$23^{1}/2''$	63 <sup>5</sup> /16″	Y	AT3D6424WWL	\$2,569.	\$2,697.	\$2,832.
drawers	24" and 30" wide double door cabinets may be ordered with a grommet option located in the back of the case by adding a " <b>G</b> " between the 4th and 5th character of the pattern number, example (AT3D <b>G</b> 6424WL). Add \$100 for this option. <b>Note:</b> By adding a " <b>G</b> " option, the cabinet will also receive AV hinged doors.								
64" High tower with two box and one file drawer and door and wardrobe (left hand shown)	left hand right hand	23 <sup>7</sup> /8" 23 <sup>7</sup> /8"	23 <sup>1</sup> / <sub>2</sub> " 23 <sup>1</sup> / <sub>2</sub> "	63 <sup>5</sup> /16" 63 <sup>5</sup> /16"	Y Y	AT3WSLH6424BBFL AT3WSRH6424BBFL	2,583. 2,583.	2,713. 2,713.	2,847. 2,847.
64" High tower with two file drawers and door and wardrobe (left hand shown)	left hand	237/8"	$23^{1}/2''$	63 5/16"	Y	AT3WSLH6424FFL	2,103.	2,208.	2,318
	right hand	237/8"	$23'/_{2''}$	63 5/16"	Y	AT3WSRH6424FFL	2,103.	2,208.	2,318

Ъ

հ

look

nottom no



description

Order C	ode
---------	-----

Example:	AT3SBLH5724BBFL-NJ
AT3	Series 2 Steel Front
SB	Side Access Bookcase
LH	Left Hand Access
57	57″ High
24	24" Wide
В	Box Drawer
В	Box Drawer
F	File Drawer
L	Locking
NJ	Medium Grey paint
	finish

## **Specification Information**

For non-locking towers, deduct \$60 from the list price for single and double door units or \$75 list for units with wardobe. Subtitute the "L" suffix with a "N" within the pattern number to designate a non-locking unit, example (AT3SLH6424BBFN)

"M" drawers consisting of a box drawer body with a file drawer head are available by substituting any two "B" or any one "F" character within the pattern number, example (AT3SLH6424MFN). Multiple "M" drawers may be specified providing they equal the total modules available.

A 6" drawer, behind a cupboard door is available by adding the numeral 1 to the end of the pattern number, example (AT3SLH6424BBFL1)

Single door towers: Include (2) locks. Double door towers: Include (2) locks. Wardrobe towers: Include (3) locks. 15" wide Side Access Bookcase and Display towers: Include (1) lock. 24" wide Side Access Bookcase and Display towers: Include (2) locks Note: 6" drawer behind doors are not available within the wardrobe portion of towers. Drawers behind doors can be specified with fronts painted in one of 6 accent colors. If an accent color is not selected the fronts will be painted black. Accent colors include, (MEY) Memo Yellow, (MRG) Marine Grey, (SFG) Seafoam Green, (REG) Robbins Egg Blue, (SSP) Sunset Pink and (KRD) Knoll Red.

## Note: Drawer behind door list pricing is as follows: 1=\$250

## **Application Notes**

Hanging rails and other accessories are not included and must be ordered separately. Hanging rails are included with 24" and 30" wide lateral drawers only. (See Tower Accessories for pricing and order entry information)

Half depth adjustable shelves and coat hooks may be ordered separately allowing the cupboard area of the 15", 24" and 30" wide towers to support binders as well as shorter coats. (See Tower Accessories for pricing and order entry information)

#### **Critical Dimensions**

Dimensions under,  $\boldsymbol{w},\boldsymbol{d}$  and  $\boldsymbol{h}$  are actual to the nearest  ${}^{1}\!/{16}''$ 

 $50^{\prime\prime},\,57^{\prime\prime}$  and  $64^{\prime\prime}$  Tower Internal Dimensions

- Box and M drawer height: 4<sup>5</sup>/16"
- Box and M drawer width: 12<sup>1</sup>/16<sup>'</sup>
- Box and M drawer depth: 18<sup>3</sup>/8"
- File drawer height: 9<sup>1</sup>/4"
- File drawer width: 12<sup>1</sup>/16"
- File drawer depth: 18<sup>3</sup>/8"
- Wide drawer height: 9%16"
- Wide drawer width: 20<sup>3</sup>/4"
- Wide drawer depth: 22<sup>7</sup>/8"

description	type	W	d	h	lock	pattern no.	P1	P2	P3
64" High tower with one box and two file drawers	left hand	237/8″	23 <sup>1</sup> /2"	63 5/16"	Y	AT3WSLH6424BFFL	\$2,505.	\$2,631.	\$2,762.
and door and wardrobe (left hand shown)	right hand	237/8"	$23^{1}/2''$	63 5/16"	Y	AT3WSRH6424BFFL	2,505.	2,631.	2,762.
	1.6.1 1	29.7/ //	221/1/	(95/ //	37		2.706	2.041	2.004

64" High tower with two box and two file drawers	left hand	237/8"	23'/2''	63 5/16"	Y	AT3WSLH6424BBFFL	2,706.	2,841.	2,984.
and door and wardrobe (left hand shown)	right hand	237/8"	$23^{1/2''}$	63 <sup>5</sup> /16"	Y	AT3WSRH6424BBFFL	2,706.	2,841.	2,984.



#### Order Code

Example:	AT3SBLH5724BBFL-NJ
AT3	Series 2 Steel Front
SB	Side Access Bookcase
LH	Left Hand Access
57	57″ High
24	24" Wide
В	Box Drawer
В	Box Drawer
F	File Drawer
L	Locking
NJ	Medium Grey paint finish

#### **Specification Information**

For non-locking towers, deduct \$60 from the list price for single and double door units or \$75 list for units with wardobe. Subtitute the "L" suffix with a "N" within the pattern number to designate a non-locking unit, example (AT3SLH6424BBFN)

"M" drawers consisting of a box drawer body with a file drawer head are available by substituting any two "B" or any one "F" character within the pattern number, example (AT3SLH6424MFN). Multiple "M" drawers may be specified providing they equal the total modules available.

A 6" drawer, behind a cupboard door is available by adding the numeral 1 to the end of the pattern number, example (AT3SLH6424BBFL1)

Single door towers: Include (2) locks. Double door towers: Include (2) locks. Wardrobe towers: Include (3) locks. 15" wide Side Access Bookcase and Display towers: Include (1) lock. 24" wide Side Access Bookcase and Display towers: Include (2) locks Note: 6" drawer behind doors are not available within the wardrobe portion of towers. Drawers behind doors can be specified with fronts painted in one of 6 accent colors. If an accent color is not selected the fronts will be painted black. Accent colors include, (MEY) Memo Yellow, (MRG) Marine Grey, (SFG) Seafoam Green, (REG) Robbins Egg Blue, (SSP) Sunset Pink and (KRD) Knoll Red.

### Note: Drawer behind door list pricing is as follows: 1=\$250

#### **Application Notes**

Hanging rails and other accessories are not included and must be ordered separately. Hanging rails are included with 24" and 30" wide lateral drawers only. (See Tower Accessories for pricing and order entry information)

Half depth adjustable shelves and coat hooks may be ordered separately allowing the cupboard area of the 15", 24" and 30" wide towers to support binders as well as shorter coats. (See Tower Accessories for pricing and order entry information)

#### **Critical Dimensions**

Dimensions under,  $\boldsymbol{w},\boldsymbol{d}$  and  $\boldsymbol{h}$  are actual to the nearest  ${}^{1}\!/{16}''$ 

50", 57" and 64" Tower Internal Dimensions

- Box and M drawer height: 4<sup>5</sup>/16"
- Box and M drawer width: 12<sup>1</sup>/16"
  Box and M drawer depth: 18<sup>3</sup>/9"
- Box and M drawer depth: 18<sup>3</sup>/<sub>8</sub>"
  File drawer height: 9<sup>1</sup>/<sub>4</sub>"
- File drawer width: 12<sup>1</sup>/16"
- File drawer depth: 18<sup>3</sup>/8"
- Wide drawer height: 9%16"
- Wide drawer width: 20<sup>3</sup>/4"
- Wide drawer depth: 22<sup>7</sup>/8"

**Note:** All towers are configured from the top down with standard combinations of box and file drawers.

Series 2 Currents Front Storage

description	type	W	d	h	lock	pattern no.	P1	P2	P3
64" High tower with three file drawers and door	left hand	23 7/8"	$23^{1}/2''$	63 5/16"	Y	AT3WSLH6424FFFL	\$2,493.	\$2,617.	\$2,748.
and wardrobe (left hand shown)	right hand	237/8"	$23^{1/2''}$	63 5/16"	Y	AT3WSRH6424FFFL	2,493.	2,617.	2,748.
64" High tower with four file drawers and door	left hand	237/8"	$23^{1/2''}$	63 <sup>5</sup> /16"	Υ	AT3WSLH6424FFFFL	2,742.	2,881.	3,023.
and wardrobe (left hand shown)	right hand	237/8"	$23^{1/2''}$	635/16"	Y	AT3WSRH6424FFFFL	2,742.	2,881.	3,023.



#### **Order Code**

Example:	AT3SBLH5724BBFL-NJ
AT3	Series 2 Steel Front
SB	Side Access Bookcase
LH	Left Hand Access
57	57″ High
24	24" Wide
В	Box Drawer
В	Box Drawer
F	File Drawer
L	Locking
NJ	Medium Grey paint
	finish

#### **Specification Information**

For non-locking towers, deduct \$60 from the list price for single and double door units or \$75 list for units with wardobe. Subtitute the "L" suffix with a "N" within the pattern number to designate a non-locking unit, example (AT3SLH6424BBFN)

"M" drawers consisting of a box drawer body with a file drawer head are available by substituting any two "B" or any one "F" character within the pattern number, example (AT3SLH6424MFN). Multiple "M" drawers may be specified providing they equal the total modules available.

A 6" drawer, behind a cupboard door is available by adding the numeral 1 to the end of the pattern number, example (AT3SLH6424BBFL1)

Single door towers: Include (2) locks. Double door towers: Include (2) locks. Wardrobe towers: Include (3) locks. 15" wide Side Access Bookcase and Display towers: Include (1) lock. 24" wide Side Access Bookcase and Display towers: Include (2) locks

Note: 6" drawer behind doors are not available within the wardrobe portion of towers. Drawers behind doors can be specified with fronts painted in one of 6 accent colors. If an accent color is not selected the fronts will be painted black. Accent colors include, (MEY) Memo Yellow, (MRG) Marine Grey, (SFG) Seafoam Green, (REG) Robbins Egg Blue, (SSP) Sunset Pink and (KRD) Knoll Red.

#### Note: Drawer behind door list pricing is as follows: 1=\$250

#### **Application Notes**

Hanging rails and other accessories are not included and must be ordered separately. Hanging rails are included with 24" and 30" wide lateral drawers only. (See Tower Accessories for pricing and order entry information)

Half depth adjustable shelves and coat hooks may be ordered separately allowing the cupboard area of the 15'', 24'' and 30'' wide towers to support binders as well as shorter coats. (See Tower Accessories for pricing and order entry information)

#### **Critical Dimensions**

Dimensions under, w, d and h are actual to the nearest 1/16

50", 57" and 64" Tower Internal Dimensions

- Box and M drawer height: 4<sup>5</sup>/16"
- Box and M drawer width: 12<sup>1</sup>/16" •
- Box and M drawer depth: 183/8" •
- File drawer height: 9<sup>1</sup>/4'
- File drawer width: 121/16"
- File drawer depth: 183/8" ٠
- Wide drawer height: 9%16" ٠ •
- Wide drawer width: 20<sup>3</sup>/4" Wide drawer depth: 22 7/8"

description	type	w	d	h	lock	pattern no.	P1	P2	P3
64" High Side Access Bookcase with two box and	left hand	237/8"	$23^{1}/2''$	635/16"	Y	AT3WSBLH6424BBFL	\$2,624.	\$2,753.	\$2,892.
one file drawer with wardrobe (left hand shown)	right hand	23 7/8"	$23^{1}/2''$	63 5/16"	Y	AT3WSBRH6424BBFL	2,624.	2,753.	2,892.
64" High Side Access Bookcase with two file	left hand	23 7/8"	$23^{1/2''}$	63 5/16"	Y	AT3WSBLH6424FFL	2,534.	2,661.	2,793.
drawers with wardrobe (left hand shown)	right hand	23 7/8"	$23^{1/2''}$	635/16"	Y	AT3WSBRH6424FFL	2,534.	2,661.	2,793.

64" High Display tower with two box and one file	left hand	237/8"	$23^{1/2''}$	63 5/16"	Y	AT3WBDLH6424BBFL	2,649.	2,782.	2,921.
drawer and wardrobe (left hand shown)	right hand	237/8"	$23^{1/2''}$	63 5/16"	Y	AT3WBDRH6424BBFL	2,649.	2,782.	2,921.



Order Code						
Example:	AT3SBLH5724BBFL-NJ					
AT3	Series 2 Steel Front					
SB	Side Access Bookcase					
LH	Left Hand Access					
57	57″ High					
24	24" Wide					
В	Box Drawer					
В	Box Drawer					
F	File Drawer					
L	Locking					
NJ	Medium Grey paint finish					

#### **Specification Information**

For non-locking towers, deduct \$60 from the list price for single and double door units or \$75 list for units with wardobe. Subtitute the "L" suffix with a "N" within the pattern number to designate a non-locking unit, example (AT3SLH6424BBF**N**)

"M" drawers consisting of a box drawer body with a file drawer head are available by substituting any two "B" or any one "F" character within the pattern number, example (AT3SLH6424MFN). Multiple "M" drawers may be specified providing they equal the total modules available.

A 6" drawer, behind a cupboard door is available by adding the numeral 1 to the end of the pattern number, example (AT3SLH6424BBFL1)

Single door towers: Include (2) locks. Double door towers: Include (2) locks. Wardrobe towers: Include (3) locks. 15" wide Side Access Bookcase and Display towers: Include (1) lock. 24" wide Side Access Bookcase and Display towers: Include (2) locks

Note: 6" drawer behind doors are not available within the wardrobe portion of towers. Drawers behind doors can be specified with fronts painted in one of 6 accent colors. If an accent color is not selected the fronts will be painted black. Accent colors include, (MEY) Memo Yellow, (MRG) Marine Grey, (SFG) Seafoam Green, (REG) Robbins Egg Blue, (SSP) Sunset Pink and (KRD) Knoll Red.

#### Note: Drawer behind door list pricing is as follows: 1=\$250

#### **Application Notes**

Hanging rails and other accessories are not included and must be ordered separately. Hanging rails are included with 24" and 30" wide lateral drawers only. (See Tower Accessories for pricing and order entry information)

Half depth adjustable shelves and coat hooks may be ordered separately allowing the cupboard area of the 15", 24" and 30" wide towers to support binders as well as shorter coats. (See Tower Accessories for pricing and order entry information)

#### **Critical Dimensions**

Dimensions under, w, d and h are actual to the nearest 1/16

50", 57" and 64" Tower Internal Dimensions

- Box and M drawer height: 45/16" •
- Box and M drawer width: 121/16" Box and M drawer depth: 183/8" •
- File drawer height: 9<sup>1</sup>/4'
- File drawer width: 121/16"
- File drawer depth: 183/8" •
- Wide drawer height: 9%16" ٠
- Wide drawer width: 203/4" •
- Wide drawer depth: 22%

description	type	W	d	h	lock	pattern no.	P1	P2	P3
64" High Display tower with two file drawers and	left hand	23 7/8"	$23^{1/2''}$	63 5/16"	Y	AT3WBDLH6424FFL	\$2,557.	\$2,687.	\$2,819.
wardrobe (left hand shown)	right hand	23 7/8"	$23^{1/2''}$	63 5/16"	Y	AT3WBDRH6424FFL	2,557.	2,687.	2,819.
wardrobe (left hand shown)	right hand	23 %	$23^{1/2''}$	635/16"	Y	AT3WBDRH6424FFL	2,557.	2,687.	2,819



#### Order Code

Example:	AT3SBLH5724BBFL-NJ
AT3	Series 2 Steel Front
SB	Side Access Bookcase
LH	Left Hand Access
57	57″ High
24	24" Wide
В	Box Drawer
В	Box Drawer
F	File Drawer
L	Locking
NJ	Medium Grey paint
	finish

#### **Specification Information**

For non-locking towers, deduct \$60 from the list price for single and double door units or \$75 list for units with wardobe. Subtitute the "L" suffix with a "**N**"within the pattern number to designate a non-locking unit, example (AT3SLH6424BBF**N**)

"M" drawers consisting of a box drawer body with a file drawer head are available by substituting any two "B" or any one "F" character within the pattern number, example (AT3SLH6424MFN). Multiple "M" drawers may be specified providing they equal the total modules available.

A 6" drawer, behind a cupboard door is available by adding the numeral 1 to the end of the pattern number, example (AT3SLH6424BBFL1)

Single door towers: Include (2) locks. Double door towers: Include (2) locks. Wardrobe towers: Include (3) locks. 15" wide Side Access Bookcase and Display towers: Include (1) lock. 24" wide Side Access Bookcase and Display towers: Include (2) locks Note: 6" drawer behind doors are not available within the wardrobe portion of towers. Drawers behind doors can be specified with fronts painted in one of 6 accent colors. If an accent color is not selected the fronts will be painted black. Accent colors include, (MEY) Memo Yellow, (MRG) Marine Grey, (SFG) Seafoam Green, (REG) Robbins Egg Blue, (SSP) Sunset Pink and (KRD) Knoll Red.

### Note: Drawer behind door list pricing is as follows: 1=\$250

#### Application Notes

Hanging rails and other accessories are not included and must be ordered separately. Hanging rails are included with 24" and 30" wide lateral drawers only. (See Tower Accessories for pricing and order entry information)

Half depth adjustable shelves and coat hooks may be ordered separately allowing the cupboard area of the 15", 24" and 30" wide towers to support binders as well as shorter coats. (See Tower Accessories for pricing and order entry information)

#### **Critical Dimensions**

Dimensions under,  $\boldsymbol{w},\boldsymbol{d}$  and  $\boldsymbol{h}$  are actual to the nearest  ${}^{1}\!/{16}''$ 

 $50^{\prime\prime},\,57^{\prime\prime}$  and  $64^{\prime\prime}$  Tower Internal Dimensions

- Box and M drawer height: 45/16"
- Box and M drawer width: 12<sup>1</sup>/16<sup>'</sup>
- Box and M drawer depth: 18<sup>3</sup>/8"
- File drawer height: 9<sup>1</sup>/4"
- File drawer width: 12 1/16"
- File drawer depth: 18<sup>3</sup>/8"
- Wide drawer height: 9%16"
- Wide drawer width: 20<sup>3</sup>/4"
- Wide drawer depth: 22<sup>7</sup>/8"

297/8"

23'/2''

description	type	W	d	h	lock	pattern no.	P1	P2	P3
50" High Double Door tower with one wide drawer	by addin	g a " <b>G</b> " bet	ween the 4t	h and 5th ch	aracter of	AT3D5030WL d with a grommet option the pattern number, exam e cabinet will also receive	ple (AT3D <b>G</b> 6	6424WL). Ad	

485/16"

50" High Double Door tower with two wide drawers

$\leq$	
U	

**Order Code** 

24" and 30" wide double door cabinets may be ordered with a grommet option located in the back of the case by adding a "G" between the 4th and 5th character of the pattern number, example (AT3DG6424WL). Add \$100 for this option.Note: By adding a "G" option, the cabinet will also receive AV hinged doors.

Y

AT3D5030WWL

Example:	AT3WSLH5730BBFL- NJ
AT3	Series 2 Currents Front
ws	Wardrobe and Single Door
	Door
LH	Left Hand Access
57	57" High
30	30" Wide
В	Box Drawer
В	Box Drawer
F	File Drawer
L	Locking
NJ	Medium Grey paint
	finish

#### **Specification Information**

For non-locking towers, deduct \$60 from the list price for single and double door units or \$75 list for units with wardobe. Subtitute the "L" suffix with a "N" within the pattern number to designate a non-locking unit, example (AT3WSLH5030BBFN)

"M" drawers consisting of a box drawer body with a file drawer head are available by substituting any two "B" or any one "F" character within the pattern number, example (AT3WSLH5030MFN). Multiple "M" drawers may be specified providing they equal the total modules available.

A 6" drawer, behind a cupboard door is available by adding the numeral 1 to the end of the pattern number, example (AT3WSLH5030BBFL1)

Single door towers: Include (2) locks. Double door towers: Include (2) locks. Wardrobe towers: Include (3) locks. 15" wide Side Access Bookcase and Display towers: Include (1) lock. 24" wide Side Access Bookcase and Display towers: Include (2) locks

Note: 6" drawer behind doors are not available within the wardrobe portion of towers. Drawers behind doors can be specified with fronts painted in one of 6 accent colors. If an accent color is not selected the fronts will be painted black. Accent colors include, (MEY) Memo Yellow, (MRG) Marine Grey, (SFG) Seafoam Green, (REG) Robbins Egg Blue, (SSP) Sunset Pink and (KRD) Knoll Red.

Note: Drawer behind door list pricing is as follows: 1=\$250

#### **Application Notes**

Hanging rails and other accessories are not included and must be ordered separately. Hanging rails are included with 24" and 30" wide larteral drawers only. (See Tower Accessories for pricing and order entry information)

Half depth adjustable shelves and coat hooks may be ordered separately allowing the cupboard area of the 15", 24" and 30" wide towers to support binders as well as shorter coats. (See Tower Accessories for pricing and order entry information)

#### **Critical Dimensions**

2,861.

3,004.

3,153.

Dimensions under, w, d and h are actual to the nearest 1/16'

50", 57" and 64" Tower Internal Dimensions

- Box and M drawer height: 45/16"
- Box and M drawer width: 121/16"
- Box and M drawer depth: 183/8"
- ٠ File drawer height: 91/4'
- File drawer width: 12<sup>1</sup>/16"
- File drawer depth: 183/8" •
- Wide drawer height: 9%16"
- Wide drawer width: 20<sup>3</sup>/4" • Wide drawer depth: 22<sup>7</sup>/8"

description	type	W	d	h	lock	pattern no.	P1	P2	P3
50″ High tower with two box and one file drawer	left hand	297/8"	$23^{1/2''}$	485/16"	Y	AT3WSLH5030BBFL	\$2,378.	\$2,497.	\$2,622.
and door and wardrobe (left hand shown)	right hand	297/8"	$23^{1/2''}$	485/16"	Y	AT3WSRH5030BBFL	2,378.	2,497.	2,622.
50" High tower with two file drawers and door	left hand	297/8"	$23^{1/2''}$	485/16"	Y	AT3WSLH5030FFL	2,199.	2,311.	2,422.
and wardrobe (left hand shown)	right hand	297/8"	$23^{1/2''}$	485/16"	Y	AT3WSRH5030FFL	2,199.	2,311.	2,422.



Order Cod	de
Frampla	<b>AT3</b>

Example:	AT3WSLH5730BBFL- NJ
AT3	Series 2 Currents Front
ws	Wardrobe and Single
	Door
LH	Left Hand Access
57	57″ High
30	30" Wide
В	Box Drawer
В	Box Drawer
F	File Drawer
L	Locking
NJ	Medium Grey paint
	finish

#### **Specification Information**

For non-locking towers, deduct \$60 from the list price for single and double door units or \$75 list for units with wardobe. Subtitute the "L" suffix with a "N" within the pattern number to designate a non-locking unit, example (AT3WSLH5030BBFN)

"M" drawers consisting of a box drawer body with a file drawer head are available by substituting any two "B" or any one "F" character within the pattern number, example (AT3WSLH5030MFN). Multiple "M" drawers may be specified providing they equal the total modules available.

A 6" drawer, behind a cupboard door is available by adding the numeral 1 to the end of the pattern number, example (AT3WSLH5030BBFL1)

Single door towers: Include (2) locks. Double door towers: Include (2) locks. Wardrobe towers: Include (3) locks. 15" wide Side Access Bookcase and Display towers: Include (1) lock. 24" wide Side Access Bookcase and Display towers: Include (2) locks

Note: 6" drawer behind doors are not available within the wardrobe portion of towers. Drawers behind doors can be specified with fronts painted in one of 6 accent colors. If an accent color is not selected the fronts will be painted black. Accent colors include, (MEY) Memo Yellow, (MRG) Marine Grey, (SFG) Seafoam Green, (REG) Robbins Egg Blue, (SSP) Sunset Pink and (KRD) Knoll Red.

Note: Drawer behind door list pricing is as follows: 1=\$250

#### **Application Notes**

Hanging rails and other accessories are not included and must be ordered separately. Hanging rails are included with 24" and 30" wide larteral drawers only. (See Tower Accessories for pricing and order entry information)

Half depth adjustable shelves and coat hooks may be ordered separately allowing the cupboard area of the 15", 24" and 30" wide towers to support binders as well as shorter coats. (See Tower Accessories for pricing and order entry information)

#### **Critical Dimensions**

Dimensions under, w, d and h are actual to the nearest 1/16"

50", 57" and 64" Tower Internal Dimensions

- Box and M drawer height: 45/16" •
- Box and M drawer width: 121/16'
- Box and M drawer depth: 183/8"
- ٠ File drawer height: 91/4'
- File drawer width: 12<sup>1</sup>/16"
- File drawer depth: 183/8" • Wide drawer height: 9%16" •
- Wide drawer width: 203/4" ٠
- Wide drawer depth: 22<sup>7</sup>/8"

description	type	W	d	h	lock	pattern no.	P1	P2	P3
50″ High tower with three file drawers and door	left hand	297/8"	$23^{1}/2''$	485/16"	Y	AT3WSLH5030FFFL	\$2,419.	\$2,540.	\$2,667.
and wardrobe (left hand shown)	right hand	297/8"	$23^{1}/2''$	485/16"	Y	AT3WSRH5030FFFL	2,419.	2,540.	2,667.
50" High tower with one box and two file drawers	left hand	297/8"	23 <sup>1</sup> /2"	485/16"	Y	AT3WSLH5030BFFL	2,400.	2,518.	2,646.
and door and wardrobe (left hand shown)	right hand	297/8"	$23^{1/2''}$	485/16"	Y	AT3WSRH5030BFFL	2,400.	2,518.	2,646.



**Order Code** 

Example:	AT3WSLH5730BBFL- NJ
AT3	Series 2 Currents Front
WS	Wardrobe and Single
	Door
LH	Left Hand Access
57	57" High
30	30" Wide
В	Box Drawer
В	Box Drawer
F	File Drawer
L	Locking
NJ	Medium Grey paint

finish

**Specification Information** 

For non-locking towers, deduct \$60 from the list price for single and double door units or \$75 list for units with wardobe. Subtitute the "L" suffix with a "N" within the pattern number to designate a non-locking unit, example (AT3WSLH5030BBFN)

"M" drawers consisting of a box drawer body with a file drawer head are available by substituting any two "B" or any one "F" character within the pattern number, example (AT3WSLH5030MFN). Multiple "M" drawers may be specified providing they equal the total modules available.

A 6" drawer, behind a cupboard door is available by adding the numeral 1 to the end of the pattern number, example (AT3WSLH5030BBFL1)

Single door towers: Include (2) locks. Double door towers: Include (2) locks. Wardrobe towers: Include (3) locks. 15" wide Side Access Bookcase and Display towers: Include (1) lock. 24" wide Side Access Bookcase and Display towers: Include (2) locks

Note: 6" drawer behind doors are not available within the wardrobe portion of towers. Drawers behind doors can be specified with fronts painted in one of 6 accent colors. If an accent color is not selected the fronts will be painted black. Accent colors include, (MEY) Memo Yellow, (MRG) Marine Grey, (SFG) Seafoam Green, (REG) Robbins Egg Blue, (SSP) Sunset Pink and (KRD) Knoll Red.

Note: Drawer behind door list pricing is as follows: 1=\$250

#### **Application Notes**

Hanging rails and other accessories are not included and must be ordered separately. Hanging rails are included with 24" and 30" wide larteral drawers only. (See Tower Accessories for pricing and order entry information)

Half depth adjustable shelves and coat hooks may be ordered separately allowing the cupboard area of the 15'', 24'' and 30'' wide towers to support binders as well as shorter coats. (See Tower Accessories for pricing and order entry information)

#### **Critical Dimensions**

Dimensions under, w, d and h are actual to the nearest 1/16"

50", 57" and 64" Tower Internal Dimensions

- Box and M drawer height: 45/16" •
- Box and M drawer width: 121/16"
- Box and M drawer depth: 183/8"
- ٠ File drawer height: 91/4'
- File drawer width: 12<sup>1</sup>/16"
- File drawer depth: 183/8" • Wide drawer height: 9%16" •
- Wide drawer width: 20<sup>3</sup>/4" ٠
- Wide drawer depth: 22<sup>7</sup>/8"

description	type	W	d	h	lock	pattern no.	P1	P2	P3
50" High tower with two box and two file drawers		297/8"	23 1/2"	485/16"	Y	AT3WSLH5030BBFFL	\$2,634.	\$2,767.	\$2,905.
and door and wardrobe (left hand shown)	right hand	297/8″	23 1/2"	485/16"	Y	AT3WSRH5030BBFFL	2,634.	2,767.	2,905.
57" High Double Door tower with one wide		297/8"	$23^{1}/2''$	56³/16″	Y	AT3D5730WL	2,452.	2,820.	2,941.
drawer					~	rdered with a grommet option			

by adding a "**G**" between the 4th and 5th character of the pattern number, example (AT3D**G**6424WL). Add 100 for this option.**Note:** By adding a "**G**" option, the cabinet will also receive AV hinged doors.

#### Order Code

Example:	AT3WSLH5730BBFL- NJ
AT3	Series 2 Currents Front
WS	Wardrobe and Single
	Door
LH	Left Hand Access
57	57" High
30	30" Wide
В	Box Drawer
В	Box Drawer
F	File Drawer
L	Locking
NJ	Medium Grey paint
	finish

#### **Specification Information**

For non-locking towers, deduct \$60 from the list price for single and double door units or \$75 list for units with wardobe. Subtitute the "L" suffix with a "N"within the pattern number to designate a non-locking unit, example (AT3WSLH5030BBFN)

"M" drawers consisting of a box drawer body with a file drawer head are available by substituting any two "B" or any one "F" character within the pattern number, example (AT3WSLH5030MFN). Multiple "M" drawers may be specified providing they equal the total modules available.

A 6" drawer, behind a cupboard door is available by adding the numeral 1 to the end of the pattern number, example (AT3WSLH5030BBFL1)

Single door towers: Include (2) locks. Double door towers: Include (2) locks. Wardrobe towers: Include (3) locks. 15" wide Side Access Bookcase and Display towers: Include (1) lock. 24" wide Side Access Bookcase and Display towers: Include (2) locks Note: 6" drawer behind doors are not available within the wardrobe portion of towers. Drawers behind doors can be specified with fronts painted in one of 6 accent colors. If an accent color is not selected the fronts will be painted black. Accent colors include, (MEY) Memo Yellow, (MRG) Marine Grey, (SFG) Seafoam Green, (REG) Robbins Egg Blue, (SSP) Sunset Pink and (KRD) Knoll Red.

Note: Drawer behind door list pricing is as follows: 1=\$250

#### Application Notes

Hanging rails and other accessories are not included and must be ordered separately. Hanging rails are included with 24" and 30" wide larteral drawers only. (See Tower Accessories for pricing and order entry information)

Half depth adjustable shelves and coat hooks may be ordered separately allowing the cupboard area of the 15", 24" and 30" wide towers to support binders as well as shorter coats. (See Tower Accessories for pricing and order entry information)

#### **Critical Dimensions**

Dimensions under,  $\bm{w}, \bm{d}$  and  $\bm{h}$  are actual to the nearest  $^1\!/_{16}\!''$ 

 $50^{\prime\prime},\,57^{\prime\prime}$  and  $64^{\prime\prime}$  Tower Internal Dimensions

- Box and M drawer height: 4<sup>5</sup>/16"
- Box and M drawer width: 12<sup>1</sup>/16<sup>'</sup>
- Box and M drawer depth: 18<sup>3</sup>/<sub>8</sub>"
  File drawer height: 9<sup>1</sup>/<sub>4</sub>"
- File drawer height: 9<sup>1</sup>/4"
- File drawer width: 12<sup>1</sup>/16"
- File drawer depth: 18<sup>3</sup>/<sub>8</sub>"
  Wide drawer height: 9<sup>9</sup>/<sub>16</sub>"
- Wide drawer neight: 9716
  Wide drawer width: 20<sup>3</sup>/4"
- Wide drawer depth: 22 7/8"

description	type	W	d	h	lock	pattern no.	P1	P2	P3
57" High Double Door tower with two wide drawers					ay be ord	AT3D5730WWL dered with a grommet optic			
	by adding a " <b>G</b> " between the 4th and 5th character of the pattern number, example (AT3D <b>G</b> 6424WL). Add \$100 for this option. <b>Note:</b> By adding a " <b>G</b> " option, the cabinet will also receive AV hinged doors.							. Add	

$\leq$	

57'' High tower with two box and one file drawer	left hand	297/8"	$23^{1/2''}$	56³/16″	Y	AT3WSLH5730BBFL	2,490.	2,862.	2,986.
and door and wardrobe (left hand shown)	right hand	297/8"	$23^{1}/2''$	56³/16″	Y	AT3WSRH5730BBFL	2,490.	2,862.	2,986.
~									



Order Code						
Example:	AT3WSLH5730BBFL- NJ					
AT3	Series 2 Currents Front					
WS	Wardrobe and Single					
	Door					
LH	Left Hand Access					
57	57" High					
30	30" Wide					
В	Box Drawer					
В	Box Drawer					
F	File Drawer					
L	Locking					
NJ	Medium Grey paint					
	finish					

#### **Specification Information**

For non-locking towers, deduct \$60 from the list price for single and double door units or \$75 list for units with wardobe. Subtitute the "L" suffix with a "N" within the pattern number to designate a non-locking unit, example (AT3WSLH5030BBFN)

"M" drawers consisting of a box drawer body with a file drawer head are available by substituting any two "B" or any one "F" character within the pattern number, example (AT3WSLH5030MFN). Multiple "M" drawers may be specified providing they equal the total modules available.

A 6" drawer, behind a cupboard door is available by adding the numeral 1 to the end of the pattern number, example (AT3WSLH5030BBFL1)

Single door towers: Include (2) locks. Double door towers: Include (2) locks. Wardrobe towers: Include (3) locks. 15" wide Side Access Bookcase and Display towers: Include (1) lock. 24" wide Side Access Bookcase and Display towers: Include (2) locks

Note: 6" drawer behind doors are not available within the wardrobe portion of towers. Drawers behind doors can be specified with fronts painted in one of 6 accent colors. If an accent color is not selected the fronts will be painted black. Accent colors include, (MEY) Memo Yellow, (MRG) Marine Grey, (SFG) Seafoam Green, (REG) Robbins Egg Blue, (SSP) Sunset Pink and (KRD) Knoll Red.

Note: Drawer behind door list pricing is as follows: 1=\$250

#### **Application Notes**

Hanging rails and other accessories are not included and must be ordered separately. Hanging rails are included with 24" and 30" wide larteral drawers only. (See Tower Accessories for pricing and order entry information)

Half depth adjustable shelves and coat hooks may be ordered separately allowing the cupboard area of the 15", 24" and 30" wide towers to support binders as well as shorter coats. (See Tower Accessories for pricing and order entry information)

#### **Critical Dimensions**

Dimensions under, w, d and h are actual to the nearest 1/16"

50", 57" and 64" Tower Internal Dimensions

- Box and M drawer height: 45/16" •
- Box and M drawer width: 121/16"
- Box and M drawer depth: 183/8"
- ٠ File drawer height: 91/4'
- File drawer width: 12<sup>1</sup>/16"
- File drawer depth: 183/8" • •
- Wide drawer height: 9%16"
- Wide drawer width: 20<sup>3</sup>/4" ٠
- Wide drawer depth: 22<sup>7</sup>/8"

description	type	W	d	h	lock	pattern no.	P1	P2	P3
57" High tower with two file drawers and door	left hand	297/8″	23 <sup>1</sup> /2"	56³/16″	Y	AT3WSLH5730FFL	\$2,314.	\$2,660.	\$2,774.
and wardrobe (left hand shown)	right hand	297/8"	$23^{1}/2''$	56³/16"	Y	AT3WSRH5730FFL	2,314.	2,660.	2,774.
57" High tower with three file drawers and door	left hand	297/8"	$23^{1/2''}$	56 <sup>3</sup> /16"	Y	AT3WSLH5730FFFL	2,489.	2,861.	2,985.
and wardrobe (left hand shown)	right hand	297/8"	$23^{1/2''}$	56 <sup>3</sup> /16"	Y	AT3WSRH5730FFFL	2,489.	2,861.	2,985.



Example:	AT3WSLH5730BBFL- NJ
AT3	Series 2 Currents Front
WS	Wardrobe and Single
	Door
LH	Left Hand Access
57	57″ High
30	30" Wide
В	Box Drawer
В	Box Drawer
F	File Drawer
L	Locking
NJ	Medium Grey paint finish
-	5 1

#### **Specification Information**

For non-locking towers, deduct \$60 from the list price for single and double door units or \$75 list for units with wardobe. Subtitute the "L" suffix with a "N" within the pattern number to designate a non-locking unit, example (AT3WSLH5030BBFN)

"M" drawers consisting of a box drawer body with a file drawer head are available by substituting any two "B" or any one "F" character within the pattern number, example (AT3WSLH5030MFN). Multiple "M" drawers may be specified providing they equal the total modules available.

A 6" drawer, behind a cupboard door is available by adding the numeral 1 to the end of the pattern number, example (AT3WSLH5030BBFL1)

Single door towers: Include (2) locks. Double door towers: Include (2) locks. Wardrobe towers: Include (3) locks. 15" wide Side Access Bookcase and Display towers: Include (1) lock. 24" wide Side Access Bookcase and Display towers: Include (2) locks

Note: 6" drawer behind doors are not available within the wardrobe portion of towers. Drawers behind doors can be specified with fronts painted in one of 6 accent colors. If an accent color is not selected the fronts will be painted black. Accent colors include, (MEY) Memo Yellow, (MRG) Marine Grey, (SFG) Seafoam Green, (REG) Robbins Egg Blue, (SSP) Sunset Pink and (KRD) Knoll Red.

Note: Drawer behind door list pricing is as follows: 1=\$250

#### **Application Notes**

Hanging rails and other accessories are not included and must be ordered separately. Hanging rails are included with 24" and 30" wide larteral drawers only. (See Tower Accessories for pricing and order entry information)

Half depth adjustable shelves and coat hooks may be ordered separately allowing the cupboard area of the 15'', 24'' and 30'' wide towers to support binders as well as shorter coats. (See Tower Accessories for pricing and order entry information)

#### **Critical Dimensions**

Dimensions under, w, d and h are actual to the nearest 1/16"

50", 57" and 64" Tower Internal Dimensions

- Box and M drawer height: 45/16" •
- Box and M drawer width: 121/16'
- Box and M drawer depth: 183/8"
- File drawer height: 9<sup>1</sup>/4' ٠
- File drawer width: 12<sup>1</sup>/16"
- File drawer depth: 183/8" • •
- Wide drawer height: 9%16"
- Wide drawer width: 20<sup>3</sup>/4" ٠
- Wide drawer depth: 22<sup>7</sup>/8"

description	type	W	d	h	lock	pattern no.	P1	P2	P3
57" High tower with one box and two file drawers	left hand	23 7/8"	$23^{1/2''}$	56³/16″	Y	AT3WSLH5724BFFL	\$2,435.	\$2,799.	\$2,919.
and door and wardrobe (left hand shown)	right hand	23 7/8"	$23^{1/2''}$	56³/16″	Y	AT3WSRH5724BFFL	2,435.	2,799.	2,919.
$\sim$									

Order	Code

Specification	Information
---------------	-------------

Example:	AT3WSLH5730BBFL- NJ
AT3	Series 2 Currents Front
WS	Wardrobe and Single
	Door
LH	Left Hand Access
57	57" High
30	30" Wide
В	Box Drawer
В	Box Drawer
F	File Drawer
L	Locking
NJ	Medium Grey paint
	finish

For non-locking towers, deduct \$60 from the list price for single and double door units or \$75 list for units with wardobe. Subtitute the "L" suffix with a "N" within the pattern number to designate a non-locking unit, example (AT3WSLH5030BBFN)

"M" drawers consisting of a box drawer body with a file drawer head are available by substituting any two "B" or any one "F" character within the pattern number, example (AT3WSLH5030MFN). Multiple "M" drawers may be specified providing they equal the total modules available.

A 6" drawer, behind a cupboard door is available by adding the numeral 1 to the end of the pattern number, example (AT3WSLH5030BBFL1)

Single door towers: Include (2) locks. Double door towers: Include (2) locks. Wardrobe towers: Include (3) locks. 15" wide Side Access Bookcase and Display towers: Include (1) lock. 24" wide Side Access Bookcase and Display towers: Include (2) locks **Note:** 6" drawer behind doors are not available within the wardrobe portion of towers. Drawers behind doors can be specified with fronts painted in one of 6 accent colors. If an accent color is not selected the fronts will be painted black. Accent colors include, **(MEY)** Memo Yellow, **(MRG)** Marine Grey, **(SFG)** Seafoam Green, **(REG)** Robbins Egg Blue, **(SSP)** Sunset Pink and **(KRD)** Knoll Red.

Note: Drawer behind door list pricing is as follows: 1=\$250

#### Application Notes

Hanging rails and other accessories are not included and must be ordered separately. Hanging rails are included with 24" and 30" wide larteral drawers only. (See Tower Accessories for pricing and order entry information)

Half depth adjustable shelves and coat hooks may be ordered separately allowing the cupboard area of the 15", 24" and 30" wide towers to support binders as well as shorter coats. (See Tower Accessories for pricing and order entry information)

#### **Critical Dimensions**

Dimensions under,  $\boldsymbol{w},\boldsymbol{d}$  and  $\boldsymbol{h}$  are actual to the nearest  $^{1}\!/_{16}\!''$ 

50", 57" and 64" Tower Internal Dimensions

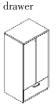
- Box and M drawer height: 4<sup>5</sup>/16"
- Box and M drawer width: 12<sup>1</sup>/16"

Series 2 Currents Front Storage

- Box and M drawer depth: 18<sup>3</sup>/8"
- File drawer height: 9<sup>1</sup>/4"
- File drawer width: 12<sup>1</sup>/16"
  File drawer depth: 18<sup>3</sup>/8"
- Wide drawer height: 9%16"
- Wide drawer width: 20<sup>3</sup>/4"
- Wide drawer depth: 22<sup>7</sup>/8"

description	type	W	d	h	lock	pattern no.	P1	P2	P3
57" High tower with two box and two file drawers	left hand	297/8″	$23^{1}/2''$	56³/16″	Y	AT3WSLH5730BBFFL	\$2,702.	\$3,107.	\$3,241.
and door and wardrobe (left hand shown)	right hand	297/8"	$23^{1/2''}$	56³/16″	Υ	AT3WSRH5730BBFFL	2,702.	3,107.	3,241.
64" High Double Door tower with one wide		297/8″	$23^{1}/2''$	63 5/16"	Υ	AT3D6430WL	2,505.	2,631.	2,762.

24" and 30" wide double door cabinets may be ordered with a grommet option located in the back of the case by adding a "**G**" between the 4th and 5th character of the pattern number, example (AT3D**G**6424WL). Add \$100 for this option.**Note:** By adding a "**G**" option, the cabinet will also receive AV hinged doors.



**Order Code** 

NJ

#### Example: AT3WSLH5730BBFL-NJ AT3 Series 2 Currents Front WS Wardrobe and Single Door LH Left Hand Access 57 57" High 30 30" Wide В Box Drawer в Box Drawer F File Drawer L Locking

finish

Medium Grey paint

### Specification Information

For non-locking towers, deduct \$60 from the list price for single and double door units or \$75 list for units with wardobe. Subtitute the "L" suffix with a "N"within the pattern number to designate a non-locking unit, example (AT3WSLH5030BBFN)

"M" drawers consisting of a box drawer body with a file drawer head are available by substituting any two "B" or any one "F" character within the pattern number, example (AT3WSLH5030MFN). Multiple "M" drawers may be specified providing they equal the total modules available.

A 6" drawer, behind a cupboard door is available by adding the numeral 1 to the end of the pattern number, example (AT3WSLH5030BBFL1)

Single door towers: Include (2) locks. Double door towers: Include (2) locks. Wardrobe towers: Include (3) locks. 15" wide Side Access Bookcase and Display towers: Include (1) lock. 24" wide Side Access Bookcase and Display towers: Include (2) locks **Note:** 6" drawer behind doors are not available within the wardrobe portion of towers. Drawers behind doors can be specified with fronts painted in one of 6 accent colors. If an accent color is not selected the fronts will be painted black. Accent colors include, (**MEY**) Memo Yellow, (**MRG**) Marine Grey, (**SFG**) Seafoam Green, (**REG**) Robbins Egg Blue, (**SSP**) Sunset Pink and (**KRD**) Knoll Red.

Note: Drawer behind door list pricing is as follows: 1=\$250

#### Application Notes

Hanging rails and other accessories are not included and must be ordered separately. Hanging rails are included with 24" and 30" wide larteral drawers only. (See Tower Accessories for pricing and order entry information)

Half depth adjustable shelves and coat hooks may be ordered separately allowing the cupboard area of the 15", 24" and 30" wide towers to support binders as well as shorter coats. (See Tower Accessories for pricing and order entry information)

#### **Critical Dimensions**

Dimensions under,  $\bm{w}, \bm{d}$  and  $\bm{h}$  are actual to the nearest  $^1\!/_{16}\!''$ 

 $50^{\prime\prime},\,57^{\prime\prime}$  and  $64^{\prime\prime}$  Tower Internal Dimensions

- Box and M drawer height: 4<sup>5</sup>/16"
- Box and M drawer width: 12<sup>1</sup>/16<sup>"</sup>
- Box and M drawer depth: 18<sup>3</sup>/8"
- File drawer height: 9<sup>1</sup>/4"
- File drawer width: 12<sup>1</sup>/16"
  File drawer depth: 18<sup>3</sup>/8"
- Wide drawer height: 9%16"
- Wide drawer width: 20<sup>3</sup>/4"
- Wide drawer depth: 22 7/8"

description	type	W	d	h	lock	pattern no.	P1	P2	P3
64″ High Double Door tower with two wide		297/8"	$23^{1/2''}$	63 <sup>5</sup> /16"	Y	AT3D6430WWL	\$3,007.	\$3,156.	\$3,316.
drawers						lered with a grommet opti r of the pattern number, e			

\$100 for this option.Note: By adding a "G" option, the cabinet will also receive AV hinged doors.

K	
	2

64" High tower with two box and one file drawer	left hand	297/8"	$23^{1/2''}$	63 5/16"	Y	AT3WSLH6430BBFL	2,534.	2,661.	2,793.
and door and wardrobe (left hand shown)	right hand	297/8"	$23^{1}/2''$	63 5/16"	Y	AT3WSRH6430BBFL	2,534.	2,661.	2,793.
<u>^</u>									



Order Code					
Example:	AT3WSLH5730BBFL- NJ				
AT3	Series 2 Currents Front				
WS	Wardrobe and Single				
	Door				
LH	Left Hand Access				
57	57″ High				
30	30" Wide				
В	Box Drawer				
В	Box Drawer				
F	File Drawer				
L	Locking				
NJ	Medium Grey paint				
	finish				

#### **Specification Information**

For non-locking towers, deduct \$60 from the list price for single and double door units or \$75 list for units with wardobe. Subtitute the "L" suffix with a "N" within the pattern number to designate a non-locking unit, example (AT3WSLH5030BBFN)

"M" drawers consisting of a box drawer body with a file drawer head are available by substituting any two "B" or any one "F" character within the pattern number, example (AT3WSLH5030MFN). Multiple "M" drawers may be specified providing they equal the total modules available.

A 6" drawer, behind a cupboard door is available by adding the numeral 1 to the end of the pattern number, example (AT3WSLH5030BBFL1)

Single door towers: Include (2) locks. Double door towers: Include (2) locks. Wardrobe towers: Include (3) locks. 15" wide Side Access Bookcase and Display towers: Include (1) lock. 24" wide Side Access Bookcase and Display towers: Include (2) locks

Note: 6" drawer behind doors are not available within the wardrobe portion of towers. Drawers behind doors can be specified with fronts painted in one of 6 accent colors. If an accent color is not selected the fronts will be painted black. Accent colors include, (MEY) Memo Yellow, (MRG) Marine Grey, (SFG) Seafoam Green, (REG) Robbins Egg Blue, (SSP) Sunset Pink and (KRD) Knoll Red.

Note: Drawer behind door list pricing is as follows: 1=\$250

#### **Application Notes**

Hanging rails and other accessories are not included and must be ordered separately. Hanging rails are included with 24" and 30" wide larteral drawers only. (See Tower Accessories for pricing and order entry information)

Half depth adjustable shelves and coat hooks may be ordered separately allowing the cupboard area of the 15'', 24'' and 30'' wide towers to support binders as well as shorter coats. (See Tower Accessories for pricing and order entry information)

#### **Critical Dimensions**

Dimensions under, w, d and h are actual to the nearest 1/16"

50", 57" and 64" Tower Internal Dimensions

- Box and M drawer height: 45/16"
- Box and M drawer width: 121/16"
- Box and M drawer depth: 183/8"
- ٠ File drawer height: 91/4'
- File drawer width: 12<sup>1</sup>/16"
- File drawer depth: 183/8" • •
- Wide drawer height: 9%16"
- Wide drawer width: 20<sup>3</sup>/4" ٠
- Wide drawer depth: 22<sup>7</sup>/8"

description	type	W	d	h	lock	pattern no.	P1	P2	P3
64" High tower with two file drawers and door	left hand	297/8″	$23^{1}/2''$	635/16"	Y	AT3WSLH6430FFL	\$2,362.	\$2,481.	\$2,605.
and wardrobe (left hand shown)	right hand	297/8"	$23^{1}/2''$	635/16"	Y	AT3WSRH6430FFL	2,362.	2,481.	2,605.
64" High tower with three file drawers and door	left hand	297/8″	$23^{1}/2''$	635/16"	Y	AT3WSLH6430FFFL	2,557.	2,687.	2,819.
and wardrobe (left hand shown)	right hand	297/8"	$23^{1/2''}$	635/16"	Y	AT3WSRH6430FFFL	2,557.	2,687.	2,819.
$\sim$									



Example:	AT3WSLH5730BBFL- NJ
AT3	Series 2 Currents Front
WS	Wardrobe and Single Door
LH	Left Hand Access

57" High

30" Wide

Box Drawer

Box Drawer

File Drawer

Medium Grey paint

Locking

finish

**Order Code** 

57

30

В

в

F

L

NJ

#### **Specification Information**

For non-locking towers, deduct \$60 from the list price for single and double door units or \$75 list for units with wardobe. Subtitute the "L" suffix with a "N"within the pattern number to designate a non-locking unit, example (AT3WSLH5030BBFN)

"M" drawers consisting of a box drawer body with a file drawer head are available by substituting any two "B" or any one "F" character within the pattern number, example (AT3WSLH5030MFN). Multiple "M" drawers may be specified providing they equal the total modules available.

A 6" drawer, behind a cupboard door is available by adding the numeral 1 to the end of the pattern number, example (AT3WSLH5030BBFL1)

Single door towers: Include (2) locks. Double door towers: Include (2) locks. Wardrobe towers: Include (3) locks. 15" wide Side Access Bookcase and Display towers: Include (1) lock. 24" wide Side Access Bookcase and Display towers: Include (2) locks **Note:** 6" drawer behind doors are not available within the wardrobe portion of towers. Drawers behind doors can be specified with fronts painted in one of 6 accent colors. If an accent color is not selected the fronts will be painted black. Accent colors include, **(MEY)** Memo Yellow, **(MRG)** Marine Grey, **(SFG)** Seafoam Green, **(REG)** Robbins Egg Blue, **(SSP)** Sunset Pink and **(KRD)** Knoll Red.

Note: Drawer behind door list pricing is as follows: 1=\$250

#### Application Notes

Hanging rails and other accessories are not included and must be ordered separately. Hanging rails are included with 24" and 30" wide larteral drawers only. (See Tower Accessories for pricing and order entry information)

Half depth adjustable shelves and coat hooks may be ordered separately allowing the cupboard area of the 15", 24" and 30" wide towers to support binders as well as shorter coats. (See Tower Accessories for pricing and order entry information)

#### **Critical Dimensions**

Dimensions under,  $\bm{w}, \bm{d}$  and  $\bm{h}$  are actual to the nearest  ${}^{1}\!/{16''}$ 

 $50^{\prime\prime},\,57^{\prime\prime}$  and  $64^{\prime\prime}$  Tower Internal Dimensions

- Box and M drawer height: 4<sup>5</sup>/16"
- Box and M drawer width: 12<sup>1</sup>/16"
- Box and M drawer depth: 18<sup>3</sup>/8"
- File drawer height: 9<sup>1</sup>/4"
- File drawer width: 12<sup>1</sup>/16"
- File drawer depth: 18<sup>3</sup>/8"
- Wide drawer height: 9%16"
- Wide drawer width: 203/4"
- Wide drawer depth: 22<sup>7</sup>/8"

description	type	W	d	h	lock	pattern no.	P1	P2	P3
64″ High tower with one box and two file drawers	left hand	297/8"	$23^{1/2''}$	63 5/16"	Y	AT3WSLH6430BFFL	\$2,569.	\$2,697.	\$2,832.
and door and wardrobe (left hand shown)	right hand	297/8"	$23^{1/2''}$	63 <sup>5</sup> /16"	Υ	AT3WSRH6430BFFL	2,569.	2,697.	2,832.
64" High tower with two box and two file drawers	left hand	297/8"	$23^{1}/2''$	63 5/16"	Υ	AT3WSLH6430BBFFL	2,771.	2,910.	3,055.
and door and wardrobe (left hand shown)	right hand	297/8"	$23^{1/2''}$	63 5/16"	Y	AT3WSRH6430BBFFL	2,771.	2,910.	3,055.

$\leq$	Frank.	read and the second
		100
		12

Example:	AT3

**Order Code** 

#### **Specification Information**

Example:	AT3WSLH5730BBFL- NJ
AT3	Series 2 Currents Front
WS	Wardrobe and Single
	Door
LH	Left Hand Access
57	57″ High
30	30" Wide
В	Box Drawer
В	Box Drawer
F	File Drawer
L	Locking
NJ	Medium Grey paint finish

For non-locking towers, deduct \$60 from the list price for single and double door units or \$75 list for units with wardobe. Subtitute the "L" suffix with a "N" within the pattern number to designate a non-locking unit, example (AT3WSLH5030BBFN)

"M" drawers consisting of a box drawer body with a file drawer head are available by substituting any two "B" or any one "F" character within the pattern number, example (AT3WSLH5030MFN). Multiple "M" drawers may be specified providing they equal the total modules available.

A 6" drawer, behind a cupboard door is available by adding the numeral 1 to the end of the pattern number, example (AT3WSLH5030BBFL1)

Single door towers: Include (2) locks. Double door towers: Include (2) locks. Wardrobe towers: Include (3) locks. 15" wide Side Access Bookcase and Display towers: Include (1) lock. 24" wide Side Access Bookcase and Display towers: Include (2) locks

Note: 6" drawer behind doors are not available within the wardrobe portion of towers. Drawers behind doors can be specified with fronts painted in one of 6 accent colors. If an accent color is not selected the fronts will be painted black. Accent colors include, (MEY) Memo Yellow, (MRG) Marine Grey, (SFG) Seafoam Green, (REG) Robbins Egg Blue, (SSP) Sunset Pink and (KRD) Knoll Red.

Note: Drawer behind door list pricing is as follows: 1=\$250

#### **Application Notes**

Hanging rails and other accessories are not included and must be ordered separately. Hanging rails are included with 24" and 30" wide larteral drawers only. (See Tower Accessories for pricing and order entry information)

Half depth adjustable shelves and coat hooks may be ordered separately allowing the cupboard area of the 15'', 24'' and 30'' wide towers to support binders as well as shorter coats. (See Tower Accessories for pricing and order entry information)

#### **Critical Dimensions**

Dimensions under, w, d and h are actual to the nearest 1/16"

50", 57" and 64" Tower Internal Dimensions

- Box and M drawer height: 45/16" •
- Box and M drawer width: 121/16"
- Box and M drawer depth: 183/8"
- ٠ File drawer height: 91/4'
- File drawer width: 12<sup>1</sup>/16"
- File drawer depth: 183/8" • •
- Wide drawer height: 9%16"
- Wide drawer width: 20<sup>3</sup>/4" ٠
- Wide drawer depth: 22<sup>7</sup>/8"

description	type	W	d	h	lock	pattern no.	P1	P2	P3
64″ High tower with four file drawers and door	left hand	297/8"	$23^{1/2''}$	63 5/16"	Y	AT3WSLH6430FFFFL	\$2,806.	\$2,946.	\$3,093.
and wardrobe (left hand shown)	right hand	297/8"	$23^{1}/2''$	635/16"	Y	AT3WSRH6430FFFFL	2,806.	2,946.	3,093.
~									

#### Order Code

Example:	AT3WSLH5730BBFL- NJ
AT3	Series 2 Currents Front
WS	Wardrobe and Single
	Door
LH	Left Hand Access
57	57″ High
30	30" Wide
В	Box Drawer
В	Box Drawer
F	File Drawer
L	Locking
NJ	Medium Grey paint
	finish

#### **Specification Information**

For non-locking towers, deduct \$60 from the list price for single and double door units or \$75 list for units with wardobe. Subtitute the "L" suffix with a "N"within the pattern number to designate a non-locking unit, example (AT3WSLH5030BBFN)

"M" drawers consisting of a box drawer body with a file drawer head are available by substituting any two "B" or any one "F" character within the pattern number, example (AT3WSLH5030MFN). Multiple "M" drawers may be specified providing they equal the total modules available.

A 6" drawer, behind a cupboard door is available by adding the numeral 1 to the end of the pattern number, example (AT3WSLH5030BBFL1)

Single door towers: Include (2) locks. Double door towers: Include (2) locks. Wardrobe towers: Include (3) locks. 15" wide Side Access Bookcase and Display towers: Include (1) lock. 24" wide Side Access Bookcase and Display towers: Include (2) locks **Note:** 6" drawer behind doors are not available within the wardrobe portion of towers. Drawers behind doors can be specified with fronts painted in one of 6 accent colors. If an accent color is not selected the fronts will be painted black. Accent colors include, **(MEY)** Memo Yellow, **(MRG)** Marine Grey, **(SFG)** Seafoam Green, **(REG)** Robbins Egg Blue, **(SSP)** Sunset Pink and **(KRD)** Knoll Red.

Note: Drawer behind door list pricing is as follows: 1=\$250

#### Application Notes

Hanging rails and other accessories are not included and must be ordered separately. Hanging rails are included with 24" and 30" wide larteral drawers only. (See Tower Accessories for pricing and order entry information)

Half depth adjustable shelves and coat hooks may be ordered separately allowing the cupboard area of the 15", 24" and 30" wide towers to support binders as well as shorter coats. (See Tower Accessories for pricing and order entry information)

#### **Critical Dimensions**

Dimensions under,  ${\bm w}, {\bm d}$  and  ${\bm h}$  are actual to the nearest  ${}^1\!/{16''}$ 

 $50^{\prime\prime},\,57^{\prime\prime}$  and  $64^{\prime\prime}$  Tower Internal Dimensions

- Box and M drawer height: 4<sup>5</sup>/16"
- Box and M drawer width: 12<sup>1</sup>/16<sup>'</sup>
- Box and M drawer depth: 18<sup>3</sup>/8"
- File drawer height: 9<sup>1</sup>/4"
- File drawer width: 12<sup>1</sup>/16"
- File drawer depth: 18<sup>3</sup>/<sub>8</sub>"
- Wide drawer height: 9%16"
- Wide drawer width: 203/4"
- Wide drawer depth: 22<sup>7</sup>/8"

### Pedestals Accessories

description	type	W	d	h	pattern no.	list
Pedestal Drawer Divider Kit (Not for use in 3″high drawers)				5″	DT3PDD	\$361.
Drawer Divider for Box Drawer					DS1PBD	30.
Drawer Divider for File Drawer					DS1PFD	30.
Pencil Tray	black				DS2PPTN	35.
	clear				DS2PPTC	42.
Pedstal Drawer Reference Tablet with Plexi Glass Cover					DT3RT	104.
Stationary Insert for box drawers (4 trays)					DS1PST	160.

Order Code		Specification Information	Application Notes		
Order Coo Example: DT3 PDD MEY		Specification InformationDT3PDD Pedestal Drawer Dividersand DT3RT Pedestal DrawerReference Tablets are supportedwith a black painted finishstandard. Select from six additionalaccent colors at no-charge. Accentcolors are as follows: (MEY) MemoYellow, (MRG) Marine Grey, (SFG)Seafoam Green, (REG) Robbins EggBlue, (KRD) Knoll Red and (SSP)Sunset Pink.Note: All other pedestal accessoryitems including the Pencil tray arefinished in Black only.	The Pedestal Drawer Divider Kit (DT3PDD) is comprised of a series of magnetic fences that attach to the bottom of a pedestal drawer body to support the division and management of space within pedestal box or file drawers. Each kit consist of (4) 3" wide, (3) 6" wide, (2) 9" wide and (2) 12" wide dividers. Dividers are constructed from steel and are available in six accent colors as well as black The Pedestal Drawer Reference Tablet (DT3RT) provides a platform for supporting frequently accessed		
		phone lists or important information. Each ( <b>DT3RT</b> ) is supported with a removeable clear plexi cover to protect your printed information. Reference tablets are available in six accent colors as well as black.			

description	type	W	d	h	pattern no.	list
File Support Channel					DS1PFS	\$30.
0						
Series 2 Floorstanding Pedestal Retrofit Lock Kit					DS2LKKT	55.

Order Cod	le
Example:	C
DT3	S

Order Co	de	Specification Information	Application Notes	
Example: DT3 PDD	DT3PDD-MEY Series 2 Steel Pedestal Drawer Divider	<b>DT3PDD</b> Pedestal Drawer Dividers and <b>DT3RT</b> Pedestal Drawer	The Pedestal Drawer (DT3PDD) is compri of magnetic fences th	
MEY	Kit Memo Yellow paint	Reference Tablets are supported with a black painted finish standard. Select from six additional	bottom of a pedestal support the division management of spac pedestal box or file of	
	finish	accent colors at no-charge. Accent colors are as follows: (MEY) Memo Yellow, (MRG) Marine Grey, (SFG) Seafoam Green, (REG) Robbins Egg	kit consist of (4) 3" v wide, (2) 9" wide and dividers. Dividers an from steel and are av	

Sunset Pink.

Note: All other pedestal accessory items including the Pencil tray are finished in Black only.

Blue, (KRD) Knoll Red and (SSP)

ıl Drawer Divider Kit is comprised of a series fences that attach to the pedestal drawer body to division and at of space within x or file drawers. Each of (4) 3" wide, (3) 6" wide and (2) 12'' wide viders are constructed from steel and are available in six accent colors as well as black

The Pedestal Drawer Reference Tablet (**DT3RT**) provides a platform for supporting frequently accessed phone lists or important information. Each (**DT3RT**) is supported with a removeable clear plexi cover to prove the plexi cover to protect your printed information. Reference tablets are available in six accent colors as well as black.

### Overhead Storage Accessories T5 Task Lights

description	type	W	d	h	pattern no.	standard	advanced
Task Light	Use with 24" and wider overhead	19″	4″	1 1/2"	DL3T5E19()	\$170.	n/a
	Use with 30" and wider overhead	25"	4″	$1^{1/2''}$	DL3T5E25()	183.	430.
	Use with 42" and wider overhead	37″	4″	$1^{1/2''}$	DL3T5E37()	187.	453.
	Use with 60" and wider overhead	49"	4″	$1^{1/2''}$	DL3T5E49()	213.	471.
Cord management clips	(package of 50)				DL3TC	43.	

Order Code		Specification Information	Application Notes				
Example:	DL3T5E25S	Specify:	Task lights mount into the recess in	Cord management clips are			
DL3	Task Light		the underside of overhead cabinets and shelves at least 5" wider than	designed for use with Dividends			
T5	T5 lamp	cabinets and shelves at least 5"	task light width.	panels.			
Е	Electronic ballast	wider than light width.	0				
25	Width	Type:	Task lights include T5 cool white (4100K) fluorescent lamp,				
<u>S</u> S	Standard		electronic ballast, 9' grounded corset, prismatic lens, rocker switch, one cord exit management clip and mounting hardware.				
			Cord management clips must be ordered separately.				
			Task light cordset is center exit. On smaller units cord exit is off-center, but still not handed.				
			Task lights are TCLP compliant and meet requirements of California Title 24.				
			Advanced task lights are fitted with ballast and lamp compliant with LEED requirements.				

description	type	W	d	h	pattern no.	list	P1	P2	P3
Wall-Mount Overhead Bracket (Dividends)		24"	<sup>1</sup> /2″	141/4″	DS1WM24	\$68.			
		30"	<sup>1</sup> /2″	141/4″	DS1WM30	68.			
		36"	<sup>1</sup> /2″	141/4″	DS1WM36	72.			
		42"	<sup>1</sup> /2″	141/4″	DS1WM42	81.			
		48"	<sup>1</sup> /2″	141/4″	DS1WM48	86.			
Wall-Mount Shelf Bracket (Dividends)		30''	1/2''	7″	DS1SWM30		68.	74.	80.
1		36″	1/2''	7″	DS1SWM36		72.	81.	84.
///		42''	1/2''	7″	DS1SWM42		80.	88.	91.
		48"	<sup>1</sup> /2″	7″	DS1SWM48		86.	94.	97.
Vertical Dividers (Dark Grey only)	Package of 4				DS1VD		88.		
6									

Overhead Cabinet Lock Retrofit Kit	DS10HL
$\sim$	

R.

Order Code

**Specification Information** 

Example:	DS1WM24
DS1	Dividends
WM	Overhead Wall Mount
24	24" Wide

Overhead wall-mount frames are intended for use with Series 2 Steel front and Veneer front Overheads with Dividends brackets

Overhead Shelf-Mount brackets are intended for use with Dividends and Dividends Series 2 shelves **Critical Dimensions** 

53.

Dimensions listed under  $w,\,h$  and d are actual to the nearest  $^1\!/\!16''$ 

### Storage Tower Accessories Shelves and Worksurface Splice Plate Kits

description	type	W	d	h	pattern no.	list	P1	P2	P3
15" Wide Half Depth Shelf	Half Depth	15″	12"	<sup>3</sup> /4″	DT3HDS15	\$122.			
24" Wide Half Depth Shelf	Half Depth	24"	12"	<sup>3</sup> /4″	DT3HDS24	130.			
30" Wide Half Depth Shelf	Half Depth	30"	12"	3/4″	DT3HDS30	155.			
15" Wide Full Depth Shelf	Full Depth	15″	22³/8″	1″	DT3FDS15	87.			
· · · · · · · · · · · · · · · · · · ·									
24" Wide Full Depth Shelf	Full Depth	24"	22³/8″	1″	DT3FDS24	95.			
30" Wide Full Depth Shelf	Full Depth	30"	22³/8″	1″	DT3FDS30	102.			

Order Co	de	Specification Information	Application Notes				
Example: <b>DT3HDS15</b>		Half Depth Shelves:	Worksurface Splice Plate Kits are				
DT3	Series 2 Towers	15" wide half depth shelves are	intended for use with Side Access				
HDS	Half Depth Shelf	suitable for use with 15" wide single	Bookcase and Display towers only. Splice Plate Kits permit the				
15	15" Wide	door towers or a 30″ wide towers with a 15″ wide wardrobe.	attachment of standard 24" deep (Nominal) worksurfaces. Each kit				
		24" wide half depth shelves are suitable for use with 24" wide single door or 24" wide double door towers.	contains a connector bracket and trim panel. Trim panels should be specified to match the tower paint finish.				
		suitable for use with 30" wide	Note: All Shelves are user adjustable.				
		Side Access Bookcase and Display Shelves:					
		Side Access Bookcase and Display Shelves are available in glass or steel construction. Shelves are for use with Side Access bookcase and Display towers only. Glass shelves are frosted.					

### Storage Tower Accessories Shelves and Worksurface Splice Plate Kits

description	type	W	d	h	pattern no.	list	P1	P2	P3
Glass Shelf for Side Access Bookcase and Display Tower	Qty 2 shelves				DT3GBCDS	\$382.			
Metal Shelf for Side Access Bookcase and Display Towers	Qty 2 Shelves				DT3MBCDS		201.	219.	231.
Worksurface Splice Plate Kit for Display and Side Access Bookcase Towers					DT3WSP		134.	147.	156.



Order Co	de	Specification Information	Application Notes				
Example:	ample: DT3HDS15 Half Depth Shelves:		Worksurface Splice Plate Kits are				
DT3	Series 2 Towers	15" wide half depth shelves are	intended for use with Side Access				
HDS	Half Depth Shelf	suitable for use with 15" wide single	Bookcase and Display towers only. Splice Plate Kits permit the				
15	1 . 20// :1 .		attachment of standard 24" deep (Nominal) worksurfaces. Each kit				
		contains a connector bracket and trim panel. Trim panels should be specified to match the tower paint finish.					
		suitable for use with 30" wide	Note: All Shelves are user adjustable.				
		Side Access Bookcase and Display Shelves:					
		Side Access Bookcase and Display Shelves are available in glass or steel construction. Shelves are for use with Side Access bookcase and Display towers only. Glass shelves are frosted.					

### Storage Tower Accessories Side Access Add-on Modules

description	W	d	h	pattern no.	P1	P2	P3
Tower Add-on module	15″	$23^{1}/2''$	15″	DT3A1515	\$750.	\$864.	\$907.
$\sim$	24"	$23^{1/2''}$	15"	DT3A1524	812.	933.	980.

Order Code		Specification Information	Application Notes		
Example: DT3 A 15 15 117	DT3A1515-117 Series 2 Steel Front Add-on Module Nominal Height Nominal Depth Soft Grey paint finish	Tower Side Access Add-on modules are constructed from steel with a powder coat paint finish. <b>They are</b> <b>not intended for use with veneer</b> <b>front towers or other Knoll</b> <b>storage tower products.</b> The depth and width of a Side Access Add-on module must match that of the parent tower.Side Access Add-on modules enable side access storage for standard front access, single, double and wardobe door tower configurations. Side Access Add-on modules are compatible with side access display and bookcase towers.	Tower Side Access Add-on modules are intended for use with 15" and 24" wide Steel, Morrison, Calibre and Currents front towers only. Side Access Add-on modules are field installed and are non-handed. The overall actual height of an Add-on module is 15", therefore adding 15" to the overall height of the parent S2 tower. The overall actual interior clearance of an Add-on module is 13%" Note: depth corresponds with the width of the parent tower, which is either 15" or 24" wide.		

Add-on modules cannot be double stacked.

### Storage Tower Accessories Drawer Dividers

description	type	W	d	h	pattern no.	list
Pedestal Drawer Divider Kit (Not for use in 3″high drawers)				5″	DT3PDD	\$361.
File Drawer Divider Kit (Used within all lateral				5″	DT3FDD	449.
file drawers except 3" high modules)						
File Drawer Divider Kit (Used within 3" high				2.5"	DT3SDD	449.
lateral file or personal drawers)						
Pencil Tray	black				DS2PPTN	35.
	clear				DS2PPTC	42.

Order Cod	le	Specification Information	Application Notes
Example: DT3 PDD MEY	DT3PDD-MEY Series 2 Steel Pedestal Drawer Divider Kit Memo Yellow paint finish	<ul> <li>DT3PDD Pedestal Drawer Dividers and DT3RT Pedestal Drawer Reference Tablets are supported with a black painted finish standard. Select from six additional accent colors at no-charge. Accent colors are as follows: (MEY) Memo Yellow, (MRG) Marine Grey, (SFG) Seafoam Green, (REG) Robbins Egg Blue, Knoll Red (KRD) and (SSP) Sunset Pink.</li> <li>Note: Al I other pedestal accessory items including the Pencil tray are finished in Black only.</li> </ul>	The Pedestal Drawer Divider Kit (DT3PDD) is comprised of a series of magnetic fences that attach to the bottom of a pedestal drawer body to support the division and management of space within pedestal box or file drawers. Each kit consist of (4) 3" wide, (3) 6" wide, (2) 9" wide and (2) 12" wide dividers. Dividers are constructed from steel and are available in six accent colors as well as black The Pedestal Drawer Reference Tablet (DT3RT) provides a platform for supporting frequently accessed phone lists or important information. Each (DT3RT) is supported with a removeable clear plexi cover to protect your printed information. Reference tablets are available in six accent colors as well as black.

description	type	W	d	h	pattern no.	list
Pedstal Drawer Reference Tablet with Plexi Glass					DT3RT	\$104.
Cover						
Drawer Divider for Box Drawer					DS1PBD	30.
Drawer Divider for File Drawer					DS1PFD	30.
Stationary Insert for box drawers (4 trays)					DS1PST	160.
					Donron	100.
File Support Channel					DS1PFS	30.

Order Code		Specification Information	Application Notes		
Example: DT3 PDD MEY	DT3PDD-MEY Series 2 Steel Pedestal Drawer Divider Kit Memo Yellow paint finish	<ul> <li>DT3PDD Pedestal Drawer Dividers and DT3RT Pedestal Drawer Reference Tablets are supported with a black painted finish standard. Select from six additional accent colors at no-charge. Accent colors are as follows: (MEY) Memo Yellow, (MRG) Marine Grey, (SFG) Seafoam Green, (REG) Robbins Egg Blue, Knoll Red (KRD) and (SSP) Sunset Pink.</li> <li>Note: Al l other pedestal accessory items including the Pencil tray are finished in Black only.</li> </ul>	The Pedestal Drawer Divider Kit (DT3PDD) is comprised of a series of magnetic fences that attach to the bottom of a pedestal drawer body to support the division and management of space within pedestal box or file drawers. Each kit consist of (4) 3" wide, (3) 6" wide, (2) 9" wide and (2) 12" wide dividers. Dividers are constructed from steel and are available in six accent colors as well as black The Pedestal Drawer Reference Tablet (DT3RT) provides a platform for supporting frequently accessed phone lists or important information. Each (DT3RT) is supported with a removeable clear plexi cover to protect your printed information. Reference tablets are available in six accent colors as well as black.		

description	type	W	d	h	pattern no.	list
Coat bar kit for 9" wide wardrobes					DT3CB9	\$116.
E Contraction of the second se						
Coat Bar Kit for 15" wide single door or 15" wide wardrobe					DT3CB15	121.
Coat Bar for 30" wide single door tower					DT3CB30	142.
Coat Bar for 24" wide single door towers					DT3CB24	130.
Drop Down Coat Hook for Use in tower without standard wardrobe					DT3DCH	78.
Floor Cover for 9" Wide Wardrobe	9" Wide Wardrobe				DT3FM9	56.
Floor Cover for 15" Wide Wardrobe	15" Wide Wardrobe				DT3FM15	68.

Specification Information	Application Notes
All towers with a 9" or 15" wardrobe are shipped with one coat hook installed at the factory. Coat rods are available as an accessory item and be placed within a 9" or 15" wardobe or used within a 24" or 30" tower.	Drop Down coat hooks should be used when a wardobe is not present. Drop Down coat hooks permit the hanging of coats and jackets within single door or double door towers. Floor Covers are designed for use within 9" and 15" wardobes only.
	<b>Note:</b> Consider combining a Drop Down coat hook with half depth shelves within a single door or double door tower to gain additional functionality from the cupboard area of the tower.

## Alpha-Numeric Index

pattern no.	page	pattern no.	page	pattern no.	page	pattern no.	page
AS2DW30L	162	AT3SLH6415FFL	167	AT3WSLH6424BBFFL	181	BT3D5030WWLV	71
AS2DW36L	162	AT3SLH6424WL	179	AT3WSLH6424BBFL	180	BT3D5724WLV	64
AS2PFL18A	160	AT3SLH6424WWL	179	AT3WSLH6424BFFL	181	BT3D5724WWLV	64
AS2PFL18B	160	AT3SRH5015BBFFL	164	AT3WSLH6424FFFFL	182	BT3D5730WLV	72
AS2PFL24A	160	AT3SRH5015BBFL	163	AT3WSLH6424FFFL	182	BT3D5730WWLV	72
AS2PFL24B	160	AT3SRH5015FFFL	164	AT3WSLH6424FFL	180	BT3D6424WLV	67
AS2PFL30A	160	AT3SRH5015FFL	164	AT3WSLH6430BBFFL	195	BT3D6424WWLV	68
AS2PFL30B	160	AT3SRH5024WL	171	AT3WSLH6430BBFL	193	BT3D6430WLV	74
AS2PML18A	161	AT3SRH5024WWL	171	AT3WSLH6430BFFL	195	BT3D6430WWLV	74
AS2PML18B	161	AT3SRH5715BBFL	165	AT3WSLH6430FFFFL	196	BT3FSLH5024LV	63
AS2PML18F	161	AT3SRH5715FFFL	166	AT3WSLH6430FFFL	194	BT3FSLH5724LV	66
AS2PML24A	161	AT3SRH5715FFL	166	AT3WSLH6430FFL	194	BT3FSLH6424LV	67
AS2PML24B	161	AT3SRH5724WL	177	AT3WSRH5024BBFFL	173	BT3FSRH5024LV	63
AS2PML24F	161	AT3SRH5724WWL	178	AT3WSRH5024BBFL	172	BT3FSRH5724LV	66
AT3BDLH6415BBFL	169	AT3SRH6415BBFFL	168	AT3WSRH5024BFFL	173	BT3FSRH6424LV	67
AT3BDLH6415FFL	170	AT3SRH6415BBFL	167	AT3WSRH5024FFFL	173	BT3FWSFLH5024BBFLV	63
AT3BDRH6415BBFL	169	AT3SRH6415FFFFL	168	AT3WSRH5024FFL	172	BT3FWSFLH5024FFLV	64
AT3BDRH6415FFL	170	AT3SRH6415FFFL	168	AT3WSRH5030BBFFL	188	BT3FWSFLH5724BBFLV	67
AT3D5024WL	171	AT3SRH6415FFL	167	AT3WSRH5030BBFL	186	BT3FWSFLH5724FFLV	67
AT3D5024WWL	172	AT3SRH6424WL	179	AT3WSRH5030BFFL	187	BT3FWSFLH6424FFLV	70
AT3D5030WL	185	AT3SRH6424WWL	179	AT3WSRH5030FFFL	187	BT3FWSFRH5024BBFLV	63
AT3D5030WE	185	AT3WBDLH6424BBFL	183	AT3WSRH5030FFL	186	BT3FWSFRH5024FFLV	64
AT3D5724WL	178	AT3WBDLH6424FFL	184	AT3WSRH5724BBFFL	175	BT3FWSFRH5724BBFLV	67
AT3D5724WL AT3D5724WWL	178	AT3WBDRH6424BBFL	183	AT3WSRH5724BBFL	175	BT3FWSFRH5724FFLV	67
AT3D5724WWL AT3D5730WL	170	AT3WBDRH6424FFL	184	AT3WSRH5724BFFL	191	BT3FWSFRH6424FFLV	70
AT3D5730WL AT3D5730WWL	188	AT3WSBLH4224BBFL	174	AT3WSRH5724FFFL	176	BT3FWSLH5024LV	63
	189	AT3WSBLH4224FFL	174	AT3WSRH5724FFL	176	BT3FWSLH5724LV	66
AT3D6424WL		AT3WSBLH5024BBFL	174	AT3WSRH5730BBFFL	192	BT3FWSLH6424LV	70
AT3D6424WWL	180	AT3WSBLH5024FFL	175	AT3WSRH5730BBFL	192	BT3FWSRH5024LV	63
AT3D6430WL	192	AT3WSBLH5724BBFL	173	AT3WSRH5730BFFL	176	BT3FWSRH5724LV BT3FWSRH5724LV	66
AT3D6430WWL	193	AT3WSBLH5724FFL	177	AT3WSRH5730FFFL	190	BT3FWSRH6424LV	70
AT3SBLH4215BBFL	163						
AT3SBLH4215FFL	163	AT3WSBLH6424BBFL	183	AT3WSRH5730FFL	190	BT3SLH5015BBFFLV	59
AT3SBLH5015BBFL	165	AT3WSBLH6424FFL	183	AT3WSRH6424BBFFL	181	BT3SLH5015BBFLV	59
AT3SBLH5015FFL	165	AT3WSBRH4224BBFL	174	AT3WSRH6424BBFL	180	BT3SLH5015FFFLV	59
AT3SBLH5715BBFL	166	AT3WSBRH4224FFL	174	AT3WSRH6424BFFL	181	BT3SLH5015FFLV	59
AT3SBLH5715FFL	167	AT3WSBRH5024BBFL	174	AT3WSRH6424FFFFL	182	BT3SLH5024WLV	61
AT3SBLH6415BBFL	169	AT3WSBRH5024FFL	175	AT3WSRH6424FFFL	182	BT3SLH5024WWLV	61
AT3SBLH6415FFL	169	AT3WSBRH5724BBFL	177	AT3WSRH6424FFL	180	BT3SLH5715BBFLV	59
AT3SBRH4215BBFL	163	AT3WSBRH5724FFL	177	AT3WSRH6430BBFFL	195	BT3SLH5715FFFLV	59
AT3SBRH4215FFL	163	AT3WSBRH6424BBFL	183	AT3WSRH6430BBFL	193	BT3SLH5715FFLV	59
AT3SBRH5015BBFL	165	AT3WSBRH6424FFL	183	AT3WSRH6430BFFL	195	BT3SLH5724WLV	64
AT3SBRH5015FFL	165	AT3WSLH5024BBFFL	173	AT3WSRH6430FFFFL	196	BT3SLH5724WWLV	64
AT3SBRH5715BBFL	166	AT3WSLH5024BBFL	172	AT3WSRH6430FFFL	194	BT3SLH6415BBFFLV	60
AT3SBRH5715FFL	167	AT3WSLH5024BFFL	173	AT3WSRH6430FFL	194	BT3SLH6415BBFLV	60
AT3SBRH6415BBFL	169	AT3WSLH5024FFFL	173	BS2DW30LV	58	BT3SLH6415FFFFLV	60
AT3SBRH6415FFL	169	AT3WSLH5024FFL	172	BS2DW36LV	58	BT3SLH6415FFFLV	60
AT3SLH5015BBFFL	164	AT3WSLH5030BBFFL	188	BS2PFL18AV	56	BT3SLH6415FFLV	60
AT3SLH5015BBFL	163	AT3WSLH5030BBFL	186	BS2PFL18BV	56	BT3SLH6424WLV	68
AT3SLH5015FFFL	164	AT3WSLH5030BFFL	187	BS2PFL24AV	56	BT3SLH6424WWLV	68
AT3SLH5015FFL	164	AT3WSLH5030FFFL	187	BS2PFL24BV	56	BT3SRH5015BBFFLV	59
AT3SLH5024WL	171	AT3WSLH5030FFL	186	BS2PFL30AV	56	BT3SRH5015BBFLV	59
AT3SLH5024WWL	171	AT3WSLH5724BBFFL	175	BS2PFL30BV	56	BT3SRH5015FFFLV	59
AT3SLH5715BBFL	165	AT3WSLH5724BBFL	175	BS2PML18AV	57	BT3SRH5015FFLV	59
AT3SLH5715FFFL	166	AT3WSLH5724BFFL	191	BS2PML18BV	57	BT3SRH5024WLV	61
AT3SLH5715FFL	166	AT3WSLH5724FFFL	176	BS2PML18FV	57	BT3SRH5024WWLV	61
AT3SLH5724WL	177	AT3WSLH5724FFL	176	BS2PML24AV	57	BT3SRH5715BBFLV	59
AT3SLH5724WWL	178	AT3WSLH5730BBFFL	192	BS2PML24BV	57	BT3SRH5715FFFLV	59
AT3SLH6415BBFFL	168	AT3WSLH5730BBFL	189	BS2PML24FV	57	BT3SRH5715FFLV	59
AT3SLH6415BBFL	167	AT3WSLH5730BFFL	176	BT3D5024WLV	61	BT3SRH5724WLV	64
AT3SLH6415FFFFL	168	AT3WSLH5730FFFL	190	BT3D5024WWLV	61	BT3SRH5724WWLV	64
AT3SLH6415FFFL	168	AT3WSLH5730FFL	190	BT3D5030WLV	71	BT3SRH6415BBFFLV	60

pattern no. BT3SRH6415BBFLV	<i>page</i> 60
BT3SRH6415FFFFLV	60
BT3SRH6415FFFLV	60
BT3SRH6415FFLV	60
BT3SRH6424WLV	68
BT3SRH6424WWLV	68
BT3WSLH5024BBFFLV	61
BT3WSLH5024BBFLV	62
BT3WSLH5024BFFLV	62
BT3WSLH5024FFFLV	62
BT3WSLH5024FFLV	62
BT3WSLH5030BBFFLV	72
BT3WSLH5030BBFLV	71
BT3WSLH5030BFFLV	72
BT3WSLH5030FFFLV	71
BT3WSLH5030FFLV	71
BT3WSLH5724BBFFLV	65
BT3WSLH5724BBFLV	65
BT3WSLH5724BFFLV	65
BT3WSLH5724FFFLV	65
BT3WSLH5724FFLV	66
BT3WSLH5730BBFFLV	73
BT3WSLH5730BBFLV	73
BT3WSLH5730BFFLV	73
BT3WSLH5730FFFLV	73
BT3WSLH5730FFLV	74
BT3WSLH6424BBFFLV	69
BT3WSLH6424BBFLV	69
BT3WSLH6424BFFLV	68
BT3WSLH6424FFFFLV	68
BT3WSLH6424FFFLV	69
BT3WSLH6424FFLV	69
BT3WSLH6430BBFFLV	75
BT3WSLH6430BBFLV	74
BT3WSLH6430BFFLV	75
BT3WSLH6430FFFFLV	75
BT3WSLH6430FFFLV	75
BT3WSLH6430FFLV	74
BT3WSRH5024BBFFLV	61
BT3WSRH5024BBFLV	62
BT3WSRH5024BFFLV	62
BT3WSRH5024FFFLV	62
BT3WSRH5024FFLV	62
BT3WSRH5030BBFFLV	72
BT3WSRH5030BBFLV	71
BT3WSRH5030BFFLV	72
BT3WSRH5030FFFLV	71
BT3WSRH5030FFLV	71
BT3WSRH5724BBFFLV	65
BT3WSRH5724BBFLV	65
BT3WSRH5724BFFLV	65
BT3WSRH5724FFFLV	65
BT3WSRH5724FFLV	66
BT3WSRH5730BBFFLV	73
BT3WSRH5730BBFLV	73
BT3WSRH5730BFFLV	73
BT3WSRH5730FFFLV	73
BT3WSRH5730FFLV	74
BT3WSRH6424BBFFLV	69
BT3WSRH6424BBFLV	69
BT3WSRH6424BFFLV	68
BT3WSRH6424FFFFLV	68
BT3WSRH6424FFFLV	69
BT3WSRH6424FFLV	69

pattern no.	page
BT3WSRH6430BBFLV	74
BT3WSRH6430BFFLV	75
BT3WSRH6430FFFFLV	75
BT3WSRH6430FFFLV	75
BT3WSRH6430FFLV	74
DB1U18	15, 80
DL3T5E19	199
DL3T5E25	199
DL3T5E37	199
DL3T5E49	199
DL3TC	199
DS10HL	200
DS1PBD	197, 205
DS1PFD	197, 205
DS1PFS	198, 205
DS1PST	197, 205
DS1SWM30	200
DS1SWM36	200
DS1SWM42	200
DS1SWM48	200
DS1VD	200
DS1WM24	200
DS1WM30	200
DS1WM36	200
DS1WM42	200
DS1WM48	200
DS2DW30L	13
DS2DW36L	13
DS2LKKT	198
DS20D36L	16, 81
DS20D42L	16, 81
DS20D48L	16, 81
DS20D54L	16, 81
DS20D60L	16, 81
DS20D66L	16, 81
DS20D72L	16, 81
DS2PFL18A	10, 01
DS2PFL18B	11
DS2PFL24A	11
DS2PFL24B	11
DS2PFL30A	11
DS2PFL30B	11
DS2PM24L	14, 79
DS2PM30L	14, 79
DS2PM36L	14, 79
DS2PM42L	14, 79
DS2PM48L	14, 79
DS2PM54L	14, 79
DS2PM60L	
	14, 79
DS2PM66L DS2PM72L	14, 79
	14, 79
DS2PML18A	12
DS2PML18B	12
DS2PML18F	12
DS2PML24A	12
DS2PML24B	12
DS2PML24F	12
DS2PPTC DS2PPTN	197, 204
DS2PPTN	197, 204
DS2UM30L	15, 80
DS2UM36L	15, 80
DS2UM42L	15, 80
DS2UM48L	15, 80
DS2UM54L DS2UM60L	15, 80

pattern no.	page
DS2UM66L	15, 80
DS2UM72L	15, 80
DS2XPB	11, 56, 76, 122, 160
DT3A1515	203
DT3A1524	203
DT3BDLH6415BBFL	25
DT3BDLH6415FFL	26
DT3BDRH6415BBFL	25
DT3BDRH6415FFL	26
DT3CB15	206
DT3CB24	206
DT3CB30	206
DT3CB9	206
DT3D5024WL	28
DT3D5024WWL	28
DT3D5030WL	47
DT3D5030WWL DT3D5724WL	47 34
DT3D5724WL DT3D5724WWL	34
DT3D5730WL	51
DT3D5730WWL	51
DT3D6424WL	35
DT3D6424WE	33
DT3D6430WL	51
DT3D6430WWL	52
DT3DCH	206
DT3FDD	204
DT3FDS15	201
DT3FDS24	201
DT3FDS30	201
DT3FM15	206
DT3FM9	206
DT3FSLH5024L	41
DT3FSLH5724L	42
DT3FSLH6424L	43
DT3FSRH5024L	41
DT3FSRH5724L	42
DT3FSRH6424L	43
DT3FWSLH5024BBFL	44
DT3FWSLH5024FFL	44
DT3FWSLH5024L	41
DT3FWSLH5724BBFL	45
DT3FWSLH5724FFL	45
DT3FWSLH5724L	42
DT3FWSLH6424BBFL DT3FWSLH6424FFL	46
DT3FWSLH6424L	40
DT3FWSRH5024BBFL	44
DT3FWSRH5024FFL	44
DT3FWSRH5024L	41
DT3FWSRH5724BBFL	45
DT3FWSRH5724FFL	45
DT3FWSRH5724L	42
DT3FWSRH6424BBFL	46
DT3FWSRH6424FFL	46
DT3FWSRH6424L	43
DT3GBCDS	202
DT3HDS15	201
DT3HDS24	201
DT3HDS30	201
DT3MBCDS	202
DT3PDD	197, 204
DT3RT	197, 205
DT3SBLH4215BBFL	19
DT3SBLH4215FFL	19

pattern no.	page
DT3SBLH5015BBFL	21
DT3SBLH5015FFL	21
DT3SBLH5715BBFL	23
DT3SBLH5715FFL DT3SBLH6415BBFL	22 25
DT3SBLH6415FFL	25
DT3SBRH4215BBFL	19
DT3SBRH4215FFL	19
DT3SBRH5015BBFL	21
DT3SBRH5015FFL	21
DT3SBRH5715BBFL	23
DT3SBRH5715FFL DT3SBRH6415BBFL	22 25
DT3SBRH6415FFL	25
DT3SDD	204
DT3SLH5015BBFFL	20
DT3SLH5015BBFL	19
DT3SLH5015FFFL	20
DT3SLH5015FFL	20
DT3SLH5024WL DT3SLH5024WWL	27 28
DT3SLH5715BBFL	20
DT3SLH5715FFFL	22
DT3SLH5715FFL	21
DT3SLH5724WL	33
DT3SLH5724WWL	34
DT3SLH6415BBFFL	24
DT3SLH6415BBFL	23 24
DT3SLH6415FFFL DT3SLH6415FFFL	24
DT3SLH6415FFL	23
DT3SLH6424WL	35
DT3SLH6424WWL	35
DT3SRH5015BBFFL	20
DT3SRH5015BBFL	19
DT3SRH5015FFL DT3SRH5015FFL	20 20
DT3SRH5024WL	20
DT3SRH5024WWL	28
DT3SRH5715BBFL	22
DT3SRH5715FFFL	22
DT3SRH5715FFL	21
DT3SRH5724WL	33
DT3SRH5724WWL DT3SRH6415BBFFL	34 24
DT3SRH6415BBFL	23
DT3SRH6415FFFFL	24
DT3SRH6415FFFL	24
DT3SRH6415FFL	23
DT3SRH6424WL	35
DT3SRH6424WWL	35
DT3WBDLH6424BBFL DT3WBDLH6424FFL	40 40
DT3WBDRH6424BBFL	40
DT3WBDRH6424FFL	40
DT3WSBLH4224BBFL	27
DT3WSBLH4224FFL	27
DT3WSBLH5024BBFL	30
DT3WSBLH5024FFL	31
DT3WSBLH5724BBFL DT3WSBLH5724FFL	33
DT3WSBLH6424BBFL	39
DT3WSBLH6424FFL	40
DT3WSBRH4224BBFL	27
DT3WSBRH4224FFL	27

Sorioc	•	Storago
SUIUS	_	Storage

Dattern no. DT3WSBRH5024BBFL	page 30
DT3WSBRH5024FFL	31
DT3WSBRH5724BBFL	33
DT3WSBRH5724FFL	33
DT3WSBRH6424BBFL	39
DT3WSBRH6424FFL	40
DT3WSLH5024BBFFL	30
DT3WSLH5024BBFL	29
DT3WSLH5024BFFL	29
DT3WSLH5024FFFL	30
DT3WSLH5024FFL	29
DT3WSLH5030BBFFL	49
DT3WSLH5030BBFL	47
DT3WSLH5030BFFL	48
DT3WSLH5030FFFL	48
DT3WSLH5030FFL	48
DT3WSLH5724BBFFL	32
DT3WSLH5724BBFL	32
DT3WSLH5724BFFL	32
DT3WSLH5724FFFL	31
DT3WSLH5724FFL	31
DT3WSLH5730BBFFL	50
DT3WSLH5730BBFL	50
DT3WSLH5730BFFL	50
DT3WSLH5730FFFL	49
DT3WSLH5730FFL	49
DT3WSLH6424BBFFL	38
OT3WSLH6424BBFL	36
OT3WSLH6424BFFL	37
OT3WSLH6424FFFFL	39
OT3WSLH6424FFFL	38
DT3WSLH6424FFL	37
DT3WSLH6430BBFFL	54
DT3WSLH6430BBFL	52
DT3WSLH6430BFFL	54
DT3WSLH6430FFFFL	55
DT3WSLH6430FFFL	53
DT3WSLH6430FFL	53
DT3WSP	202
DT3WSRH5024BBFFL	30
DT3WSRH5024BBFL	29
DT3WSRH5024BFFL	29
DT3WSRH5024FFFL	30
DT3WSRH5024FFL	29
DT3WSRH5030BBFFL	49
DT3WSRH5030BBFL	49
DT3WSRH5030BFFL	47
DT3WSRH5030FFFL	40
DT3WSRH5030FFL	40
DT3WSRH5724BBFFL	48
DT3WSRH5724BBFFL	32
DT3WSRH5724BBFL	
013WSRH5724FFFL	32
0T3WSRH5724FFL	31
T3WSRH5730BBFFL	50
OT3WSRH5730BBFL	50
OT3WSRH5730BFFL	50
DT3WSRH5730FFFL	49
DT3WSRH5730FFL	49
DT3WSRH6424BBFFL	38
DT3WSRH6424BBFL	36
	37
DT3WSRH6424BFFL	
YT3WSRH6424BFFL YT3WSRH6424FFFFL YT3WSRH6424FFFL	39

pattern no.	page
DT3WSRH6430BBFFL	54
DT3WSRH6430BBFL	52
DT3WSRH6430BFFL	54
DT3WSRH6430FFFFL	55
DT3WSRH6430FFFL	53
DT3WSRH6430FFL	53
MB1U18	126
MS2BS24	127
MS2BS30	127
MS2BS36	127
MS2BS42	127
MS2BS48	127
MS2BS54 MS2BS60	127 127
MS2BS66	127
MS2BS72	127
MS2DW30L	127
MS2DW36L	124
MS2PFL18A	122
MS2PFL18B	122
MS2PFL24A	122
MS2PFL24B	122
MS2PFL30A	122
MS2PFL30B	122
MS2PM30L	125
MS2PM36L	125
MS2PM42L	125
MS2PM48L	125
MS2PM54L	125
MS2PM60L	125
MS2PM66L	125
MS2PM72L	125
MS2PML18A	123
MS2PML18B	123
MS2PML18F	123
MS2PML24A MS2PML24B	123
MS2PML24B MS2PML24F	123
MS2FML24F MS2UM30L	125
MS2UM36L	120
MS2UM42L	126
MS2UM48L	126
MS2UM54L	126
MS2UM60L	126
MS2UM66L	126
MS2UM72L	126
MT3BDLH6415BBFL	134
MT3BDLH6415FFL	135
MT3BDRH6415BBFL	134
MT3BDRH6415FFL	135
MT3D5024WL	136
MT3D5024WWL	137
MT3D5030WL	151
MT3D5030WWL	151
MT3D5724WL	143
MT3D5724WWL MT3D5730WL	143 155
MT3D5730WWL	155
MT3D6424WL	133
MT3D6424WWL	144
MT3D6430WL	156
MT3D6430WWL	156
MT3SBLH4215BBFL	128
MT3SBLH4215FFL	128
MT3SBLH5015BBFL	130

pattern no.	page
MT3SBLH5015FFL	130
MT3SBLH5715BBFL	132
MT3SBLH5715FFL	131
MT3SBLH6415BBFL MT3SBLH6415FFL	134
MT3SBLH0415FFL MT3SBRH4215BBFL	128
MT3SBRH4215FFL	128
MT3SBRH5015BBFL	130
MT3SBRH5015FFL	130
MT3SBRH5715BBFL	132
MT3SBRH5715FFL	131
MT3SBRH6415BBFL	134
MT3SBRH6415FFL	134
MT3SLH5015BBFFL	129
MT3SLH5015BBFL	128
MT3SLH5015FFFL	129
MT3SLH5015FFL	129
MT3SLH5024WL MT3SLH5024WWL	138
MT3SLH5024WWL MT3SLH5715BBFL	138
MT3SLH5715FFFL	131
MT3SLH5715FFL	130
MT3SLH5724WL	141
MT3SLH5724WWL	141
MT3SLH6415BBFFL	133
MT3SLH6415BBFL	132
MT3SLH6415FFFFL	133
MT3SLH6415FFFL	133
MT3SLH6415FFL	132
MT3SLH6424WL	146
MT3SLH6424WWL	146
MT3SRH5015BBFFL MT3SRH5015BBFL	129 128
MT3SRH5015FFFL	120
MT3SRH5015FFL	129
MT3SRH5024WL	138
MT3SRH5024WWL	138
MT3SRH5715BBFL	131
MT3SRH5715FFFL	131
MT3SRH5715FFL	130
MT3SRH5724WL	141
MT3SRH5724WWL	141
MT3SRH6415BBFFL MT3SRH6415BBFL	133
MT3SRH6415FFFFL	132 133
MT3SRH6415FFFL	133
MT3SRH6415FFL	132
MT3SRH6424WL	146
MT3SRH6424WWL	146
MT3WBDLH6424BBFL	150
MT3WBDLH6424FFL	150
MT3WBDRH6424BBFL	150
MT3WBDRH6424FFL	150
MT3WSBLH4224BBFL	136
MT3WSBLH4224FFL	136
MT3WSBLH5024BBFL MT3WSBLH5024FFL	137
MT3WSBLH5724BBFL	137
MT3WSBLH5724FFL	140
MT3WSBLH6424BBFL	145
MT3WSBLH6424FFL	145
MT3WSBRH4224BBFL	136
MT3WSBRH4224FFL	136
MT3WSBRH5024BBFL	137
MT3WSBRH5024FFL	137

pattern no.	page
MT3WSBRH5724BBFL	140
MT3WSBRH5724FFL	140
MT3WSBRH6424BBFL	145
MT3WSBRH6424FFL	145
MT3WSLH5024BBFFL	139
MT3WSLH5024BBFL MT3WSLH5024BFFL	139
MT3WSLH5024FFFL	130
MT3WSLH5024FFL	140
MT3WSLH5030BBFFL	153
MT3WSLH5030BBFL	151
MT3WSLH5030BFFL	152
MT3WSLH5030FFFL	152
MT3WSLH5030FFL	152
MT3WSLH5724BBFFL	142
MT3WSLH5724BBFL	142
MT3WSLH5724BFFL	141
MT3WSLH5724FFFL	142
MT3WSLH5724FFL	143
MT3WSLH5730BBFFL	153
MT3WSLH5730BBFL MT3WSLH5730BFFL	154
MT3WSLH5730FFFL	154
MT3WSLH5730FFL	154
MT3WSLH6424BBFFL	149
MT3WSLH6424BBFL	148
MT3WSLH6424BFFL	147
MT3WSLH6424FFFFL	147
MT3WSLH6424FFFL	148
MT3WSLH6424FFL	149
MT3WSLH6430BBFFL	159
MT3WSLH6430BBFL	157
MT3WSLH6430BFFL	158
MT3WSLH6430FFFFL	159
MT3WSLH6430FFFL MT3WSLH6430FFL	158
MT3WSRH5024BBFFL	137
MT3WSRH5024BBFL	139
MT3WSRH5024BFFL	138
MT3WSRH5024FFFL	139
MT3WSRH5024FFL	140
MT3WSRH5030BBFFL	153
MT3WSRH5030BBFL	151
MT3WSRH5030BFFL	152
MT3WSRH5030FFFL	152
MT3WSRH5030FFL	152
MT3WSRH5724BBFFL	142
MT3WSRH5724BBFL MT3WSRH5724BFFL	142
MT3WSRH5724FFFL	141
MT3WSRH5724FFL MT3WSRH5724FFL	142
MT3WSRH5730BBFFL	153
MT3WSRH5730BBFL	154
MT3WSRH5730BFFL	154
MT3WSRH5730FFFL	154
MT3WSRH5730FFL	155
MT3WSRH6424BBFFL	149
MT3WSRH6424BBFL	148
MT3WSRH6424BFFL	147
MT3WSRH6424FFFFL	147
MT3WSRH6424FFFL	148
MT3WSRH6424FFL	149
MT3WSRH6430BBFFL	159
MT3WSRH6430BBFL MT3WSRH6430BFFI	157
MT3WSRH6430BFFL	138

pattern no.	page	pa
MT3WSRH6430FFFFL	159	RT
MT3WSRH6430FFFL	158	RI
MT3WSRH6430FFL	157	RI
RB1U18	18, 83	RI
RS2BS24	84	RI
RS2BS30	84	RI
RS2BS36	84	RT
RS2BS42	84	RT
RS2BS48	84	RT
RS2BS54 RS2BS60	84	R1 R1
RS2BS66	84 84	RI
R52B500 RS2B572	84	RI
RS2DW30L	78	RI
RS2DW36L	78	RI
RS2PFL18A	76	RI
RS2PFL18B	76	RT
RS2PFL24A	76	RT
RS2PFL24B	76	RT
RS2PFL30A	76	RT
RS2PFL30B	76	RT
RS2PM24L	17, 82	RT
RS2PM30L	17, 82	RT
RS2PM36L	17, 82	RI
RS2PM42L	17, 82	RI
RS2PM48L	17, 82	RT
RS2PM54L	17, 82	RI
RS2PM60L	17, 82	RT
RS2PM66L	17, 82	RT
RS2PM72L	17, 82	RI
RS2PML18A	77	RT
RS2PML18B	77	RI
RS2PML18F	77	RI
RS2PML24A	77	RI
RS2PML24B	77	RI
RS2PML24F	77	RI
RS2UM24L	18, 83	RT
RS2UM30L	18, 83	RI
RS2UM36L	18, 83	RI
RS2UM42L	18, 83	RI
RS2UM48L RS2UM54L	18, 83 18, 83	R1 R1
RS2UM60L	18, 83	RI
RS2UM66L	18, 83	RI
RS2UM72L	18, 83	RI
RT3D5024WL	89	RI
RT3D5024WWL	90	RT
RT3D5030WL	111	RT
RT3D5030WWL	111	RT
RT3D5724WL	94	RT
RT3D5724WWL	94	RT
RT3D5730WL	114	RT
RT3D5730WWL	115	RT
RT3D6424WL	102	RT
RT3D6424WWL	102	RT
RT3D6430WL	118	RT
RT3D6430WWL	118	RT
RT3FSLH5024L	93	RT
RT3FSLH5724L	99	RI
RT3FSLH6424L	107	RT
RT3FSRH5024L	93	RT
RT3FSRH5724L	99	RI
RT3FSRH6424L	107	RI
RT3FWSFLH5024BBFL	109	RI
RT3FWSFLH5024FFL	109	RI

pattern no.	page
RT3FWSFLH5724BBFL	101
RT3FWSFLH5724FFL	101
RT3FWSFLH6424FFL RT3FWSFRH5024BBFL	110
RT3FWSFRH5024FFL	109
RT3FWSFRH5724BBFL	109
RT3FWSFRH5724FFL	101
RT3FWSFRH6424FFL	101
RT3FWSLH5024L	108
RT3FWSLH5724L	100
RT3FWSLH6424L	110
RT3FWSRH5024L	108
RT3FWSRH5724L	100
RT3FWSRH6424L	110
RT3SLH5015BBFFL	85
RT3SLH5015BBFL	85
RT3SLH5015FFFL	86
RT3SLH5015FFL	85
RT3SLH5024WL	91
RT3SLH5024WWL	90
RT3SLH5715BBFL	86
RT3SLH5715FFL	86
RT3SLH5715FFL RT3SLH5724WL	87 95
RT3SLH5724WUL	93
RT3SLH6415BBFFL	88
RT3SLH6415BBFL	87
RT3SLH6415FFFFL	88
RT3SLH6415FFFL	88
RT3SLH6415FFL	87
RT3SLH6424WL	103
RT3SLH6424WWL	103
RT3SRH5015BBFFL	85
RT3SRH5015BBFL	85
RT3SRH5015FFFL	86
RT3SRH5015FFL	85
RT3SRH5024WL	91
RT3SRH5024WWL	90
RT3SRH5715BBFL	86
RT3SRH5715FFFL	86
RT3SRH5715FFL	87
RT3SRH5724WL	95
RT3SRH5724WWL	95
RT3SRH6415BBFFL RT3SRH6415BBFL	88 87
RT3SRH6415FFFFL	88
RT3SRH6415FFFL	88
RT3SRH6415FFL	87
RT3SRH6424WL	103
RT3SRH6424WWL	103
RT3WSLH5024BBFFL	89
RT3WSLH5024BBFL	92
RT3WSLH5024BFFL	91
RT3WSLH5024FFFL	92
RT3WSLH5024FFL	93
RT3WSLH5030BBFFL	114
RT3WSLH5030BBFL	112
RT3WSLH5030BFFL	113
RT3WSLH5030FFFL	113
RT3WSLH5030FFL	112
RT3WSLH5724BBFFL	97
RT3WSLH5724BBFL	97
RT3WSLH5724BFFL	96
RT3WSLH5724FFFL	96
RT3WSLH5724FFL	98

pattern no.	page
RT3WSLH5730BBFFL	115
RT3WSLH5730BBFL	116
RT3WSLH5730BFFL	116
RT3WSLH5730FFFL	117
RT3WSLH5730FFL	117
RT3WSLH6424BBFFL	106
RT3WSLH6424BBFL	105
RT3WSLH6424BFFL	104
RT3WSLH6424FFFFL	104
RT3WSLH6424FFFL	105
RT3WSLH6424FFL	106
RT3WSLH6430BBFFL	121
RT3WSLH6430BBFL	119
RT3WSLH6430BFFL	120
RT3WSLH6430FFFFL	121
RT3WSLH6430FFFL	120
RT3WSLH6430FFL	119
RT3WSRH5024BBFFL	89
RT3WSRH5024BBFL	92
RT3WSRH5024BFFL	91
RT3WSRH5024FFFL	92
RT3WSRH5024FFL	93
RT3WSRH5030BBFFL	114
RT3WSRH5030BBFL	114
RT3WSRH5030BFFL	112
RT3WSRH5030FFFL	113
RT3WSRH5030FFL	113
RT3WSRH5724BBFFL	97
RT3WSRH5724BBFL	97
RT3WSRH5724BFFL	96
RT3WSRH5724FFFL	90
RT3WSRH5724FFL	90
RT3WSRH5730BBFFL	115
RT3WSRH5730BBFL	116
RT3WSRH5730BFFL RT3WSRH5730FFFL	116
RT3WSRH5730FFL	117
RT3WSRH6424BBFFL	106
RT3WSRH6424BBFL	105
RT3WSRH6424BFFL	103
RT3WSRH6424FFFL RT3WSRH6424FFFL	104
	105
RT3WSRH6424FFL	106
RT3WSRH6430BBFFL	121
RT3WSRH6430BBFL	119
RT3WSRH6430BFFL	120
RT3WSRH6430FFFFL	121
RT3WSRH6430FFFL	120
RT3WSRH6430FFL	119

## Selling Policy

	This Selling Policy supercedes all previous selling policies. Prices, discounts and product offerings are subject to change without notice.
Terms & Conditions	Sales by Knoll, Inc. or Knoll North America Corp. ("Seller") of Knoll Product Lines (hereinafter "Products") within the United States and Canada are
of Sales	made only on the terms which are contained in this Selling Policy. Seller hereby gives notice of its objection to any different or additional terms and
	conditions. This sale is expressly conditional upon Purchaser's assent to the terms and conditions set forth below. Additional terms and conditions may
	apply to KnollStudio and KnollTextiles orders. These terms and conditions may be modified or supplemented only by a written document signed by an
	authorized representative of Seller. These terms and conditions supercede any prior and/or contemporaneous agreements or correspondence between
	Purchaser and Seller. Written quotations expire thirty (30) days from the date of issuance and can be withdrawn by written notice anytime during that period. Where Purchaser and Seller have entered into the Knoll Electronic Terms and Conditions, all orders, acknowledgements, invoices and other
	business communications placed or transmitted in accordance with the Knoll Electronic Terms and Conditions shall be deemed to be in writing and signed
	and shall be valid for all purposes as if they were originated and maintained in documentary form.
Ordering Information	All orders must be in writing. The product pattern number(s) contained on Seller's order acknowledgement shall be the final expression of the order.
Order Confirmation	A purchase order is not binding on Seller until Purchaser has received Seller's order confirmation or acknowledgment.
Pricing Policies	
Friding Folicies	List prices are subject to change without notice.
	List prices shall be those prices in effect on the date of receipt of a complete purchase order unless shipment is requested more than ninety (90) days after order entry in which case prices in effect on the date of shipment apply. List prices include specified freight costs. Unless specified in writing by Seller, no
	other charges are included in Seller's list prices.
Taxes	All sales, use, excise and other taxes applicable to the sale of the Products shall be paid by Purchaser. If Purchaser claims an exemption from any tax,
	Purchaser shall submit to Seller the appropriate exemption certificates.
Terms of Payment	
2	case of any discrepancies, such as shortages, and Seller is notified in writing within ten (10) days of receipt of Product, only that portion may be deducted
	and the balance paid. For orders greater than \$100,000 net, a fifty percent (50%) deposit is due at the time of order placement, with the remainder due
	within thirty (30) days of the date of invoice.
	KnollStudio orders less than \$2,000 require payment for one hundred percent (100%) of the net order amount (including any applicable sales tax and
	charges for inside delivery, special packaging, etc.), due at time of order placement. For KnollStudio orders greater than \$2,000, a one-half (50%) deposit is due at time of order placement with the remainder (including any applicable sales tax and charges for inside delivery, special packaging, etc.) due prior
	to shipment.
	If, in the judgment of Seller, Purchaser's financial condition does not justify the terms of the payment, Seller may require full or partial payment in
	advance.
	Past due accounts shall be charged one and one-half percent (1.5%) per month, or the highest rate permitted by law, whichever is less, and will be added
	to the outstanding balance. In the event Purchaser defaults on payment, Purchaser shall be liable for all collection costs, including reasonable attorney's
Channes and	fees and costs.
Changes and Cancellation	Purchase orders may not be changed or cancelled, in whole or in part, without prior written consent of Seller. Changes may effect delivery dates. Expenses
•••••••	incurred because of changes shall be charged to Purchaser. In the event of cancellations, Purchaser will be liable for reasonable cancellation charges established by Seller. Orders for special Product, orders including "COM" (hereinafter defined) material and orders pursuant to expedited delivery
	programs, may not be canceled.
Freight Prepaid	Freight is prepaid and included in the price of all Products, except KnollTextiles, within the 48 contiguous United States for orders placed with Knoll, Inc.
	and within Canada, excluding the Yukon, Northwest Territories, Nunavut and Newfoundland for orders placed with Knoll North America Corp. Packing is
	tested for rigorous motion and transportation but is not guaranteed to protect furniture from conditions over which the Seller has no control. If special
	packaging is required for any reason, please consult with your sales representative or dealer. Seller shall select the method of shipment and routing. All
Dolivory/Froight Charges	shipments shall be tailgate deliveries. Freight for all KnollTextiles orders is prepaid and added to the invoice.
Delivery/Freight Charges	Shipments outside the contiguous 48 United States and Canada shall be shipped F.O.B. Origin.
	For shipments outside the contiguous United States and Canada, Purchaser is responsible for the cost of freight from point of embarkation, including any handling and transportation charges incidental to loading at the point of departure and unloading at the final destination.
	Conditions beyond the control of Seller, including weather, available facilities and traffic conditions, may affect exact time of delivery. Seller shall not be
	responsible for specific carrier delivery date or time unless it has made a specific delivery commitment, in writing.
	Nonstandard methods of shipment and/or additional services are available upon request. Purchaser will be billed for the differential cost of any special
	services in excess of standard surface carrier freight costs. Premium charges, at Purchaser's request, will be added for airfreight, exclusive use of vehicle
	and extra, export or special packaging. Accessorial charges will be added for inside delivery, extra labor, reconsignment and redelivery.
	Partial shipments may be made and invoiced by Seller.
Claims	All shipments for all Knoll Products within the contiguous United States and Canada are F.O.B. Origin. Risk of loss passes to Purchaser at time of delivery
	to carrier. Purchaser shall inspect all Products upon receipt and notify Seller within ten (10) working days after receipt of any damage or defects which are, or should be, apparent from an inspection of the Product and its packaging. Failure of Purchaser to make a claim against carrier or notify Seller during the
	ten (10) working day period shall constitute acceptance of the Products and waiver of any apparent defects, errors or shortages. Seller will agree to repair
	or replace Product damaged in shipment if Purchaser has notified Seller of freight damage within ten (10) working days after receipt and assigns its rights
	against the carrier.
Seller's Security Interest	Until Seller receives the full payment for the Product, Seller shall have a security interest in the Product. Purchaser agrees to perform all acts, including
	but not limited to the execution and filing of documentation, which may be necessary to perfect and assure the security interest of Seller.
Returns	The return of Products without a written authorization by Seller shall not be accepted. To receive authorization for Product return, please call Customer
	Service. All Products that are returned pursuant to a valid authorization shall be subject to a twenty-five percent (25%) of list restocking charge. Products
	not currently offered for sale by Seller (including COM) shall not be authorized for return. All returned Products must be unused, in original condition and
Hald Onder 100	in the original Seller packing cartons. No refund or credit shall be given for damaged Products.
Held Orders/Storage	If Purchaser requests that an order be held or delayed, prices and terms and conditions in effect at the time of shipment shall apply. If Purchaser requests
	a delay after the time when Seller can defer production, Purchaser will be invoiced for the Product, payable in accordance with standard terms, when the order is ready for shipment. Seller may transfer the Product to storage, in which case all expenses incurred in connection with storage, including
	demurrage, preparation for storage, storage charges and handling shall be payable by Purchaser upon submission of invoices by Seller. Risk of loss to the
	Product shall pass to the Purchaser upon delivery of the Product into storage.

### Selling Policy

Customer's Own Material	A Purchaser who requests a fabric or other surface material not standard to Seller's line of Products ("COM") must submit samples of the requested
oustomer s own material	material to Seller prior to entry of a purchaser order. Seller shall determine if the material is suitable to its manufacturing processes and meets any
	requirements of Underwriters Laboratories. If the COM is acceptable, Seller will then establish a price for using the COM or the Product in question. For a
	description of the procedures for submitting samples and testing, contact customer resources or your sales representative. Seller shall have no responsibility for the appearance, condition, performance, durability, colorfastness or any other physical attribute of the COM. Purchaser shall indemnify
	and hold Seller harmless for any damages, injuries or losses arising out of or related to use of the COM on the Product.
Warranty	Seller warrants to the original Purchaser only that the Products Seller manufactures and sells to Purchaser are free of defects in workmanship and
	materials, during the applicable warranty period set forth below. Warranty period set forth below is for 24-hour, 7 days a week, multi shift use.
	Should any failure to conform with this limited warranty appear to a Product listed below during the applicable warranty period from the date of shipment,
	Seller shall, upon prompt written notice, repair or replace, at its option and costs, the affected part or parts.
	Product and Period of Warranty Lifetime: AutoStrada, Calibre, Crinion Open Table, Currents, Dividends Horizon, Equity, Morrison, Reff laminate, Series 2 Storage, Template and other
	non-wood components (except cascade edge worksurfaces, operational parts, controls, electrical, Lighting, Series 2 Veneer Front Storage, special or custom
	products, see below)
	10 Years: AutoStrada, Crinion Open Table, Reff wood components, Series 2 Veneer Front Storage, Wood Casegoods (Magnusson, The Graham Collection) (except wood casegoods upholstered surfaces, see below), Interaction tables (except height adjustment mechanisms for Counterforce, crank-adjustable, and
	split-top tables and worksurfaces, see below), Reuter overheads, Reuter vertical storage, KnollExtra Sapper Monitor Arm Collection, Adjustable keyboard
	mechanisms and platforms, Communication Boards (except fabric board textiles, see below), Smokador collection (except leathers, see below), and
	Orchestra Universal Systems Accessories, Bulldog, Chadwick, Essentials Work Chairs, Generation by Knoll work chair, Life, Moment, RPM and Sapper seating structural and operational parts, controls, casters, pneumatic cylinders, seat and back suspension material (except seating upholstery, textiles and
	leathers, finishes and labor, see below). Labor to repair Generation by Knoll work chair.
	5 Years: Operational parts, controls, electrical, Lighting (except light ballasts, bulbs and power supply, see below), cascade edge worksurfaces, special or
	custom product, wood veneer products, <i>Currents</i> handcrank, <i>Interaction Counterforce, Interaction</i> crank-adjustable, and split-top mechanisms, <i>KnollStudio, KnollExtra</i> Wishbone and Zorro monitor supports, CPU storage and all universal storage drawers, <i>Spark Series</i> seating structural parts,
	(except seating upholstery, textiles, finishes and labor, see below).
	3 Years: Bulldog, Chadwick, Essentials Work Chairs, Life, Moment, RPM, Sapper seating upholstery, textiles and leathers, finishes and labor to repair, Generation by Knoll work chair seating uphostery, textiles and leathers, and finishes, Spark Series seating uphostery and textiles. Fabric boards textiles
	and Smokador Collection leathers.
	2 Years: All other KnollExtra product
	<i>I Year:</i> Light ballasts, bulbs and power supply, seating upholstered armpads and soft armpads, <i>Spark Series</i> seating finishes and labor to repair, wood casegoods upholstered surfaces.
	This warranty does not apply to:
	• Damage caused by a carrier other than the Seller.
	<ul> <li>Normal wear and tear or acts or omissions of parties other than Seller (including user modification, improper use or installation of Products).</li> <li>COM or other third party materials applied to Products.</li> </ul>
	Products not installed by or under the auspices of a Knoll Dealer.
	<ul> <li>Dramatic temperature variations or exposure to unusual conditions.</li> <li>Except as specifically noted above, textiles and upholstery supplied by <i>KnollTextiles</i> (consult current <i>KnollTextiles</i> price list for applicable warranty).</li> </ul>
	Natural variations occurring in wood, marble, and leather shall not be considered defects, and the Seller does not guarantee the colorfastness or matching
	of the colors, grains or textures, or surface hardness of such materials. The Seller also does not guarantee the colorfastness of fiberglass panel surfaces.
	THE EXPRESS WARRANTIES CONTAINED HEREIN ARE IN LIEU OF ALL OTHER WARRANTIES, EXPRESS OR IMPLIED, INCLUDING ANY WARRANTIES OF MERCHANTABILITY AND FITNESS FOR PARTICULAR PURPOSE AND ALL OTHER WARRANTIES ARISING FROM
	COURSE OF DEALING OR USAGE OF TRADE. The remedies provided above are the Purchaser's sole remedies for any failure of Seller to comply with its obligations regarding the workmanship of its
	Products. Correction of any nonconformity in the manner and for the period of time provided shall constitute complete fulfillment of all liabilities of Seller, with respect to or arising out of the Product furnished hereunder.
Delay/Force Majeure	Seller shall not be liable for failure to perform or for delay in performance due to fire, flood, strike or other labor difficulty, act of God, act of any
	governmental authority or of the Purchaser, riot, embargo, fuel or energy shortage, wrecks or delay in transportation, inability to obtain necessary labor, materials or manufacturing facilities from usual sources or failure of suppliers to meet their contractual obligations, or due to any cause beyond its
	reasonable control. If any such event occurs, Seller may extend delivery dates by a period of time necessary to overcome the effect of such delay, allocate
Compliance with Law	available Product or cancel any purchase order. PURCHASER IS SOLELY RESPONSIBLE FOR COMPLIANCE WITH ALL APPLICABLE FEDERAL, STATE AND LOCAL LAWS, ORDINANCES,
	REGULATIONS, RULES AND STANDARDS RELATING TO THE INSTALLATION, MAINTENANCE, USE AND OPERATION OF THE PRODUCTS.
Patents	Subject to the following provisions, Seller shall, at its own expense, defend or, at its option, settle any claim, suit or proceeding brought against the
	Purchaser, and/or its vendees, mediate and immediate, so far as based on an allegation that any Product or any part thereof furnished hereunder constitutes a direct or a contributory infringement of any claim of any patent of the United States or Canada. This obligation shall be effective only if
	Purchaser shall have made all payments then due hereunder and if Seller is notified promptly in writing and given authority, information and assistance
	for the defense of said claim, suit or proceeding. Seller shall pay all damages and costs awarded in such suit or proceedings so defended.
	<ul><li>Products supplied according to a design other than that of Seller, and which is required by the Purchaser.</li></ul>
	• Combination of the Product with another product not furnished hereunder unless Seller is a contributory infringer.
Limitations of Liability	<ul> <li>Any settlements of a suit or proceeding made without Seller's written consent.</li> <li>SELLER, ITS CONTRACTORS, AUTHORIZED DEALERS AND SUBCONTRACTORS OR SUPPLIERS OF ANY TIER SHALL NOT BE</li> </ul>
	SELLER, ITS CONTRACTORS, AUTHORIZED DEALERS AND SUBCONTRACTORS OR SUPPLIERS OF ANT THER SHALL NOT BE LIABLE TO PURCHASER FOR ANY SPECIAL, INDIRECT, INCIDENTAL OR CONSEQUENTIAL DAMAGES ARISING FROM A BREACH OF THIS AGREEMENT.
	Purchaser's remedies set forth herein are exclusive and the liability of Seller with respect to the breach of this agreement or any contract entered into between the parties pursuant hereto shall not exceed the price of the Product or part on which such liability is based.

### KnollKey Lock Program General Information

Following is the KnollKey lock policy, applicable to all products.

Knoll furniture can be ordered keyed-alike or random keyed. Key-alike and random keying instructions cannot be mixed on any single order. Only one of the two instructions can be used on an individual order. When an order is submitted with mixed (key-alike and random) instructions, Knoll will release the order as key-alike only and lock cores will have to be specified separately.

#### Key-alike

For the convenience of the user, furniture may be keyed alike at no charge. Write "Key-alike" in the description of your purchase order for any pedestal, overhead, file or other item you wish to have keyed alike.

Using the key-alike instructions, order cores and keys as line items on your purchase order. Do NOT submit a key-alike form. The Knoll East Greenville Lock Center will select key numbers from the standard range of K 001 - K 250. Key numbers will not be repeated unless over 250 sets are ordered. Lock cores keyed-alike will ship separately from the product, ready for field installation.

There is no charge for key-alike orders if placed with the furniture order.

#### IF THE KEY-ALIKE ORDER IS NOT PLACED AT LEAST TWO WEEKS PRIOR TO THE FURNITURE SHIP DATE, A \$50 HANDLING CHARGE AND AIR FREIGHT CHARGES WILL APPLY.

### If product is ordered and shipped random-keyed, additional lock cores for key-alike are billable.

#### Random-Keying

To specify product keyed-random, write "key-random" in the product description. Random-keyed product is shipped with the lock core factory installed. A shrouded key is included. Random means no effort has been made to match key numbers, or to make them different.

#### Keys

A Knoll shrouded key is shipped with every lock core. 250 Key numbers are available. For numbers above 250, contact Custom Product Development. Additional keys and key blanks are available. See service parts for more information.

#### Master Keying

Knoll locks can be controlled by means of a master key. There is no additional per-lock charge for master keying. A letter of approval from the client must accompany orders for master keys.

#### Installing Lock Cores

Lock cores can be installed or removed in the field by using a change key. Cores must be in the unlocked position to be removed. See service parts for change key pattern number and pricing.

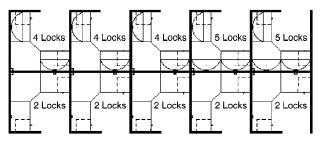
#### Lock Distribution

All orders for key-alike lock cores/keys are packaged and shipped from the East Greenville Lock Center, regardless of where the pedestals, overhead, or other units are produced. Random keyed product will have cores factory-installed.

### How to Specify Key-Alike

Following is an example of how to specify key-alike for a cluster of 10 workstations.

 $\ensuremath{ \text{Step 1}}$  - Using the project floorplan, count the number of locks in each workstation.



**Step 2** - Count the number of workstations with the same quantity of locks. Group together the workstations with a like number of locks.

5 workstations with 2 locks per station 3 workstations with 4 locks per station 2 workstations with 5 locks per station

**Step 3** - For the first group (5 sets of 2 locks), enter the number of workstations in the quantity column.

Qty	Pattern #	Description	Unit List	Ext. List
5				

**Step 4** - Then enter the pattern number "KSPEC\_\_" and add a suffix for the number of locks for that group (i.e., for 2 locks per station, add the suffix "2"). Up to 30 lock cores are available in a set (i.e., KSPEC 30).

Qty	Pattern #	Description	Unit List	Ext. List
5	KSPEC 2	Set of 2 cores/keys	N / C	N / C
Step \$	5 - Repeat for o	ther groups.		
Qty	Pattern #	Description	Unit List	Ext. List
5	KSPEC 2	Set of 2 cores/keys	N / C	N / C
3	KSPEC 4	Set of 4 cores/keys	N / C	N / C
2	KSPEC 5	Set of 5 cores/keys	N / C	N / C

Your Key instructions are complete.

Knoll will select key numbers for each set from 250 available numbers. Additional key numbers are available through Custom Product Development. For additions to existing installations, specify desired key numbers in the description.

### **Service Parts**

Pattern #	Description	List Price
KKEY	Shrouded Key Specify key number desired	\$5
KBLANK	Shrouded Key Blank	\$5
KSPECB	Retrofit Universal Core/Key Specify key number desired	\$18
KCHANGE	Change Key	\$5
KMASTER*	Master Key	\$5

\*Note: A letter of approval on company letterhead from the client must accompany all orders for master keys.

### General Ordering Information

#### **The Products**

This guide encompasses all standard products for this product group.

#### Sizes

Dimensions listed in this guide are indicated as: H = height W = width D = depth Dia. = diameter Rad. = radius

#### Pricing

All prices shown are list.

#### How to Order

Select pattern numbers and quantities required for your complete installation. Product questions can be addressed in the specific sections of this guide or by contacting your sales representative or customer resource representative at 1-800-343-5665.

Next, select options (if required), along with colors and finishes appropriate to each product. Reference the Finishes and Fabrics pages for color designations.

On large installations, an item's "designated area" can be specified to assist in product organization and handling.

To expedite complete / correct entry of your order, be certain all pattern numbers, quantities, colors and area identifications are completely specified. Also, include complete purchase order numbers, bill-to and ship-to addresses, a contact name and specific factory shipping dates required.

#### Mail all orders to:

Knoll, Inc. 1235 Water Street P.O. Box 157 East Greenville, PA 18041 Attention: Order Entry

Once your order is entered at Knoll, an acknowledgment will be mailed to you. You will be advised of your scheduled shipping date within five days of the original acknowledgment. If it is necessary to revise your order, please contact your customer resource representative.

### Sustainability Statement

Sustainable design is a key component of Knoll's environmental focus. Our commitment to social responsibility and a healthy environment has prompted us to further articulate our longstanding environmental programs and, with encouragement and support from our colleagues in the industry, we have re-energized our focus on such "green" initiatives as life cycle analysis and LEED<sup>TM</sup> certification. Knoll is proud to have contributed to projects that have received LEED certification from the U.S. Green Building Council.

For the latest information on Knoll products that help our customers achieve LEED certification, log on to knoll.com, click on "About Knoll" and then "Environmental Focus."